Boosted Density Estimation Remastered

Zac Cranko*†

Richard Nock *†‡

firstname.lastname@data61.csiro.edu.au

Abstract

There has recently been a steady increase in the number iterative approaches to density estimation. However, an accompanying burst of formal convergence guarantees has not followed; all results pay the price of heavy assumptions which are often unrealistic or hard to check. The *Generative Adversarial Network* (*GAN*) literature — seemingly orthogonal to the aforementioned pursuit — has had the side effect of a renewed interest in variational divergence minimisation (notably f-GAN). We show that by introducing a *weak learning assumption* (in the sense of the classical boosting framework) we are able to import some recent results from the GAN literature to develop an iterative boosted density estimation algorithm, including formal convergence results with rates, that does not suffer the shortcomings other approaches. We show that the density fit is an exponential family, and as part of our analysis obtain an improved variational characterization of f-GAN.

1 Introduction

In the emerging area of Generative Adversarial Networks (GAN's) [Goodfellow et al., 2014] a binary classifier (called a discriminator in the parlance of the GAN literature) is used learn a highly efficient sampler for a data distribution P; combining what would traditionally be two steps — first learning the density function from a family of densities, then fine-tuning a sampler — into one. Interest in this field as sparked a series of formal inquiries and generalisations describing GAN's in terms of (among other things) divergence minimisation [Nowozin et al., 2016, Arjovsky et al., 2017]. Using a similar framework to Nowozin et al. [2016], Grover and Ermon [2018] make a preliminary analysis of an algorithm that takes a series of iteratively trained discriminators to estimate a densityls function¹. The cost here, insofar as we have been able to devise, is that one forgoes learning an efficient sampler (as with a GAN), and must make do with classical sampling techniques to sample from the learned density. This we leave the issue of efficient sampling in large dimensions as an open problem, and instead focus on analysing the densities learned with formal convergence guarantees.

The rest of the paper and our contributions are as follows: in §2, to make explicit the connections between classification, density estimation, and divergence minimisation we re-introduce the variational f-divergence formulation, and in doing so are able to fully explain some of the underspecified components of f-GAN [Nowozin et al., 2016]; in §3, we relax a number of the assumptions of Grover and Ermon [2018], and then give both more

^{*}Data61, CSIRO

[†]The Australian National University

[‡]The University of Sydney

¹Grover and Ermon [2018] call this procedure "multiplicative discriminative boosting".

general, and much stronger bounds for their algorithm; in §4, we apply our algorithm to several toy datasets in order demonstrate convergence and compare directly with Tolstikhin et al. [2017]; and finally, a final section §5 concludes. The appendices that follow in the supplementary material are: §A, we compare our formal results with other related works; §B, a geometric account of the function class in the variational form of an f-divergence; §C, a further relaxation of the weak learning assumptions to some that could actually be estimated experimentally and a proof that the boosting rates are slightly worse but of essentially the same order; §D, proofs for the main formal results from the paper; and finally, §E, technical details for the settings of our experiments.

1.1 Related work

In learning a density — that is minimising a divergence $\min_Q I(P,Q)$ —it is remarkable that most previous approaches [Grover and Ermon, 2018, Guo et al., 2016, Li and Barron, 2000, Miller et al., 2017, Rosset and Segal, 2002, Tolstikhin et al., 2017, Zhang, 2003, and references therein] have investigated a single update rule, not unlike Frank–Wolfe optimisation:

$$(\forall \alpha_t \in [0, 1]) \quad Q_{t+1} = f(\alpha_t g(c_t) + (1 - \alpha_t)g(Q_t)),$$
(1)

where g is in general (but not always) the identity. Grover and Ermon [2018] is one (recent) rare exception to (1) wherein alternative choices are explored. Few works in this area are accompanied by convergence proofs, and even less display convergence *rates*, which are mandatory in a boosting setting [Guo et al., 2016, Li and Barron, 2000, Rosset and Segal, 2002, Tolstikhin et al., 2017, Zhang, 2003].

To establish convergence and/or bound convergence by a rate, *all* approaches necessarily make structural assumptions or approximations on the parameters involved in (1). These can be on the (local) variation of I [Guo et al., 2016, Naito and Eguchi, 2013, Zhang, 2003]; the true density P or the updates Q_t [Grover and Ermon, 2018, Guo et al., 2016, Li and Barron, 2000]; the mixing parameter α_t [Miller et al., 2017, Tolstikhin et al., 2017]; the weak learners c_t [Grover and Ermon, 2018, Rosset and Segal, 2002, Tolstikhin et al., 2017, Zhang, 2003]; the previous updates, $(c_j)_{j \leq t}$, [Rosset and Segal, 2002]; and so on. The price to get the best geometric convergence bounds is in fact heavy considering that the update c_t is in all cases required to be close to the optimal one [Tolstikhin et al., 2017, Corollaries 2, 3].

However, it must be kept in mind that for many of these works [viz. Tolstikhin et al., 2017] the primary objective is to develop an efficient black box sampler for P, in particular for large dimensions. Our objective however is to focus on furtive lack of formal results on the densities and convergence, instead leaving the problem of sampling from these densities as an open question.

2 Preliminaries

In the sequel (\mathcal{X}, τ) is a topological space. Unnormalised Borel measures on \mathcal{X} are indicated by decorated capital letters, \tilde{P} , and Borel probability measures by capital letters without decoration, P. To a function $f : \mathcal{X} \to (-\infty, +\infty]$ we associate another function f^* , called the *Fenchel conjugate* with $f^*(x^*) \doteq \sup_{x \in \mathcal{X}} \langle x^*, x \rangle - f(x)$. If f is convex, proper, and lower semi-continuous, $f = (f^*)^*$. If f is strictly convex and differentiable on int(dom f) then $(f^*)' = (f')^{-1}$. Theorem-like formal statements are numbered to be logically consistent with their appearance in the appendix (§D) to which we defer all proofs.

An important tool of ours are the f-divergences of information theory [Ali and Silvey, 1966, Csiszár, 1967]. The f-divergence of P from Q is

$$I_f(P,Q) \doteq \int f\left(\frac{\mathrm{d}P}{\mathrm{d}Q}\right) \mathrm{d}Q$$

	\mathbf{I}_{f}	f(t)	$f^*(t^*)$	f'(t)	$(f^* \circ f')(t)$
Kullback–Liebler	KL	$t \log t$	$\exp(t^* - 1)$	$\log t + 1$	t
Reverse KL	rKL	t - 1	$-\log(-t^*) - 1$	-1/t	$\log t - 1$
Hellinger	-	$(\sqrt{t} - 1)^2$	$3(t^*-1)^{-1}-1$	1 - 1/t	$\sqrt{t} - 1$
Pearson	χ^2	$(t-1)^2$	$t^*(4+t^*)/4$	2(t-1)	$t^2 - 1$
GAN	GAN	$t\log t - (t+1)\log(t+1)$	$-\log\left(1 - \exp(t^*)\right)$	$-\log(t) - \log(t+1)$	$\log(1+t)$

Table 1: Some common f-divergences and their variational components.

$$\begin{array}{c} \exp \circ \\ \mathfrak{C}(\mathcal{X}) & & & \\ & & & & \\ & & & \\ & & & \\ & & & \\ & & & \\ & & & \\ & & & \\ & & & \\ & &$$

Figure 2: Isomorphisms for reparameterising (V).

Table 3: Classification decision rules.

where it is assumed that $f : \mathbb{R} \to (-\infty, +\infty]$ is convex and lower semi-continuous, and Q dominates P.² Every f-divergence has a variational representation [Reid and Williamson, 2011] via the Fenchel conjugate:

$$I_f(P,Q) = \sup_{u \in (\text{dom } f^*)^{\mathcal{X}}} \Big(E_P \, u - E_Q \, f^* \circ u \Big), \tag{2}$$

where the supremum is implicitly over all measurable real functions.

In contrast to the abstract family $(\text{dom } f^*)^{\mathcal{X}}$, machine learning models tend to be specified in terms of *density ratios*, *binary conditional distributions*, and *binary classifiers*, these are respectively³

$$\mathfrak{R}(\mathcal{X}) \stackrel{.}{=} \{d: \mathcal{X} \to (0,\infty)\}, \ \ \mathfrak{D}(\mathcal{X}) \stackrel{.}{=} \{D: \mathcal{X} \to (0,1)\}, \ \ \mathfrak{C}(\mathcal{X}) \stackrel{.}{=} \{c: \mathcal{X} \to \mathbb{R}\}.$$

It is easy to see that these sets are all isomorphic with the commonly used connections

$$\varphi(D) \stackrel{\cdot}{=} \frac{D}{1-D}, \ \ \sigma(c) \stackrel{\cdot}{=} \frac{1}{1+\exp(-c)}, \ \ (\varphi \circ \sigma) = \exp,$$

which are illustrated in Figure $2.^4$

It is a common result [Nguyen et al., 2010, Grover and Ermon, 2018, Nowozin et al., 2016] that the supremum in (2) is achieved for $f' \circ dP/dQ$. It's convenient to define the reparameterised variational problem:

$$\underset{u}{\text{maximise}} \quad J(u) \stackrel{\cdot}{=} \mathcal{E}_P f' \circ u - \mathcal{E}_Q f^* \circ f' \circ u \quad \text{subject to} \quad u \in \mathcal{F}.$$
(V)

This reparameterisation can be justified in the case where f is strictly convex since f' a bijection.⁵

Example 1 (Neural Classifier). When $d \in \mathcal{R}(\mathcal{X})$ is modelled using a neural network classifier $D \in \mathcal{C}(\mathcal{X})$, d can be efficiently calculated by substituting the softmax layer with

$$\exp c(x) = \varphi\left(\frac{\exp c(x)}{1 - \exp c(x)}\right) = \varphi \circ D(x) = d(x),$$

²Common divergence measures such as Kullback–Liebler (KL) and total variation can easily be shown to be members of this family by picking f accordingly [Reid and Williamson, 2011]. Several examples of these are listed in Table 1.

³While it might seem like there are certain inclusions here (for example $\mathcal{D}(\mathcal{X}) \subseteq \mathcal{R}(\mathcal{X}) \subseteq \mathcal{C}(\mathcal{X})$), these categories of functions really are distinct objects when thought of with respect to their corresponding binary classification decision rules (listed in Figure 3).

⁴It is worth noting the selection of isomorphisms here is not unique and can be designed from principles involving loss functions [Reid and Williamson, 2010].

⁵What one may lose with this reparameterisation is convexity—that is, J is not necessarily convex.

where c(x) is the neural network potential at $x \in \mathcal{X}$. This is just the arrow $\mathcal{C}(\mathcal{X}) \to \mathcal{R}(\mathcal{X})$ in Figure 2.

Example 2 (f-GAN). The GAN objective [Goodfellow et al., 2014] is an example of (V):

$$\sup_{D \in \mathcal{D}(\mathcal{X})} (\mathcal{E}_P \log(D) + \mathcal{E}_Q \log(1-D)) = \sup_{D \in \mathcal{D}(\mathcal{X})} (\mathcal{E}_P(f' \circ \varphi) \circ D - \mathcal{E}_Q(f^* \circ f' \circ \varphi) \circ D)$$
$$= \operatorname{GAN}(P, Q),$$

where the function f is defined in Table 1 corresponding to the GAN f-divergence. In our derivation it's clear that (V) together with the isomorphisms in Figure 2 give a simple, principled choice for the "output activation function", g_f , of Nowozin et al. [2016].

3 Boosted density estimation

We fit distributions Q_t for over the space \mathcal{X} of the following form

$$(\forall t \in \mathbb{N}) \quad \mathrm{d}Q_t \stackrel{\cdot}{=} \frac{1}{\int \prod_{i=1}^t d_i^{\alpha_i} \,\mathrm{d}Q_0} \prod_{i=1}^t d_i^{\alpha_i} \,\mathrm{d}Q_0, \tag{3}$$

where Q_0 is an initial reference distribution, $(\alpha_t)_{t\in\mathbb{N}} \subseteq [0,1]$ are the step sizes (for reasons that will be clear shortly), and $d_t : \mathcal{X} \to \mathbb{R}_+$ are some positive functions. The previous density can be expressed recursively as follows:

$$d\tilde{Q}_t = d_t^{\alpha_t} \cdot d\tilde{Q}_{t-1}, \quad Q_t = \frac{1}{Z_t} \tilde{Q}_t, \quad Z_t \doteq \int d\tilde{Q}_t.$$
(4)

Proposition 2. The normalisation factors can be written recursively with $Z_t = Z_{t-1} \cdot E_{Q_{t-1}} d_t^{\alpha_t}$.

Proposition 3. Let Q_t be defined via (3) with a sequence of binary classifiers $c_1, \ldots, c_t \in C(\mathcal{X})$, where $c_i = \log d_i$ for $i \in [t]$. Then Q_t is an exponential family distribution with natural parameter $\alpha \doteq (\alpha_1, \ldots, \alpha_t)$ and sufficient statistic $c(x) \doteq (c_1(x), \ldots, c_t(x))$.

The sufficient statistic of our distributions are classifiers that would hence be learned, along with the appropriate fitting of natural parameters. As explained in the proof, the representation may not be minimal; however, without further constraints on α , the exponential family is regular [Barndorff-Nielsen, 1978]. A similar interpretation of a neural network in terms of parameterising the sufficient statistics of a *deformed exponential family* is given by Nock et al. [2017].

In the remainder of this section, we show how to learn the classifiers from c and fit the natural parameters α from (observed) data to ensure a convergence $Q_t \rightarrow_t P$ that fits to the boosting framework.

3.1 General convergence results of Q_t to P

The updates d_t are chosen by taking the minimiser in (V). To make explicit the dependence of Q_t on α_t we will sometimes write $d\tilde{Q}_t|_{\alpha_t} \doteq d_t^{\alpha_t} d\tilde{Q}_{t-1}$ and $dQ_t|_{\alpha_t} \doteq \frac{1}{Z_t} d\tilde{Q}_t|_{\alpha_t}$. Since Q_t is an exponential family (Proposition 3), we measure the divergence between P and Q_t using the KL divergence (Table 1), which is the canonical divergence of exponential families [Amari and Nagaoka, 2000]. Notice that we can write any solution to (V) as $d_t = dP/dQ_{t-1} \cdot \varepsilon_t$, where $\varepsilon_t : \mathcal{X} \to \mathbb{R}_+$ is called the *error term* due to the fact that that it is parameterised by the difference between the constrained solution to (V) and the global solution. A more detailed analysis of the quantity ε_t is presented in §B. **Theorem 5.** For any $\alpha_t \in [0,1]$, letting Q_t, Q_{t-1} as in (4), we have:

$$(\forall d_t \in \mathcal{R}(\mathcal{X})) \quad \mathrm{KL}(P, Q_t|_{\alpha_t}) \le (1 - \alpha_t) \,\mathrm{KL}(P, Q_{t-1}) + \alpha_t (\log \mathrm{E}_P \,\varepsilon_t - \mathrm{E}_P \log \varepsilon_t).$$
(5)

where $d_t = \mathrm{d}P/\mathrm{d}Q_{t-1} \cdot \varepsilon_t$.

We emphasize the fact that Theorem 5 holds for any update d_t , but in fact for all possible functions $\mathcal{X} \to \mathbb{R}_+$, covering all ways — and thus applying to all related algorithms — for computing Q_t as in (3).

Remark 3. Grover and Ermon [2018] assume a uniform error term, $\varepsilon_t \equiv 1$. In this case Theorem 5 yields geometric convergence

$$(\forall \alpha_t \in [0, 1]) \quad \operatorname{KL}(P, Q_t|_{\alpha_t}) \le (1 - \alpha_t) \operatorname{KL}(P, Q_{t-1}).$$

This result is significantly stronger than Grover and Ermon [2018, Theorem 2], who just show the non-increase of the KL divergence. If, in addition to achieving uniform error, we fix in this case $\alpha_t = 1$, then (5) guarantees $Q_t|_{\alpha_t=1}$ is immediately equal to P.

We can express the update (3) and (5) in a way that more closely resembles Frank–Wolfe update (1). Since ε_t takes on positive values, we can identify it with a density ratio involving a (not necessarily normalised) measure \tilde{R}_t , as follows

$$d\tilde{R}_t \stackrel{\cdot}{=} \varepsilon_t \cdot dP \quad \text{and} \quad R_t \stackrel{\cdot}{=} \frac{1}{\int d\tilde{R}_t} \cdot \tilde{R}_t.$$
 (6)

Thus, in the case where d_t is an inexact solution to the variational problem, the update (4) becomes

$$\mathrm{d}Q_t \propto \left(\frac{\mathrm{d}R_t}{\mathrm{d}Q_{t-1}}\right)^{\alpha_t} \mathrm{d}Q_{t-1} = (\mathrm{d}R_t)^{\alpha_t} \cdot (\mathrm{d}Q_{t-1})^{1-\alpha_t},$$

which bears in disguise the Frank–Wolfe type update for iterate R_t . We insist on the fact that this iterate is unknown in general — the parallel with Frank–Wolfe is therefore more superficial than for (1). Introducing \tilde{R}_t allows us to lend some interpretation to Theorem 5 in terms of the probability measure R_t .

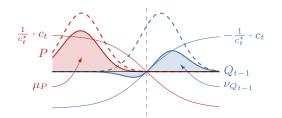
Corollary 6. For any $\alpha_t \in [0, 1]$ and $\varepsilon_t \in [0, +\infty)^{\mathcal{X}}$, letting Q_t as in (3) and R_t from (6). If R_t satisfies

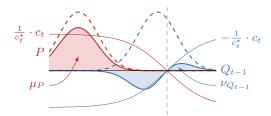
$$\mathrm{KL}(P, R_t) \le \gamma \, \mathrm{KL}(P, Q_{t-1}) \tag{7}$$

for $\gamma \in [0,1]$, then

$$\operatorname{KL}(P, Q_t|_{\alpha_t}) \le (1 - \alpha_t(1 - \gamma)) \operatorname{KL}(P, Q_{t-1}).$$

We obtain the same geometric convergence result as in the best result of Tolstikhin et al. [2017, Corollary 2] for an update Q_t which is not a convex mixture, which, to our knowledge, is a new result. Corollary 6 is restricted to the KL divergence *but* we do not need the technical domination assumption of Q_t with respect to P that Tolstikhin et al. [2017, Corollary 2] requires. From the standpoint of weak versus strong learning, Tolstikhin et al. [2017, Corollary 2] requires an condition similar to (7) — iterate R_t has to be close enough to the optimal iterate with respect to P, while we assume that it is close enough to P. We insist on the fact that such assumptions are very strong. It is the objective of the following sections to relax them to a setting compatible with boosting.





(a) WLA is satisfied since μ_P and $\nu_{Q_{t-1}}$ are postive.

(b) WLA is violated since $\nu_{Q_{t-1}}$ is negative.

Figure 4: Illustration of WLA in one dimension with a classifier c_t and its decision rule (indicated by the dashed grey line). The red (resp. blue) area is the area under the $c_t/c_t^* \cdot dP$ (resp. $-c_t/c_t^* \cdot dQ$) line, that is, μ_P (resp. $\nu_{Q_{t-1}}$).

3.2 Convergence under weak learning assumptions

In the previous section, we have established two basic convergence results that compete with or beat the state of the art and rely on similar, strong assumptions [Grover and Ermon, 2018, Tolstikhin et al., 2017]. We now see how to relax those assumptions in the context of boosting, which requires polynomial time convergence under a learning assumption as weak as possible. We now deliver such a result, starting from the weak learning assumption at play. Define the two *expected edges of* c_t [cf. Nock and Nielsen, 2008]:

$$\nu_{Q_{t-1}} \stackrel{.}{=} \frac{1}{c_t^{\star}} \mathbf{E}_{Q_{t-1}}[-c_t] \quad \text{and} \quad \mu_P \stackrel{.}{=} \frac{1}{c_t^{\star}} \mathbf{E}_P[c_t].$$
(8)

Classical boosting results rely on assumption on such edges for different kinds of c_t [Freund and Schapire, 1997, Schapire, 1990, Schapire and Singer, 1999] and the implicit and weak assumption, that we also make, that $c_t^{\star} \doteq \max_t \operatorname{esssup} |c_t| \ll \infty$, that is, the classifiers have bounded confidence. By definition, $\nu_{Q_{t-1}}, \mu_P \in [-1, 1]$. The difference of sign of c_t is due to the decision rule for a binary classifier (Figure 3), whereby $c_t(x) \ge 0$ reflects that c_t classifies $x \in \mathcal{X}$ as originating from P rather than Q_{t-1} , and vice versa for $-c_t(x)$.

Assumption 1 (Weak Learning Assumption).

$$(\exists \gamma_P, \gamma_Q \in (0, 1]) \quad \mu_P \ge \gamma_P, \quad \nu_{Q_{t-1}} \ge \gamma_Q.$$
 (WLA)

The Weak Learning Assumption is in effect a separation condition of P and Q_{t-1} . That is, the decision boundary associated with c_t correctly divides most of the mass of P and most of the mass of Q. This is illustrated in Figure 4. Note that if Q_{t-1} has converged to P, the weak learning assumption cannot hold. This is reasonable since as $Q_{t-1} \to P$ it becomes harder to build a classifier to tell them apart. We note that classical boosting would rely on a single inequality for the weak learning assumption (involving the two edges) [Schapire and Singer, 1999] instead of two as in our (WLA). The difference is however superficial as we can show that both assumptions are equivalent (Lemma 7 in §D). A boosting algorithm would ensure, for any given error $\varrho > 0$, that there exists a number of iterations T for which we do have $\mathrm{KL}(P,Q_T) \leq \varrho$, where T is required to be polynomial in all relevant parameters, in particular $1/\gamma_P, 1/\gamma_Q, c_t^*, \mathrm{KL}(P,Q_0)$. Notice that we have to put $\mathrm{KL}(P,Q_0)$ in the complexity requirement since it can be arbitrarily large compared to the other parameters.

Theorem 18. Suppose WLA holds at each iteration. Then using Q_t as in (3) and α_t as in §3.2, we are guaranteed that $KL(P, Q_T) \leq \rho$ after a number of iterations T satisfying:

$$T \ge 2 \cdot \frac{\mathrm{KL}(P, Q_0) - \varrho}{\gamma_P \gamma_Q}$$

There is more to boosting: the question naturally arises as to whether faster convergence is possible. A simple observation allows to conclude that it should require more than just WLA. Define

$$\mu_{\varepsilon_t} \stackrel{\cdot}{=} \frac{1}{c_t^\star} \cdot \mathbf{E}_P \log \varepsilon_t,$$

the normalized expected log-density estimation error. Then we have $\mu_P = (1/c_t^*) \cdot \text{KL}(P, Q_{t-1}) + \mu_{\varepsilon_t}$, so controlling μ_P does not give substantial leverage on $\text{KL}(P, Q_t)$ because of the unknown μ_{ε_t} . We show that an additional weak assumption on μ_{ε_t} is all that is needed with WLA, to obtain convergence rates that compete with Tolstikhin et al. [2017, Lemma 2] but using much weaker assumptions. We call this assumption the *Weak Dominance Assumption (WDA)*.

Assumption 2 (Weak Dominance Assumption).

$$(\exists \Gamma_{\varepsilon} > 0)(\forall t \ge 1) \quad \mu_{\varepsilon_t} \ge -\Gamma_{\varepsilon}$$
 (WDA)

The assumption WDA takes its name from the observation that we have

$$c_t = \log d_t = \log \left(\frac{\mathrm{d}P}{\mathrm{d}Q_{t-1}} \cdot \varepsilon_t \right) \quad \text{and} \quad |c_t| \le c_t^{\star}$$

so by ensuring that ε_t is going to be non-zero *P*-almost everywhere, WDA states that nowhere in the support do we have Q_{t-1} . negligible against *P*. This also looks like a weak finite form of absolute continuity of *P* with respect to Q_{t-1} , which is not unreminiscent of the boundedness condition on the log-density ratio of Li and Barron [2000, Theorem 1]. Provided WLA and WDA hold, we are able to show geometric boosting convergence rates.

Theorem 19. Suppose WLA and WDA hold at each boosting iteration. Then we get after T boosting iterations:

$$\mathrm{KL}(P,Q_T) \le \left(1 - \frac{\min\{2, \gamma_Q/c_t^\star\}\gamma_P}{2(1+\Gamma_\varepsilon)}\right)^T \cdot \mathrm{KL}(P,Q_0).$$

Hence, we get a boosting algorithm which guarantees $\operatorname{KL}(P, Q_T) \leq \varrho$ after a number of iterations T which is now logarithmic in relevant parameters: $T \geq (1/\log K) \cdot \log(\operatorname{KL}(P, Q_0)/\varrho)$, where $K \doteq 1/(1 - (\min\{2, \gamma_Q/c_t^*\}\gamma_P/(2(1 + \Gamma_{\varepsilon}))))$.

4 Experiments⁶

Let $t \in \{0, \ldots, T\}$. Our experiments take place in $\mathcal{X} = \mathbb{R}^2$, where we use a simple neural network classifier $c_t \in \mathcal{C}(\mathcal{X})$, which we train (in the usual way) using cross entropy error by post composing it with the logistic sigmoid: $\sigma \circ c_t$. After training c_t we transform it into to a density ratio using an exponential function: $d_t = \exp \circ c_t$ (cf. §2) which we use to update Q_{t-1} .

In most experiments we train for T > 1 rounds therefore we need to sample from Q_{t-1} .⁷ Our setting here is simple and so this is easily accomplished using random walk Metropolis– Hastings. As noted in the introduction, in more sophisticated domains it remains an open question how to sample effectively from a density of the form (3), in particular for a support having large dimensionality.

Since our classifiers c_t are the outputs of a neural network they are unbounded, this violates the assumptions of §3, therefore in most cases we use the naive choice $\alpha_t = 1/2$.

 $^{^{6}}$ The Julia-language code to run the subsequent experiments is made available at github.com/ZacCranko/BoostedDensities.jl, complete with details about the implementation of kernel density estimation.

⁷It is easy to pick Q_0 to be convenient to sample from.

Metrics At each $t \in \{0, \ldots, T\}$ we estimate compute $\operatorname{KL}(P, Q_t)$, Negative Log-Likelihood (NLL) $\frac{1}{\operatorname{E}_P \log dP} \operatorname{E}_P \log dQ$, and accuracy $\operatorname{E}_P \llbracket c_t > \frac{1}{2} \rrbracket$. Note that we normalise NLL by its true value to make this quantity more interperable. The KL divergence is computed using numerical integration, and as such it can be quite tricky to ensure stability when running stochastically varying experiments, and becomes very hard to compute in dimensions higher than n = 2. In these computationally difficult cases we use NLL, which is much more stable by comparison. We plot the mean and 95% confidence intervals for these quantities.

4.1 Results

Complete details about the experimental procedures including target data and network architectures are deferred to the supplementary material ($\S E$).

4.1.1 Error and convergence

In order to minimise the divergence of Q_t from P we need to train a sufficiently good classifier c_t such that we can build a good approximation to dP/dQ_{t-1} . Naturally as $Q_t \to P$ it should become harder and harder to tell the difference between a sample from P and Q_t with high probability.

This is exactly what we observe. In Figure 5 we train a classifier with the same neural network topology as in §4.1.2. The test accuracy over the course of training before each t is plotted. As $\text{KL}(P,Q_t) \rightarrow 0$ samples from P and Q_t become harder and harder to tell apart and the best accuracy

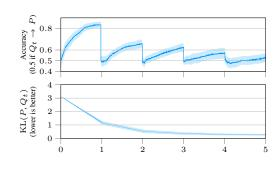


Figure 5: As $KL(P, Q_t) \rightarrow 0$ it becomes harder and harder to train a good classifier c_t .

we can achieve over the course of training decreases, approaching 1/2. Dually, the higher the training accuracy achieved by c_t , the greater the reduction from $\text{KL}(P, Q_{t-1})$ to $\text{KL}(P, Q_t)$, thus the decreasing saw-tooth shape in Figure 5 is characteristic of convergence.

4.1.2 Activation functions

To look at the effect of the choice of activation function a we train the same network topology, for a set of activation functions: Numerical results trained to fit a ring of Gaussians are plotted in Figure 7a, contour plots of some of the resulting densities are presented Figure 6. All activation functions except for Softplus performed about the same by the end of six round, with ReLU and SELU being the marginal winners. It is also interesting to note the narrow error ribbons on tanh compared to the other functions indicating more consistent training.

4.1.3 Network topology

To compare the effect of the choice of network architecture we fix activation function and try a variety of combinations of network architecture, varying both the depth and the number nodes per layer. For this experiment the target distribution P is a mixture of 8 Gaussians that are randomly positioned at the beginning of each run of training. Let $m \times n$ denote a fully connected neural network c_t with m hidden layers and n nodes per layer. After each hidden layer we apply the SELU activation function.

Numerical results are plotted in Figure 7b. Interestingly doubling the nodes per layer has little benefit, showing only modererate advantage. By comparison, increasing the network depth allows us to achieve over a 70% reduction in the minimal divergence we are able to achieve.

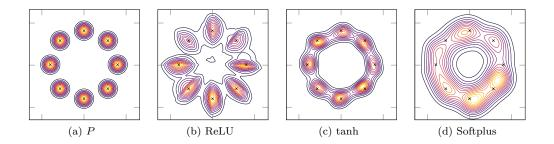


Figure 6: The effect of different activation functions, modelling a ring of Gaussians. The "petals" in the ReLU condition are likely due to the linear hyperplane sections the final network layer being shaped by the final exponential layer.

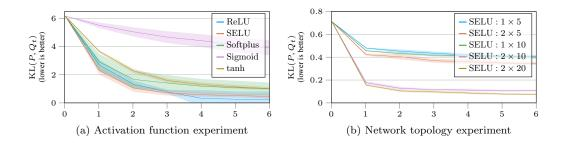


Figure 7: KL divergence for a variety of activation functions and architectures over six iterations of boosting.

4.1.4 Convergence across dimensions

For this experiment we vary the dimension $n \in \{2, 4, 6\}$ of the space $\mathcal{X} = \mathbb{R}^n$ using a neural classifier c_t that is trained without regard for overfitting and look at the convergence of NLL (Figure 8). After we achieve the optimal NLL of 1, we observe that NLL becomes quite variable as we begin to overfit. Secondly overfitting the likelihood becomes harder as we increase the dimensionality, taking roughly two times the number of iterations to pass NLL = 1 in the n = 4 condition as the n = 2 condition. We conjecture that not overfitting is a matter of early stopping boosting, in a similar way as it was proven for the consistency of boosting algorithms [Bartlett and Traskin, 2006].

4.1.5 Comparison with kernel density estimation

In this experiment we compare our boosted densities with Kernel Density Estimation (KDE). For this experiment we train a deep neural network with three hidden layers. The step size α is selected to minimise NLL by evaluating the training set at 10 equally spaced points over [0, 1]. We compare the resultant density after T = 2 rounds with a variety of kernel density estimators, with bandwidth selected via the Scott/Silverman rule.⁸

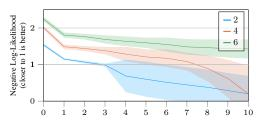


Figure 8: Convergence in more dimensions.

⁸The Scott and Silverman rules yield identical bandwidth selection criteria in the two-dimensional case.

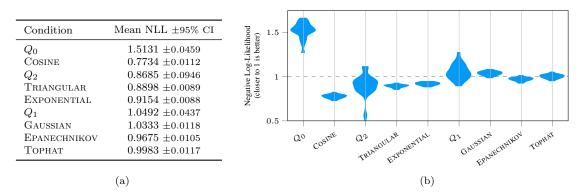


Figure 9: KDE comparison results. The conditions are in decreasing order with respect to the absolute difference of mean NLL and 1.

Results from this experiment are diplayed in Figure 9. On average Q_1 fits the target distribution P better than all but the most efficient kernels, and at Q_2 we begin overfitting, which aligns with the observations made in §4.1.4. We note that his performance is with a model with around 200 parameters, while the kernel estimators each have 2000 - i.e. we achieve KDE's performances with models whose size is the *tenth* of KDE's. Also, in this experiment α_t is selected to minimise NLL, however it is not hard to imagine that a different selection criteria for α_t would yield better properties with respect to overfitting.

4.1.6 Comparison with Tolstikhin et al. [2017]

To compare the performance of our model (here called DISCRIM) with ADAGAN we replicate their Gaussian mixture toy experiment,⁹ fitting a randomly located eight component isotropic Gaussian mixture where each component has constant variance. These are sampled using the code provided by Tolstikhin et al. [2017].

We compute the coverage metric¹⁰ of Tolstikhin et al. [2017]: $C_{\kappa}(P,Q) \stackrel{\cdot}{=} P(\operatorname{lev}_{>\beta} Q)$, where $Q(\operatorname{lev}_{>\beta} dQ) = \kappa$, and $\kappa \in [0,1]$. That is, we first find β to determine a set where most of the mass of Q lies, $\operatorname{lev}_{>\beta} dQ$, then look at how much of the mass of P resides there.

Results from the experiment are plotted in Figure 10. Both DISCRIM and ADAGAN converge closely to the true NLL, and then we observe the same characteristic overfitting in previous experiments after iteration 4 (Figure 10a). It is also interesting that this also reveals itself in a degredation of the coverage metric Figure 10b.

Notably ADAGAN converges tightly, with NLL centered around its mean, while DISCRIM begins to vary wildly. However the AdaGAN procedure includes a step size that decreases with 1/t — thereby preventing to some extent overfitting with t —, whereas DISCRIM uses a constant step size 1/2. Suggesting that a similarly decreasing procedure for α_t may have desirable properties.

4.2 Summary

We summarize here some key experimental observations:

• both the activation functions and network topology have a large effect on the ease of training and the quality of the learned density Q_T with deeper networks with fewer nodes per layer yielding the best results (§4.1.2, §4.1.3).

⁹This is the eperiment gaussian_gmm.py at github.com/tolstikhin/adagan

¹⁰The coverage metric C_{κ} can be a bit misleading since any density Q that covers P will yield high $C_{\kappa}(P,Q)$, nomatter how spread out it is. This is the case at t = 0 when we initially fit Q_0 . A high coverage metric, however, is sufficient to claim that a model Q has not ignored any of the mass of P when combined with another metric such as NLL. That is, a high C_{κ} is a necessary condition for mode-capure.

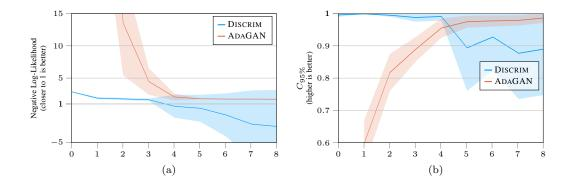


Figure 10: Comparing the performance of DISCRIM and ADAGAN.

- When the networks c_t are trained long enough we observe overfitting in the resulting densities Q_T and instability in the training procedure after the point of overfitting (§4.1.4 §4.1.5, §4.1.6), indicating that a procedure to take $\alpha_t \to 0$ should be optimal.
- We were able to match the performance of kernel density estimation with a naive procedure to select α_t . With a better selection procedure we may very well be able to do much better, but this is beyond the scope of our perliminary investigation here (§4.1.5).
- We were able to at least match the performance of ADAGAN with respect to density estimation (§4.1.6).

Finally, while we have used KDE as a point of comparison of algorithm, there is no reason why the two techniques could not be combined. Since KDE is a closed form mixture distribution that's quite easy sampled, there is no reason why one couldn't build some kind of kernel density distribution and use this for Q_0 which one could refine with a neural network.

5 Conclusion

The idea of learning a density in an iterative, "boosting"-type combination of proposal densities has recently met with significant attention. Typically, aproaches use a subroutine oracle to fit the coefficients in the combination of densities. In all cases that have significant convergence rates, such an oracle is required to satisfy very strong constraints.

In this paper, we have shown that all it takes to learn a density iteratively in a boosting fashion is a weak learner in the original sense of the Probably Approximately Correct learning model of Kearns [1988], leading to comparable or better convergence bounds than previous approaches at comparatively very reduced price in assumptions. We derive this result through a series of related contributions, including (i) a finer characterization of the solution to the f-GAN problem and (ii) a full characterization of the distribution we learn in exponential families.

Experimentally, our approach shows very promising results for an early capture of modes, and significantly outperforms AdaGAN during the early boosting iterations using a comparatively very small architecture. Our experiments leave however open the challenge to obtain a black box sampler for domains with moderate to large dimension. We conjecture that the full characterization that we get of the distribution learned might be of significant help to tackle this challenge.

References

- Syed Mumtaz Ali and Samuel D Silvey. A general class of coefficients of divergence of one distribution from another. Journal of the Royal Statistical Society. Series B (Methodological), pages 131–142, 1966.
- S.-I. Amari and H. Nagaoka. Methods of Information Geometry. Oxford University Press, 2000.
- Martin Arjovsky, Soumith Chintala, and Léon Bottou. Wasserstein gan. arXiv preprint arXiv:1701.07875, 2017.
- A. Banerjee, S. Merugu, I. Dhillon, and J. Ghosh. Clustering with Bregman divergences. JMLR, 6:1705–1749, 2005.
- O. Barndorff-Nielsen. Information and Exponential Families in Statistical Theory. Wiley Publishers, 1978.
- P. Bartlett and M. Traskin. Adaboost is consistent. In NIPS*19, 2006.
- Imre Csiszár. Information-type measures of difference of probability distributions. *Studia Scientiarum Mathematicarum Hungarica*, 17:123–149, 1967.
- M. Dudík, S.-J. Phillips, and R.-E. Schapire. Performance guarantees for regularized maximum entropy density estimation. In *COLT*, 2004.
- Y. Freund and R. E. Schapire. A Decision-Theoretic generalization of on-line learning and an application to Boosting. JCSS, 55:119–139, 1997.
- Ian Goodfellow, Jean Pouget-Abadie, Mehdi Mirza, Bing Xu, David Warde-Farley, Sherjil Ozair, Aaron Courville, and Yoshua Bengio. Generative adversarial nets. In Advances in neural information processing systems, pages 2672–2680, 2014.
- Aditya Grover and Stefano Ermon. Boosted generative models. In AAAI, 2018.
- F. Guo, X. Wang, K. Fan, T. Broderick, and D.-B. Dunson. Boosting variational inference. CoRR, abs/1611.05559, 2016.
- Mike Innes. Flux: Elegant machine learning with julia. *Journal of Open Source Software*, 2018. doi: 10.21105/joss.00602.
- Michael Kearns. Thoughts on hypothesis boosting. Unpublished manuscript, 45:105, 1988.
- M.-E. Khan, R. Babanezhad, W. Lin, M.-W. Schmidt, and M. Sugiyama. Faster stochastic variational inference using proximal-gradient methods with general divergence functions. In UAI, 2016.
- Jonathan Q Li and Andrew R Barron. Mixture density estimation. In Advances in neural information processing systems, pages 279–285, 2000.
- F. Locatello, R. Khanna, J. Ghosh, and G. Rätsch. Boosting variational inference: an optimization perspective. CoRR, abs/1708.01733, 2017.
- C. McDiarmid. Concentration. In M. Habib, C. McDiarmid, J. Ramirez-Alfonsin, and B. Reed, editors, *Probabilistic Methods for Algorithmic Discrete Mathematics*, pages 1–54. Springer Verlag, 1998.
- A.-C. Miller, N.-J. Foti, and R.-P. Adams. Variational boosting: Iteratively refining posterior approximations. In *ICML*, pages 2420–2429, 2017.

- K. Naito and S. Eguchi. Density estimation with minimization of U-divergence. Machine Learning, 90(1):29–57, 2013.
- XuanLong Nguyen, Martin J Wainwright, and Michael I Jordan. Estimating divergence functionals and the likelihood ratio by convex risk minimization. *IEEE Transactions on Information Theory*, 56(11):5847–5861, 2010.
- Richard Nock and Frank Nielsen. A Real Generalization of discrete AdaBoost. Artificial Intelligence, 171:25–41, 2007.
- Richard Nock and Frank Nielsen. On the efficient minimization of classification-calibrated surrogates. In Advances in neural information processing systems, pages 1201–1208, 2008.
- Richard Nock, Zac Cranko, Aditya K Menon, Lizhen Qu, and Robert C Williamson. f-gans in an information geometric nutshell. In Advances in Neural Information Processing Systems, pages 456–464, 2017.
- Sebastian Nowozin, Botond Cseke, and Ryota Tomioka. f-gan: Training generative neural samplers using variational divergence minimization. In Advances in Neural Information Processing Systems, pages 271–279, 2016.
- Jean-Paul Penot. Calculus without derivatives, volume 266. Springer Science & Business Media, 2012.
- M.-D. Reid and R.-C. Williamson. Composite binary losses. JMLR, 11:2387–2422, 2010.
- Mark D Reid and Robert C Williamson. Information, divergence and risk for binary experiments. *Journal of Machine Learning Research*, 12(Mar):731–817, 2011.
- S. Rosset and E. Segal. Boosting density estimation. In NIPS, pages 641-648, 2002.
- R. E. Schapire. The strength of weak learnability. Machine Learning, pages 197–227, 1990.
- R. E. Schapire and Y. Singer. Improved boosting algorithms using confidence-rated predictions. *Machine Learning*, 37:297–336, 1999.
- S. Simić. On a new converse of Jensen's inequality. Publications de l'Institut Mathématique, 85:107–110, 2009a.
- S. Simić. On an upperbound for Jensen's inequality. *Journal of Inequalities in Pure and Applied Mathematics*, 10, 2009b.
- I.-O. Tolstikhin, S. Gelly, O. Bousquet, C.-J. Simon-Gabriel, and B. Schölkopf. Adagan: Boosting generative models. In NIPS, pages 5430–5439, 2017.
- T. Zhang. Sequential greedy approximation for certain convex optimization problems. *IEEE Trans. IT*, 49:682–691, 2003.

Supplementary Material for Boosted Density Estimation Remastered

A Epilogue

Results in the area of iterative approaches to density estimation, including boosting approaches which are iterative by nature, can be characterized according to three features: how the *convergence* is characterized, what kind of *assumptions* it does rely upon and finally, whether it is of direct relevance to current *empirical settings* for machine learning.

Regarding convergence, there are three kinds of formal results that are traditionally proven. Some are convergence without rates [Grover and Ermon, 2018, Dudík et al., 2004], and others give rates that are negligible with regard to recent results (including ours) [Rosset and Segal, 2002]. In the third and final category are explicit convergence rates. Some of the related approaches have an explicit intractable objective and they rather optimize a tractable surrogate bound. This is the case for variational inference, where the surrogate is the evidence lower-bound [Guo et al., 2016, Khan et al., 2016, Locatello et al., 2017, Miller et al., 2017]. Because of the explicit gap to the intractable optimum, we do not mean to compare such approaches to ours, but can summarize most of the formal results in those papers as showing sublinear convergence, that is, of the form $I(P,Q_T) \leq \inf_Q I(P,Q) + J/T$ for J > 0 parameter dependant and I defining a suitable divergence.

In the rest of the related approaches, it quite remarkable that all of them exploit the same Frank-Wolfe-type update (1) [Li and Barron, 2000, Naito and Eguchi, 2013, Tolstikhin et al., 2017, Zhang, 2003] — even when the connection to Frank–Wolfe is explicit in few of them [Locatello et al., 2017]. Until recently [Tolstikhin et al., 2017], all these other approaches essentially displayed sublinear convergence rates [Li and Barron, 2000, Naito and Eguchi, 2013, Zhang, 2003]. This can be compared to our rates from Theorem 15 and Theorem 18. We compare favorably with them from three standpoints. First, all these algorithms integrate calls to an oracle/subroutine that needs to solve a nested optimization problem for its optimum — the contraint put on our oracle, the weak learner, appears much weaker. Second, all these algorithms integrate parameters whose computation would require the full knowledge of distributions [Naito and Eguchi, 2013, Zhang, 2003] or their parameterized space [Li and Barron, 2000]. It is unclear how approximations would impact convergence [Miller et al., 2017]. In our case, Theorem 18 just operates on estimated parameters, straightforward to compute. Third and last, previous works make more stringent structural assumptions restricting the form of the optimum [Li and Barron, 2000, Naito and Eguchi, 2013, Zhang, 2003], while we just assume that c_t^{\star} is bounded, which puts a constraint — easily enforceable — on the proposals of the weak learner and not on the optimum.

To drill down further in the **assumptions** required, the very few previous approaches that manage to beat sublinear convergence to reach geometric convergence — that we reach in Theorem 19 — require very strong assumptions, such as the constraint that iterates are close enough to the optimum sought [Tolstikhin et al., 2017, Corollaries 1, 2]. In fact, in this latter work, the parameterization of the weight α in (1) chosen for their experiments *implicitly imposes* the convergence of iterates to this optimum [Tolstikhin et al., 2017, §4]. In our case, we have shown that equivalent convergence rates can be obtained without boosting (Corollary 6) but with an assumption which is used in [Tolstikhin et al., 2017, Corollary 1, Eq. 10], and is thus very strong. Even when this is not our main result, Corollary 6 is new and interesting in the light of [Tolstikhin et al., 2017]'s results because (i) it does not make use of their convex mixture model and (ii) we do not have the additional technical requirement that $P(dQ_{t-1}/dP = 0) < \alpha_t$, that is, roughly the mass where $dQ_{t-1} = 0$ is bounded by the *leveraging* coefficient. Our main result on geometric convergence shows that such convergence is within reach with a much weaker assumptions than [Tolstikhin et al., 2017, Corollary 1, Eq. 10], in fact as weak as the weak learning assumption. To get our result, we need an additional assumption on the lower-boundedness of the log-errors ε_t a. e. via the WDA, but this is still very weak considering that we fit an exponential family and in interesting applications like image processing, domain \mathcal{X} is closed so unless dP is allowed to peak arbitrarily, we essentially get WDA for reasonable Γ_{ε} .

Now, why is the assessment of all assumptions important in the light of experimental settings? Because it brings them to a trial by fire, as to whether results survive to experimental machine learning, with available information which is in general a partial estimated snapshot of the theory. It should be clear at this point that, with the *sole* exception of a *subset of* variational approaches — which, again, settle for an explicitly tractable surrogate of the objective —, *all previous approaches* would fail at this test, [Grover and Ermon, 2018, Guo et al., 2016, Li and Barron, 2000, Locatello et al., 2017, Naito and Eguchi, 2013, Tolstikhin et al., 2017, Zhang, 2003]. They would all fail essentially because in practice, we obviously would not have access to P to test assumptions nor carry out fine-grained optimisation involving P. To our knowledge, our result in §C is the first attempt to provide an algorithm fully executable on current experimental learning settings and whose convergence relies on assumptions that would also easily be testable or enforceable empirically.

We must insist however on the fact that all previous approaches that investigate variational inference or GANs get a black box sampler which may be hard to train *but* it always easy to sample from, in particular high dimensions [Guo et al., 2016, Khan et al., 2016, Locatello et al., 2017, Miller et al., 2017, Tolstikhin et al., 2017] — this is clearly where the bottleneck of our theory lies currently, even when our experiments display that efficient sampling is available up to moderate dimensions. We conjecture that it is much further scalable.

B The error term

Recall the reparameterised variational problem from §2

minimise
$$J(u) \doteq E_Q f^* \circ f' \circ u - E_P f' \circ u$$
 subject to $u \in \mathcal{F}$. (V)

The solution to (V) easily follows when \mathcal{F} is a large enough set of measurable functions [Nowozin et al., 2016, Nguyen et al., 2010, Grover and Ermon, 2018]. However when \mathcal{F} is a more constrained class, a stronger result is necessary. Assume \mathcal{F} is a subset of the normed space, $(\mathcal{F}, |\cdot|)$. Let \mathcal{F}^* be its continuous dual. The Fréchet normal cone (also called prenormal cone) of $\mathcal{F} \subseteq \mathcal{F}$ at $u \in \mathcal{F}$ is

$$\mathcal{N}_{\mathcal{F}}(u) \stackrel{\cdot}{=} \left\{ u^* \in \mathscr{F}^* : \limsup_{\mathcal{F} \supseteq (v) \to u} \frac{\langle u^*, v - u \rangle}{|v - u|} \le 0 \right\}.$$

When \mathcal{F} is convex, $N_{\mathcal{F}}(u)$ is the ordinary normal cone.

Theorem 1. Assume $f : \mathbb{R}_+ \to \mathbb{R}_+$ is strictly convex and twice differentiable, and \mathcal{F} is a normed space of functions $\mathcal{X} \to \operatorname{int}(\operatorname{dom} f)$. Let $\mathcal{F} \subseteq \mathcal{F}$ and $\overline{u} \in \operatorname{arg\,min}_{u \in \mathcal{F}} J(u)$. If J is finite on a neighbourhood of \overline{u} , then

$$\bar{u} \in \frac{\mathrm{d}P}{\mathrm{d}Q} - \mathrm{N}_{\mathcal{F}}(\bar{u}).$$

If, in addition, \mathcal{F} is convex with $dP/dQ \in int \mathcal{F}$, then $\bar{u} = dP/dQ$.

Proof. Because f is twice differentiable on int(dom f), and J is finite on a neighbourhood of \bar{u} , J is Fréchet differentiable at \bar{u} with

$$J'(\bar{u}) = ((f^*)' \circ f' \circ \bar{u}) \cdot (f'' \circ \bar{u}) \cdot dQ - (f'' \circ \bar{u}) \cdot dP,$$

= $\bar{u} \cdot (f'' \circ \bar{u}) \cdot dQ - (f'' \circ \bar{u}) \cdot dP,$

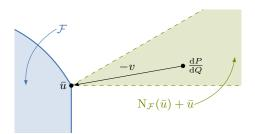


Figure 11: Illustration of Theorem 1 wherein there exists $v \in N_{\mathcal{F}}(\bar{u})$ which pulls the unconstrained minimiser, dP/dQ, onto the constrained minimiser, \bar{u} .

where $(f^*)' = (f')^{-1}$ since f is strictly convex. By hypothesis J attains its minimum on \mathcal{F} at \bar{u} , thus Fermat's rule [Penot, 2012, Theorem 2.97, p. 170] yields

$$\begin{aligned} 0 \in J'(\bar{u}) + \mathcal{N}_{\mathcal{F}}(\bar{u}) &\iff 0 \in \bar{u} \cdot (f'' \circ \bar{u}) \cdot \mathrm{d}Q - (f'' \circ \bar{u}) \cdot \mathrm{d}P + \mathcal{N}_{\mathcal{F}}(\bar{u}) \\ &\iff 0 \in \bar{u} - \frac{\mathrm{d}P}{\mathrm{d}Q} + \frac{1}{(f'' \circ \bar{u}) \cdot \mathrm{d}Q} \cdot \mathcal{N}_{\mathcal{F}}(\bar{u}) \\ &\iff \bar{u} \in \frac{\mathrm{d}P}{\mathrm{d}Q} - \mathcal{N}_{\mathcal{F}}(\bar{u}), \end{aligned}$$

where the final biconditional follows since $N_{\mathcal{F}}(\bar{u})$ is a cone.

Now, suppose $dP/dQ \in int \mathcal{F}$ with \mathcal{F} convex. Then the Fréchet cone becomes usual normal cone [Penot, 2012, Ex. 6, p. 174],

$$N_{\mathcal{F}}(\bar{u}) \stackrel{\cdot}{=} \{ u^* \in \mathcal{F}^* : (\forall v \in \mathcal{F}) \quad \langle u^*, v - \bar{u} \rangle \le 0 \}.$$

It's immediate from the definition that $N_{\mathcal{F}}$ always contains 0. We use a contradiction to show that $N_{\mathcal{F}}(\bar{u}) \subseteq \{0\}$. Take $z^* \neq 0 \in N_{\mathcal{F}}(\bar{u})$. Let $\mathcal{F}_{\bar{u}} \doteq \mathcal{F} - \bar{u}$. First note that $\bar{u} \in \operatorname{int} \mathcal{F}$ implies $0 \in \operatorname{int} \mathcal{F}_{\bar{u}}$. Thus there is a closed symmetric neighbourhood U with $0 \in U \subseteq \operatorname{int} \mathcal{F}_{\bar{u}}$. The Hahn–Banach strong separation theorem [Penot, 2012, Theorem 1.79, p. 55] guarantees the existence of a vector $u \in U$ such that

$$\langle z^*, u \rangle > 0 \iff (\exists v \in \mathcal{F}) \quad \langle z^*, v - \bar{u} \rangle > 0,$$

contradicting the assumption $z^* \in N_{\mathcal{F}}$. Thus $N_{\mathcal{F}}(dP/dQ) = \{0\}$.

The set $N_{\mathcal{F}}(\bar{u})$ can be thought of as containing a direction v that pulls dP/dQ to the constrained minimiser \bar{u} . This is illustrated in Figure 11.

Theorem 1 also gives us give a more explicit characterisation of the error term in $\S3$ since

$$(\exists v_t \in \mathcal{N}_{\mathcal{F}}(d_t)) \quad d_t = \frac{\mathrm{d}P}{\mathrm{d}Q_t} \cdot \varepsilon_t = \frac{\mathrm{d}P}{\mathrm{d}Q_t} - v_t, \iff \varepsilon_t = 1 - \frac{\mathrm{d}Q_{t-1}}{\mathrm{d}P} \cdot v_t.$$

C Boosting with estimates

In practice, we do not have access to P and we rather sample from Q. We thus assume the possibility to sample¹¹ P and $Q_{.}$ to compute all needed estimates of μ_P and $\nu_{Q_{.}}$. So let us assume that the weak learner has access to a sampler of P and a sampler of $Q_{.}$, "SAMPL". SAMPL takes as input a distribution and a natural m; it samples from the distribution and returns an i.i.d. sample of size m. It does so separately for P and Q, with separate sizes m_P and m_Q for the respective samples. The full Algorithm 2 is very similar to Algorithm 1

¹¹We could also assume the availability of training samples, in particular for P as is usually carried out.

Algorithm 1 AdaBoDE	Algorithm 2 AdaBoDE.EST
Input: distributions P, Q_0 , natural T ;	Input: distributions $P, Q_0, T \in \mathbb{N}_*, 0 < \delta \leq 1$;
for $t = 1$ to T do	
$c_t \leftarrow \text{WEAKLEARN}(P, Q_{t-1});$	for $t = 1$ to T do
Pick $\nu_{Q_{t-1}}$ as in (8) and α_t as	$(c_t, \hat{\nu}_{Q_{t-1}}) \leftarrow \text{WEAKLEARN}(P, Q_{t-1}, \delta, T);$
$\alpha_t \leftarrow \min\left\{1, \frac{1}{2c_t^\star} \log\left(\frac{1+\nu_{Q_{t-1}}}{1-\nu_{Q_{t-1}}}\right)\right\};$	$\alpha_t \leftarrow \min\left\{1, \frac{1}{2c_t^*}\log\left(\frac{1+\hat{\nu}_{Q_{t-1}}}{1-\hat{\nu}_{Q_{t-1}}}\right)\right\};$
Pick Q_t as in (3) with $d_t = \exp \circ c_t$;	Pick Q_t as in (3) with $d_t = \exp(c_t)$;
end for	end for
Return: Q_T	Return: Q_T

if we except the fact that the weak learner also returns an estimate for $\nu_{Q_{t-1}}$. To analyze Algorithm 2 requires however more than just the boosting material developed so far, since nothing guarantees that estimates of μ_P and $\nu_{Q_{\perp}}$ meeting WLA would imply μ_P and $\nu_{Q_{\perp}}$ meeting WLA as well. We therefore replace WLA by one which relies on *estimates* computed over large enough samples. We call it the *Empirical* Weak Learner Assumption (EWLA). It involves two additional parameters, $\kappa^* = \nu_{c_t^*}(1 - \nu_{c_t^*})/2$ (> 0), where $\nu_{c_t^*}$, which depends only on c_t^* , is defined in (42), and some $0 < \delta \leq 1$.

Assumption 3 (Empirical Weak Learner Assumption). There exists $\gamma_P, \gamma_Q \in (0, 1]$ such that the following holds: at each iteration t = 1, 2, ..., T, WEAKLEARN estimates $\hat{\mu}_P$ and $\hat{\nu}_{Q_{t-1}}$ respectively from

$$SAMPL(P, m_P)$$
 and $SAMPL(Q_{t-1}, m_Q)$

with m_P, m_Q satisfying

$$m_P \ge \frac{1}{(\kappa^* \gamma_P)^2} \log \frac{4T}{\delta} \quad and \quad m_Q \ge \frac{1}{(\kappa^* \gamma_Q)^2} \log \frac{4T}{\delta},$$
 (EWLA _{δ,T})

and returns, along with $\hat{\nu}_{Q_{t-1}}$, c_t satisfying $\hat{\mu}_P \geq \gamma_P$ and $\hat{\nu}_{Q_{t-1}} \geq \gamma_Q$.

The weak learner thus also take as input δ and T, as displayed in Algorithm 2. We emphasize the fact that EWLA_{δ,T} is just assuming the ability for WEAKLEARN to have i.i.d. samples from P and Q and get a classifier c_t that *empirically* satisfies WLA. Since we still focus on the decrease of KL(P, Q_{\cdot}), one might expect this to weaken our results, which is indeed the case, *but* we can show that *only* constants are *slightly* affected, thereby not changing significantly convergence rates. We provide in one theorem the reframing of both Theorem 15 and Theorem 17. In the same way as we did for Theorem 17, whenever we are in the clamped regime for α_t , we let $\hat{\delta}_{t-1} \geq 0$ be defined from $\hat{\nu}_{Q_{t-1}} = (1 + \hat{\delta}_{t-1})\nu_{c_t^*}$.

Theorem 23. Suppose EWLA_{δ,T} holds. Then with probability of at least $1 - \delta$,

$$(\forall t = 1, 2, ..., T)$$
 $\operatorname{KL}(P, Q_t) \leq \operatorname{KL}(P, Q_{t-1}) - \Delta_t,$

where

$$\Delta_t \doteq \begin{cases} \frac{\hat{\mu}_P}{16} \log\left(\frac{1+\hat{\nu}_{Q_{t-1}}}{1-\hat{\nu}_{Q_{t-1}}}\right) & \text{in the non-clamped regime,} \\ \frac{\hat{\mu}_P c_t^*}{2} + \nu_{c_t^*}^2 \cdot \left(\frac{1}{4} + \frac{\hat{\delta}_{t-1}}{1-\nu_{c_t^*}^2}\right) & \text{otherwise.} \end{cases}$$

D Proofs of formal results

Proposition 2. The normalisation factors can be written recursively with $Z_t = Z_{t-1} \cdot E_{Q_{t-1}} d_t^{\alpha_t}$.

Proof. We just need to write

$$\frac{Z_t}{Z_{t-1}} = \frac{1}{Z_{t-1}} \int d\tilde{Q}_t = \frac{1}{Z_{t-1}} \int d_t^{\alpha_t} d\tilde{Q}_{t-1} = \int d_t^{\alpha_t} dQ_{t-1} = \mathcal{E}_{Q_{t-1}} d_t^{\alpha_t}$$
(9)

thus $Z_t = Z_{t-1} \cdot \mathbf{E}_{Q_{t-1}} d_t^{\alpha_t}$.

Proposition 3. Let Q_t be defined via (3) with a sequence of binary classifiers $c_1, \ldots, c_t \in C(\mathcal{X})$. Then Q_t is an exponential family distribution with natural parameter $\alpha = (\alpha_1, \ldots, \alpha_t)$ and sufficient statistic $c(x) = (c_1(x), \ldots, c_t(x))$.

Proof. We can convert the binary classifiers $c_1, \ldots, c_t \in \mathcal{C}(\mathcal{X})$ to a sequence of density ratios (d_i) using the connections in §2, which yields

$$d_i^{\alpha_i} \stackrel{\cdot}{=} (\varphi \circ \sigma \circ c_i)^{\alpha_i} = \exp \circ (\alpha_i c_i).$$

In this setting, the multiplicative density at round t is

$$dQ_t(x) \stackrel{(3)}{=} \frac{1}{\int \prod_{i=1}^t d_i^{\alpha_i} dQ_0} \prod_{i=1}^t d_i^{\alpha_i} dQ_i(x)$$
$$= \exp\left(\sum_{i=1}^t \alpha_i c_i(x) - C(\alpha)\right) dQ_0(x),$$

with $\alpha = (\alpha_1, \ldots, \alpha_t)$ and $C(\alpha) = \log \int \exp\left(\sum_{i=1}^t \alpha_i c_i\right) dQ_0$, which is an exponential family distribution with natural parameter α , sufficient statistic $c(x) = (c_1(x), \ldots, c_t(x))$, cumulant function $C(\alpha)$, reference measure Q_0 . We note that in the general case, it may be the case that for some non-all-zero constants $z_0, z_1, \ldots, z_t \in \mathbb{R}$, we have $z_0 = \sum_{i=1}^t z_i c_i(x)$, that is, the representation is not minimal.

Lemma 4. For any $\alpha_t \in [0,1]$ and $\varepsilon_t \in [0,+\infty)^{\mathcal{X}}$ we have:

$$\exp\left(\alpha_t \left(\mathbf{E}_{Q_{t-1}} \log \varepsilon_t - \mathbf{r} \mathbf{KL}(P, Q_{t-1}) \right) \right) \leq \frac{Z_t}{Z_{t-1}} \leq \left(\mathbf{E}_P \, \varepsilon_t \right)^{\alpha_t}.$$

Proof. Since $\alpha_t \in [0, 1]$, by Jensen's inequality it follows that

$$\mathbf{E}_{Q_{t-1}} d_t^{\alpha_t} \le \left(\mathbf{E}_{Q_{t-1}} d_t \right)^{\alpha_t} = \left(\int \frac{\mathrm{d}P}{\mathrm{d}Q_{t-1}} \cdot \varepsilon_t \,\mathrm{d}Q_{t-1} \right)^{\alpha_t} = \left(\mathbf{E}_P \,\varepsilon_t \right)^{\alpha_t}.$$
 (10)

The upper bound on Z_t/Z_{t-1} follows:

$$\frac{Z_t}{Z_{t-1}} \stackrel{(9)}{=} \mathbf{E}_{Q_{t-1}} d_t^{\alpha_t} \stackrel{(10)}{\leq} (\mathbf{E}_P \, \varepsilon_t)^{\alpha_t}.$$

For the lower bound on Z_t/Z_{t-1} , note that

$$\log\left(\frac{Z_t}{Z_{t-1}}\right) \stackrel{(9)}{=} \log \mathcal{E}_{Q_{t-1}} d_t^{\alpha}$$

$$\geq \alpha_t \mathcal{E}_{Q_{t-1}} \log d_t$$

$$= \alpha_t \mathcal{E}_{Q_{t-1}} \left[\log \varepsilon_t + \log\left(\frac{\mathrm{d}P}{\mathrm{d}Q_{t-1}}\right)\right],$$

which implies the lemma.

The error term allows us to bound the KL divergence of P from Q_t as follows.

Theorem 5. For any $\alpha_t \in [0,1]$, letting Q_t, Q_{t-1} as in (4), we have:

$$(\forall d_t \in \mathcal{R}(\mathcal{X})) \quad \mathrm{KL}(P, Q_t|_{\alpha_t}) \le (1 - \alpha_t) \, \mathrm{KL}(P, Q_{t-1}) + \alpha_t (\log \mathrm{E}_P \, \varepsilon_t - \mathrm{E}_P \log \varepsilon_t).$$
(11)

where $d_t = \mathrm{d}P/\mathrm{d}Q_{t-1} \cdot \varepsilon_t$.

Proof. First note that

$$dQ_t = \frac{1}{Z_t} d\tilde{Q}_t = \frac{1}{Z_t} d_t^{\alpha_t} d\tilde{Q}_{t-1} = \frac{Z_{t-1}}{Z_t} d_t^{\alpha_t} dQ_{t-1}.$$
 (12)

Now consider the following two identities:

$$-\alpha_t \log \mathcal{E}_P \,\varepsilon_t \le \log \left(\frac{Z_{t-1}}{Z_t}\right),\tag{13}$$

which follows from Lemma 4, and

$$\int \left(\log\left(\frac{\mathrm{d}P}{\mathrm{d}Q_{t-1}}\right) - \alpha_t \log d_t \right) \mathrm{d}P \tag{14}$$

$$= \int \left(\log\left(\frac{\mathrm{d}P}{\mathrm{d}Q_{t-1}}\right) - \alpha_t \log\left(\frac{\mathrm{d}P}{\mathrm{d}Q_{t-1}}\right) - \alpha_t \log \varepsilon_t \right) \mathrm{d}P \tag{14}$$

$$= (1 - \alpha_t) \int \log\left(\frac{\mathrm{d}P}{\mathrm{d}Q_{t-1}}\right) \mathrm{d}P - \alpha_t \int \log \varepsilon_t \mathrm{d}P \tag{14}$$

$$= (1 - \alpha_t) \operatorname{KL}(P, Q_{t-1}) - \alpha_t \operatorname{E}_P \log \varepsilon_t.$$

Then

$$\begin{split} \operatorname{KL}(P,Q_t) &= \int \log\left(\frac{\mathrm{d}P}{\mathrm{d}Q_t}\right) \mathrm{d}P \\ & \stackrel{(12)}{=} \int \left(\log\left(\frac{\mathrm{d}P}{\mathrm{d}Q_{t-1}}\right) - \log\left(\frac{Z_{t-1}}{Z_t}d_t^{\alpha_t}\right)\right) \mathrm{d}P \\ &= \underbrace{\int \left(\log\left(\frac{\mathrm{d}P}{\mathrm{d}Q_{t-1}}\right) - \alpha_t \log d_t\right) \mathrm{d}P}_{(14)} - \underbrace{\log\left(\frac{Z_{t-1}}{Z_t}\right)}_{(13)} \\ &\leq (1 - \alpha_t) \operatorname{KL}(P,Q_{t-1}) + \alpha_t (\log \operatorname{E}_P \varepsilon_t - \operatorname{E}_P \log \varepsilon_t), \end{split}$$

as claimed.

Corollary 6. For any $\alpha_t \in [0,1]$ and $\varepsilon_t \in [0,+\infty)^{\mathcal{X}}$, letting Q_t as in (3) and R_t from (6). If R_t satisfies

$$\operatorname{KL}(P, R_t) \leq \gamma \operatorname{KL}(P, Q_{t-1})$$

for $\gamma \in [0,1]$, then

$$\operatorname{KL}(P, Q_t|_{\alpha_t}) \le (1 - \alpha_t (1 - \gamma)) \operatorname{KL}(P, Q_{t-1}).$$
(15)

Proof. We first show

$$\operatorname{KL}(P, Q_t|_{\alpha_t}) \le (1 - \alpha_t) \operatorname{KL}(P, Q_{t-1}) + \alpha_t \operatorname{KL}(P, R_t).$$
(16)

By definition $\varepsilon_t = dR_t/dP$. The rightmost term in (11) reduces as follows

$$\begin{split} \log \mathbf{E}_{P} \, \varepsilon_{t} - \mathbf{E}_{P} \log \varepsilon_{t} &= \log \int \frac{\mathrm{d}\tilde{R}_{t}}{\mathrm{d}P} \,\mathrm{d}P - \int \log \left(\frac{\mathrm{d}\tilde{R}_{t}}{\mathrm{d}P}\right) \mathrm{d}P \\ &= \log \int \mathrm{d}\tilde{R}_{t} + \int \log \left(\frac{\mathrm{d}P}{\mathrm{d}\tilde{R}_{t}}\right) \mathrm{d}P \\ &= \int \left(\log \left(\frac{\mathrm{d}P}{\mathrm{d}\tilde{R}_{t}}\right) + \log \int \mathrm{d}\tilde{R}_{t}\right) \mathrm{d}P \\ &= \int \log \left(\frac{\mathrm{d}P}{\mathrm{d}\tilde{R}_{t}} \cdot \int \mathrm{d}\tilde{R}_{t}\right) \mathrm{d}P \\ &= \int \log \left(\frac{\mathrm{d}P}{\mathrm{d}\tilde{R}_{t}} \cdot \int \mathrm{d}\tilde{R}_{t}\right) \mathrm{d}P, \end{split}$$

which completes the proof of (16). The proof of (15) is then immediate.

Define WEAKLEARN the weak learner which, taking P and Q_{t-1} as input, delivers c_t satisfying the conditions of WLA. In the boosting theory, which involves a supervised learning problem, there is one condition instead of two as in WLA: given a distribution D over $\mathcal{X} \times \{-1, +1\}$, we rather require from the weak learner, WEAKLEARN^{*}, that

$$(\exists \gamma \in (0,1]) \quad \frac{1}{c_t^{\star}} \operatorname{E}_D y \cdot c_t \ge \gamma,$$

where y denotes the class, mapping $\mathcal{X} \to \{-1, +1\}$. While is seems rather intuitive that we can craft WEAKLEARN^{*} from WEAKLEARN, it is perhaps less intuitive as to whether the same can be done for the reverse direction. We now show that it is indeed the case and WLA and WLA^{*} are in fact equivalent.

Lemma 7. Suppose $\gamma_P = \gamma_Q = \gamma$ in WLA and WLA^{*}, without loss of generality. Then there exists WEAKLEARN satisfying WLA iff there exists WEAKLEARN^{*} satisfying WLA^{*}.

Proof. To simplify notations, we suppose without loss of generality that $\mathcal{C}(\mathcal{X}) \subseteq [-1, 1]^{\mathcal{X}}$.

(⇒) Let *D* be a distribution on $\mathcal{X} \times \{-1, +1\}$. It can be factored as a triple (π, P, N) where *P* is a distribution over the positive examples, *N* is a distribution over negative examples and π is the mixing probability, $\pi = \Pr_D[y = +1]$. Now, feed *P* and *N* in lieu of *P* and Q_t , repectively. We get c_t which, from WLA, satisfies $\mathbb{E}_N[-c_t] \ge \gamma$ and $\mathbb{E}_P[c_t] \ge \gamma$, which implies

$$\mathbf{E}_D[yc_t] = \pi \mathbf{E}_P[c_t] + (1-\pi) \mathbf{E}_N[-c_t] \ge \pi \gamma + (1-\pi)\gamma = \gamma$$

and we get our weak learner WEAKLEARN^{*} satisfying WLA^{*}.

(\Leftarrow) We create a two-class classification problem in which observations from P have positive class y = +1, observations from Q_t have negative class y = -1 and there is a special observation $x^* \in \mathcal{X}$ which is equally present with probability $1 - 2\pi$ in both the positive and negative class. Hence, we are artificially increasing the difficulty of the problem by making its Bayes optimum worse. Obviously, WLA* having to hold under any distribution, it will have to hold under the distribution D that we create. To explicit D, consider $\pi \in [0, 1/2]$ and the following sampler for D:

- sample $z \in [0, 1]$ uniformly;
 - if $z \leq (1 2\pi)/2$ return $(x^*, +1)$;
 - else if $z \leq 1 2\pi$ return $(x^*, -1)$;
 - else if $z \leq 1 \pi$, return $(x \sim P, +1)$;

- else return $(x \sim Q_t, -1);$

Let *D* denote the distribution induced on $\mathcal{X} \times \{-1, +1\}$. Remark that the error of Bayes optimum is at least $1/2 - \pi$. Let c_t returned by WEAKLEARN^{*}. We have because of WLA^{*},

$$\mathbf{E}_{D}[yc_{t}] = \pi(\mu_{P} + \nu_{Q_{t-1}}) + \left(\frac{1-2\pi}{2} - \frac{1-2\pi}{2}\right)c_{t}(x^{*}) = \pi(\mu_{P} + \nu_{Q_{t-1}}) \ge \gamma$$

Consider

$$\pi = \frac{\gamma}{1+\gamma}$$

Which makes

$$\mu_P + \nu_{Q_{t-1}} \ge 1 + \gamma.$$

It easily comes that if $\mu_P < \gamma$, then we must have $\nu_{Q_{t-1}} > 1$, which is not possible, and similarly if $\nu_{Q_{t-1}} < \gamma$, then we must have $\mu_P > 1$, which is also impossible. Therefore we have both $\mu_P \ge \gamma$ and $\nu_{Q_{t-1}} \ge \gamma$, and we get our weak learner WEAKLEARN meeting WLA, as claimed.

D.0.1 Proof of Theorem 15

The proof of Theorem 15 is achieved in two steps: (i) any c_t meeting WLA can be transformed through scaling into a classifier that we call *Properly Scaled* without changing it satisfying WLA (for the same parameters γ_P, γ_Q), (ii) Theorem 15 holds for such Properly Scaled classifiers.

Definition 4. The classifier c_t is said to be Properly Scaled (PS) if it meets:

$$\exp(2c_t^\star) \le 2 + \mu_P c_t^\star \tag{PS.1}$$

$$E_{Q_{t-1}} \exp(c_t) \le \exp\left(\frac{\mu_P c_t^*}{4}\right).$$
(PS.2)

Hence, we first show how any classifier meeting WLA can be made PS without changing μ_P nor $\nu_{Q_{t-1}}$ (hence, still meeting WLA), modulo a simple positive scaling. The proof involves a reverse of Jensen's inequality which is much simpler than previous bounds [Simić, 2009a,b] and of independent interest.

Our proof will equivalently give upper bounds on c_t^* that make c_t PS. We note that our proof is constructive, that is, we give eligible upper bounds for c_t^* . The proof of Theorem 12 is split in several lemmata, the first of which is straightforward since $\mu_P \ge 0$ under WLA.

Lemma 8. Suppose c_t meets WLA. Then, (PS.1) holds for any $c_t^* \leq \log(2)/2$.

To prove how to satisfy (PS.2), we use the notions of Bregman divergences and Bregman information. For $\varphi : \mathbb{R} \to \mathbb{R}$ convex differentiable with derivative φ' , we define the Bregman divergence with generator φ as $D_{\varphi}(z||z') = \varphi(z) - \varphi(z') - (z - z')\varphi'(z')$. Following [Banerjee et al., 2005], we define the minimal Bregman information of (c_t, Q_{t-1}) (or just Bregman information for short) relative to φ as

$$I_{\varphi}(c_t; Q_{t-1}) \stackrel{\cdot}{=} \mathbb{E}_{Q_{t-1}}[D_{\varphi}(c_t \| \mathbb{E}_{Q_{t-1}} c_t)].$$

The Bregman information is a generalization of the variance for which $\varphi(z) = z^2$. Jensen's inequality would give us a lowerbound, but we need an *upperbound*. We devise for this objective a reverse of Jensen's inequality. We suppose that c_t takes values in [a, b], where we would thus have |a| or b which would be c_t^* .

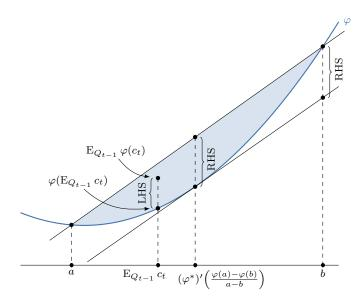


Figure 12: Proof of Lemma 9. The tangent represented is parallel to the chord linking $(a, \varphi(a))$ and $(b, \varphi(b))$. The LHS of (18) can be represented by the vertical difference labelled (always in the blue area). The RHS of (18), as a Bregman divergence, is the difference between the φ and its tangent at $(\varphi^*)'(\frac{\varphi(a)-\varphi(b)}{a-b})$, measured at either a, or b (pictured).

Lemma 9. (Reverse of Jensen's inequality) Suppose φ strictly convex differentiable and $c_t(x) \in [a, b]$ for all $x \in \mathcal{X}$. Then,

$$I_{\varphi}(c_t; Q_{t-1}) \le D_{\varphi}\left(u \left\| (\varphi^*)' \left(\frac{\varphi(a) - \varphi(b)}{a - b}\right) \right),\tag{18}$$

where u can be chosen to be a or b.

Proof. The proof is in fact straightforward, as illustrated in Figure 12.

We now show how to satisfy (PS.2).

Lemma 10. Suppose c_t meets WLA and

$$c_t^{\star} \le \left(\frac{\gamma_P}{4} + \frac{1 - \exp(-2\gamma_Q)}{2}\right).$$

Then

$$\operatorname{E}_{Q_{t-1}} \exp(c_t) \le \exp\left(\frac{\mu_P c_t^{\star}}{4}\right),$$

that is, (PS.2) holds.

Proof. Consider $\varphi(z) = \exp(z)$ and so $\varphi^*(z) = z \log z - z$ in Lemma 9. Suppose without loss of generality that $a = -c_t^*, b = c_t^*$. We get

$$I_{\exp}(c_t; Q_{t-1}) = \mathbb{E}_{Q_{t-1}} \exp(c_t) - \exp \mathbb{E}_{Q_{t-1}} c_t$$
$$\leq D_{\varphi} \left(c_t^{\star} \left\| (\varphi^{\star})' \left(\frac{\varphi(c_t^{\star}) - \varphi(-c_t^{\star})}{2c_t^{\star}} \right) \right) \right)$$

Now, we just need to ensure that

$$D_{\varphi}\left(c_{t}^{\star} \left\| (\varphi^{\star})'\left(\frac{\varphi(c_{t}^{\star}) - \varphi(-c_{t}^{\star})}{2c_{t}^{\star}}\right)\right) \le \exp\left(\frac{\mu_{P}c_{t}^{\star}}{4}\right) - \exp(-\nu_{Q_{t-1}}c_{t}^{\star}), \tag{19}$$

as indeed we shall then have, because of WLA,

$$\begin{aligned} \mathbf{E}_{Q_{t-1}} \exp(c_t) &\leq \exp\left(\frac{\gamma_P c_t^{\star}}{4}\right) - \exp(-\gamma_Q c_t^{\star}) + \exp \mathbf{E}_{Q_{t-1}} c_t \\ &\leq \exp\left(\frac{\mu_P c_t^{\star}}{4}\right) - \exp(-\nu_{Q_{t-1}} c_t^{\star}) + \exp(-\nu_{Q_{t-1}} c_t^{\star}) \\ &= \exp\left(\frac{\mu_P c_t^{\star}}{4}\right), \end{aligned}$$

which is the statement of the lemma.

Proposition 11. Pick $\varphi \doteq \exp$. If $|z| \le 2$, then

$$D_{\varphi}\left(z \left\| (\varphi^*)'\left(\frac{\varphi(z) - \varphi(-z)}{2z}\right)\right) \le z^2.$$

Proof. Equivalently, we need to show

$$z^{2} \ge \exp(z) \left(\frac{1}{2} - \frac{1}{2z}\right) + \exp(-z) \left(\frac{1}{2} + \frac{1}{2z}\right) \\ + \left(\frac{\exp(z) - \exp(-z)}{2z}\right) \log\left(\frac{\exp(z) - \exp(-z)}{2z}\right).$$

We split the proof in two. First, let us fix

$$g_1(z) \stackrel{\cdot}{=} \frac{2\left(\exp(z)\left(\frac{1}{2} - \frac{1}{2z}\right) + \exp(-z)\left(\frac{1}{2} + \frac{1}{2z}\right)\right)}{z^2}.$$

We remark that

$$g_1'(z) = \frac{\exp(-z)(-z^2 - 3z - 3 + \exp(2z)(z^2 - 3z + 3))}{2z^4}.$$

We then remark that, letting $g_2(z) \doteq -z^2 - 3z - 3 + \exp(2z)(z^2 - 3z + 3)$,

$$g_{2}(z) = -z^{2} - 3z - 3 + \sum_{k \ge 0} \frac{2^{k} z^{k+2}}{k!} - \sum_{k \ge 0} \frac{3 \cdot 2^{k} z^{k+1}}{k!} + \sum_{k \ge 0} \frac{3 \cdot 2^{k} z^{k}}{k!}$$
$$= -z^{2} - 3z - 3 + \sum_{k \ge 2} \frac{2^{k-2} z^{k}}{(k-2)!} - \sum_{k \ge 1} \frac{3 \cdot 2^{k-1} z^{k}}{(k-1)!} + \sum_{k \ge 0} \frac{3 \cdot 2^{k} z^{k}}{k!}$$
$$= \sum_{k \ge 2} \left(\frac{2^{k-2}}{(k-2)!} - \frac{3 \cdot 2^{k-1}}{(k-1)!} + \frac{3 \cdot 2^{k}}{k!} \right) z^{k}$$
$$= \sum_{k \ge 5} \left(\frac{2^{k-2}}{(k-2)!} - \frac{3 \cdot 2^{k-1}}{(k-1)!} + \frac{3 \cdot 2^{k}}{k!} \right) z^{k}$$
$$= \sum_{k \ge 5} \left(k^{2} - 7k + 12 \right) \frac{2^{k-2} z^{k}}{k!}.$$

We then check that $z \mapsto z^2 - 7z + 12 < 0$ only for $z \in (3, 4)$. That is, it is never negative over naturals so $g_2(z) \ge 0, \forall z \ge 0$. We also check that $\lim_0 g'_1(z) = 0$ and so $g_1(z)$ is increasing for $z \ge 0$. Finally,

$$g_1(2) = \frac{1}{2} \cdot \left(\frac{\exp(2)}{4} + \frac{3}{4\exp(2)}\right) < \frac{7.81}{8} < 1,$$

which shows that

$$(\forall |z| \le 2) \quad \exp(z) \left(\frac{1}{2} - \frac{1}{2z}\right) + \exp(-z) \left(\frac{1}{2} + \frac{1}{2z}\right) \le \frac{z^2}{2}.$$
 (20)

(The analysis for z < 0 uses the fact that the function is even.) We now show that we have

$$(\forall z \in [-2,2]) \quad \frac{\exp(z) - \exp(-z)}{2z} \le 1 + \frac{z^2}{4}.$$
 (21)

Hence, we want to show that $\exp(z) \le \exp(-z) + 2z + z^3/2$ for $z \in [-2, 2]$. We now have $\exp(-z) \ge 1 - z + z^2/2 - z^3/6 + z^4/24 - z^5/120$ for $z \ge 0$, so we just need to show $\exp(z) \le 1 - z + z^2/2 - z^3/6 + z^4/24 - z^5/120 + 2z + z^3/2 = 1 + z + z^2/2 + z^3/3 + z^4/24 - z^5/120 + 2z + z^3/2$ for $z \in [0, 2]$ (we will then use the fact that both functions in (21) are even), which simplifies, using Taylor series for exp, in showing

$$(\forall z \in [0, 2]) \quad \sum_{k \ge 6} \frac{z^k}{k!} \le \frac{z^3}{6} - \frac{z^5}{60},$$

or after dividing both sides by $z^3 > 0$ (the inequality is obviously true for z = 0),

$$(\forall z \in (0,2]) \quad \sum_{k \ge 6} \frac{1}{k(k-1)(k-2)} \cdot \frac{z^{k-3}}{(k-3)!} \le \frac{1}{6} - \frac{z^2}{60},$$

Since $k(k-1)(k-2) \ge 120$ for $k \ge 6$, it is enough to show that $\sum_{k\ge 6} \frac{z^{k-3}}{(k-3)!} \le 20 - 2z^2$. But $\sum_{k\ge 6} \frac{z^{k-3}}{(k-3)!} = \sum_{k\ge 3} \frac{z^k}{k!} = \exp(z) - 1 - z - z^2/2$, so we just need to show that $\exp(z) \le 21 + z - 3z^2/2$ for $z \in (0, 2]$, which is easy to show as the rhs is concave, decreasing for $z \ge 1/3$ and intersecting exp for $z \ge 5/2$. So (21) holds. Since $\log(z) \le z - 1$, we get

$$\left(\frac{\exp(z) - \exp(-z)}{2z}\right) \log\left(\frac{\exp(z) - \exp(-z)}{2z}\right) \le \frac{z \exp(z) - z \exp(-z)}{8}$$

Now, we have $\exp(z) - \exp(-z) - 4z \leq 0$ for $z \in [0, 2]$, since the function is strictly convex for $z \geq 0$ with two roots at z = 0 and z > 2. Reorganising, this shows that $(z \exp(z) - z \exp(-z))/8 \leq z^2/2$ for $z \in [0, 2]$, and so

$$(\forall z \in [0,2]) \quad \left(\frac{\exp(z) - \exp(-z)}{2z}\right) \log\left(\frac{\exp(z) - \exp(-z)}{2z}\right) \le \frac{z^2}{2}.$$

Putting it together with (20), we now have

$$D_{\varphi}\left(z \left\| (\varphi^*)'\left(\frac{\varphi(z) - \varphi(-z)}{2z}\right)\right)\right)$$

= $\exp(z)\left(\frac{1}{2} - \frac{1}{2z}\right) + \exp(-z)\left(\frac{1}{2} + \frac{1}{2z}\right)$
+ $\left(\frac{\exp(z) - \exp(-z)}{2z}\right)\log\left(\frac{\exp(z) - \exp(-z)}{2z}\right)$
= $\frac{z^2}{2} + \frac{z^2}{2}$
= z^2

for $z \in [0, 2]$, and therefore, since both functions are even, the same holds for $z \in [-2, 0]$ and completes the proof.

To show (19), we therefore just need to ensure c_t^{\star} small enough so that

$$c_t^{\star 2} \le \exp\left(\frac{\mu_P c_t^{\star}}{4}\right) - \exp(-\nu_{Q_{t-1}} c_t^{\star}).$$
 (22)

Because $\exp(-\nu_{Q_{t-1}}c_t^*)$ is convex, it is upper-bounded over the interval [0, 2] by its chord between its two points in abscissae 0 and 2,

$$(\forall c_t^* \in [0,2]) \quad \exp(-\nu_{Q_{t-1}}c_t^*) \le 1 - \frac{1 - \exp(-2\nu_{Q_{t-1}})}{2}c_t^*,$$

and we also have, since $\exp(z) \ge 1 + z$,

$$\exp\!\left(\frac{\mu_P c_t^\star}{4}\right) \ge 1 + \frac{\mu_P c_t^\star}{4}$$

To ensure (22), it is therefore sufficient, as long as $c_t^{\star} \in (0, 2]$, that

$$c_t^{\star 2} \le \left(\frac{\mu_P}{4} + \frac{1 - \exp(-2\nu_{Q_{t-1}})}{2}\right) c_t^{\star},$$

which, after simplification and considering WLA, is achieved provided

$$c_t^* \le \left(\frac{\gamma_P}{4} + \frac{1 - \exp(-2\gamma_Q)}{2}\right). \tag{23}$$

There remains to check that the condition of Proposition 11 applies, that is, $c_t^* \leq 2$. The maximal value of the rhs in (23), taking into account that $\gamma_P, \gamma_Q \leq 1$, is $1/4 + (1 - \exp(-2))/2 \approx 0.57 < 2$, which shows that the condition of Proposition 11 indeed applies and proves Lemma 10.

Theorem 12. Suppose c_t satisfies WLA. Then there exists a constant $\eta > 0$ such that $\eta \cdot c_t$ satisfies WLA and is PS.

Proof. Even when better bounds are possible, the combination of Lemma 8 and Lemma 10 show that any c_t satisfying the WLA, positively scaled so that $c_t^* \leq \log(2)/2$, still satisfies WLA and is PS, as claimed.

We shall now prove Theorem 15. The proof mainly consists of two lemmata, one showing that $E_{Q_{t-1}} \exp(\alpha_t c_t)$ is small, the second one showing, under conditions on c_t , that $E_{Q_{t-1}} \exp(c_t)$ is conveniently upper-bounded by $E_{Q_{t-1}} \exp(\alpha_t c_t)$, leading to the theorem.

Lemma 13. Let $\alpha_t \stackrel{\cdot}{=} \frac{1}{2c_t^{\star}} \log\left(\frac{1+\nu_{Q_{t-1}}}{1-\nu_{Q_{t-1}}}\right)$. Then

$$\mathbb{E}_{Q_{t-1}} \exp(\alpha_t c_t) \le \sqrt{1 - \nu_{Q_{t-1}}^2}.$$

Proof. We know [Nock and Nielsen, 2007] that

$$(\forall a, b \in [-1, 1]) \quad 1 - ab \ge \sqrt{1 - a^2} \exp\left(-\frac{b}{2}\log\left(\frac{1 + a}{1 - a}\right)\right). \tag{24}$$

Let $a \stackrel{\cdot}{=} \nu_{Q_{t-1}}$ and $b \stackrel{\cdot}{=} -c_t/c_t^*$, for short. Then we obtain

$$\exp(\alpha_t c_t) = \exp\left(-\left(-c_t \cdot \frac{1}{2c_t^*} \log\left(\frac{1+\nu_{Q_{t-1}}}{1-\nu_{Q_{t-1}}}\right)\right)\right)$$

$$\stackrel{(24)}{\leq} \frac{1+\nu_{Q_{t-1}}\frac{c_t}{c_t^*}}{\sqrt{1-\nu_{Q_{t-1}}^2}}$$

$$= \frac{1-\nu_{Q_{t-1}} \cdot \left(-\frac{c_t}{c_t^*}\right)}{\sqrt{1-\nu_{Q_{t-1}}^2}},$$
(25)

which implies the lemma.

Lemma 14. Fix any $J \ge 0$. Suppose that the two conditions hold:

$$E_{Q_{t-1}}\exp(c_t) \le \exp\left(\frac{J}{2}\right),\tag{26}$$

$$\nu_{Q_{t-1}} \le \frac{J}{1+J}.\tag{27}$$

Then,

$$\mathbb{E}_{Q_{t-1}} \exp(c_t) \le \frac{1}{\sqrt{1 - \nu_{Q_{t-1}}^2}} \cdot \mathbb{E}_{Q_{t-1}} \exp(\alpha_t c_t + J).$$

Proof. Jensen's inequality yields

$$\mathbf{E}_{Q_{t-1}}\exp(\alpha_t c_t) \ge \exp(\mathbf{E}_{Q_{t-1}}\alpha_t c_t) = \exp(-\alpha_t c_t^* \nu_{Q_{t-1}}),$$

hence we rather show the stronger statement

$$E_{Q_{t-1}} \exp(c_t) \le \frac{1}{\sqrt{1 - \nu_{Q_{t-1}}^2}} \cdot \exp\left(-\alpha_t c_t^* \nu_{Q_{t-1}} + J\right).$$

We use two inequalities:

$$(\forall z \in [0,1]) \quad \frac{2z^2}{1-z} \ge 4\log\frac{1}{\sqrt{1-z^2}} \ge z\log\left(\frac{1+z}{1-z}\right).$$
 (28)

Let us summarize these as $A \ge B \ge C$. To first check these inequalities, we remark:

- to check $A \ge B$, we simplify it: it yields equivalently $g_1(z) \doteq z^2(1+z) \ge -(1-z^2)\log(1-z^2) \doteq g_2(z)$. We then check that $g'_2(z) = 2z(1+\log(1-z^2))$ while $g'_1(z) = 2z(1+3z/2)$. Both derivatives are continuous with the same limit in 0 and it is easy to check that for $z \ge 0$, $g'_2(z) \le g'_1(z)$. Since $g_1(0) = g_2(0)$, we get $A \ge B$;
- to check $B \ge C$, we simplify it, which yields equivalently $g_3(z) = (z-2)\log(1-z) (z+2)\log(1+z) \ge 0$. We have $g''_3(z) = 4z^2/(z^2-1)^2 \ge 0$, which shows the strict convexity of the function. We also have $g'_3(0) = g_3(0) = 0$, which gives $g_3(z) \ge 0$ for all z and shows $B \ge C$.

With the latter ineq. (28) and the expression of α_t for the regular boosting regime, we get

$$\frac{1}{\sqrt{1-\nu_{Q_{t-1}}^{2}}} \cdot \exp\left(-\alpha_{t}c_{t}^{*}\nu_{Q_{t-1}}+J\right) = \exp\left(J + \log\left(\frac{1}{\sqrt{1-\nu_{Q_{t-1}}^{2}}}\right) - \frac{\nu_{Q_{t-1}}}{2}\log\left(\frac{1+\nu_{Q_{t-1}}}{1-\nu_{Q_{t-1}}}\right)\right) \qquad (29)$$

$$\geq \exp\left(J - \frac{\nu_{Q_{t-1}}}{4}\log\left(\frac{1+\nu_{Q_{t-1}}}{1-\nu_{Q_{t-1}}}\right)\right) \\
\geq \exp\left(J - \frac{1}{4} \cdot \frac{2\nu_{Q_{t-1}}^{2}}{1-\nu_{Q_{t-1}}}\right).$$
(30)

The last inequality follows from the former ineq. (28). Suppose now that we can ensure

$$\frac{2\nu_{Q_{t-1}}^2}{1-\nu_{Q_{t-1}}} \le 2J. \tag{31}$$

It would follow from (30) that

$$\frac{1}{\sqrt{1-\nu_{Q_{t-1}}^2}} \cdot \exp\left(-\alpha_t c_t^* \nu_{Q_{t-1}} + J\right) \ge \exp\left(J - \frac{1}{4} \cdot 2J\right) = \exp\left(\frac{J}{2}\right),$$

and so to prove the lemma, we would just need

$$E_{Q_{t-1}}\exp(c_t) \le \exp\left(\frac{J}{2}\right),$$

which is precisely (26). To get (31), we equivalently need $\nu_{Q_{t-1}}^2 + J\nu_{Q_{t-1}} - J \leq 0$, that is,

$$\nu_{Q_{t-1}} \le \frac{1}{2} \cdot (-J + \sqrt{J^2 + 4J}) \tag{32}$$

To prove a simpler equivalent condition, we let $g_4(z) = (1+z)\sqrt{z^2 + 4z}/(z(3+z))$. We easily get $\lim_{\downarrow 0} g_4(z) = +\infty$, $\lim_{+\infty} g_4(z) = 1$ and $g'_4(z) = -6(z+4)/N$ with $N = (z^2 + 4z)^{3/2}(3+z)^2 \ge 0$, so $g_4(z) \ge 1$ for all $z \ge 0$, and reordering this inequality yields equivalently $z/(1+z) \le (1/2) \cdot (-z+\sqrt{z^2+4z})$ for $z \ge 0$, so to get (32), we just require $\nu_{Q_{t-1}} \le J/(1+J)$, which is (27), and ends the proof of Lemma 14.

Let $\alpha_t \doteq \min\left\{1, \frac{1}{2c_t^*} \log\left(\frac{1+\nu_{Q_{t-1}}}{1-\nu_{Q_{t-1}}}\right)\right\}$. Because there are two regimes for α_t , we define two boosting regimes, a *high boosting regime*, $\alpha_t = 1$ ("clamped"), and a *regular boosting regime*, $\alpha_t < 1$ ("not clamped"). We show two rates of decrease for the KL divergence, one for each regime.

Convergence in the regular boosting regime The WLA alone is sufficient to guarantee a significant decrease of the KL divergence of P from Q_{t-1} at each boosting iteration. The proof of the theorem uses a simple reverse of Jensen's inequality which may be of independent interest. Note that even when we require that c_t meet WLA, the decrease of the KL divergence uses its *actual* values for $\mu_P, \nu_{Q_{t-1}}$, which can yield a substantially larger KL decrease.

Theorem 15. In the regular boosting regime and under WLA,

$$\mathrm{KL}(P, Q_t|_{\alpha_t}) \le \mathrm{KL}(P, Q_{t-1}) - \frac{\mu_P}{4} \log\left(\frac{1 + \nu_{Q_{t-1}}}{1 - \nu_{Q_{t-1}}}\right).$$

Proof. We have

$$E_P \varepsilon_t = E_{Q_{t-1}} \left[\frac{\mathrm{d}P}{\mathrm{d}Q_{t-1}} \cdot \varepsilon_t \right] = E_{Q_{t-1}} \exp(c_t).$$
(33)

Hence, combining successively the statements of Lemma 14 (we check below that the conditions of the lemma are indeed satisfied) and Lemma 13, we get:

$$\log \mathbf{E}_{P} \,\varepsilon_{t} = \log \mathbf{E}_{Q_{t-1}} \exp(c_{t})$$

$$\leq \log \left(\frac{1}{\sqrt{1 - \nu_{Q_{t-1}}^{2}}} \cdot \mathbf{E}_{Q_{t-1}} \exp(\alpha_{t}c_{t} + J) \right)$$

$$= \log \left(\frac{\mathbf{E}_{Q_{t-1}} \exp(\alpha_{t}c_{t})}{\sqrt{1 - \nu_{Q_{t-1}}^{2}}} \cdot \exp(J) \right)$$

$$\leq \log \exp(J)$$

$$= J.$$
(35)

On the other hand, WLA yields

$$\mu_P c_t^{\star} = \mathcal{E}_P c_t = \mathcal{E}_P \log\left(\frac{\mathrm{d}P}{\mathrm{d}Q_{t-1}} \cdot \varepsilon_t\right) = \mathrm{KL}(P, Q_{t-1}) + \mathcal{E}_P \log \varepsilon_t.$$
(36)

Since $\alpha_t \geq 0$, it follows from Theorem 5 and (36), (35) in this order that

$$\begin{aligned} \operatorname{KL}(P,Q_t) &\leq \operatorname{KL}(P,Q_{t-1}) - \alpha_t (\operatorname{KL}(P,Q_{t-1}) + \operatorname{E}_P \log \varepsilon_t) + \alpha_t \log \operatorname{E}_P \varepsilon_t \\ &= \operatorname{KL}(P,Q_{t-1}) - \alpha_t \mu_P c_t^\star + \alpha_t \log \operatorname{E}_P \varepsilon_t \\ &\leq \operatorname{KL}(P,Q_{t-1}) - \alpha_t \mu_P c_t^\star + \alpha_t J \\ &= \operatorname{KL}(P,Q_{t-1}) - \alpha_t (\mu_P c_t^\star - J). \end{aligned}$$
(38)

It remains to fix $J = \mu_P c_t^*/2$, and we get

$$KL(P, Q_t) \le KL(P, Q_{t-1}) - \frac{\alpha_t \mu_P c_t^*}{2}$$

$$= KL(P, Q_{t-1}) - \frac{\mu_P}{4} \log\left(\frac{1 + \nu_{Q_{t-1}}}{1 - \nu_{Q_{t-1}}}\right),$$
(39)

which is the statement of the theorem. We end up the proof of Theorem 15 by showing that the PS property for c_t implies that the conditions of Lemma 14 are satisfied — hence, Theorem 15 is shown for c_t being PS, which we recall is always possible from Theorem 12 when c_t satisfies the WLA. While it is clear that (26) is one of the PS properties for c_t , we still need to show that the PS ensures (27) with $J = \mu_P c_t^*/2$, that is, we need to show that

$$\nu_{Q_{t-1}} \le \frac{\mu_P c_t^\star}{2 + \mu_P c_t^\star}.\tag{40}$$

Recall that we are in the regular boosting regime where we do not clamp α_t , and therefore, if we let

$$\nu_{c_t^{\star}} \stackrel{.}{=} \frac{\exp(2c_t^{\star}) - 1}{\exp(2c_t^{\star}) + 1} \in (0, 1), \tag{41}$$

then we know that $\nu_{Q_{t-1}} \leq \nu_{c_t^{\star}}$, so to have (40), it suffices to ensure $\nu_{c_t^{\star}} \leq \mu_P c_t^{\star}/(2 + \mu_P c_t^{\star})$, which equivalently yields

$$\exp(2c_t^\star) \le 2 + \mu_P c_t^\star,$$

which is the first PS property. This ends the proof of Theorem 15.

D.0.2 Proof of Theorem 17

Convergence in the high boosting regime This is where things get interesting; when α_t is clamped to 1, the decrease in the KL divergence at each iteration is *guaranteed* to be of order c_t^* , and can even be significantly larger depending on the actual values of $\nu_{Q_{t-1}}$ and $\nu_{c_t^*}$, defined as

$$\nu_{c_t^{\star}} \stackrel{\cdot}{=} \frac{\exp(2c_t^{\star}) - 1}{\exp(2c_t^{\star}) + 1} \in (0, 1).$$
(42)

Because $\alpha_t = 1$, we have $\nu_{Q_{t-1}} \ge \nu_{c_t^{\star}}$, so let us write $\nu_{Q_{t-1}} = (1 + \delta_{t-1})\nu_{c_t^{\star}}$ for some $\delta_{t-1} \ge 0$. Note that Theorem 17 does not assume WLA. It is worthwhile remarking that Theorem 18 is a direct consequence of Theorem 15 above.

We follow some of the same steps as for Theorem 15.

Lemma 16. Let $\alpha_t \doteq 1$. Then

$$E_{Q_{t-1}} \exp(c_t) \le \frac{1 - \nu_{Q_{t-1}} \nu_{c_t^*}}{\sqrt{1 - \nu_{c_t^*}^2}}$$

where $\nu_{c_t^{\star}}$ is defined in (41).

Ι

Proof. We have this time $E_{Q_{t-1}} \exp(c_t) = E_{Q_{t-1}} \exp(\alpha_t c_t)$. We use again (24) with $a = \nu_{c_t^*}$ and get, instead of (25):

$$\exp(\alpha_t c_t) \le \frac{1 - \nu_{c_t^\star} \cdot \left(-\frac{c_t}{c_t^\star}\right)}{\sqrt{1 - \nu_{c_t^\star}^2}},$$

which implies the lemma after taking the expectation and remarking that for the choice $a = \nu_{c_t^*}, \alpha_t = 1.$

Theorem 17. In the high boosting regime,

$$\operatorname{KL}(P, Q_t|_{\alpha_t}) \leq \operatorname{KL}(P, Q_{t-1}) - \mu_P c_t^{\star} - \nu_{c_t^{\star}}^2 \cdot \left(\frac{1}{2} + \frac{\delta_{t-1}}{1 - \nu_{c_t^{\star}}^2}\right)$$

Proof. Since we get a direct bound on $E_{Q_{t-1}} \exp(c_t)$, we can achieve the proof of Theorem 17 via (33) and (37) as

$$\begin{aligned} \operatorname{KL}(P,Q_{t}) &\leq \operatorname{KL}(P,Q_{t-1}) - \alpha_{t}(\operatorname{KL}(P,Q_{t-1}) + \operatorname{E}_{P}\log\varepsilon_{t}) + \alpha_{t}\log\operatorname{E}_{P}\varepsilon_{t} \\ &\leq \operatorname{KL}(P,Q_{t-1}) - \mu_{P}c_{t}^{\star} + \log\frac{1 - \nu_{Q_{t-1}}\nu_{c_{t}^{\star}}}{\sqrt{1 - \nu_{c_{t}^{\star}}^{2}}} \\ &= \operatorname{KL}(P,Q_{t-1}) - \mu_{P}c_{t}^{\star} \\ &+ \log\left(\frac{1 - \nu_{c_{t}^{\star}}^{2}}{\sqrt{1 - \nu_{c_{t}^{\star}}^{2}}} - (\nu_{Q_{t-1}} - \nu_{c_{t}^{\star}}) \cdot \frac{\nu_{c_{t}^{\star}}}{\sqrt{1 - \nu_{c_{t}^{\star}}^{2}}}\right) \\ &= \operatorname{KL}(P,Q_{t-1}) - \mu_{P}c_{t}^{\star} \\ &+ \log\left(\sqrt{1 - \nu_{c_{t}^{\star}}^{2}} - (\nu_{Q_{t-1}} - \nu_{c_{t}^{\star}}) \cdot \frac{\nu_{c_{t}^{\star}}}{\sqrt{1 - \nu_{c_{t}^{\star}}^{2}}}\right) \\ &= \operatorname{KL}(P,Q_{t-1}) - \mu_{P}c_{t}^{\star} + \frac{1}{2} \cdot \log(1 - \nu_{c_{t}^{\star}}^{2}) \\ &= \operatorname{KL}(P,Q_{t-1}) - \mu_{P}c_{t}^{\star} + \frac{1}{2} \cdot \log(1 - \nu_{c_{t}^{\star}}^{2}) \\ &\leq \operatorname{KL}(P,Q_{t-1}) - \mu_{P}c_{t}^{\star} - \frac{\nu_{c_{t}^{\star}}^{2}}{2} - (\nu_{Q_{t-1}} - \nu_{c_{t}^{\star}}) \cdot \frac{\nu_{c_{t}^{\star}}}{1 - \nu_{c_{t}^{\star}}^{2}} \\ &\leq \operatorname{KL}(P,Q_{t-1}) - \mu_{P}c_{t}^{\star} - \frac{\nu_{c_{t}^{\star}}^{2}}{2} - (\nu_{Q_{t-1}} - \nu_{c_{t}^{\star}}) \cdot \frac{\nu_{c_{t}^{\star}}}{1 - \nu_{c_{t}^{\star}}^{2}} \end{aligned}$$
(43)

where we have let $\nu_{Q_{t-1}} = (1 + \delta_{t-1})\nu_{c_t^*}$. In (43), we have used $\log(1-x) \leq -x$.

Theorem 18. Suppose WLA holds at each iteration. Then using Q_t as in (3) and α_t as in §3.2, we are guaranteed that $\text{KL}(P, Q_T) \leq \rho$ after a number of iterations T satisfying:

$$T \ge 2 \cdot \frac{\mathrm{KL}(P, Q_0) - \varrho}{\gamma_P \gamma_Q}.$$

Proof. The proof stems from the regular boosting regime, using $\log((1+z)/(1-z)) \ge 2z$ for $z \ge 0$. Better rates are possible using the high boosting regime, and in any case, Q_t as in (3) and α_t as in §3.2 define a simple boosting algorithm to come up with an analytical expression for Q_T that provably converges to P.

D.1 Proof of Theorem 19

We reformulate the theorem involving a new notation for readability purpose in the proof.

Theorem 19. Suppose WLA holds with $\gamma_Q \doteq \gamma_r \cdot c_t^*$ for some $\gamma_r > 0$ and WDA hold at each boosting iteration. Then we get after T boosting iterations:

$$\operatorname{KL}(P, Q_T) \le \left(1 - \frac{\min\{2, \gamma_r\}\gamma_P}{2(1 + \Gamma_{\varepsilon})}\right)^T \cdot \operatorname{KL}(P, Q_0).$$

Proof. We proceed in two steps, first showing how WDA bounds $\operatorname{KL}(P, Q_{t-1})$. We have by definition $\log(\mathrm{d}P/\mathrm{d}Q_{t-1}) + \log \varepsilon_t = c_t \leq c_t^*$, and so, taking expectations, we get $\operatorname{KL}(P, Q_{t-1}) + c_t^* \mu_{\varepsilon_t} \leq \int \mathrm{d}P c_t^* = c_t^*$. Hence,

$$\mathrm{KL}(P, Q_{t-1}) \le c_t^{\star} - c_t^{\star} \mu_{\varepsilon_t} \le (1 + \Gamma_{\varepsilon}) c_t^{\star}.$$

We now show the statement of the theorem. Suppose we are in the low-boosting regime where α_t is not clamped. In this case, since $\log((1+z)/(1-z)) \ge 2z$, we have

$$\alpha_t \geq \frac{\nu_{Q_{t-1}}}{c_t^\star} \geq \gamma_r,$$

and it comes from (39)

$$\operatorname{KL}(P, Q_t) \leq \operatorname{KL}(P, Q_{t-1}) - \frac{\gamma_r \gamma_P c_t^{\star}}{2}.$$

In the high-boosting regime, we have immediately $\operatorname{KL}(P, Q_t) \leq \operatorname{KL}(P, Q_{t-1}) - \gamma_P c_t^*$. So, letting $\rho \doteq \min\{1, \gamma_r/2\}$, we get under the assumptions of the theorem $\operatorname{KL}(P, Q_t) \leq \operatorname{KL}(P, Q_{t-1}) - \rho \gamma_P c_t^*$, and WDA yields in addition through D.1,

$$\begin{split} \operatorname{KL}(P,Q_t) &\leq \operatorname{KL}(P,Q_{t-1}) - \frac{\rho \gamma_P}{1 + \Gamma_{\varepsilon}} \cdot \operatorname{KL}(P,Q_{t-1}) \\ &= \left(1 - \frac{\min\{1,\gamma_r/2\}\gamma_P}{1 + \Gamma_{\varepsilon}}\right) \cdot \operatorname{KL}(P,Q_{t-1}) \\ &= \left(1 - \frac{\min\{2,\gamma_r\}\gamma_P}{2(1 + \Gamma_{\varepsilon})}\right) \cdot \operatorname{KL}(P,Q_{t-1}), \end{split}$$

and we get the statement of the theorem by replacing γ_r by its expression. This ends the proof of ??.

D.1.1 Proof of Theorem 23

The proof of Theorem 23 is essentially a rewriting of the proof of Theorem 15 and Theorem 17, taking into account that we have just samples from distributions to compute the estimates of edges and WLA. We split the proof in three steps, one that provides an additional Lemma we shall need for the next steps, one for the non-clamped regime for α_t , one for the clamped regime for α_t .

Step.1, We need the additional simple Lemma, which is an exploitation of basic concentration inequalities [McDiarmid, 1998, Section 3.1].

Lemma 20. For any $0 < \delta \leq 1$ and $0 < \kappa \leq 1$, suppose the weak learner samples at each iteration t = 1, 2, ..., T, m_P times P and m_Q times Q_t , such that the following constraints hold:

$$m_P \ge \frac{1}{\kappa^2 \gamma_P^2} \log \frac{4T}{\delta}$$
 and $m_Q \ge \frac{1}{\kappa^2 \gamma_Q^2} \log \frac{4T}{\delta}$.

Then there is probability $\geq 1 - \delta$ that for any t = 1, 2, ..., T, the current estimators $\hat{\mu}_P$ of μ_P and $\hat{\nu}_{Q_{t-1}}$ of $\nu_{Q_{t-1}}$ satisfy:

$$|\hat{\mu}_P - \mu_P| \le \kappa \gamma_P,\tag{44}$$

$$\left|\hat{\nu}_{Q_{t-1}} - \nu_{Q_{t-1}}\right| \le \kappa \gamma_Q. \tag{45}$$

From now on, we denote as E the proposition that both (44) and (45) hold for all T iterations, for some $0 < \kappa \leq 1$ that will be computed later.

We have a slightly weaker version of Lemma 13, straightforward to prove from Lemma 13. Lemma 21. Let $\alpha \stackrel{\cdot}{=} \frac{1}{1} \log^{\left(1+\hat{\nu}_{Q_{t-1}}\right)}$. Then we have under F.

Lemma 21. Let $\alpha_t \doteq \frac{1}{2c_t^*} \log\left(\frac{1+\hat{\nu}_{Q_{t-1}}}{1-\hat{\nu}_{Q_{t-1}}}\right)$. Then we have under E,

$$E_{Q_{t-1}} \exp(\alpha_t c_t) \le \sqrt{1 - \hat{\nu}_{Q_{t-1}}^2} + \frac{\kappa \gamma_Q \hat{\nu}_{Q_{t-1}}}{\sqrt{1 - \hat{\nu}_{Q_{t-1}}^2}}.$$

Lemma 22. Fix any $J \ge 0$. Suppose that the two conditions hold:

$$E_{Q_{t-1}}\exp(c_t) \le \exp\left(\frac{J}{2}\right),\tag{46}$$

$$\hat{\nu}_{Q_{t-1}} \le \frac{J}{1+J}.$$
(47)

Then we have under E,

$$E_{Q_{t-1}} \exp(c_t) \le \frac{1}{\sqrt{1 - \hat{\nu}_{Q_{t-1}}^2}} \cdot E_{Q_{t-1}} \exp(\alpha_t c_t + J) \cdot \exp\left(\frac{\kappa \gamma_Q}{2} \log\left(\frac{1 + \hat{\nu}_{Q_{t-1}}}{1 - \hat{\nu}_{Q_{t-1}}}\right)\right).$$

Proof. Because the proof mixes the use of $\hat{\nu}_{Q_{t-1}}$ and $\nu_{Q_{t-1}}$, we re-sketch the major lines of the proof from Lemma 14. First, Jensen's inequality still yields $E_{Q_{t-1}} \exp(\alpha_t c_t) \geq \exp(-\alpha_t c_t^* \nu_{Q_{t-1}})$, so we in fact prove

$$\frac{1}{\sqrt{1 - \hat{\nu}_{Q_{t-1}}^2}} \cdot \exp\left(-\alpha_t c_t^* \nu_{Q_{t-1}} + J\right) \ge \mathbf{E}_{Q_{t-1}} \exp(c_t).$$

The chain of (in)equalities in (29)–(30) now becomes with the use of E:

$$\begin{aligned} \frac{1}{\sqrt{1-\hat{\nu}_{Q_{t-1}}^2}} &\cdot \exp\left(-\alpha_t c_t^* \nu_{Q_{t-1}} + J\right) \\ &= \exp\left(J + \log\left(\frac{1}{\sqrt{1-\hat{\nu}_{Q_{t-1}}^2}}\right) - \frac{\nu_{Q_{t-1}}}{2} \log\left(\frac{1+\hat{\nu}_{Q_{t-1}}}{1-\hat{\nu}_{Q_{t-1}}}\right)\right) \\ &\geq \exp\left(J + \log\left(\frac{1}{\sqrt{1-\hat{\nu}_{Q_{t-1}}^2}}\right) - \frac{\hat{\nu}_{Q_{t-1}}}{2} \log\left(\frac{1+\hat{\nu}_{Q_{t-1}}}{1-\hat{\nu}_{Q_{t-1}}}\right) - \frac{\kappa\gamma_Q}{2} \log\left(\frac{1+\hat{\nu}_{Q_{t-1}}}{1-\hat{\nu}_{Q_{t-1}}}\right)\right) \\ &- \frac{\kappa\gamma_Q}{2} \log\left(\frac{1+\hat{\nu}_{Q_{t-1}}}{1-\hat{\nu}_{Q_{t-1}}} - \frac{\kappa\gamma_Q}{2} \log\left(\frac{1+\hat{\nu}_{Q_{t-1}}}{1-\hat{\nu}_{Q_{t-1}}}\right)\right). \end{aligned}$$

Provided we have $\hat{\nu}_{Q_{t-1}} \leq J/(1+J)$, which is (47), we have similarly to Lemma 14,

$$\frac{2\hat{\nu}_{Q_{t-1}}^2}{1-\hat{\nu}_{Q_{t-1}}} \le 2J.$$

Hence, it follows that

$$\begin{split} \exp\left(\frac{\kappa\gamma_Q}{2}\log\left(\frac{1+\hat{\nu}_{Q_{t-1}}}{1-\hat{\nu}_{Q_{t-1}}}\right)\right) \cdot \frac{1}{\sqrt{1-\nu_{Q_{t-1}}^2}} \cdot \exp\left(-\alpha_t c_t^\star \nu_{Q_{t-1}}+J\right) \\ \geq \exp\left(J - \frac{1}{4} \cdot 2J\right) \\ = \exp\left(\frac{J}{2}\right), \end{split}$$

and so to prove the lemma, we would just need

$$\mathbb{E}_{Q_{t-1}}\exp(c_t) \le \exp\left(\frac{J}{2}\right),$$

which is (46).

Now, instead of (34)–(35), we get

$$\begin{split} \log \mathcal{E}_{P} \, \varepsilon_{t} &\leq \log \left(\frac{1}{\sqrt{1 - \nu_{Q_{t-1}}^{2}}} \cdot \mathcal{E}_{Q_{t-1}} \exp(\alpha_{t}c_{t} + J) \right) + \frac{\kappa \gamma_{Q}}{2} \log \left(\frac{1 + \hat{\nu}_{Q_{t-1}}}{1 - \hat{\nu}_{Q_{t-1}}} \right) \\ &= \log \left(\frac{\mathcal{E}_{Q_{t-1}} \exp(\alpha_{t}c_{t})}{\sqrt{1 - \nu_{Q_{t-1}}^{2}}} \cdot \exp(J) \right) + \frac{\kappa \gamma_{Q}}{2} \log \left(\frac{1 + \hat{\nu}_{Q_{t-1}}}{1 - \hat{\nu}_{Q_{t-1}}} \right) \\ &\leq \log \left(\left(1 + \frac{\kappa \gamma_{Q} \hat{\nu}_{Q_{t-1}}}{1 - \hat{\nu}_{Q_{t-1}}^{2}} \right) \exp(J) \right) + \frac{\gamma_{Q}}{4} \log \left(\frac{1 + \hat{\nu}_{Q_{t-1}}}{1 - \hat{\nu}_{Q_{t-1}}} \right) \\ &= J + \log \left(1 + \frac{\kappa \gamma_{Q} \hat{\nu}_{Q_{t-1}}}{1 - \hat{\nu}_{Q_{t-1}}^{2}} \right) + \frac{\kappa \gamma_{Q}}{2} \log \left(\frac{1 + \hat{\nu}_{Q_{t-1}}}{1 - \hat{\nu}_{Q_{t-1}}} \right). \end{split}$$

We get from (38)

$$\operatorname{KL}(P,Q_t) \le \operatorname{KL}(P,Q_{t-1}) - \alpha_t (\mu_P c_t^{\star} - J - J')$$
(48)

with, because $\log(1+x) \le x$,

$$\begin{aligned} J' &\doteq \log\left(1 + \frac{\kappa \gamma_Q \hat{\nu}_{Q_{t-1}}}{1 - \hat{\nu}_{Q_{t-1}}^2}\right) + \frac{\kappa \gamma_Q}{2} \log\left(\frac{1 + \hat{\nu}_{Q_{t-1}}}{1 - \hat{\nu}_{Q_{t-1}}}\right) \\ &= \log\left(1 + \frac{\kappa \gamma_Q \hat{\nu}_{Q_{t-1}}}{1 - \hat{\nu}_{Q_{t-1}}^2}\right) + \frac{\kappa \gamma_Q}{2} \log\left(1 + \frac{2\hat{\nu}_{Q_{t-1}}}{1 - \hat{\nu}_{Q_{t-1}}}\right) \\ &\leq \frac{\kappa \gamma_Q \hat{\nu}_{Q_{t-1}}}{1 - \hat{\nu}_{Q_{t-1}}^2} + \frac{\kappa \gamma_Q \hat{\nu}_{Q_{t-1}}}{1 - \hat{\nu}_{Q_{t-1}}} \\ &\leq \kappa \cdot \frac{2\gamma_Q \hat{\nu}_{Q_{t-1}}}{1 - \hat{\nu}_{Q_{t-1}}} \end{aligned}$$

Now, we would like from the PS property and (40) that we have:

$$\hat{\nu}_{Q_{t-1}} \le \frac{\mu_P c_t^\star}{2 + \mu_P c_t^\star},\tag{49}$$

$$J' \le \kappa \gamma_Q \mu_P c_t^\star,$$

and we get from (48),

$$\mathrm{KL}(P,Q_t) \leq \mathrm{KL}(P,Q_{t-1}) - \alpha_t ((1 - \kappa \gamma_Q) \mu_P c_t^{\star} - J),$$

and if we fix again $J = \mu_P c_t^*/2$, we get this time

$$\operatorname{KL}(P,Q_t) \leq \operatorname{KL}(P,Q_{t-1}) - \alpha_t \cdot \left(\frac{1}{2} - \kappa \gamma_Q\right) \cdot \mu_P c_t^{\star}.$$

If we pick κ satisfying

$$\kappa \le \min\left\{1, \frac{1}{4\gamma_Q}\right\},\tag{50}$$

then we are guaranteed $1/2-\kappa\gamma_Q\geq 1/4$ and so

$$\mathrm{KL}(P, Q_t) \le \mathrm{KL}(P, Q_{t-1}) - \frac{\mu_P}{8} \log\left(\frac{1 + \hat{\nu}_{Q_{t-1}}}{1 - \hat{\nu}_{Q_{t-1}}}\right),\tag{51}$$

In the same way as for Theorem 15, we ensure (49) by noting that, since we are in the case where we do not clamp α_t , letting

$$\hat{\mu}_{c_t^{\star}} \stackrel{\star}{=} \frac{\exp(2c_t^{\star}) - 1}{\exp(2c_t^{\star}) + 1} \in (0, 1),$$

then we again need to ensure $\nu_{c_t^\star} \leq \mu_P c_t^\star/(2 + \mu_P c_t^\star)$, which again yields to the first PS property.

We are not yet done as we now have to replace μ_P by its estimate, $\hat{\mu}_P$, in (51). Under E, we obtain

$$\operatorname{KL}(P,Q_t) \le \operatorname{KL}(P,Q_{t-1}) - \frac{\hat{\mu}_P - \kappa \gamma_P}{8} \log\left(\frac{1 + \hat{\nu}_{Q_{t-1}}}{1 - \hat{\nu}_{Q_{t-1}}}\right),$$

and under the (EWLA), we know that $\hat{\mu}_P \geq \gamma_P$, so if we also put the constraint $\kappa \leq 1/2$, then $\kappa \gamma_P \leq \gamma_P/2 \leq \hat{\mu}_P/2$ and so:

$$\mathrm{KL}(P, Q_t) \le \mathrm{KL}(P, Q_{t-1}) - \frac{\hat{\mu}_P}{16} \log\left(\frac{1 + \hat{\nu}_{Q_{t-1}}}{1 - \hat{\nu}_{Q_{t-1}}}\right),$$

as claimed. This ends the proof of Step.2 by remarking two additional facts: (i) we have not changed the PS properties, and (ii) we have two constraints over κ (also considering (50)), which can be both satisfied by choosing (since $\gamma_Q \leq 1$) κ satisfying

$$\kappa \le \frac{1}{4}.\tag{52}$$

Theorem 23. Suppose EWLA_{δ,T} holds. Then with probability of at least $1 - \delta$,

$$(\forall t = 1, 2, ..., T)$$
 $\operatorname{KL}(P, Q_t) \leq \operatorname{KL}(P, Q_{t-1}) - \Delta_t,$

where

$$\Delta_t \stackrel{\cdot}{=} \begin{cases} \frac{\hat{\mu}_P}{16} \log \left(\frac{1 + \hat{\nu}_{Q_{t-1}}}{1 - \hat{\nu}_{Q_{t-1}}} \right) & \text{ in the non-clamped regime,} \\ \frac{\hat{\mu}_P c_t^{\star}}{2} + \nu_{c_t^{\star}}^{2\star} \cdot \left(\frac{1}{4} + \frac{\hat{\delta}_{t-1}}{1 - \nu_{c_t^{\star}}^2} \right) & \text{ otherwise.} \end{cases}$$

 \mathbf{SO}

Proof. We proceed in exactly the same way as we did for Theorem 17. We first remark that Lemma 21 is still valid in this case, so that we still have

$$\mathbf{E}_{Q_{t-1}} \exp(c_t) \le \frac{1 - \nu_{Q_{t-1}} \nu_{c_t^{\star}}}{\sqrt{1 - \nu_{c_t^{\star}}^2}}.$$

It is not hard to check that we then keep the exact same derivations as for Theorem 17, yielding

$$\mathrm{KL}(P, Q_t) \le \mathrm{KL}(P, Q_{t-1}) - \mu_P c_t^* - \nu_{c_t^*}^2 \cdot \left(\frac{1}{2} + \frac{\delta_{t-1}}{1 - \nu_{c_t^*}^2}\right),$$

where we have let $\nu_{Q_{t-1}} = (1 + \delta_{t-1})\nu_{c_t^*}$. Remark that this time, δ_{t-1} is not necessarily positive since we do not have access to $\nu_{Q_{t-1}}$ — this may happen when $\nu_{Q_{t-1}} < \hat{\nu}_{Q_{t-1}}$. What we do, to finish up Step.3, is replace δ_{t-1} by the $\hat{\delta}_{t-1}$ for which we have $\hat{\nu}_{Q_{t-1}} = (1 + \hat{\delta}_{t-1})\nu_{c_t^*}$, which we are then sure is going to satisfy $\hat{\delta}_{t-1} \ge 0$ under the clamped regime for α_t . Under E, we have

$$\begin{split} \delta_{t-1} &= \frac{\nu_{Q_{t-1}}}{\nu_{c_t^\star}} - 1\\ &\geq \frac{\hat{\nu}_{Q_{t-1}}}{\nu_{c_t^\star}} - 1 - \kappa \cdot \frac{\gamma_Q}{\nu_{c_t^\star}}\\ &= \hat{\delta}_{t-1} - \kappa \cdot \frac{\gamma_Q}{\nu_{c_t^\star}} \end{split}$$

yielding

$$\mathrm{KL}(P,Q_t) \le \mathrm{KL}(P,Q_{t-1}) - \mu_P c_t^* - \nu_{c_t^*}^2 \cdot \left(\frac{1}{2} - \kappa \cdot \frac{\gamma_Q}{\nu_{c_t^*}(1 - \nu_{c_t^*}^2)} + \frac{\hat{\delta}_{t-1}}{1 - \nu_{c_t^*}^2}\right),$$

Suppose we pick κ such that

$$\kappa \le \frac{\nu_{c_t^*}(1-\nu_{c_t^*})}{2}.\tag{53}$$

Since $\nu_{c_t^*} \in [0, 1]$, we also have

$$\kappa \le \frac{\nu_{c_t^\star} (1 - \nu_{c_t^\star}^2)}{2}.$$

In this case, we obtain, since $\gamma_Q \leq 1$,

$$\mathrm{KL}(P,Q_t) \le \mathrm{KL}(P,Q_{t-1}) - \mu_P c_t^* - \nu_{c_t^*}^2 \cdot \left(\frac{1}{4} + \frac{\hat{\delta}_{t-1}}{1 - \nu_{c_t^*}^2}\right)$$

Finally, we also know under E that $\mu_P c_t^* \ge \hat{\mu}_P c_t^* - \kappa \gamma_P c_t^*$. Under the (EWLA), we know that $\hat{\mu}_P \ge \gamma_P$, so if we again put the constraint $\kappa \le 1/2$ (satisfied from (52)), then $\kappa \gamma_P c_t^* \le \gamma_P c_t^*/2 \le \hat{\mu}_P c_t^*/2$ and so:

$$\mathrm{KL}(P,Q_t) \le \mathrm{KL}(P,Q_{t-1}) - \frac{\hat{\mu}_P c_t^*}{2} - \nu_{c_t^*}^2 \cdot \left(\frac{1}{4} + \frac{\hat{\delta}_{t-1}}{1 - \nu_{c_t^*}^2}\right),$$

which ends the proof of Step.3 once we remark that (52) and (53) are both satisfied if

$$\kappa = \min\left\{\frac{1}{4}, \frac{\nu_{c_t^{\star}}(1 - \nu_{c_t^{\star}})}{2}\right\} = \frac{\nu_{c_t^{\star}}(1 - \nu_{c_t^{\star}})}{2} = \kappa^{\star}$$

E Experimental procedure

All models were trained using the ADAM optimiser with the defult settings from FLUX.JL [Innes, 2018]: $\eta = 0.001$, $\beta_1 = 0.9$, $\beta_2 = 0.999$, $\varepsilon = 1e - 08$. In all experiments we divide the data into training (75%) and test (25%) sets, which we use to early stop on certain experiments. The reset of the experimental conditions are presented in Table 13. Each experiment was run 20 times.

Experiment	Р	Q_0	α_t	(P,Q)	amoda	agie inner	Epocus Batch size Early stop"	INELWOLK LODOIGOY OL CE
§4.1.1, §4.1.2	§4.1.1, §4.1.2 8 mode Gaussian ring mixture $\sigma = 1$	Isotropic Gaussian $\sigma = 1$	1/2	(1000, 1000)	3000	50	Not used	$\mathcal{X} \xrightarrow{\text{ReLU}} \mathbb{R}^5 \xrightarrow{\text{ReLU}} \mathbb{R}^5 \xrightarrow{\text{ReLU}} \mathbb{R}^5 \xrightarrow{\text{ReLU}} \mathbb{R}$
§4.1.3	8 mode Gaussian ring mixture $\sigma = 1$	Isotropic Gaussian $\sigma = 1$	1/2	(1000, 1000)	3000	50	Not used	varies
§4.1.4	randomly arranged 8 mode Gaussian mixture	Isotropic Gaussian $\sigma = 1$	1/2	(1000, 1000)	2000	250	20%	$\mathcal{X} \xrightarrow{\text{ReLU}}_{\text{dense}} \mathbb{R}^{10} \xrightarrow{\text{ReLU}}_{\text{dense}} \mathbb{R}^{10} \xrightarrow{\text{ReLU}}_{\text{dense}} \mathbb{R}$
§4.1.5	randomly arranged 8 mode Gaussian mixture	Empirically fit Gaus- sian	Selected to minimise NLL	(1000, 1000)	3000	50	Not used	$\mathcal{X} \xrightarrow{\text{ReLU}}_{\text{dense}} \mathbb{R}^{10} \xrightarrow{\text{ReLU}}_{\text{dense}} \mathbb{R}^{10} \xrightarrow{\text{ReLU}}_{\text{dense}} \mathbb{R}$
§4.1.6	A DAGAN generated ran- domly arranged 8 mode Gaussian mixture	Empirically fit Gaus- sian	Selected to minimise NLL	$(5000, 5000)^{b}$	1000	250	3%	$\mathcal{X} \xrightarrow{\text{ReLU}} \mathbb{R}^10 \xrightarrow{\mathbb{R}^{10}} \mathbb{R}^{10} \xrightarrow{\text{ReLU}} \mathbb{R}^1 \xrightarrow{\text{dense}} \mathbb{R}$

xploding llgn 20 20 test error. b ADAGAN trains on a set of (64000,64000) samples, we take a subset of these to use for training Q_{t} . e B 50

Table 13: Experimental procedure