Tom Rainforth Department of Statistics University of Oxford rainforth@stats.ox.ac.uk

Abstract

We formalize the notion of nesting probabilistic programming queries and investigate the resulting statistical implications. We demonstrate that while query nesting allows the definition of models which could not otherwise be expressed, such as those involving agents reasoning about other agents, existing systems take approaches which lead to inconsistent estimates. We show how to correct this by delineating possible ways one might want to nest queries and asserting the respective conditions required for convergence. We further introduce a new online nested Monte Carlo estimator that makes it substantially easier to ensure these conditions are met, thereby providing a simple framework for designing statistically correct inference engines. We prove the correctness of this online estimator and show that, when using the recommended setup, its asymptotic variance is always better than that of the equivalent fixed estimator, while its bias is always within a factor of two.

1 INTRODUCTION

Probabilistic programming systems (PPSs) allow probabilistic models to be represented in the form of a generative model and statements for conditioning on data (Goodman et al., 2008; Gordon et al., 2014). Informally, one can think of the generative model as the definition of a prior, the conditioning statements as the definition of a likelihood, and the output of the program as samples from a posterior distribution. Their core philosophy is to decouple model specification and inference, the former corresponding to the user-specified program code and the latter to an inference engine capable of operating on arbitrary programs. Removing the need for users to write inference algorithms significantly reduces the burden of developing new models and makes effective statistical methods accessible to non-experts. Some, so-called universal, systems (Goodman et al., 2008; Goodman and Stuhlmüller, 2014; Mansinghka et al., 2014; Wood et al., 2014) further allow the definition of models that would be hard, or even impossible, to convey using conventional frameworks such as graphical models. One enticing manner they do this is by allowing arbitrary nesting of models, known in the probabilistic programming literature as queries (Goodman et al., 2008), such that it is easy to define and run problems that fall outside the standard inference framework (Goodman et al., 2008; Mantadelis and Janssens, 2011; Stuhlmüller and Goodman, 2014; Le et al., 2016). This allows the definition of models that could not be encoded without nesting, such as experimental design problems (Ouyang et al., 2016) and various models for theory-of-mind (Stuhlmüller and Goodman, 2014). In particular, models that involve agents reasoning about other agents require, in general, some form of nesting. For example, one might use such nesting to model a poker player reasoning about another player as shown in Section 3.1. As machine learning increasingly starts to try and tackle problem domains that require interaction with humans or other external systems, such as the need for self-driving cars to account for the behavior of pedestrians, we believe that such nested problems are likely to become increasingly common and that PPSs will form a powerful tool for encoding them.

However, previous work has, in general, implicitly, and incorrectly, assumed that the convergence results from standard inference schemes carry over directly to the nested setting. In truth, inference for nested queries falls outside the scope of conventional proofs and so additional work is required to prove the consistency of PPS inference engines for nested queries. Such problems constitute special cases of *nested estimation*. In particular, the use of Monte Carlo (MC) methods by most PPSs mean they form particular instances of *nested Monte Carlo* (NMC) estimation (Hong and Juneja, 2009). Recent work (Rainforth et al., 2016a, 2018; Fort et al., 2017) has demonstrated that NMC is consistent for a general class of models, but also that it entails a convergence rate in the total computational cost which decreases exponentially with the depth of the nesting. Furthermore, additional assumptions are required to achieve this convergence, most noticeably that, except in a few special cases, one needs to drive not only the total number of samples used to infinity, but also the number of samples used at each layer of the estimator, a requirement generally flaunted by existing PPSs.

The aim of this work is to formalize the notion of query nesting and use these recent NMC results to investigate the statistical correctness of the resulting procedures carried out by PPS inference engines. To do this, we postulate that there are three distinct ways one might nest one query within another: sampling from the conditional distribution of another query (which we refer to as *nested inference*), factoring the trace probability of one query with the partition function estimate of another (which we refer to as nested conditioning), and using expectation estimates calculated using one query as first class variables in another. We use the aforementioned NMC results to assess the relative correctness of each of these categories of nesting. In the interest of exposition, we will mostly focus on the PPS Anglican (Tolpin et al., 2016; Wood et al., 2014) (and also occasionally Church (Goodman et al., 2008)) as a basis for our discussion, but note that our results apply more generally. For example, our nested inference case covers the problem of sampling from cut distributions in OpenBugs (Plummer, 2015).

We find that nested inference is statistically challenging and incorrectly handled by existing systems, while nested conditioning is statistically straightforward and done correctly. Using estimates as variables turns out to be exactly equivalent to generic NMC estimation and must thus be dealt with on a case-by-case basis. Consequently, we will focus more on nested inference than the other cases.

To assist in the development of consistent approaches, we further introduce a new *online* NMC (ONMC) scheme that obviates the need to revisit previous samples when refining estimates, thereby simplifying the process of writing consistent online nested estimation schemes, as required by most PPSs. We show that ONMC's convergence rate only varies by a small constant factor relative to conventional NMC: given some weak assumptions and the use of recommended parameter settings, its asymptotic variance is always better than the equivalent NMC estimator with matched total sample budget, while its asymptotic bias is always within a factor of two.

2 BACKGROUND

2.1 NESTED MONTE CARLO

We start by providing a brief introduction to NMC, using similar notation to that of Rainforth et al. (2018). Conventional MC estimation approximates an intractable expectation γ_0 of a function λ using

$$\gamma_0 = \mathbb{E}\left[\lambda(y^{(0)})\right] \approx I_0 = \frac{1}{N_0} \sum_{n=1}^{N_0} \lambda(y_n^{(0)})$$
 (1)

where $y_n^{(0)} \stackrel{i.i.d.}{\sim} p(y^{(0)})$, resulting in a mean squared error (MSE) that decreases at a rate $O(1/N_0)$. For nested estimation problems, $\lambda(y^{(0)})$ is itself intractable, corresponding to a nonlinear mapping of a (nested) estimation. Thus in the single nesting case, $\lambda(y^{(0)}) = f_0(y^{(0)}, \mathbb{E}\left[f_1(y^{(0)}, y^{(1)})|y^{(0)}\right]\right)$ giving $\gamma_0 = \mathbb{E}\left[f_0\left(y^{(0)}, \mathbb{E}\left[f_1\left(y^{(0)}, y^{(1)}\right)|y^{(0)}\right]\right)\right]$

$$\approx I_0 = \frac{1}{N_0} \sum_{n=1}^{N_0} f_0 \left(y_n^{(0)}, \frac{1}{N_1} \sum_{m=1}^{N_1} f_1 \left(y_n^{(0)}, y_{n,m}^{(1)} \right) \right)$$

where each $y_{n,m}^{(1)} \sim p(y^{(1)}|y_n^{(0)})$ is drawn independently and I_0 is now a NMC estimate using $T = N_0 N_1$ samples. More generally, one may have multiple layers of nesting. To notate this, we first presume some fixed integral depth $D \ge 0$ (with D = 0 corresponding to conventional estimation), and real-valued functions f_0, \ldots, f_D . We then recursively define

$$\begin{split} \gamma_D \left(y^{(0:D-1)} \right) &= \mathbb{E} \left[f_D \left(y^{(0:D)} \right) \middle| y^{(0:D-1)} \right], \quad \text{and} \\ \gamma_k(y^{(0:k-1)}) &= \mathbb{E} \left[f_k \left(y^{(0:k)}, \gamma_{k+1} \left(y^{(0:k)} \right) \right) \middle| y^{(0:k-1)} \right] \\ \text{for } 0 &\leq k < D. \quad \text{Our goal is to estimate } \gamma_0 = \\ \mathbb{E} \left[f_0 \left(y^{(0)}, \gamma_1 \left(y^{(0)} \right) \right) \right], \text{ for which the NMC estimate is} \\ I_0 \text{ defined recursively using} \end{split}$$

$$I_D\left(y^{(0:D-1)}\right) = \frac{1}{N_D} \sum_{n_D=1}^{N_D} f_D\left(y^{(0:D-1)}, y_{n_D}^{(D)}\right) \quad \text{and}$$

$$I_{k}\left(y^{(0:k-1)}\right)$$
(2)
= $\frac{1}{N_{k}} \sum_{n_{k}=1}^{N_{k}} f_{k}\left(y^{(0:k-1)}, y^{(k)}_{n_{k}}, I_{k+1}\left(y^{(0:k-1)}, y^{(k)}_{n_{k}}\right)\right)$

for $0 \leq k < D$, where each $y_n^{(k)} \sim p\left(y^{(k)}|y^{(0:k-1)}\right)$ is drawn independently. Note that there are multiple values of $y^{(k)}$ for each associated $y^{(0:k-1)}$ and that $I_k\left(y^{(0:k-1)}\right)$ is still a random variable given $y^{(0:k-1)}$.

As shown by (Rainforth et al., 2018, Theorem 3), if each f_k is continuously differentiable and

$$\varsigma_{k}^{2} = \mathbb{E}\left[\left(f_{k}\left(y^{(0:k)}, \gamma_{k+1}\left(y^{(0:k)}\right)\right) - \gamma_{k}\left(y^{(0:k-1)}\right)\right)^{2}\right] < \infty \ \forall k \in 0, \dots, D, \text{ then the MSE converges at rate}$$

$$\mathbb{E}\left[\left(I_{0} - \gamma_{0}\right)^{2}\right] \leq \frac{\varsigma_{0}^{2}}{N_{0}} + \left(\frac{C_{0}\varsigma_{1}^{2}}{2N_{1}} + \sum_{k=0}^{D-2} \left(\prod_{d=0}^{k} K_{d}\right) \frac{C_{k+1}\varsigma_{k+2}^{2}}{2N_{k+2}}\right)^{2} + O(\epsilon)$$
(3)

where K_k and C_k are respectively bounds on the magni-

tude of the first and second derivatives of f_k , and $O(\epsilon)$ represents asymptotically dominated terms – a convention we will use throughout. Note that the dominant terms in the bound correspond respectively to the variance and the bias squared. Theorem 2 of Rainforth et al. (2018) further shows that the continuously differentiable assumption must hold almost surely, rather than absolutely, for convergence more generally, such that functions with measure-zero discontinuities still converge in general.

We see from (3) that if any of the N_k remain fixed, there is a minimum error that can be achieved: convergence requires each $N_k \to \infty$. As we will later show, many of the shortfalls in dealing with nested queries by existing PPSs revolve around implicitly fixing $N_k \forall k \ge 1$.

For a given total sample budget $T = N_0 N_1 \dots N_D$, the bound is tightest when $\sqrt{N_0} \propto N_1 \propto \cdots \propto N_D$ giving a convergence rate of $O(1/T^{\frac{2}{D+2}})$. The intuition behind this potentially surprising optimum setting is that the variance is mostly dictated by N_0 and bias by the other N_k . We see that the convergence rate diminishes exponentially with D. However, this optimal setting of the N_k still gives a substantially faster rate than the $O(1/T^{\frac{1}{D+1}})$ from naïvely setting $N_0 \propto N_1 \propto \cdots \propto N_D$.

2.2 THE ANGLICAN PPS

Anglican is a universal probabilistic programming language integrated into *Clojure* (Hickey, 2008), a dialect of Lisp. There are two important ideas to understand for reading Clojure: almost everything is a function and parentheses cause evaluation. For example, a + b is coded as (+ a b) where + is a function taking two arguments and the parentheses cause the function to evaluate.

Anglican inherits most of the syntax of Clojure, but extends it with the key special forms sample and observe (Wood et al., 2014; Tolpin et al., 2015, 2016), between which the distribution of the query is defined. Informally, sample specifies terms in the prior and observe terms in the likelihood. More precisely, sample is used to make random draws from a provided distribution and observe is used to apply conditioning, factoring the probability density of a program trace by a provided density evaluated at an "observed" point.

The syntax of sample is to take a distribution object as its only input and return a sample. observe instead takes a distribution object and an observation and returns nil, while changing the program trace probability in Anglican's back-end. Anglican provides a number of *elementary random procedures*, i.e. distribution object constructors for common sampling distributions, but also allows users to define their own distribution object constructors using the defdist macro. Distribution objects are generated by calling a class constructor with the required parameters, e.g. (normal 0 1). Anglican queries are written using the macro **defquery**. This allows users to define a model using a mixture of **sample** and **observe** statements and deterministic code, and bind that model to a variable. As a simple example, (**defquery** my-query [data]

```
(let [\mu \text{ (sample (normal 0 1))} \sigma \text{ (sample (gamma 2 2))} \\ \text{lik (normal } \mu \sigma)]
(map (fn [obs] (observe lik obs)) data)
[\mu \sigma]))
```

corresponds to a model where we are trying to infer the mean and standard deviation of a Gaussian given some data. The syntax of **defquery** is (**defquery** name [args] body) such that we are binding the query to my-query here. The query starts by sampling $\mu \sim \mathcal{N}(0, 1)$ and $\sigma \sim \Gamma(2, 2)$, before constructing a distribution object lik to use for the observations. It then maps over each datapoint and observes it under the distribution lik. After the observations are made, μ and σ are returned from the variable-binding **let** block and then by proxy the query itself. Denoting the data as $y_{1:S}$ this particular query defines the joint distribution

$$p(\mu, \sigma, y_{1:S}) = \mathcal{N}(\mu; 0, 1) \Gamma(\sigma; 2, 2) \prod_{s=1}^{S} \mathcal{N}(y_s; \mu, \sigma)$$

Inference on a query is performed using the macro **doquery**, which produces a lazy infinite sequence of approximate samples from the conditional distribution and, for appropriate inference algorithms, an estimate of the partition function. Its calling syntax is (**doquery** inf-alg model inputs & options).

Key to our purposes is Anglican's ability to *nest* queries within one another. In particular, the special form **conditional** takes a query and returns a distribution object constructor, the outputs of which ostensibly corresponds to the conditional distribution defined by the query, with the inputs to the query becoming its parameters. However, as we will show in the next section, the true behavior of **conditional** deviates from this, thereby leading to inconsistent nested inference schemes.

3 NESTED INFERENCE

One of the clearest ways one might want to nest queries is by sampling from the conditional distribution of one query inside another. A number of examples of this are provided for Church in (Stuhlmüller and Goodman, 2014).¹ Such *nested inference* problems fall under a more general framework of inference for so-called doubly (or multiply) intractable distributions (Murray et al., 2006). The key feature of these problems is that they include terms with unknown, *parameter dependent*, normalization constants. For nested probabilistic programming queries, this manifests through *conditional normalization*.

¹Though their nesting happens within the conditioning predicate, Church's semantics means they constitute nested inference.

Consider the following unnested model using the Anglican function declaration **defm**

```
(defm inner [y D]
(let [z (sample (gamma y 1))]
  (observe (normal y z) D)
  z))
(defquery outer [D]
  (let [y (sample (beta 2 3))
       z (inner y D)]
  (* y z)))
```

Here inner is simply an Anglican function: it takes in inputs y and D, effects the trace probability through its **observe** statement, and returns the random variable z as output. The unnormalized distribution for this model is thus straightforwardly given by

 $\pi_u(y, z, D) = p(y)p(z|y)p(D|y, z)$ =BETA(y; 2, 3) $\Gamma(z; y, 1) \mathcal{N}(D; y, z^2),$

for which we can use conventional inference schemes.

We can convert this model to a nested inference problem by using **defquery** and **conditional** as follows

```
(defquery inner [y D]
 (let [z (sample (gamma y 1))]
  (observe (normal y z) D)
  z))
(defquery outer [D]
  (let [y (sample (beta 2 3))
      dist (conditional inner)
      z (sample (dist y D))]
  (* y z)))
```

This is now a nested query: a separate inference procedure is invoked for each call of (sample (dist y D)), returning an approximate sample from the conditional distribution defined by inner when input with the current values of y and D. Mathematically, conditional applies a conditional normalization. Specifically, the component of π_u from the previous example corresponding to inner was p(z|y)p(D|y,z) and conditional locally normalizes this to the probability distribution p(z|D,y). The distribution now defined by outer is thus given by

$$\pi_n(y, z, D) = p(y)p(z|y, D) = \frac{p(y)p(z|y)p(D|y, z)}{\int p(z|y)p(D|y, z)dz}$$
$$= p(y)\frac{p(z|y)p(D|y, z)}{p(D|y)} \neq \pi_u(z, y, D).$$

Critically, the partial normalization constant p(D|y) depends on y and so the conditional distribution is doubly intractable: we cannot evaluate $\pi_n(y, z, D)$ exactly.

Another way of looking at this is that wrapping inner in **conditional** has "protected" y from the conditioning in inner (noting $\pi_u(y, z, D) \propto p(y|D)p(z|y, D)$), such that its **observe** statement only affects the probability of z given y and not the marginal probability of y. This is why, when there is only a single layer of nesting, nested inference is equivalent to the notion of sampling from "cut

distributions" (Plummer, 2015), whereby the sampling of certain subsets of the variables in a model are made with factors of the overall likelihood omitted.

It is important to note that if we had observed the *out-put* of the inner query, rather than sampling from it, this would still constitute a nested inference problem. The key to the nesting is the conditional normalization applied by **conditional**, not the exact usage of the generated distribution object dist. However, as discussed in Appendix B, actually observing a nested query requires numerous additional computational issues to be overcome, which are beyond the scope of this paper. We thus focus on the nested sampling scenario.

3.1 MOTIVATING EXAMPLE

Before jumping into a full formalization of nested inference, we first consider the motivating example of modeling a poker player who reasons about another player. Here each player has access to information the other does not, namely the cards in their hand, and they must perform their own inference to deal with the resulting uncertainty.

Imagine that the first player is deciding whether or not to bet. She could naïvely just make this decision based on the strength of her hand, but more advanced play requires her to reason about actions the other player might take given her own action, e.g. by considering whether a bluff is likely to be successful. She can carry out such reasoning by constructing a model for the other player to try and predict their action given her action and their hand. Again this nested model could just simply be based on a naïve simulation, but we can refine it by adding another layer of meta-reasoning: the other player will themselves try to infer the first player's hand to inform their own decision.

These layers of meta-reasoning create a nesting: for the first player to choose an action, they must run multiple simulations for what the other player will do given that action and their hand, each of which requires inference to be carried out. Here adding more levels of meta-reasoning can produce smarter models, but also requires additional layers of nesting. We expand on this example to give a concrete nested inference problem in Appendix E.

3.2 FORMALIZATION

To formalize the nested inference problem more generally, let y and x denote all the random variables of an outer query that are respectively passed or not to the inner query. Further, let z denote all random variables generated in the inner query – for simplicity, we will assume, without loss of generality, that these are all returned to the outer query, but that some may not be used. The unnormalized density for the outer query can now be written in the form

$$\pi_o(x, y, z) = \psi(x, y, z) p_i(z|y) \tag{4}$$

where $p_i(z|y)$ is the normalized density of the outputs of the inner query and $\psi(x, y, z)$ encapsulates all other terms influencing the trace probability of the outer query. Now the inner query defines an unnormalized density $\pi_i(y, z)$ that can be evaluated pointwise and we have

$$p_i(z|y) = \frac{\pi_i(y, z)}{\int \pi_i(y, z')dz'} \quad \text{giving} \tag{5}$$

$$p_o(x,y,z) \propto \pi_o(x,y,z) = \frac{\psi(x,y,z)\pi_i(y,z)}{\int \pi_i(y,z')dz'}$$
(6)

where $p_o(x, y, z)$ is our target distribution, for which we can directly evaluate the numerator, but the denominator is intractable and must be evaluated separately for each possible value of y. Our previous example is achieved by fixing $\psi(x, y, z) = p(y)$ and $\pi_i(y, z) = p(z|y)p(D|y, z)$. We can further straightforwardly extend to the multiple layers of nesting setting by recursively defining $\pi_i(y, z)$ in the same way as $\pi_o(x, y, z)$.

3.3 RELATIONSHIP TO NESTED ESTIMATION

To relate the nested inference problem back to the nested estimation formulation from Section 2.1, we consider using a proposal q(x, y, z) = q(x, y)q(z|y) to calculate the expectation of some arbitrary function g(x, y, z) under $p_o(x, y, z)$ as per self-normalized importance sampling

$$\mathbb{E}_{p_{o}(x,y,z)}\left[g(x,y,z)\right] = \frac{\mathbb{E}_{q(x,y,z)}\left[\frac{g(x,y,z)\pi_{o}(x,y,z)}{q(x,y,z)}\right]}{\mathbb{E}_{q(x,y,z)}\left[\frac{\pi_{o}(x,y,z)}{q(x,y,z)}\right]} \\ = \frac{\mathbb{E}_{q(x,y,z)}\left[\frac{g(x,y,z)\psi(x,y,z)\pi_{i}(y,z)}{q(x,y,z)\mathbb{E}_{z'\sim q(z|y)}\left[\pi_{i}(y,z')/q(z'|y)\right]}\right]}{\mathbb{E}_{q(x,y,z)}\left[\frac{\psi(x,y,z)\pi_{i}(y,z)}{q(x,y,z)\mathbb{E}_{z'\sim q(z|y)}\left[\pi_{i}(y,z')/q(z'|y)\right]}\right]}.$$
(7)

Here both the denominator and numerator are nested expectations with a nonlinearity coming from the fact that we are using the reciprocal of an expectation. A similar reformulation could also be applied in cases with multiple layers of nesting, i.e. where inner itself makes use of another query. The formalization can also be directly extended to the sequential MC (SMC) setting by invoking extended space arguments (Andrieu et al., 2010).

Typically g(x, y, z) is not known upfront and we instead return an empirical measure from the program in the form of weighted samples which can later be used to estimate an expectation. That is, if we sample $(x_n, y_n) \sim q(x, y)$ and $z_{n,m} \sim q(z|y_n)$ and return all samples $(x_n, y_n, z_{n,m})$ (such that each (x_n, y_n) is duplicated N_1 times in the sample set) then our unnormalized weights are given by

$$w_{n,m} = \frac{\psi(x_n, y_n, z_{n,m})\pi_i(y_n, z_{n,m})}{q(x_n, y_n, z_{n,m})\frac{1}{N_1}\sum_{\ell=1}^{N_1}\frac{\pi_i(y_n, z_{n,\ell})}{q(z_{n,\ell}|y_n)}}.$$
 (8)

This, in turn, gives us the empirical measure

$$\hat{p}(\cdot) = \frac{\sum_{n=1}^{N_0} \sum_{m=1}^{N_1} w_{n,m} \delta_{(x_n, y_n, z_{n,m})}(\cdot)}{\sum_{n=1}^{N_0} \sum_{m=1}^{N_1} w_{n,m}}$$
(9)

where $\delta_{(x_n,y_n,z_{n,m})}(\cdot)$ is a delta function centered on $(x_n, y_n, z_{n,m})$. By definition, the convergence of this empirical measure to the target requires that expectation estimates calculated using it converge in probability for *any* integrable g(x, y, z) (presuming our proposal is valid). We thus see that the convergence of the ratio of nested expectations in (7) for any arbitrary g(x, y, z), is equivalent to the produced samples converging to the distribution defined by the program. Informally, the NMC results then tell us this will happen in the limit $N_0, N_1 \rightarrow \infty$ provided that $\int \pi_i(y, z) dz$ is strictly positive for all possible y (as otherwise the problem becomes ill-defined). More formally we have the following result. Its proof, along with all others, is given in Appendix A.

Theorem 1. Let g(x, y, z) be an integrable function, let $\gamma_0 = \mathbb{E}_{p_o(x,y,z)}[g(x, y, z)]$, and let I_0 be a selfnormalized MC estimate for γ_0 calculated using $\hat{p}(\cdot)$ as per (9). Assuming that q(x, y, z) forms a valid importance sampling proposal distribution for $p_o(x, y, z)$, then

$$\mathbb{E}\left[\left(I_0 - \gamma_0\right)^2\right] = \frac{\sigma^2}{N_0} + \frac{\delta^2}{N_1^2} + O(\epsilon) \qquad (10)$$

where σ and δ are constants derived in the proof and, as before, $O(\epsilon)$ represents asymptotically dominated terms.

Note that rather than simply being a bound, this result is an equality and thus provides the exact asymptotic rate. Using the arguments of (Rainforth et al., 2018, Theorem 3), it can be straightforwardly extended to cases of multiple nesting (giving a rate analogous to (3)), though characterizing σ and δ becomes more challenging.

3.4 CONVERGENCE REQUIREMENTS

We have demonstrated that the problem of nested inference is a particular case of nested estimation. This problem equivalence will hold whether we elect to use the aforementioned nested importance sampling based approach or not, while we see that our finite sample estimates must be biased for non-trivial g by the convexity of f_0 and Theorem 4 of Rainforth et al. (2018). Presuming we cannot produce exact samples from the inner query and that the set of possible inputs to the inner query is not finite (these are respectively considered in Appendix D and Appendix C), we thus see that there is no "silver bullet" that can reduce the problem to a standard estimation.

We now ask, what behavior do we need for Anglican's **conditional**, and nested inference more generally, to ensure convergence? At a high level, the NMC results show us that we need the computational budget of each call of a nested query to become arbitrarily large, such that we use an infinite number of samples at each layer of

the estimator: we require each $N_k \to \infty$.

We have formally demonstrated convergence when this requirement is satisfied and the previously introduced nested importance sampling approach is used. Another possible approach would be to, instead of drawing samples to estimate (7) directly, importance sample N_1 times for each call of the inner query and then return a single sample from these, drawn in proportion to the inner query importance weights. We can think of this as drawing the same raw samples, but then constructing the estimator as

$$\hat{p}^{*}(\cdot) = \frac{\sum_{n=1}^{N_{0}} w_{n}^{*} \delta_{(x_{n}, y_{n}, z_{n, m^{*}(n)})}(\cdot)}{\sum_{n=1}^{N_{0}} w_{n}^{*}}$$
(11)

where
$$w_n^* = \frac{\psi(x_n, y_n, z_{n,m^*(n)})}{q(x_n, y_n)}$$
 and (12)

$$m^{*}(n) \sim \text{Discrete}\left(\frac{\pi_{i}(y_{n}, z_{n,m})/q(z_{n,m}|y_{n})}{\sum_{\ell=1}^{N_{1}} \pi_{i}(y_{n}, z_{n,\ell})/q(z_{n,\ell}|y_{n})}\right)$$

As demonstrated formally in Appendix A, this approach also converges. However, if we Rao Blackwellize (Casella and Robert, 1996) the sampling of $m^*(n)$, we find that this recovers (9). Consequently, this is a strictly inferior estimator (it has an increased variance relative to (9)). Nonetheless, it may often be a convenient setup from the perspective of the PPS semantics and it will typically have substantially reduced memory requirements: we need only store the single returned sample from the inner query to construct our empirical measure, rather than all of the samples generated within the inner query.

Though one can use the results of Fort et al. (2017) to show the correctness of instead using an MCMC estimator for the outer query, the correctness of using MCMC methods for the inner queries is not explicitly covered by existing results. Here we find that we need to start a new Markov chain for each call of the inner query because each value of y defines a different local inference problem. One would intuitively expect the NMC results to carry over – as $N_1 \rightarrow \infty$ all the inner queries will run their Markov chains for an infinitely long time, thereby in principle returning exact samples – but we leave formal proof of this case to future work. We note that such an approach effectively equates to what is referred to as *multiple imputation* by Plummer (2015).

3.5 SHORTFALLS OF EXISTING SYSTEMS

Using the empirical measure (9) provides one possible manner of producing a consistent estimate of our target by taking $N_0, N_1 \rightarrow \infty$ and so we can use this as a goldstandard reference approach (with a large value of N_1) to assess whether Anglican returns samples for the correct target distribution. To this end, we ran Anglican's importance sampling inference engine on the simple model introduced earlier and compared its output to the reference approach using $N_0 = 5 \times 10^6$ and $N_1 = 10^3$. As

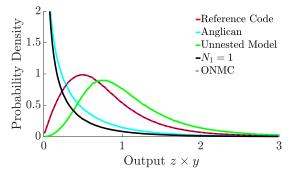


Figure 1: Empirical densities produced by running the nested Anglican queries given in the text, a reference NMC estimate, the unnested model, a naïve estimation scheme where $N_1 = 1$, and the ONMC approach introduced in Section 6, with the same computational budget of $T = 5 \times 10^9$ and $\tau_1(n_0) = \min(500, \sqrt{n_0})$. Note that the results for ONMC and the reference approach overlap.

shown in Figure 1, the samples produced by Anglican are substantially different to the reference code, demonstrating that the outputs do not match their semantically intended distribution. For reference, we also considered the distribution induced by the aforementioned unnested model and a naïve estimation scheme where a sample budget of $N_1 = 1$ is used for each call to inner, effectively corresponding to ignoring the **observe** statement by directly returning the first draw of z.

We see that the unnested model defines a noticeably different distribution, while the behavior of Anglican is similar, but distinct, to ignoring the **observe** statement in the inner query. Further investigation shows that the default behavior of **conditional** in a query nesting context is equivalent to using (11) but with N_1 held fixed to at $N_1 = 2$, inducing a substantial bias. More generally, the Anglican source code shows that **conditional** defines a Markov chain generated by equalizing the output of the weighted samples generated by running inference on the query. When used to nest queries, this Markov chain is only ever run for a finite length of time, specifically one accept-reject step is carried out, and so does not produce samples from the true conditional distribution.

Plummer (2015) noticed that WinBugs and Open-Bugs (Spiegelhalter et al., 1996) similarly do not provide valid inference when using their cut function primitives, which effectively allow the definition of nested inference problems. However, they do not notice the equivalence to the NMC formulation and instead propose a heuristic for reducing the bias that itself has no theoretical guarantees.

4 NESTED CONDITIONING

An alternative way one might wish to nest queries is to use the partition function estimate of one query to factor the trace probability of another. We refer to this as *nested conditioning*. In its simplest form, we can think about conditioning on the values input to the inner query. In Anglican we can carry this out by using the following custom distribution object constructor

```
(defdist nest [inner inputs inf-alg M] []
(sample [this] nil)
(observe [this _]
(log-marginal (take M
  (doquery inf-alg inner inputs)))))
```

When the resulting distribution object is observed, this will now generate, and factor the trace probability by, a partition function estimate for inner with inputs inputs, constructed using M samples of the inference algorithm inf-alg. For example, if we were to use the query

```
(defquery outer [D]
(let [y (sample (beta 2 3))]
  (observe (nest inner [y D] :smc 100) nil)
  y))
```

with inner from the nested inference example, then this would form a pseudo marginal sampler (Andrieu and Roberts, 2009) for the unnormalized target distribution

$$\pi_c(y,D) = \operatorname{Beta}(y;2,3) \int \Gamma(z;y,1) \mathcal{N}(D;y,z^2) dz$$

Unlike the nested inference case, nested conditioning turns out to be valid even if our budget is held fixed, provided that the partition function estimate is unbiased, as is satisfied by, for example, importance sampling and SMC. In fact, it is important to hold the budget fixed to achieve a MC convergence rate. In general, we can define our target density as

$$p_o(x,y) \propto \pi_o(x,y) = \psi(x,y)p_i(y), \qquad (13)$$

where $\psi(x, y)$ is as before (except that we no longer have returned variables from the inner query) and $p_i(y)$ is the true partition function of the inner query when given input y. In practice, we cannot evaluate $p_i(y)$ exactly, but instead produce unbiased estimates $\hat{p}_i(y)$. Using an analogous self-normalized importance sampling to the nested inference case leads to the weights

$$w_n = \psi(x_n, y_n)\hat{p}_i(y_n)/q(x_n, y_n) \tag{14}$$

and corresponding empirical measure

$$\hat{p}(\cdot) = \frac{1}{\sum_{n=1}^{N_0} w_n} \sum_{n=1}^{N_0} w_{n,\delta(x_n,y_n)}(\cdot)$$
(15)

such that we are conducting conventional MC estimation, but our weights are now themselves random variables for a given (x_n, y_n) due to the $\hat{p}_i(y_n)$ term. However, the weights are unbiased estimates of the "true weights" $\psi(x_n, y_n)p_i(y_n)/q(x_n, y_n)$ such that we have proper weighting (Naesseth et al., 2015) and thus convergence at the standard MC rate, provided the budget of the inner query remains fixed. This result also follows directly from Theorem 6 of Rainforth et al. (2018), which further ensures no complications arise when conditioning on multiple queries if the corresponding partition function estimates are generated independently. These results further trivially extend to the repeated nesting case by recursion, while using the idea of pseudo-marginal methods (Andrieu and Roberts, 2009), the results also extend to using MCMC based inference for the outermost query.

Rather than just fixing the inputs to the nested query, one can also consider conditioning on the internally sampled variables in the program taking on certain values. Such a nested conditioning approach has been implicitly carried out by Rainforth et al. (2016b); Zinkov and Shan (2017); Scibior and Ghahramani (2016); Ge et al. (2018), each of which manipulate the original program in some fashion to construct a partition function estimator that is used used within a greater inference scheme, e.g. a PMMH estimator (Andrieu et al., 2010).

5 ESTIMATES AS VARIABLES

Our final case is that one might wish to use estimates as first class variables in another query. In other words, a variable in an outer query is assigned to a MC expectation estimate calculated from the outputs of running inference on another, nested, query. By comparison, the nested inference case (without Rao-Blackwellization) can be thought of as assigning a variable in the outer query to a single approximate sample from the conditional distribution of the inner query, rather than an MC expectation estimate constructed by averaging over multiple samples.

Whereas nested inference can only encode a certain class of nested estimation problems – because the only nonlinearity originates from taking the reciprocal of the partition function – using estimates as variables allows, in principle, the encoding of any nested estimation. This is because using the estimate as a first class variable allows arbitrary nonlinear mappings to be applied by the outer query.

An example of this approach is shown in Appendix G, where we construct a generic estimator for Bayesian experimental design problems. Here a partition function estimate is constructed for an inner query and is then used in an outer query. The output of the outer query depends on the logarithm of this estimate, thereby creating the nonlinearity required to form a nested expectation.

Because using estimates as variables allows the encoding of any nested estimation problem, the validity of doing so is equivalent to that of NMC more generally and must thus satisfy the requirements set out in (Rainforth et al., 2018). In particular, one needs to ensure that the budgets used for the inner estimates increase as more samples of the outermost query are taken.

6 ONLINE NESTED MONTE CARLO

NMC will be highly inconvenient to actually implement in a PPS whenever one desires to provide online estimates; for example, a lazy sequence of samples that converges to the target distribution. Suppose that we have already calculated an NMC estimate, but now desire to refine it further. In general, this will require an increase to all N_k for each sample of the outermost estimator. Consequently, the previous samples of the outermost query must be revisited to refine their estimates. This significantly complicates practical implementation, necessitating additional communication between queries, introducing computational overhead, and potentially substantially increasing the memory requirements.

To highlight these shortfalls concretely, consider the nested inference class of problems and, in particular, constructing the un–Rao–Blackwellized estimator (11) in an online fashion. Increasing N_1 requires $m^*(n)$ to be redrawn for each n, which in turn necessitates storage of previous samples and weights.² This leads to an overhead cost from the extra computation carried out for revisitation and a memory overhead from having to store information about each call of the inner query.

Perhaps even more problematically, the need to revisit old samples when drawing new samples can cause substantial complications for implementation. Consider implementing such an approach in Anglican. Anglican is designed to return a lazy infinite sequence of samples converging to the target distribution. Once samples are taken from this sequence, they become external to Anglican and cannot be posthumously updated when further samples are requested. Even when all the output samples remain internal, revisiting samples remains difficult: one either needs to implement some form of memory for nested queries so they can be run further, or, if all information is instead stored at the outermost level, additional non-trivial code is necessary to apply post-processing and to revisit queries with previously tested inputs. The latter of these is likely to necessitate inference-algorithm-specific changes, particularly when there are multiple levels of nesting, thereby hampering the entire language construction.

To alleviate these issues, we propose to only increase the computational budget of *new* calls to nested queries, such that earlier calls use fewer samples than later calls. This simple adjustment removes the need for communication between different calls and requires only the storage of the number of times the outermost query has previously been sampled to make updates to the overall estimate. We refer to this approach as *online* NMC (ONMC), which, to the best of our knowledge, has not been previously considered in the literature. As we now show, ONMC only leads to small changes in the convergence rate of the resultant estimator compared to NMC: using recommended parameter settings, the asymptotic root mean squared er-

²Note that not all previous samples and weights need storing – when making the update we can sample whether to change $m^*(n)$ or not based on combined weights from all the old samples compared to all the new samples.

ror for ONMC is never more than twice that of NMC for a matched sample budget and can even be smaller.

Let $\tau_k(n_0) \in \mathbb{N}^+$, $k = 1, \ldots, D$ be monotonically increasing functions dictating the number of samples used by ONMC at depth k for the n_0 -th iteration of the outermost estimator. The ONMC estimator is defined as

$$J_0 = \frac{1}{N_0} \sum_{n_0=1}^{N_0} f_0\left(y_{n_0}^{(0)}, I_1\left(y_{n_0}^{(0)}, \tau_{1:D}(n_0)\right)\right) \quad (16)$$

where $I_1(y_{n_0}^{(0)}, \tau_{1:D}(n_0))$ is calculated using I_1 in (2), setting $y^{(0)} = y_{n_0}^{(0)}$ and $N_k = \tau_k(n_0), \forall k \in 1, \ldots, D$. For reference, the NMC estimator, I_0 , is as per (16), except for replacing $\tau_{1:D}(n_0)$ with $\tau_{1:D}(N_0)$. Algorithmically, we have that the ONMC approach is defined as follows.

Algorithm 1 Online Nested Monte Carlo	
1: r	$n_0 \leftarrow 0, J_0 \leftarrow 0$
2: while true do	
3:	$n_0 \leftarrow n_0 + 1, y_{n_0}^{(0)} \sim p(y^{(0)})$
4:	Construct $I_1\left(y_{n_0}^{(0)}, \tau_{1:D}(n_0)\right)$ using $N_k = \tau_k(n_0) \forall k$
5:	$J_0 \leftarrow \frac{n_0 - 1}{n_0} J_0 + f_0 \big(y_{n_0}^{(0)}, I_1 \big(y_{n_0}^{(0)}, \tau_{1:D}(n_0) \big) \big)$

We see that OMMC uses fewer samples at inner layers for earlier samples of the outermost level, and that each of resulting inner estimates is calculated as per an NMC estimator with a reduced sample budget. We now show the consistency of the ONMC estimator.

Theorem 2. If each $\tau_k(n_0) \ge A (\log(n_0))^{\alpha}$, $\forall n_0 > B$ for some constants $A, B, \alpha > 0$ and each f_k is continuously differentiable, then the mean squared error of J_0 as an estimator for γ_0 converges to zero as $N_0 \to \infty$.

In other words, ONMC converges for any realistic choice of $\tau_k(n_0)$ provided $\lim_{n_0\to\infty} \tau_k(n_0) = \infty$: the requirements on $\tau_k(n_0)$ are, for example, much weaker than requiring a logarithmic or faster rate of growth, which would already be an impractically slow rate of increase.

In the case where $\tau_k(n_0)$ increases at a polynomial rate, we can further quantify the rate of convergence, along with the relative variance and bias compared to NMC:

Theorem 3. If each $\tau_k(n_0) \ge An_0^{\alpha}$, $\forall n_0 > B$ for some constants $A, B, \alpha > 0$ and each f_k is continuously differentiable, then

$$\mathbb{E}\left[\left(J_0 - \gamma_0\right)^2\right] \le \frac{\varsigma_0^2}{N_0} + \left(\frac{\beta g(\alpha, N_0)}{AN_0^{\alpha}}\right)^2 + O(\epsilon), \quad (17)$$

$$\left(\frac{1}{(1-\alpha)}, \quad \alpha < 1\right)$$

where
$$g(\alpha, N_0) = \begin{cases} \gamma(\alpha, N_0) + \eta, & \alpha = 1; \\ \zeta(\alpha) N_0^{\alpha-1}, & \alpha > 1 \end{cases}$$
 (18)

$$\beta = \frac{C_0 \varsigma_1^2}{2} + \sum_{k=0}^{D-2} \left(\prod_{d=0}^k K_d\right) \frac{C_{k+1} \varsigma_{k+2}^2}{2}; \quad (19)$$

 $\eta \approx 0.577$ is the Euler–Mascheroni constant; ζ is the

Riemann–zeta function; and C_k *,* K_k *, and* ς_k *are constants defined as per the corresponding NMC bound given in* (3).

Corollary 1. Let J_0 be an ONMC estimator setup as per Theorem 3 with N_0 outermost samples and let I_0 be an NMC estimator with a matched overall sample budget. Defining $c = (1 + \alpha D)^{(-1/(1+\alpha D))}$, then

$$\operatorname{Var}[J_0] \to c \operatorname{Var}[I_0] \quad as \quad N_0 \to \infty$$

Further, if the NMC bias decreases at a rate proportional to that implied by the bound given in (3), namely

$$|\mathbb{E}[I_0 - \gamma_0]| = \frac{b}{M_0^{\alpha}} + O(\epsilon)$$
(20)

for some constant b > 0, where M_0 is the number of outermost samples used by the NMC sampler, then

$$\mathbb{E}[J_0 - \gamma_0]| \le c^{\alpha} g(\alpha, N_0) |\mathbb{E}[I_0 - \gamma_0]| + O(\epsilon)$$

We expect the assumption that the bias scales as $1/M_0^{\alpha}$ to be satisfied in the vast majority of scenarios, but there may be edge cases, e.g. when an f_k gives a constant output, for which faster rates are observed. Critically, the assumption holds for all nested inference problems because the rate given in (10) is an equality.

We see that if $\alpha < 1$, which will generally be the case in practice for sensible setups, then the convergence rates for ONMC and NMC vary only by a constant factor. Specifically, for a fixed value of N_0 , they have the same asymptotic variance and ONMC has a factor of $1/(1-\alpha)$ higher bias. However, the cost of ONMC is (asymptotically) only c < 1 times that of NMC, so for a fixed overall sample budget it has lower variance.

As the bound varies only in constant factors for $\alpha < 1$, the asymptotically optimal value for α for ONMC is the same as that for NMC, namely $\alpha = 0.5$ (Rainforth et al., 2018). For this setup, we have $c \in \{0.763, 0.707, 0.693, 0.693, 0.699, 1\}$ respectively for $D \in \{1, 2, 3, 4, 5, \infty\}$. Consequently, when $\alpha = 0.5$, the fixed budget variance of ONMC is always better than NMC, while the bias is no more than 1.75 times larger if D < 13 and no more than 2 times large more generally.

6.1 EMPIRICAL CONFIRMATION

To test ONMC empirically, we consider the simple analytic model given in Appendix F, setting $\tau_1(n_0) = \max(25, \sqrt{n_o})$. The rationale for setting a minimum value of N_1 is to minimize the burn-in effect of ONMC – earlier samples will have larger bias than later samples and we can mitigate this by ensuring a minimum value for N_1 . More generally, we recommend setting (in the absence of other information) $\tau_1(n_0) = \tau_2(n_0) = \cdots =$ $\tau_D(n_0) = \max(T_{\min}^{1/3}, \sqrt{n_0})$, where T_{\min} is the minimum overall budget we expect to spend. In Figure 2, we have chosen to set T_{\min} deliberately low so as to emphasize the differences between NMC and ONMC. Given our value for T_{\min} , the ONMC approach is identical to fix-

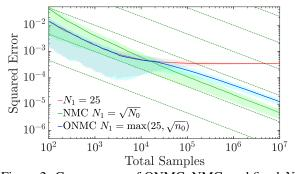


Figure 2: Convergence of ONMC, NMC, and fixed N_1 . Results are averaged over 1000 runs, with solid lines showing the mean and shading the 25-75% quantiles. The theoretical rates for NMC are shown by the dashed lines.

ing $N_1 = 25$ for $T < 25^3 = 15625$, but unlike fixing N_1 , it continues to improve beyond this because it is not limited by asymptotic bias. Instead, we see an inflection point-like behavior around T_{\min} , with the rate recovering to effectively match that of the NMC estimator.

6.2 USING ONMC IN PPSs

Using ONMC based estimation schemes to ensure consistent estimation for nested inference in PPSs is straightforward – the number of iterations the outermost query has been run for is stored and used to set the number of iterations used for the inner queries. In fact, even this minimal level of communication is not necessary – n_0 can be inferred from the number of times we have previously run inference on the current query, the current depth k, and $\tau_1(\cdot), \ldots, \tau_{k-1}(\cdot)$.

As with NMC, for nested inference problems ONMC can either return a single sample from each call of a nested query, or Rao–Blackwellize the drawing of this sample when possible. Each respectively produces an estimator analogous to (11) and (9) respectively, except that N_1 in the definition of the inner weights is now a function of n.

Returning to Figure 1, we see that using ONMC with nested importance sampling and only returning a single sample corrects the previous issues with how Anglican deals with nested inference, producing samples indistinguishable from the reference code.

7 CONCLUSIONS

We have formalized the notion of nesting probabilistic program queries and investigated the statistical validity of different categories of nesting. We have found that current systems tend to use methods that lead to asymptotic bias for nested inference problems, but that they are consistent for nested conditioning. We have shown how to carry out the former in a consistent manner and developed a new *online* estimator that simplifies the construction algorithms that satisfy the conditions required for convergence.

A PROOFS

Theorem 1. Let g(x, y, z) be an integrable function, let $\gamma_0 = \mathbb{E}_{p_o(x,y,z)}[g(x, y, z)]$, and let I_0 be a selfnormalized MC estimate for γ_0 calculated using $\hat{p}(\cdot)$ as per (9). Assuming that q(x, y, z) forms a valid importance sampling proposal distribution for $p_o(x, y, z)$, then

$$\mathbb{E}\left[\left(I_0 - \gamma_0\right)^2\right] = \frac{\sigma^2}{N_0} + \frac{\delta^2}{N_1^2} + O(\epsilon) \qquad (10)$$

where σ and δ are constants derived in the proof and, as before, $O(\epsilon)$ represents asymptotically dominated terms.

Proof. Though informally the high-level result follows directly from (Rainforth et al., 2018, Theorem 3), there are three subtleties that require further attention. Firstly, unlike (Rainforth et al., 2018, Theorem 3), this result is an asymptotic equality rather than a bound – in the limit of large N_0, N_1 it holds exactly. This more powerful result is made possible by knowing the exact form of the nonlinearity. Secondly, our overall estimator uses the ratio of two NMC estimators. Though Slutsky's Theorem means this does not create complications in the general demonstration of convergence, additional care is required when calculating the exact rate. Finally, samples are reused in both the inner and outer estimators. This could easily be avoided by sampling an additional z for the outer estimator, thereby giving an estimator trivially of the form considered by (Rainforth et al., 2018, Theorem 3). However, doing so would be less efficient and is expected to have a larger variance than the estimator used.

We start by considering the the partition function estimate, noting that true value is $Z = \iiint \pi_o(x, y, z) dx dy dz$,

$$\hat{Z} = \frac{1}{N_0} \sum_{n=0}^{N_0} \frac{\frac{1}{N_1} \sum_{m=1}^{N_1} \frac{\psi(x_n, y_n, z_{n,m}) \pi_i(y_n, z_{n,m})}{q(x_n, y_n, z_{n,m})}}{\frac{1}{N_1} \sum_{m=1}^{N_1} \frac{\pi_i(y_n, z_{n,m})}{q(z_{n,m}|y_n)}}$$
(21)

$$= \frac{1}{N_0} \sum_{n=0}^{N_0} \frac{\frac{1}{N_1} \sum_{m=1}^{N_1} v_{n,m}}{\frac{1}{N_1} \sum_{m=1}^{N_1} u_{n,m}}$$
(22)

where

$$u_{n,m} = \frac{\psi(x_n, y_n, z_{n,m})\pi_i(y_n, z_{n,m})}{q(x_n, y_n, z_{n,m})} \quad \text{and} \quad (23)$$

$$v_{n,m} = \frac{\pi_i(y_n, z_{n,m})}{q(z_{n,m}|y_n)}$$
(24)

will be used as shorthands. Further defining

$$\pi_i(y_n) = \int \pi_i(y_n, z) dz, \qquad (25)$$

$$V_n = \frac{1}{N_1} \sum_{m=1}^{N_1} v_{n,m}$$
, and $U_n = \frac{1}{N_1} \sum_{m=1}^{N_1} u_{n,m}$, (26)

and using Taylor's Theorem on $1/U_n$ about $\pi_i(y_n)$ gives

$$\hat{Z} = O(\epsilon) + \frac{1}{N_0} \sum_{n=0}^{N_0} \frac{V_n}{\pi_i(y_n)} \times \left(1 + \frac{\pi_i(y_n) - U_n}{\pi_i(y_n)} + \left(\frac{\pi_i(y_n) - U_n}{\pi_i(y_n)}\right)^2 \right)$$
(27)

provided each U_n , $\pi(y_n) \neq 0$ to avoid singularity issues. We have by assumption that $\pi(y_n) \neq 0$ for all possible y_n as otherwise the problem becomes ill-defined. On the other hand, if $U_n = 0$, it must also be the case that $V_n = 0$. Here by taking the convention $V_n/U_n = 0$ when $U_n = V_n = 0$, we can avoid all further possible singularity issues, such that (27) always holds.

Meanwhile, the standard breakdown of the mean squared error to the variance plus the bias squared gives

$$\mathbb{E}\left[\left(\hat{Z}-Z\right)^{2}\right] = \operatorname{Var}\left[\hat{Z}\right] + \left(\mathbb{E}\left[\hat{Z}-Z\right]\right)^{2}.$$

Using (27), we see that the first term in the expansion dominates for the variance (as $\pi_i(y_n) - U_n$ decreases with N_1), such that the weak law of large numbers gives

$$\operatorname{Var}\left[\hat{Z}\right] = \frac{1}{N_0} \operatorname{Var}\left[\frac{V_1}{\pi_i(y_1)}\right] + O(\epsilon).$$

Now we have

$$V_1 = \mathbb{E}[v_{1,1}|x_1, y_1] + \frac{1}{N_1} \sum_{m=1}^{N_1} (v_{1,m} - \mathbb{E}[v_{1,m}|x_1, y_1])$$

and we further see from the weak law of large numbers that the second term tends to 0 as N_1 increases, but the first term remains fixed. Thus the first term is dominant and we have

$$\operatorname{Var}\left[\hat{Z}\right] = \frac{1}{N_0} \operatorname{Var}\left[\frac{\mathbb{E}[v_{1,1}|x_1, y_1]}{\pi_i(y_1)}\right] + O(\epsilon)$$
(28)

$$= \frac{1}{N_0} \operatorname{Var}\left[\frac{\int \psi(x_1, y_1, z) \pi_i(y_1, z) dz}{q(x_1, y_1) \pi_i(y_1)}\right] + O(\epsilon) \quad (29)$$

$$=\frac{\sigma_z^2}{N_0} + O(\epsilon) \tag{30}$$

where

$$\sigma_z^2 = \operatorname{Var}\left[\frac{\int \pi_o(x_1, y_1, z)dz}{q(x_1, y_1)}\right].$$
(31)

Switching focus to the bias we have

$$\mathbb{E}\left[\hat{Z}-Z\right] = O(\epsilon) + \mathbb{E}\left[\left(\frac{V_1}{\pi_i(y_1)}\right) \\ \times \left(\frac{\pi_i(y_1) - U_1}{\pi_i(y_1)} + \left(\frac{\pi_i(y_1) - U_1}{\pi_i(y_1)}\right)^2\right)\right] \\ = O(\epsilon) + \mathbb{E}\left[\mathbb{E}\left[\left(\frac{v_{1,1}}{\pi_i(y_1)}\right) \\ \times \left(\frac{\pi_i(y_1) - U_1}{\pi_i(y_1)} + \left(\frac{\pi_i(y_1) - U_1}{\pi_i(y_1)}\right)^2\right) \middle| y_1\right]\right].$$

For the first order term in the expansion, only the component with respect to $u_{1,1}$ is non-zero as, for $m \neq 1$,

$$\mathbb{E}[v_{1,1}(\pi_i(y_1) - u_{1,m}) | y_1] = \\
\mathbb{E}[v_{1,1}|y_1]\mathbb{E}[(\pi_i(y_1) - u_{1,m}) | y_1] = 0.$$
(32)
noting the first order term as T_i , we thus have

Denoting the first order term as T_1 , we thus have

$$T_{1} = \mathbb{E}\left[\frac{v_{1,1}\left(\frac{1}{N_{1}}\sum_{m=1}^{N_{1}}\pi_{i}(y_{1}) - u_{1,m}\right)}{(\pi_{i}(y_{1}))^{2}}\right]$$
$$= \frac{1}{N_{1}}\left(\mathbb{E}\left[\frac{v_{1,1}}{\pi_{i}(y_{1})}\right] - \mathbb{E}\left[\frac{v_{1,1}u_{1,1}}{(\pi_{i}(y_{1}))^{2}}\right]\right)$$
$$= \frac{1}{N_{1}}\left(Z - \iiint \frac{\psi(x,y,z)\left(\pi_{i}(y,z)\right)^{2}}{q(z|y)\left(\int\pi_{i}(y,z')dz'\right)^{2}}dxdydz\right)$$
$$= \frac{1}{N_{1}}\left(Z - \iiint \frac{\pi_{o}(x,y,z)p_{i}(z|y)}{q(z|y)}dxdydz\right).$$
For the second order term T_{o} components of u_{i} for

For the second order term, T_2 , components of $u_{1,m}$ for $m \neq 1$ are no longer zero as follows

$$T_{2} = \mathbb{E}\left[\mathbb{E}\left[\frac{v_{1,1}}{\pi_{i}(y_{1})}\left(\frac{1}{N_{1}}\sum_{m=1}^{N_{1}}\frac{\pi_{i}(y_{1})-u_{1,m}}{\pi_{i}(y_{1})}\right)^{2}\middle|y_{1}\right]\right]$$
$$= \frac{1}{N_{1}^{2}}\mathbb{E}\left[\frac{v_{1,1}\left(\pi_{i}(y_{1})-u_{1,1}\right)^{2}}{\left(\pi_{i}(y_{1})\right)^{3}}\right] + \frac{1}{N_{1}^{2}}\mathbb{E}\left[\frac{1}{\left(\pi_{i}(y_{1})\right)^{3}}\times\right]$$
$$\mathbb{E}\left[v_{1,1}\sum_{m=2}^{N_{1}}\sum_{\ell=1}^{N_{1}}\left(\pi_{i}(y_{1})-u_{1,m}\right)\left(\pi_{i}(y_{1})-u_{1,m}\right)\middle|y_{1}\right]\right],$$

now using an argument akin to (32) shows that terms for which $m \neq \ell$ are all zero. Further noticing that the first term is asymptotically dominated gives

$$\begin{split} &= O(\epsilon) + \\ & \frac{1}{N_1^2} \mathbb{E} \left[\frac{1}{(\pi_i(y_1))^3} \mathbb{E} \left[v_{1,1} \sum_{m=2}^{N_1} (\pi_i(y_1) - u_{1,m})^2 \, \middle| y_1 \right] \right], \\ &= O(\epsilon) + \left(\frac{N_1 - 1}{N_1^2} \right) \times \\ & \mathbb{E} \left[\mathbb{E} \left[\frac{v_{1,1}}{\pi_i(y_1)} \middle| y_1 \right] \mathbb{E} \left[\left(\frac{\pi_i(y_1) - u_{1,1}}{\pi_i(y_1)} \right)^2 \middle| y_1 \right] \right], \\ &= O(\epsilon) + \\ & \frac{1}{N_1} \mathbb{E} \left[\frac{\int \pi_o(x, y_1, z) dx dz}{q(y_1)} \operatorname{Var} \left[\frac{u_{1,1}}{\pi_i(y_1)} \middle| y_1 \right] \right], \\ &= O(\epsilon) + \\ & \frac{1}{N_1} \mathbb{E} \left[\frac{\int \int \pi_o(x, y_1, z) dx dz}{q(y_1)} \operatorname{Var} \left[\frac{p_i(z_{1,1} | y_1)}{q(z_{1,1} | y_1)} \middle| y_1 \right] \right], \end{split}$$
Putting the bias terms together now gives

Putting the bias terms together now gives δ

$$\mathbb{E}\left[\hat{Z} - Z\right] = \frac{\delta_z}{N_1} + O(\epsilon) \tag{33}$$

where

$$\delta_{z} = \iiint \pi_{o}(x, y, z) \operatorname{Var} \left[\frac{p_{i}(z_{1,1}|y_{1})}{q(z_{1,1}|y_{1})} \middle| y_{1} = y \right] dx dy dz + Z - \iiint \frac{\pi_{o}(x, y, z) p_{i}(z|y)}{q(z|y)} dx dy dz.$$
(34)

We thus have that the mean squared error is

$$\mathbb{E}\left[\left(\hat{Z}-Z\right)^2\right] = \frac{\sigma_z^2}{N_0} + \frac{\delta_z^2}{N_1^2} + O(\epsilon) \qquad (35)$$

where σ_z^2 and δ_z a respectively defined in (31) and (34).

If we now consider the estimator for the unnormalized target expectation (i.e. the numerator in the self-normalized estimator), we see that we can use the same arguments with $\psi(x, y, z)$ replaced by $\psi(x, y, z)g(x, y, z)$. Thus denoting this estimator as \hat{G} and its true value as $G = \gamma_0 Z$, we have

$$\mathbb{E}\left[\left(\hat{G}-G\right)^2\right] = \frac{\sigma_g^2}{N_0} + \frac{\delta_g^2}{N_1^2} + O(\epsilon) \qquad (36)$$

where

$$\sigma_g = \operatorname{Var}\left[\frac{\int g(x_1, y_1, z) \pi_o(x_1, y_1, z) dz}{q(x_1, y_1)}\right]$$
(37)

$$\delta_{g} = G - \iiint \frac{g(x, y, z)\pi_{o}(x, y, z)p_{i}(z|y)}{q(z|y)}dxdydz + \\ \iiint \pi_{o}(x, y, z)\operatorname{Var}\left[\frac{p_{i}(z_{1,1}|y_{1})}{q(z_{1,1}|y_{1})}\Big|y_{1} = y\right]dxdydz.$$
(38)

Now the self-normalized estimator we actually use is $I_0 = \hat{G}/\hat{Z}$. To assess this, we represent

$$\hat{G} = G + \frac{\delta_g}{N_1} + \frac{\sigma_g \xi_1}{\sqrt{N_0}} + O(\epsilon)$$
(39)

$$\hat{Z} = Z + \frac{\delta_z}{N_1} + \frac{\sigma_z \xi_2}{\sqrt{N_0}} + O(\epsilon)$$
(40)

where ξ_1 and ξ_2 are correlated random variables, each with mean zero and variance 1 under their marginal distributions. Now again using Taylor's theorem

$$\frac{1}{\hat{Z}} = \frac{1}{Z} \left(1 + \frac{Z - \hat{Z}}{Z} \right) + O(\epsilon)$$
$$= \frac{1}{Z} \left(1 - \frac{1}{Z} \left(\frac{\delta_z}{N_1} + \frac{\sigma_z \xi_2}{\sqrt{N_1}} \right) \right) + O(\epsilon) \quad (41)$$

where singularity issues are again dealt with because $Z \neq 0$ by our assumptions, noting $\hat{G} = 0$ if $\hat{Z} = 0$, and taking the convention $\hat{G}/\hat{Z} = 0$ whenever $\hat{G} = 0$. Thus

$$I_{0} = \frac{1}{Z^{2}} \left(G + \frac{\delta_{g}}{N_{1}} + \frac{\sigma_{g}\xi_{1}}{\sqrt{N_{0}}} \right) \left(Z - \frac{\delta_{z}}{N_{1}} - \frac{\sigma_{z}\xi_{2}}{\sqrt{N_{0}}} \right) + O(\epsilon)$$

= $\gamma_{0} + \frac{\delta_{g} - \gamma_{0}\delta_{z}}{ZN_{1}} + \frac{\sigma_{g}\xi_{1} - \gamma_{0}\sigma_{z}\xi_{2}}{Z\sqrt{N_{0}}} - \frac{\sigma_{g}\xi_{1}\sigma_{z}\xi_{2}}{Z^{2}N_{0}} + O(\epsilon)$

Therefore,

$$\operatorname{Var}\left[I_{0}\right] = \frac{\sigma_{g}^{2} + \gamma_{0}^{2}\sigma_{z}^{2} - 2\sigma_{g}\gamma_{0}\sigma_{z}\operatorname{Cov}(\xi_{1},\xi_{2})}{Z^{2}N_{0}} + O(\epsilon)$$

$$\tag{42}$$

and

$$\mathbb{E}\left[I_0 - \gamma_0\right] = \frac{\delta_g - \gamma_0 \delta_z}{ZN_1} - \frac{\sigma_g \sigma_z}{Z^2 N_0} \mathbb{E}\left[\xi_1 \xi_2\right] + O(\epsilon)$$
(43)

and therefore

$$\mathbb{E}\left[\left(I_0 - \gamma_0\right)^2\right] = \frac{\sigma^2}{N_0} + \frac{\delta^2}{N_1^2} + O(\epsilon) \qquad (44)$$

where

$$\sigma^2 = \frac{\sigma_g^2 + \gamma_0^2 \sigma_z^2 - 2\sigma_g \gamma_0 \sigma_z \text{Cov}(\xi_1, \xi_2)}{Z^2} \quad (45)$$

and
$$\delta = \frac{\delta_g - \gamma_0 \delta_z}{Z}.$$
 (46)

A full characterization of $\text{Cov}(\xi_1, \xi_2)$ can further be calculated by considering the full expansions for \hat{G} and \hat{Z} . Though we do not trawl through the necessary algebra here, we note that $\text{Corr}(\xi_1, \xi_2) = 1$ if g(x, y, z) is constant, in which case we also have $\delta_g = \gamma_0 \delta$ and $\sigma_g^2 = \gamma_0^2 \sigma_z^2$ and so $\delta = \sigma^2 = 0$. This is to be expected as, in this scenario, we have the trivial estimator $I_0 = \gamma_0 = g(x, y, z) \forall x, y, z$.

Corollary 2. The un-Rao-Blackwellized form of the estimator given in (11), whereby only a single sample is returned from the inner query sampled in proportion to its weight, also converges. Specifically, it has the same rate of convergence for the bias, but has a constant factor increase in the variance.

Proof. The un-Rao-Blackwellized estimator for the partition function can be represented as

$$\hat{Z}' = \frac{1}{N_0} \sum_{n=0}^{N_0} \frac{\psi(x_n, y_n, z_{n,m^*(n)})}{q(x_n, y_n)}$$
(47)

where

$$m^*(n) \sim \text{Discrete}\left(rac{\pi_i(y_n, z_{n,m})/q(z_{n,m}|y_n)}{\sum_{\ell=1}^{N_1} \pi_i(y_n, z_{n,\ell})/q(z_{n,\ell}|y_n)}
ight)$$

We first show Z from (21) is a true Rao-Blackwellization of \hat{Z}' by noting that

$$\mathbb{E}\left[\hat{Z}' \middle| x_{1:N_0}, y_{1:N_0}, z_{1:N_0,1:N_1}\right]$$

$$= \frac{1}{N_0} \sum_{n=0}^{N_0} \sum_{m=1}^{N_1} \frac{\frac{\psi(x_n, y_n, z_{n,m}) \pi_i(y_n, z_{n,m})}{q(x_n, y_n)} \frac{\pi_i(y_n, z_{n,m})}{q(z_{n,m} | y_n)}}{\sum_{m=1}^{N_1} \frac{\pi_i(y_n, z_{n,m})}{q(z_{n,m} | y_n)}} = \hat{Z}.$$

We thus see that \hat{Z}' and \hat{Z} have the same expectation as required. Equivalent arguments can further be applied to show the unnormalized target estimate has the same expectation as before. For the variance, we can consider that

$$\operatorname{Var}\left[\hat{Z}'\right] = \frac{1}{N_0} \operatorname{Var}\left[\frac{\psi(x_1, y_1, z_{1,m^*(n)})}{q(x_1, y_1)}\right]$$
$$= \frac{1}{N_0} \operatorname{Var}\left[\frac{\psi(x_1, y_1, z^*)}{q(x_1, y_1)} - \frac{\psi(x_1, y_1, z^*) - \psi(x_1, y_1, z_{1,m^*(n)})}{q(x_1, y_1)}\right]$$

where $z^* \sim p_i(z|y)$. Now as N_1 increases, the second of these terms will diminish while the first does not, meaning the first is dominant.

By following the same steps as Theorem 1, we thus achieve the same result for the convergence rate except for substituting in for the following definitions

$$\sigma_z^2 = \operatorname{Var}\left[\frac{\psi(x_1, y_1, z^*)}{q(x_1, y_1)}\right]$$
(48)

$$\sigma_g^2 = \operatorname{Var}\left[\frac{g(x_1, y_1, z^*)\psi(x_1, y_1, z^*)}{q(x_1, y_1)}\right].$$
 (49)

Note that these variances are always larger than those from Theorem 1. $\hfill \Box$

Theorem 2. If each $\tau_k(n_0) \ge A(\log(n_0))^{\alpha}$, $\forall n_0 > B$ for some constants $A, B, \alpha > 0$ and each f_k is continuously differentiable, then the mean squared error of J_0 as an estimator for γ_0 converges to zero as $N_0 \to \infty$.

Proof. Let $\hat{f}_{n_o} := f_0\left(y_{n_0}^{(0)}, I_1\left(y_{n_0}^{(0)}, \tau_{1:D}(n_0)\right)\right)$ and let $I_0(n_0)$ be a NMC estimator that uses $\tau_k(n_0)$ samples at each layer. We have

$$\begin{split} & \mathbb{E}\left[\left(J_0 - \gamma_0\right)^2 \right] = \operatorname{Var}\left[J_0\right] + \left(\mathbb{E}\left[J_0 - \gamma_0\right]\right)^2 \\ &= \frac{1}{N_0^2} \sum_{n_0=1}^{N_0} \operatorname{Var}\left[\hat{f}_{n_o}\right] + \left(\frac{1}{N_0} \sum_{n_0=1}^{N_0} \mathbb{E}\left[\hat{f}_{n_o} - \gamma_0\right]\right)^2 \\ &= \frac{1}{N_0^2} \sum_{n_0=1}^{N_0} n_0 \operatorname{Var}\left[I_0(n_0)\right] + \left(\frac{1}{N_0} \sum_{n_0=1}^{N_0} \mathbb{E}\left[I_0(n_0) - \gamma_0\right]\right)^2 \end{split}$$

Substituting in for the variance and bias terms from (3) now gives

$$\mathbb{E}\left[\left(J_0 - \gamma_0\right)^2\right] \le O(\epsilon) + \frac{\varsigma_0^2}{N_0} + \tag{50}$$

$$\left(\frac{1}{N_0}\sum_{n_0=1}^{N_0} \left(\frac{C_0\varsigma_1^2}{2\tau_1(n_0)} + \sum_{k=0}^{D-2} \left(\prod_{d=0}^k K_d\right) \frac{C_{k+1}\varsigma_{k+2}^2}{2\tau_{k+2}(n_0)}\right)\right)^2$$

Here ς^2/N_0 clearly tends to zero as $N_0 \to \infty$. For the

Here ς_0^2/N_0 clearly tends to zero as $N_0 \to \infty$. For the bias squared term, which we denote $S(N_0)^2$, we use the assumption that $\tau_k(n_0) \ge A (\log(n_0))^{\alpha}, \forall n_0 > B$. In the following analysis, we will assume that $\alpha < 2$, noting that if the result of the overall theorem holds for α_1 , then

it trivially holds for $\alpha_2 > \alpha_1$. We now have

$$S(N_0)^2 \le \left(\frac{\lfloor B \rfloor}{N_0} S(\lfloor B \rfloor) + \frac{1}{N_0} \sum_{n_0 = \lceil B \rceil}^{N_0} \frac{\beta}{A \left(\log(n_0)\right)^{\alpha}}\right)^2$$
$$\le 2 \left(\frac{\lfloor B \rfloor S(\lfloor B \rfloor)}{N_0}\right)^2 + 2 \left(\frac{1}{N_0} \sum_{n_0 = \lceil B \rceil}^{N_0} \frac{\beta}{A \left(\log(n_0)\right)^{\alpha}}\right)^2$$
$$\le 2 \left(\frac{\lfloor B \rfloor S(\lfloor B \rfloor)}{N_0}\right)^2 + \frac{2\beta^2}{A^2 N_0^{\alpha}} \left(\sum_{n_0 = \lceil B \rceil}^{N_0} \frac{1}{\left(\log(n_0)\right)^2}\right)^{\alpha}$$

where β is as per (19). Here the first term clearly goes to zero because the assumption $\tau_k(n_0) \in \mathbb{N}^+$ ensures $\lfloor B \rfloor S(\lfloor B \rfloor)$ is a finite constant. For the second term, we first note from using a condensation test that

$$\sum_{n_0 = \lceil B \rceil}^{N_0} \frac{1}{n_0 \left(\log(n_0) \right)^2} < \infty.$$
 (51)

Now by invoking Kronecker's lemma, namely that $\lim_{N\to\infty} \frac{1}{N} \sum_{n=1}^{N} X_n = 0$ if $\sum_{n=1}^{\infty} X_n/n < \infty$, it follows that this term tends to zero. Note that because we are examining the bound itself, rather than any random variables, this is a result which holds surely. We have thus shown that all non-dominated terms in (50) tend to zero as $N_0 \to \infty$, giving the required result.

Theorem 3. If each $\tau_k(n_0) \ge An_0^{\alpha}$, $\forall n_0 > B$ for some constants $A, B, \alpha > 0$ and each f_k is continuously differentiable, then

$$\mathbb{E}\left[\left(J_0 - \gamma_0\right)^2 \right] \le \frac{\varsigma_0^2}{N_0} + \left(\frac{\beta g(\alpha, N_0)}{AN_0^{\alpha}}\right)^2 + O(\epsilon), \quad (17)$$
where $g(\alpha, N_0) = \begin{cases} 1/(1-\alpha), & \alpha < 1\\ \log(N_0) + \eta, & \alpha = 1; \end{cases}$
(18)

$$\zeta(\alpha)N_0^{\alpha-1}, \quad \alpha > 1$$

$$\beta = \frac{C_0\varsigma_1^2}{2} + \sum_{k=0}^{D-2} \left(\prod_{d=0}^k K_d\right) \frac{C_{k+1}\varsigma_{k+2}^2}{2}; \quad (19)$$

 $\eta \approx 0.577$ is the Euler–Mascheroni constant; ζ is the Riemann–zeta function; and C_k , K_k , and ς_k are constants defined as per the corresponding NMC bound given in (3).

Proof. Starting at (50) and following on in the same manner as the proof for Theorem 2, we have

$$S(N_0)^2 \le \left(\frac{\lfloor B \rfloor}{N_0} S(\lfloor B \rfloor) + \frac{1}{N_0} \sum_{n_0 = \lceil B \rceil}^{N_0} \frac{\beta}{A n_0^{\alpha}}\right)^2$$
$$= \left(\frac{\beta H_{\alpha}[N_0]}{A N_0}\right)^2 + O(\epsilon)$$

where $H_{\alpha}[N_0] := \sum_{n_0}^{N_0} n_0^{-\alpha}$ is the N_0 -th generalized harmonic number of order α . For $\alpha = 1$ and $\alpha > 1$, it is well known that $H_1[N_0] \rightarrow \log(N_0) + \eta$ and $H_{\alpha}[N_0] \rightarrow \zeta(\alpha)$ respectively. For, $\alpha < 1$, we apply the Euler-Maclaurin formula giving

$$H_{\alpha}[N_0] = 1 + \int_{n_0=1}^{n_0=N_0} n_0^{-\alpha} dn_0 + \frac{N_0^{-\alpha} - 1}{2} + R_1$$

$$\to N_0^{1-\alpha} / (1-\alpha).$$

where the dominant term originates from the integral. Putting everything back together, namely substituting in turn for the bound on $S(N_0)^2$ and then this bound into (50), now yields the desired result.

Corollary 1. Let J_0 be an ONMC estimator setup as per Theorem 3 with N_0 outermost samples and let I_0 be an NMC estimator with a matched overall sample budget. Defining $c = (1 + \alpha D)^{(-1/(1+\alpha D))}$, then

$$\operatorname{Var}[J_0] \to c \operatorname{Var}[I_0] \quad as \quad N_0 \to \infty.$$

Further, if the NMC bias decreases at a rate proportional to that implied by the bound given in (3), namely

$$|\mathbb{E}[I_0 - \gamma_0]| = \frac{b}{M_0^{\alpha}} + O(\epsilon)$$
(20)

for some constant b > 0, where M_0 is the number of outermost samples used by the NMC sampler, then

$$|\mathbb{E}[J_0 - \gamma_0]| \le c^{\alpha} g(\alpha, N_0) |\mathbb{E}[I_0 - \gamma_0]| + O(\epsilon).$$

Proof. We first consider how to match the sample budgets between the two estimators. Noting that asymptotically, the computational cost is dominated by calculations for the innermost estimator (see (Rainforth, 2017, Appendix G)), we have for large N_0 ,

$$\begin{aligned} \text{Cost}_{\text{ONMC}} &\to \sum_{n_0}^{N_0} \prod_{k=1}^{D} \tau_k(n_0) = A^D \sum_{n_0}^{N_0} n_0^{\alpha D} \\ &= A^D H_{-\alpha D}[N_0]. \end{aligned}$$

The respective asymptotic cost for an NMC using M_0 outermost samples is

$$\operatorname{Cost}_{\operatorname{NMC}} \to A^D M_0^{1+\alpha D}.$$

Thus matching the computational budgets gives

$$M_0 = (H_{-\alpha D}[N_0])^{\frac{1}{1+\alpha D}}.$$
 (52)

Now by applying the Euler-Maclaurin formula to $H_{-\alpha D}[N_0]$ in similar manner to Theorem 3, we get

$$H_{-\alpha D}[N_0] \to \frac{N_0^{1+\alpha D}}{1+\alpha D}$$
, and thus $M_0 \to cN_0$.

Using (3) and Theorem 3 we thus have

$$\operatorname{Var}\left[J_{0}\right] \to \varsigma_{0}^{2}/N_{0} \to c\varsigma_{0}^{2}/M_{0} \to c\operatorname{Var}\left[I_{0}\right].$$

Now considering the biases,

$$\begin{aligned} |\mathbb{E}[J_0 - \gamma_0]| &= \left| \frac{1}{N_0} \sum_{n_0=1}^{N_0} \mathbb{E}\left[I_0(n_0) - \gamma_0 \right] \right| \\ &\leq \frac{1}{N_0} \sum_{n_0=1}^{N_0} |\mathbb{E}\left[I_0(n_0) - \gamma_0 \right]| \end{aligned}$$

and whenever (20) holds,

$$= \frac{1}{N_0} \sum_{n_0=1}^{N_0} \frac{b}{n_0^{\alpha}} + O(\epsilon)$$
$$= \frac{bH_{\alpha}[N_0]}{N_0} + O(\epsilon)$$
$$= \frac{bg(\alpha, N_0)}{N_0^{\alpha}} + O(\epsilon).$$

By comparison, (20) also gives us

$$|\mathbb{E}[I_0 - \gamma_0]| = \frac{b}{c^{\alpha} N_0^{\alpha}} + O(\epsilon)$$

and so

 $|\mathbb{E}[J_0 - \gamma_0]| \le c^{\alpha} g(\alpha, N_0) |\mathbb{E}[I_0 - \gamma_0]| + O(\epsilon)$ as required. \Box

B OBSERVING THE OUTPUT OF A NESTED QUERY

As discussed in Section 3, one can construct nested inference problems where one observes the output of, rather than sampling from, the nested query. For example, we could think about adjusting our previous example to the following

```
(defquery inner [y D]
 (let [z (sample (gamma y 1))]
  (observe (normal y z) D)
  z))
(defquery outer [D]
  (let [y (sample (beta 2 3))
        x (sample (gamma 1 1))
        dist (conditional inner)]
  (observe (dist y D) x)
  (* y x)))
```

Statistically, this problem is still well defined and can be represented in the same form as (7); Anglican's **sample** and **observe** have the same impact on the distribution defined by a program, varying only in whether the variable already exists or not (Rainforth et al., 2016b).

However, in general we are not able to evaluate even the unnormalized density of a program's outputs due to change-of-variables complications (Rainforth, 2017, Chapter 4). This creates an ABC-style problem (Csilléry et al., 2010), wherein we can generate weighted samples from the inner query, but we cannot evaluate its density for a given output. This creates a substantial computational issue for actually observing a nested query that must be dealt with on top of any complications from the nested estimation. Dealing with these is beyond the scope of this paper and is left to future work.

C DISCRETE OR DETERMINISTIC INPUT VARIABLES

One special case where consistency can be maintained without requiring infinite computation for each nested call is when the variables passed to the inner query can only take on, say C, finite possible values. Of particular note, is the case when only deterministic variables are passed to the inner query, corresponding to C = 1, which, for example, forms the theoretical basis for the "programs as proposals" approach of Cusumano-Towner and Mansinghka (2018). As per Theorem 5 of Rainforth et al. (2018), we can rearrange such problems to C separate estimators such that the standard Monte Carlo error rate can be achieved. This is perhaps easiest to see by noting that for such problems, $\int \pi_i(y, z) dz$ can only on C distinct values, leading to a separate, non nested, inference problem through enumeration. For repeated nesting, the rearrangement can be recursively applied until one achieves a complete set of non-nested estimators. To avoid inferior NMC convergence rates, this special case requires explicit rearrangement or a specialist consideration by the language back-end (as done by e.g. Stuhlmüller and Goodman (2012, 2014); Cornish et al. (2017)). For example, one can dynamically catch the inner query being called with the same inputs, e.g. using memoization, and then exploit the fact that all such cases target the same inference problem. Care is required in these approaches to ensure the correct combination with outer query, e.g. returning properly weighted samples and ensuring the budget of the inner queries remains fixed.

D EXACT SAMPLING

It may, in fact, be possible to provide consistent estimates for many nested query problems without requiring infinite computation for each nested call by using exact sampling methods such as rejection sampling or coupled Markov chains (Propp and Wilson, 1996). Such an approach is taken by Church (Goodman et al., 2008), wherein no sample ever returns until it passes its local acceptance criterion as a hierarchical rejection sampler. Church is able to do this because it only supports hard conditioning on events with finite probability, allowing it to take a guess-and-check process that produces an exact sample in finite time, simply sampling from the generative model until the condition is satisfied. Although the performance still clearly gets exponentially worse with nesting depth, this is a change in the constant factor of the computation, not its scaling with the number of samples taken: generating a single exact sample of the distribution has a finite expected time using rejection sampling which is thus a constant factor in the convergence rate.

Unfortunately, most problems require conditioning on measure zero events because they include continuous data – they require a soft conditioning akin to the inclusion of a likelihood term – and so cannot be tackled using Church. Constructing a practical generic exact sampler for soft conditioning in an automated way is likely to be insurmountably problematic in practice. Nonetheless, it does open up the intriguing prospect of a hypothetical system that provides a standard Monte Carlo convergence rate for nested inference. This assertion is a somewhat startling result: it suggests that Monte Carlo estimates made using nested exact sampling methods have a fundamentally different convergence rate for nested inference problems (though not nested estimation problems in general) than, say, nested self-normalized importance sampling.

E CASE STUDY: SIMULATING A POKER PLAYER

As a more realistic demonstration of the utility for allowing nested inference in probabilistic programs, we consider the example of simulating a poker player who reasons about another player; we will refer to the two players respectively as P1 and P2. Anglican code for this example is given in Figure 3. Though the model has been kept deliberately simple for exposition, one could easily envisage adapting it to a higher fidelity simulation. In particular, one could easily adapt the model to consider multiple players, additional betting options for the second player, and multiple rounds of betting (for which addition levels to the nesting might be required).

At a high level, we a trying to estimate the distribution of payoffs (i.e. the net money received) by P1 for different hands and bets. This can then in turn be used to, for example, optimize the bet made. The starting situation is that P1 is on the small blind (£1) and P2 on the big blind (£2), with no other players currently in the game. This means that P1 and P2 have already have committed (as required by the rules of the game) £1 and £2 respectively to the pot and it is P1's turn to act. P1 can now choose between three actions

- Fold P1 declines to commit any more money. P2 takes the pot giving P1 a payoff of $-\pounds 1$.
- Call P1 matches the stake from the big blind. For simplicity, we are ignoring further rounds of betting and the scenario where P2 makes a further bet. There will, therefore, be a showdown where the better hand takes the pot. Here P1's payoff is $+\pounds 2$ if they transpire to have the better hand and $-\pounds 2$ otherwise.
- Bet -P1 increases their stake to between twice the big blind (i.e. $\pounds 4$) and the maximum allow bet size (which we take to be $\pounds 10$). P2 then themselves subsequently decides whether they will call this bet or fold. If they fold, P1 receives a payoff of $+\pounds 2$. If they call, a showdown occurs as before, except that the win/lose payoffs are now \pm the size of P1's bet.

Estimating the payoff distributions for the cases where P1 folds or calls is straightforward. Folding always yields a payoff of $-\pounds 1$. Calling yields $+\pounds 2$ with probability

equal to the probability that P1's hand is better than a randomly generated hand and $-\pounds 2$ otherwise. Thus if we represent hand strength as a uniform distribution between 0 and 1, the expected payoff of calling when P1 has hand strength h_1 becomes simply $2h_1-2(1-h_1) = 2(2h_1-1)$. Consequently, the expected payoff of calling is better than that of folding if and only if $h_1 > 0.25$

If P1 instead decides to bet, estimating the payoff distribution becomes substantially more complicated as it no longer depends only on the respective strength of the two hands, but also the action P2 takes. This action will be influenced not only by P2's hand, but also the size of P1's bet: P2 can draw inferences about likely hands for P1 using the information conveyed in P1's bet. To reflect this, our model for P2, p2-sim, uses a likelihood function for P1's betting, p1-bet-dist, to condition on the actual bet made. This likelihood is based on the, slightly naïve, sentiment that P1 will bet more with a better hand, while also allowing provision for P1 generating their bet at random as a bluff. P2 decides to call P1's bet if their hand is better than the hand they simulate for P1. Thus denoting c_2 as the boolean variable indicate if P2 calls then we have $P(\{c_2 = 1\}) = P(h_2 > h_1|b_1) = \mathbb{E}[h_2 > h_1|b_1]$ where b_1 represents P1's bet.³ Note that, from P2's perspective, h_2 and b_1 are known, but h_1 is a random variable.

To estimate the payoff when P1 bets, we nest this model for P2. Specifically, the payoff for P1 is given by $\mathbb{E}[PAYOFF(h_1, b_1, h_2, c_2)]$ where h_1 and b_1 are fixed, h_2 is drawn uniformly at random, and $c_2|h_2$ is sampled using a nested inference on p2-sim.

Keen-eyed readers may have noticed that the use of **conditional** in p1-payoff is distinct to elsewhere in the paper as we have explicitly used SMC inference with a provided number of particles N_1 for **conditional**. This provides a roundabout means of controlling the computational budget for calls to **conditional**, as we showed is required for convergence in Section 3.

Figure 4 shows contour plots for P1's expected payoff as a function of their hand strength and amount bet when P2 naïvely simulates P1's hand strength from the prior (left) and uses inference to try and infer P1's hand strength from their bet (right). As expected, for the naïve model then it is better for P1 to make larger bets when she has a strong hand and smaller bets when she has a weak hand. When she has a weak hand, the expected payoff of all possible bets is worse than folding or calling.

In our nested model, a number of more complex behaviors

³In practice, it may be more realistic to assume that, rather than aiming to call in proportion to $P(h_2 > h_1|b_1)$, P2 instead tries to directly estimate this probability and deterministically chooses to call if this estimate some threshold determined by the pot odds. This would then lead to an "estimates as variables" nested estimation, instead of a nested inference model.

```
(defdist hand-strength []
;; Samples the strength of a hand
[dist (uniform-continuous 0 1)]
(sample* [this] (sample* dist))
(observe* [this value] (observe* dist value)))
(defdist p1-bet-dist [hand]
;; Likelihood model used by player 2 to infer the strength of player
;; 1's hand
[mean-bet (if (< hand 0.5) 0 (* 8 hand))]
(sample* [this] nil) ;; No need to support sampling here
(observe* [this value]
  (log-sum-exp
   (+ (log 0.95) (observe* (normal mean-bet 2) value))
   (+ (log 0.05) (observe* (uniform-continuous 4 10) value)))))
(with-primitive-procedures [hand-strength pl-bet-dist]
(defm calc-payoff [p1-hand p1-bet p2-hand p2-call]
 ;; Calculate payoff given actions and hands.
 (let [small-blind 1
       big-blind 2]
  (case (< p1-bet big-blind)
    true (- small-blind) ;; Lose small blind if fold
    false (case p2-call
            false big-blind ;; Pick up big blinds
            true (if (> p2-hand p1-hand);; Showdown
                    (- p1-bet)
                   p1-bet)))))
(defquery p2-sim [p2-hand p1-bet]
 ;; Simulator for player 2 who knows player 1's bet but not her
 ;; hand. Returns boolean of whether bet is called
 (let [p1-hand (sample (hand-strength))] ;; Simulate a hand for player 1
   (observe (p1-bet-dist p1-hand) p1-bet) ;; Condition on player 1's known bet
   (> p2-hand p1-hand)))
(defquery p1-payoff [p1-hand p1-bet N_1]
 ;; Estimator for distribution of player 1's payoff for given hand and action
 (let [p2-hand (sample (hand-strength)) ;; Sample hand for opponent
       dist (conditional p2-sim :smc :number-of-particles N_1)
       p2-call (sample (dist p2-hand p1-bet))] ;; Simulate player 2
   (calc-payoff p1-hand p1-bet p2-hand p2-call)))) ;; Return payoff
(defn estimate-payoff [p1-hand p1-bet N_0 N_1]
;; Estimates the relative probability of actions given a hand
(let [samps (->> (doquery :importance p1-payoff [p1-hand p1-bet N_1]))
                  (take N_0))]
 (empirical-distribution (collect-results samps))))
```

Figure 3: Code simulating the behavior of a poker player who reasons about the behavior of another player. Explanation provided in text.

arise. Firstly, we note that the overall variation in expected payoff is less: making significant bets with a weak hand becomes less detrimental, while the expected rewards of a large bet with a strong hand are also diminished. This occurs because the act of betting portrays a stronger hand and so P2 is more likely to fold when they condition their assessment of P1's hand on the fact that P1 bet. Consequently, a bluff with a weak hand is more likely to steal the blinds, while a bet with a strong hand is less likely to get paid off by a call. In fact, we see that, for this model, it is beneficial to take a hyper-aggressive stance and always bet: P2 is sufficiently passive that the risk of betting is always worthwhile even for a very weak hand.

Another, more subtle, effect that transpires is that, when P1 has a weak hand, it is possible to both bet too much and bet too little. Too small a bet is more likely to get called – even when P2 has a weak hand, they are being offered very favorable odds to call the bet in hope that P1

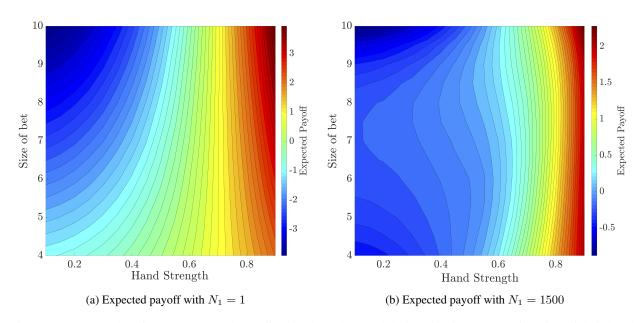


Figure 4: Contour plots for P1's expected payoff using the poker model given in Figure 3 as a function of their hand strength and amount bet (in \pounds). On the left is the naïve estimator using $N_1 = 1$, which is an equivalent to ignoring the **observe** statement in p2-sim, such P2 bets when their hand is better than one drawn uniformly at random. On the right is the output of produced by using the empirical measured given in (9) based on self-normalized, nested importance sampling, with $N_1 = 1500$. For both models, an evenly spaced 17×13 grid (hand strength by bet size) of estimates was calculated using $N_0 = 2 \times 10^6$ outer samples, which was in turn converted to the shown contour plots using MATLAB's contourf plot function. Note the difference colorbar scaling between the plots.

is bluffing. Too large a bet exposes P1 to unnecessarily large losses when P2 transpires to have a strong hand and decides to call. A medium sized bluff thus offers the best balance between being believable and not being unnecessarily risky. A different effect is seen when P1 has a strong hand: small bets are likely to get paid-off by a large number of hands, while large bets may yield large rewards or potentially cause an even stronger hand to fold. Thus a mid-level bet actually becomes the worst option.

For this problem, nesting has allowed us to emulate a player that assumes simplistic play from their opponent to outsmart them. One could clearly envisage making the model even smarter by adding additional layers of nesting. Suppose that P2 is actually a good player that more explicitly reasons about the fact that P1 will be reasoning about them. We could then, for example, use the model developed so far for P2's simulation of P1, meaning that they will be more attuned to the fact that P1 might be bluffing. Amongst other things, this is then likely to make them more likely to call, knowing that P1 is playing an aggressive game and they have a good chance of catching a bluff. P1 could then in turn use this a higher fidelity model for P2, replacing the current p-sim. It is easy to see how such a meta-reasoning hierarchy could potentially lead to smarter and smarter players. However, the NMC converges rates tell us that doing so comes at a

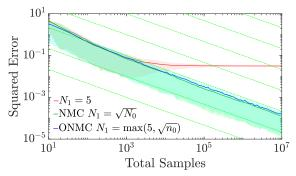


Figure 5: Convergence of ONMC, NMC, and fixed N_1 for expected payoff in poker example with hand strength set to 0.1 and bet size set to 6. Results are averaged over 1000 runs, with solid lines showing the mean and shading the 25-75% quantiles. Ground truth was estimated empirically using a large scale NMC run with $N_0 = 5 \times 10^7$ and $N_1 = 5000$. The theoretical rates for NMC are shown by the dashed lines.

substantial cost in terms of the difficultly of solving the resulting nested estimation problem: the required number of samples increases exponentially with the depth of the nesting.

We finish by comparing the empirical performance of ONMC and NMC for this particular problem. Here we consider a fixed bet of $\pounds 6$ and hand strength of 0.1. The

```
(defm prior [] (normal 0 1))
                                                (defquery outer-q [d M]
(defm lik [theta d] (normal theta d))
                                                 (let [theta (sample (prior))
                                                       y (sample (lik theta d))
(defquery inner-q [y d]
                                                       log-lik (observe*
 (let [theta (sample (prior))]
                                                                 (lik theta d) y)
  (observe (lik theta d) y)))
                                                       log-marg (inner-E y d M)]
                                                  (- log-lik log-marg))))
(defn inner-E [y d M]
 (->> (doquery :importance
                                               (defn outer-E [d M N]
                                                (->> (doquery :importance
       inner-q [y d])
      (take M)
                                                       outer-q [d M])
      log-marginal))
                                                      (take N)
                                                     collect-results
(with-primitive-procedures [inner-E]
                                                     empirical-mean))
```

Figure 6: Anglican code for Bayesian experimental design. By changing the definitions of prior and lik, this code can be used as a NMC estimator (consistent as $N, M \rightarrow \infty$) for any static Bayesian experimental design problem. Here **observe*** is a function for returning the log likelihood (it does not affect the trace probability), **log-marginal** produces a partition function estimate from a collection of weighted samples, and ->> successively applies a series of functions calls, using the result of one as the last input the next. When outer-E is invoked, this runs importance sampling on outer-q, which, in addition to carrying out its own computation, calls inner-E. This, in turn, invokes another inference over inner-q, such that a MC estimate using M samples is constructed for each sample of outer-q. Thus log-marg is MC estimate itself. The final return is the (weighted) empirical mean for the outputs of outer-q.

convergence, shown in Figure 5, demonstrates extremely similar performance for the two approaches, while again highlighting the danger of keeping N_1 fixed. Note that the slightly different setup used for τ to that used in the Gaussian example does not make any noticeable difference to the performance (not shown), with the different choice stemming from a desire to better highlight the problem of keeping N_1 fixed.

F SIMPLE ANALYTICAL MODEL DETAILS

We consider the following simple analytic model introduced by (Rainforth et al., 2018) for which the true nested expectation is $\gamma_0 = \frac{1}{2} \log \left(\frac{2}{5\pi}\right) - \frac{2}{15}$

$$y^{(0)} \sim \text{Uniform}(-1, 1), \tag{53a}$$

$$y^{(1)} \sim \mathcal{N}(0, 1), \tag{53b}$$

$$f_1(y^{(0)}, y^{(1)}) = \sqrt{\frac{2}{\pi}} \exp\left(-2(y^{(0)} - y^{(1)})^2\right),$$
 (53c)

$$f_0(y^{(0)}, \gamma_1(y^{(0)})) = \log(\gamma_1(y^{(0)})).$$
(53d)

Results for this model are shown in Figure 2 in the main paper.

G EXPERIMENTAL DESIGN EXAMPLE

An example application of using estimates as first class variables if provided by Bayesian experimental design (Chaloner and Verdinelli, 1995). One can implicitly use expectation estimates as first class variables in Anglican by either calling doquery inside a defdist declaration or in a **defn** function passed to a query using with-primitive-procedures, a macro providing the appropriate wrappings to convert a Clojure function to an Anglican one. Anglican code using the latter approach to create generic estimator for Bayesian experimental design problems is shown in Figure 6, providing a consistent means of carrying out this class of nested estimation problems. (Rainforth et al., 2018, Figure 6) shows the convergence code equivalent to that of Figure 6 for a delay discounting model. This shows the convergence (or more specifically lack there of) in the case where $M = N_1$ is held fixed and the superior convergence achieved when exploiting the finite number of possible outputs to produce a reformulated, standard Monte Carlo, estimator. It therefore highlights both the importance of increasing the number of samples used by the inner query and exploiting our outlined special cases when possible.

Acknowledgements

I would like to thank Yee Whye Teh, N. Siddharth, and Benjamin Bloem-Reddy for feedback on drafts of this work. My research leading to these results has received funding from the European Research Council under the European Union's Seventh Framework Programme (FP7/2007-2013) ERC grant agreement no. 617071. Some of the work was undertaken while I was at the Department of Engineering Science and was supported by a BP industrial grant.

References

- C. Andrieu and G. O. Roberts. The pseudo-marginal approach for efficient Monte Carlo computations. *The Annals of Statistics*, pages 697–725, 2009.
- C. Andrieu, A. Doucet, and R. Holenstein. Particle Markov chain Monte Carlo methods. *Journal of the Royal Statistical Society: Series B (Statistical Methodology)*, 2010.
- G. Casella and C. P. Robert. Rao-Blackwellisation of sampling schemes. *Biometrika*, 83(1):81–94, 1996.
- K. Chaloner and I. Verdinelli. Bayesian experimental design: A review. *Statistical Science*, 1995.
- R. Cornish, F. Wood, and H. Yang. Efficient exact inference in discrete Anglican programs. 2017.
- K. Csilléry, M. G. Blum, O. E. Gaggiotti, and O. François. Approximate Bayesian Computation (ABC) in practice. *Trends in Ecology & Evolution*, 25(7):410–418, 2010.
- M. F. Cusumano-Towner and V. K. Mansinghka. Using probabilistic programs as proposals. *arXiv preprint arXiv:1801.03612*, 2018.
- G. Fort, E. Gobet, and E. Moulines. MCMC design-based non-parametric regression for rare-event. application to nested risk computations. *Monte Carlo Methods Appl*, 2017.
- H. Ge, K. Xu, and Z. Ghahramani. Turing: a language for composable probabilistic inference. In AISTATS, 2018.
- N. Goodman, V. Mansinghka, D. M. Roy, K. Bonawitz, and J. B. Tenenbaum. Church: a language for generative models. UAI, 2008.
- N. D. Goodman and A. Stuhlmüller. The Design and Implementation of Probabilistic Programming Languages. 2014.
- A. D. Gordon, T. A. Henzinger, A. V. Nori, and S. K. Rajamani. Probabilistic programming. In *Proceedings* of the on Future of Software Engineering. ACM, 2014.
- R. Hickey. The Clojure programming language. In Proceedings of the 2008 symposium on Dynamic languages, page 1. ACM, 2008.
- L. J. Hong and S. Juneja. Estimating the mean of a nonlinear function of conditional expectation. In *Winter Simulation Conference*, 2009.
- T. A. Le, A. G. Baydin, and F. Wood. Nested compiled inference for hierarchical reinforcement learning. In *NIPS Workshop on Bayesian Deep Learning*, 2016.
- V. Mansinghka, D. Selsam, and Y. Perov. Venture: a higher-order probabilistic programming platform with programmable inference. *arXiv preprint arXiv:1404.0099*, 2014.
- T. Mantadelis and G. Janssens. Nesting probabilistic inference. *arXiv preprint arXiv:1112.3785*, 2011.

- I. Murray, Z. Ghahramani, and D. J. MacKay. MCMC for doubly-intractable distributions. In UAI, 2006.
- C. A. Naesseth, F. Lindsten, and T. B. Schön. Nested sequential Monte Carlo methods. In *ICML*, 2015.
- L. Ouyang, M. H. Tessler, D. Ly, and N. Goodman. Practical optimal experiment design with probabilistic programs. arXiv preprint arXiv:1608.05046, 2016.
- M. Plummer. Cuts in Bayesian graphical models. *Statistics and Computing*, 25(1):37–43, 2015.
- J. G. Propp and D. B. Wilson. Exact sampling with coupled Markov chains and applications to statistical mechanics. *Random structures and Algorithms*, 9(1-2): 223–252, 1996.
- T. Rainforth. Automating Inference, Learning, and Design using Probabilistic Programming. PhD thesis, 2017.
- T. Rainforth, R. Cornish, H. Yang, and F. Wood. On the pitfalls of nested Monte Carlo. *NIPS Workshop on Advances in Approximate Bayesian Inference*, 2016a.
- T. Rainforth, T. A. Le, J.-W. van de Meent, M. A. Osborne, and F. Wood. Bayesian optimization for probabilistic programs. In *NIPS*, pages 280–288, 2016b.
- T. Rainforth, R. Cornish, H. Yang, A. Warrington, and F. Wood. On nesting Monte Carlo estimators. In *ICML*, 2018.
- A. Scibior and Z. Ghahramani. Modular construction of Bayesian inference algorithms. In *NIPS Workshop on Advances in Approximate Bayesian Inference*, 2016.
- D. Spiegelhalter, A. Thomas, N. Best, and W. Gilks. BUGS 0.5: Bayesian inference using Gibbs sampling manual (version ii). *MRC Biostatistics Unit, Cambridge*, 1996.
- A. Stuhlmüller and N. D. Goodman. A dynamic programming algorithm for inference in recursive probabilistic programs. In *Second Statistical Relational AI workshop at UAI 2012 (StaRAI-12)*, 2012.
- A. Stuhlmüller and N. D. Goodman. Reasoning about reasoning by nested conditioning: Modeling theory of mind with probabilistic programs. *Cognitive Systems Research*, 28:80–99, 2014.
- D. Tolpin, J.-W. van de Meent, and F. Wood. Probabilistic programming in Anglican. Springer, 2015.
- D. Tolpin, J.-W. van de Meent, H. Yang, and F. Wood. Design and implementation of probabilistic programming language Anglican. In *Proceedings of the 28th Symposium on the Implementation and Application of Functional Programming Languages*. ACM, 2016.
- F. Wood, J. W. van de Meent, and V. Mansinghka. A new approach to probabilistic programming inference. In *AISTATS*, pages 2–46, 2014.
- R. Zinkov and C.-C. Shan. Composing inference algorithms as program transformations. In *UAI*, 2017.