# Heuristics for vehicle routing problems: Sequence or set optimization?

Túlio A. M. Toffolo<sup>1,2</sup>, Thibaut Vidal<sup>3</sup>, Tony Wauters<sup>1</sup>

<sup>1</sup> KU Leuven, Department of Computer Science, CODeS & imec - Belgium
 <sup>2</sup> Federal University of Ouro Preto, Department of Computing - Brazil

<sup>3</sup> Pontifícia Universidade Católica do Rio de Janeiro, Computer Science Department - Brazil

**Abstract.** We investigate a structural decomposition for the capacitated vehicle routing problem (CVRP) based on vehicle-to-customer "assignment" and visits "sequencing" decision variables. We show that an heuristic search focused on assignment decisions with a systematic optimal choice of sequences (using Concorde TSP solver) during each move evaluation is promising but requires a prohibitive computational effort. We therefore introduce an intermediate search space, based on the dynamic programming procedure of Balas & Simonetti, which finds a good compromise between intensification and computational efficiency. A variety of speed-up techniques are proposed for a fast exploration: neighborhood reductions, dynamic move filters, memory structures, and concatenation techniques. Finally, a tunneling strategy is designed to *reshape* the search space as the algorithm progresses.

The combination of these techniques within a classical local search, as well as in the unified hybrid genetic search (UHGS) leads to significant improvements of solution accuracy. New best solutions are found for surprisingly small instances with as few as 256 customers. These solutions had not been attained up to now with classic neighborhoods. Overall, this research permits to better evaluate the respective impact of sequence and assignment optimization, proposes new ways of combining the optimization of these two decision sets, and opens promising research perspectices for the CVRP and its variants.

**Keywords.** Decision-set decompositions, Metaheuristics, Dynamic programming, Integer programming, Large neighborhood search, Vehicle routing problem

#### 1 Introduction

The Capacitated Vehicle Routing Problem (CVRP) is classically described as a combination of a Traveling Salesman Problem (TSP) with an additional capacity constraint which lends a Bin Packing (BP) substructure to the problem (Toth and Vigo 2014). It can be seen as a Set Packing (SP) problem in which the cost of each set corresponds to the distance of the associated optimal TSP tour (Balinski and Quandt 1964). These problem representations emphasize the two decision sets at play: customer-to-vehicle ASSIGNMENTS, and SEQUENCING choices for each route (Vidal et al. 2013b), a duality that has left long-standing impressions in the literature, from the early developments of route-first cluster-second (Bodin and Berman 1979, Beasley 1983) and cluster-first route-second constructive methods (Fisher and Jaikumar 1981), all the way to the set-covering-based exact methods and matheuristics which are currently gaining popularity.

Examining the recent progress on metaheuristics for the CVRP, little has changed in recent years concerning intra-route neighborhood search: RELOCATE, SWAP and 2-OPT neighborhoods and their immediate generalizations are employed, and these neighborhoods alone are sufficient to guarantee that most solutions resulting from a local search contain TSP–optimal routes. This is generally because classical CVRP instances involve short routes with up to 15 or 20 visits. For such small problems, even simple neighborhood search methods for the TSP tend to produce optimal tours.

Based on this observation, a larger effort dedicated to TSP tour optimization, as a stand-alone neighborhood, is unlikely to result in further improvements. For this reason, it is very uncommon to observe the use of larger *intra-route* neighborhoods (e.g., 3-OPT or beyond) in recent stateof-the-art metaheuristics. Nevertheless, does this mean that SEQUENCING optimization should be abandoned in favor of more extensive search concerning ASSIGNMENT choices? Certainly not. Indeed, even if local minima exhibit optimal TSP tours, inter-route moves frequently lead to TSP-suboptimal tours which are rejected due to their higher cost, but would be accepted otherwise if the tours were optimized. Such solution improvements would then not arise from separate ASSIGNMENT or SEQUENCING optimizations, but from a careful combination of both.

Figure 1 schematically represents the solution set of the CVRP, whose decision variables are split into SEQUENCING decisions (x-axis) and ASSIGNMENT decisions (y-axis). The y-axis also represents the solutions in terms of their ASSIGNMENT decisions solely, ignoring SEQUENCING choices. These partial solutions can be viewed as a projection (Geoffrion 1970) of the original solutions S on the space  $S^A$  defined by a single decision subset (ASSIGNMENT). Moreover, from a solution represented in terms of ASSIGNMENT decisions, it is possible to find the best associated complete solution by solving each TSP associated with the routes.

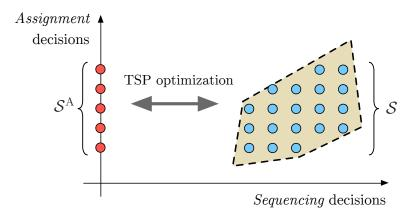


Figure 1: Two alternative search spaces for the CVRP

With this picture in mind, it is tempting to conduct a search in the space  $S^A$  rather than S. After all, the size of  $S^A$  is exponentially smaller than that of S, the solutions of  $S^A$  are in average of better quality, and the average size of a path in  $S^A$  is smaller, such that fewer LS iterations are expected for convergence. However, the obvious drawback is that each move evaluation in  $S^A$ requires solving one or several small TSPs to optimality, leading to a significant computational effort. Still, note that considerable progress has been made in the past 30 years with regard to the efficient solution of TSPs, and small problems with approximately 20 customers are solvable in a few milliseconds. Based on these observations, this article takes a fresh look at heuristic searches for the CVRP to answer two essential questions about the search space  $S^A$ :

- 1. Is it practical and worthwhile to search in the space  $\mathcal{S}^{A}$  rather than  $\mathcal{S}$ ?
- 2. If searching in  $S^A$  requires an excessive effort, can we define a search space which maintains most of the key properties of  $S^A$  but can be more efficiently explored ?

As will be demonstrated in Section 4, our experiments led us to answer the first question negatively: even with non-trivial memory and speedup techniques (hashtables and move filters) the computational overhead related to the exact solution of TSPs during each move evaluation, for a complete search in  $S^A$ , does not appear worth the gain in terms of solution quality.

By contrast, our answer to the second question is positive. Rather than requiring a complete exact solution of each TSP, the dynamic programming approach of Balas and Simonetti (2001),

hereafter referred to as B&S, can be employed to perform a restricted route optimization during move evaluations. Given a range parameter k and an initial tour, the B&S algorithm finds, in  $\mathcal{O}(k^2 2^{k-2}n)$  operations, the vertex sequence with minimum cost such that no vertex is displaced by more than k positions. This allows us to define a search space  $\mathcal{S}_k^{\mathrm{B}}$  such that  $\mathcal{S}_0^{\mathrm{B}} = \mathcal{S}$  and  $\lim_{k\to\infty} \mathcal{S}_k^{\mathrm{B}} = \mathcal{S}^{\mathrm{A}}$ . Moreover, even for a fixed k, we propose tunneling techniques that exploit the memory of past solutions to dynamically reshape the search space, in such a way that  $\mathcal{S}_k^{\mathrm{B}}$ converges towards  $\mathcal{S}^{\mathrm{A}}$  as the search progresses.

To evaluate experimentally the potential of the new search spaces, we conduct experiments with a simple multi-start local search (MS-LS), and with the unified hybrid genetic search (UHGS) of Vidal et al. (2012, 2014a). The use of  $S_k^B$  for  $k \in \{1, \ldots, 3\}$  appears to lead to solutions of higher quality on the new instances from Uchoa et al. (2017). New best solutions were also found for surprisingly small instances with as few as 242 or 256 customers. These solutions had not been attained up to now with classic neighborhoods. Overall, this research allows to better evaluate the respective impact of SEQUENCING and ASSIGNMENT optimization, proposing new ways to combine the optimization of these two decision sets, and leading to new state-of-the-art algorithms for the CVRP.

# 2 Related Literature

This section reviews some key milestones concerning the management of SEQUENCING and ASSIGNMENT decisions in vehicle routing heuristics, as well as decision-set decompositions.

SEQUENCING and ASSIGNMENT decisions were first optimized separately in early constructive heuristics, giving rise to different families of methods. Route-first cluster-second algorithms (Bodin and Berman 1979, Beasley 1983) first produce a giant TSP tour, before subsequently assigning consecutive visits into separate trips to produce a complete solution. In cluster-first route-second methods (Fisher and Jaikumar 1981), a clustering algorithm is employed to group customer visits into clusters, followed by TSP optimizations. Finally, *petal algorithms* (Foster and Ryan 1976, Renaud et al. 1996) are based on an a-priori generation of candidate routes (petals), followed by the solution of a set packing or covering problem.

In the development of local search and metaheuristic algorithms which ensued in the 1990s and thereafter, ASSIGNMENT and SEQUENCING optimizations began to be better integrated. Classical moves such as RELOCATE, SWAP, 2-OPT<sup>\*</sup> and their close variants allow to optimize both decision subsets. The associated neighborhood search methods form the basis of the vast majority of state-of-the-art algorithms. Petal algorithms have withstood the test of time, and high-quality routes are now extracted from local minima of metaheuristics instead of being enumerated in advance (see, e.g., Muter et al. 2010, Subramanian et al. 2013).

The variety of vehicle routing problem variants has also triggered studies concerning problem decompositions. Vidal et al. (2013b) established a review of the classical variants and their associated constraints, objectives, and decision sets, called *attributes*. The attributes were classified in relation to their impact on SEQUENCING, ASSIGNMENT decisions, and ROUTE EVALUATIONS in heuristics, leading to a structural problem decomposition which serves as a basis for the Unified Hybrid Genetic Search (UHGS) algorithm of Vidal et al. (2014a) and allows to produce state-of-the-art results for dozens of VRP variants. Many problem attributes come jointly with new decision subsets, e.g., when optimizing vehicle routing with packing, timing or scheduling constraints (Goel and Vidal 2014, Pollaris et al. 2015, Vidal et al. 2015b), visit choices (Vidal et al. 2014b) or service-mode choices (Vidal et al. 2015a, Vidal 2017).

Decision-set decompositions are employed throughout many of the aforementioned papers to perform a search in the space of SEQUENCING and ASSIGNMENT choices and optimally determine the remaining decision variables during each route and move evaluation. In this paper, the decision-set decomposition does not result from supplementary problem attributes, but is instead used to define exponential-size polynomially-searchable neighborhoods and transform the search space. Exponential-size neighborhoods have a long history in the combinatorial optimization literature (Deineko and Woeginger 2000, Ahuja et al. 2002, Bompadre 2012). Most of these neighborhoods are based on shortest path or matching subproblems, as well as specific graph and distance matrix structures with which some NP-hard problems become tractable (consider, as examples, Halin graphs or Monge matrices). As a rule of thumb, larger neighborhoods and faster search procedures are generally desirable. There are, however, theoretical limitations to the size of polynomially-searchable neighborhoods. Gutin and Yeo (2003) proved that, for the TSP, no neighborhood of cardinality at least (n - k)! for a given constant k can be searched unless NP  $\subset$  P/poly.

The neighborhood of Balas and Simonetti (2001) is an exponential-size neighborhood for the TSP. Given an incumbent tour represented as a permutation  $\sigma$  and a value k, it contains all permutations  $\pi \circ \sigma$  such that  $\pi$  fulfills  $\pi(1) = 1$  and  $\pi(i) \leq \pi(j)$  for all  $i, j \in \{1, \ldots, n\}$  such that

 $i + k \leq j$ . In other words, if *i* precedes *j* by more than *k* positions in  $\sigma$ , then  $\pi(i)$  precedes  $\pi(j)$ . Setting  $\pi(1) = 1$  allows to fix the origin location (e.g., depot). This neighborhood contains  $2^{\Theta(n)}$  solutions, and can be explored in  $\mathcal{O}(k^2 2^{k-2}n)$  using dynamic programming. This is a linear time complexity when *k* is constant, and a polynomial complexity when  $k = \mathcal{O}(\log n)$ . Balas and Simonetti (2001) performed extensive experiments, and demonstrated that this dynamic programming procedure can be used as a stand-alone neighborhood to improve high quality local minima of the TSP and its immediate variants. Later, Irnich (2008), Gschwind and Drexl (2016), and Hintsch and Irnich (2017) employed this neighborhood to solve arc-routing problems with possible cluster constraints, and dial-a-ride problems. One common characteristic of these studies is that they employed B&S as a stand-alone neighborhood for route improvements. Only in one conference presentation (Irnich 2013), the possibility of using the B&S neighborhood *in combination* with some classical CVRP moves has been highlighted, but the performance of such an approach remains largely unexplored.

We seek to go one step further. Rather than applying this tour optimization procedure as a stand-alone optimization technique or in combination with a single classical neighborhood, we investigate its *systematic use* in combination with every move of a classical CVRP local search. As discussed in the following, the methodological implications of such a redefinition of the search space are noteworthy.

# 3 Proposed Methodology

We will describe the methodology as a local search on indirect solution representations, using a decoder. This algorithm can be readily extended into a wide range of vehicle routing metaheuristics, e.g., tabu search, iterated local search, or hybrid genetic algorithm (Gendreau and Potvin 2010, Laporte et al. 2014). There is no widely accepted term, in the current heuristic literature, for referring to the elements which represent such indirect solutions. The evolutionary literature usually refers to a *genotype* to denote solution encodings (and *phenotype* for the solutions themselves), whereas the local-search based metaheuristic literature refers to *incomplete* or *indirect* solutions (which are converted into complete solutions via a *decoder* function). *Incomplete* lets us think that the representation is necessarily a subset of a complete solution, and unnecessarily restricts the application scope. To circumvent this issue, we henceforth employ the term *primitive solutions*. We first recall some basic definitions related to neighborhood search and indirect solution representations, then proceed with an analysis of alternative search spaces and the description of the proposed local search algorithm.

**Definition 1** (Primitive solutions and search space). We consider a combinatorial optimization problem of the form  $\min_{x \in X} z(x)$ , where X is the solution space, and z is an objective function to minimize. Let Y be the set of primitive solutions, and let the decoder  $f: Y \to X$  be an injective application that transforms any  $y \in Y$  into a complete solution  $x \in X$ . A neighborhood is defined as a mapping  $\mathcal{N}: Y \to 2^Y$  that associates with each primitive solution y a set of neighbors  $\mathcal{N}(y) \subset Y$ . The graph induced by Y and  $\mathcal{N}$  is referred to as the search space.

**Definition 2** (TSP-optimal tour). A tour  $\sigma$  is TSP-optimal if there exists no other permutation of its visits  $\pi \circ \sigma$  such that  $\pi(1) = 1$  with a shorter total distance.

**Definition 3** (B<sup>k</sup>-optimal tour). A tour  $\sigma$  is B<sup>k</sup>-optimal if there exists no other permutation of its visits  $\pi \circ \sigma$  with a shorter total distance such that  $\pi(1) = 1$  and  $\pi(i) \leq \pi(j)$  for all  $i, j \in \{1, ..., n\}$  with  $i + k \leq j$ . The parameter k is the range of the B&S neighborhood.

#### 3.1 A Choice of Search Space

In this section, we examine the search spaces associated with the set of all solutions (S), of those with TSP-optimal tours  $(S^A)$ , and of those with  $B^k$ -optimal tours  $(S_k^B)$  and discuss their relative merits.

Search Space S. Classical local search methods for the CVRP do not distinguish between primitive and complete solutions. In the usual search space S, solution sets X and Y are equal and the decoder f is the identity function. The neighborhood  $\mathcal{N}$  is based on the definition of one or several classes of moves. A move  $\phi$  is a local modification that can be applied to a primitive solution y to generate a neighbor  $\phi(y) \in \mathcal{N}(y)$ . For each search space considered in this paper, we will eventually refer to several classes of moves, but to a single neighborhood only, which corresponds to the union of all primitive solutions attainable from y via one single move. Classical moves for the CVRP are based on relocations and exchanges of a bounded number of vertices, or replacements of a bounded number of edges. Most common neighborhoods have a quadratic cardinality  $(|\mathcal{N}(y)| = \mathcal{O}(n^2)$  for all  $y \in Y$ ). We refer to Vidal et al. (2013b) for a comprehensive survey on classical local searches for the CVRP. Figure 2 represents the search space S associated with RELOCATE moves only, for a small asymmetric CVRP instance with three customers. There are 13 possible solutions for this problem, each represented by a set of ordered customer visits. Solution '[1,2,3]', for example, employs one vehicle to visit customers 1, 2 and 3, while solution '[1][2][3]' employs three vehicles, one per customer. Each solution is represented by a node, positioned on the x-axis according to its quality (the more to the right, the better a solution is). The set of outgoing arcs of each solution points towards its neighbors. Moreover, solutions with identical customer-route assignments are grouped within dashed areas. Note that, for this instance size, it is always possible to reach the optimum solution from any starting point in two successive moves. In a local search that explores the neighborhood in random order and applies an improving move as soon as it is found, the worst case corresponds to five moves (when the initial solution is '[2][1,3]' or '[1][2][3]').

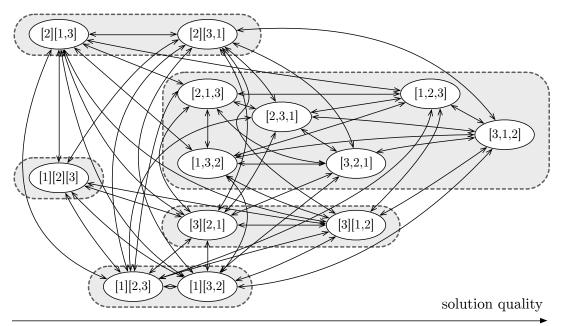


Figure 2: Search space S for a small asymmetric CVRP instance

Search Space  $S^A$ . As discussed earlier in this work, CVRP solutions can also be represented in terms of their ASSIGNMENT decisions, excluding the SEQUENCING decisions in the representation and delegating the choices of the best visit sequences to the decoder. With such a paradigm, one can define a local search in the space Y of primitive solutions, where each  $y \in Y$  represents a partition of the customer set into subsets whose sums of demands do not exceed the vehicle capacity. The decoder f is based on an exact TSP solver, responsible for generating the best visit sequence originating and finishing at the depot for each subset of customers. In this sense, the image  $f[Y] \subset X$  contains exclusively solutions with TSP–optimal tours.

The neighborhood used to explore the search space  $S^A$  can remain similar to classical CVRP neighborhoods, based on relocations or exchanges of customers between subsets, or involve other families of moves specialized for partition problems. Figure 3 represents the resulting search space with simple RELOCATE moves. Only TSP–optimal tours are explored and therefore the size of the search space reduces down to six primitive solutions. The other solutions and their connections are represented in light gray. Note, in our small example, that now at most three successive improving moves may be applied to attain the optimum from '[1][2][3]'.

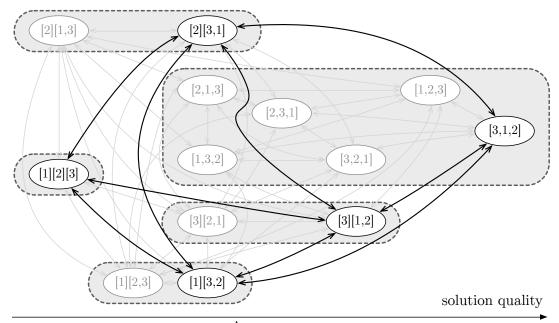


Figure 3: Search space  $\mathcal{S}^{A}$  for a small asymmetric CVRP instance

Search space  $S^A$  is smaller than S, and our computational experiments (Section 4) demonstrate that a search in this space indeed leads to solutions with higher quality. However, each move evaluation in this space requires executing an algorithm with exponential worst-case time complexity, a TSP solver, in order to decode each primitive solution in the neighborhood for cost evaluation. Although research on the TSP has culminated in very efficient algorithms over the past thirty years, thousands (or millions) of small TSP instances should be solved during a local search in  $S^A$ , and thus the total computational effort dedicated towards decoding can grow prohibitively large. Moreover, bad behavior in a single case (e.g., due to an unusual long route with many customers or bad branching decisions) can be sufficient, without any other safeguard, to stall the entire algorithm.

Search Space  $S_k^{\text{B}}$ . To circumvent the aforementioned issues, we study an alternative search space in which the set of primitive solutions Y is a subset of the complete solutions (with their ASSIGNMENT and SEQUENCING decisions), but where the decoder f is nontrivial, and consists of applying B&S multiple times to each route with a fixed range (k value) until the tours become  $B^k$ -optimal. With these assumptions, the image f[Y] contains exclusively complete solutions with  $B^k$ -optimal tours. As such, the application of B&S can be viewed as a post-optimization step during classical CVRP move evaluations, opening the way for additional solution improvements. A careful analysis of the resulting search space gives even more significance to this approach, due to three properties:

**Property 1.** From an initial solution containing a  $B^k$ -optimal tour, a local search in the space  $S_k^B$  explores only  $B^k$ -optimal tours.

**Property 2.** For a fixed range k, each move evaluation and subsequent solution decoding is done in polynomial time as a function of n and the number of applications of B&S.

**Property 3.** The search space  $S_k^{\text{B}}$  is such that  $S_0^{\text{B}} = S$  and  $S_{n-1}^{\text{B}} = S^{\text{A}}$ , with *n* being the number of customers.

These three properties are all fundamental for the methodology that follows. Property 1 demonstrates how space  $S_k^{\text{B}}$  contains fewer solutions than S, and that the overall quality of these solutions tends to be higher (since non-B<sup>k</sup>-optimal tours are filtered out). Moreover, Property 2 gives some computational time guarantees: even if the computational effort grows quickly with the range k, the effort of the decoder is guaranteed to remain stable for all  $y \in Y$  when k is constant, eliminating the possibility of a computational effort peak for specific TSP instances. Finally, Property 3 demonstrates how k balances the effort dedicated towards the optimization of the ASSIGNMENT and SEQUENCING decision sets, and establishes  $S_k^{\text{B}}$  as an intermediate search space generalizing S and  $S^{\text{A}}$ .

Figure 4 illustrates the search space  $S_k^{\rm B}$  for the same example as previous figures with k = 1. It is an intermediate between the spaces depicted by Figures 2 and 3, which correspond to  $S_0^{\rm B} = S$  and  $S_2^{\rm B} = S^{\rm A}$ , respectively. Note how the solution [1, 2, 3] is now a neighbor of [2][3, 1] and [1][3, 2], as highlighted by the two dotted arcs.

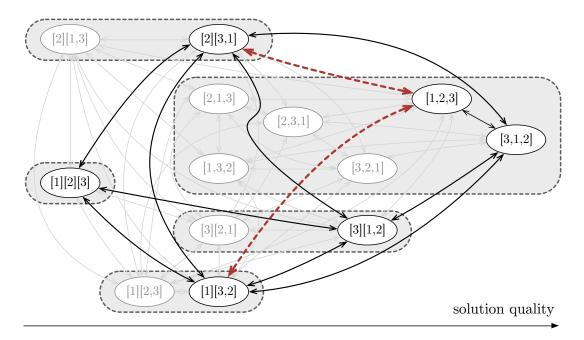


Figure 4: Search space  $S_1^B$  for a small asymmetric CVRP instance

**Discussions and Choice.** In light of these observations, we have conducted computational experiments on search space  $S_k^{\rm B}$ , using the dynamic programming algorithm of Balas and Simonetti (2001) to decode each solution, as well as on search space  $S^{\rm A}$  using the TSP solver CONCORDE (Applegate et al. 2006). Despite several speedup techniques (Section 3.2), the search in space  $S^{\rm A}$  remained inefficient throughout our current experiments, especially for instances with a large number of customers per route. We therefore decided to focus on search space  $S_k^{\rm B}$ , and devised several speedup techniques to enable its efficient exploration.

#### 3.2 Efficient Local Search

To efficiently explore space  $S_k^{\text{B}}$ , we developed a local search algorithm which exploits *static* neighborhood reductions, dynamic move filters, efficient memory structures and concatenation techniques. Most of these techniques seek to limit the search effort in  $S_k^{\text{B}}$ . This resulting method, displayed in Algorithm 1, can be easily integrated in state-of-the-art metaheuristics for vehicle routing problems.

Neighborhood Reductions. First of all, as in the majority of recent local search based metaheuristics for the CVRP, the neighborhood  $\mathcal{N}(x^t)$  of each incumbent solution  $x^t$  is limited to moves that involve close vertices (Algorithm 1, Line 3). In particular, we use the classical

<b>Algorithm 1:</b> Efficient local search in the space $S_k^{\rm B}$
<b>Input:</b> An initial complete solution $x^0$ , an evaluation threshold $\psi$ and a granularity threshold $\Gamma$
1 $t \leftarrow 0$ 2 repeat
// Enumerating $\mathcal{O}(\Gamma n)$ moves - candidate lists based on vertex proximity
s for each move $\phi(x^t) \in \mathcal{N}(x^t)$ involving a vertex pair $(i, j), j \in \Gamma(i)$
4 The move $\phi$ modifies up to two routes of $x^t$ . Let $z_{\text{BEFORE}}$ be the sum of the costs of these two routes, and let $(\sigma_1^1, \ldots, \sigma_{b_1}^1)$ and $(\sigma_1^2, \ldots, \sigma_{b_2}^2)$ be the new routes in $\phi(x^t)$ .
// First, filter infeasible moves with respect to capacity constraints in $\mathcal{O}(1)$ :
5 <b>if</b> $Q(\sigma_1^1 \oplus \cdots \oplus \sigma_{b_1}^1) > Q$ <b>or</b> $Q(\sigma_1^2 \oplus \cdots \oplus \sigma_{b_2}^2) > Q$ <b>then</b>
6 continue.
// Second, consider the cost of the classical CVRP move to filter non-promising solutions in $\mathcal{O}(1)$ :
7 <b>if</b> $z(x^t) + C(\sigma_1^1 \oplus \cdots \oplus \sigma_{b_1}^1) + C(\sigma_1^2 \oplus \cdots \oplus \sigma_{b_2}^2) - z_{\text{BEFORE}} > (1+\psi) \times z(x^t)$ <b>then</b>
$\mathbf{s}     \mathbf{continue.}$
9 // Third, decode the routes $\sigma^1$ and $\sigma^2$ to evaluate the move $\phi$ in $\mathcal{S}_k^{\mathrm{B}}$ : $z_{\mathrm{MOVE}} \leftarrow 0$
$\begin{array}{c c} 9 & z_{\text{MOVE}} \leftarrow 0 \\ 10 & \text{for each route } \sigma^i \text{ with } i \in \{1, 2\} \end{array}$
11 // Compute hash key in $\mathcal{O}(1)$ and check memory in $\mathcal{O}(1)$ : $(\bar{\sigma}^i, \bar{z}_i) \leftarrow \text{LOOKUP}(H(\sigma_1^i \oplus \cdots \oplus \sigma_{b_i}^i))$
<pre>// If not in memory, repeatedly apply the dynamic programming algorithm of Balas and Simonetti     (2001) until the route becomes :</pre>
12 if $(\bar{\sigma}^i, \bar{z}_i) = \text{NOT FOUND}$ then
13 $(\bar{\sigma}^i, \bar{z}_i) \leftarrow \text{Balas-Simonetti}(\sigma_1^i \oplus \cdots \oplus \sigma_{b_i}^i)$
$\begin{array}{c} 13\\ 14 \end{array} \qquad \left[ \begin{array}{c} (0,z_i) \leftarrow Dhind Shiohili H(0_1 \oplus \cdots \oplus 0_{b_i}) \\ \text{STORE}((\bar{\sigma}^i, \bar{z}_i), H(\sigma_1^i \oplus \cdots \oplus \sigma_{b_i}^i)) \end{array} \right]$
15 $z_{\text{MOVE}} \leftarrow z_{\text{MOVE}} + \bar{z}_i$
// Filter non-improving moves:
16 if $z_{\text{MOVE}} \ge z_{\text{BEFORE}}$ then
17 continue.
// At this stage, apply $\phi$ since it is an improving move in $\mathcal{S}_k^{\mathrm{B}}$ :
18 Set $x^{t+1} = \phi(x)$ ; $t = t + 1$
19 Replace the routes $(\sigma^1, \sigma^2)$ by $(\bar{\sigma}^1, \bar{\sigma}^2)$ in $x^{t+1}$
20 until $x^t$ is a local minimum 21 return $x^t$

intra-route and inter-route RELOCATE and SWAP moves, for single vertices or generalized to pairs of consecutive vertices, as well as the 2-OPT and 2-OPT<sup>\*</sup> moves. The resulting neighborhood contains a quadratic number of moves. As detailed in Vidal et al. (2013a), and in a similar way as Johnson and McGeoch (1997) and Toth and Vigo (2003), the search can be restricted to a subset of these moves that reconnect at least one vertex i with a vertex j belonging to the  $\Gamma$ closest vertices of i. The neighborhood size becomes  $\mathcal{O}(\Gamma n)$ , enabling a significant speedup for large-scale problem instances.

**Dynamic move filters.** To further restrict the search to promising moves, each move  $\phi$ 's feasibility is evaluated in  $\mathcal{O}(1)$ , in terms of capacity constraints, being discarded if it leads to an infeasible solution. The total cost  $z(\phi(x^t))$  of the solution generated by  $\phi$  prior to its optimization by the B&S decoder is evaluated subsequently. This cost represents an upper bound for the final cost of the move in  $\mathcal{S}_k^{\text{B}}$  after the application of the decoder. The move evaluation is pursued only if the solution cost has increased by a factor  $1 + \psi$  or less due to its application, that is, only if Condition (1) is satisfied. Otherwise, the move is discarded.

$$z(\phi(x^t)) \le (1+\psi) \times z(x^t) \tag{1}$$

Parameter  $\psi$  plays an important role in defining how many moves are evaluated. The higher the value of  $\psi$ , the less pruning is induced by Equation (1). Contrastingly, when  $\psi = 0$  only immediately improving neighbors are evaluated. Defining a good value for  $\psi$  is non-trivial, given that it is an instance-dependent parameter. Since a fixed value would not suit instances with different sizes and characteristics, we suggest to use an adaptive parameter. The principle consists in adjusting  $\psi$  to ensure a target range  $[\xi^-, \xi^+]$  for the fraction of filtered moves. After each 1,000 move evaluations, the fraction  $\xi$  of filtered moves is collected and whenever it falls outside of the desired range,  $\psi$  is updated. If this fraction is too large, then  $\psi$  is increased by a multiplicative factor  $\alpha$ . Conversely, if  $\xi$  is insufficient, then the parameter  $\psi$  is decreased:

$$\psi = \begin{cases} \psi \times \alpha & \text{if } \xi \leq \xi^{-}, \\ \psi / \alpha & \text{if } \xi \geq \xi^{+}, \\ \psi & \text{otherwise.} \end{cases}$$
(2)

**Global memory.** The B&S algorithm, used as a decoder, requires a computational effort which grows linearly with the route size and exponentially with parameter k. It is thus essential to restrain the use of this procedure to a strict minimum and avoid decoding twice the same route over the course of the search. To that end, we rely on a global memory to store the routes that have been decoded, avoiding recalculations (Lines 12–14). We use a hashtable for this task, since it allows  $\mathcal{O}(1)$  queries given the hash key associated with a route.

Two important aspects should be discussed. First, since the available memory space is finite, some strategy is necessary to limit the memory size in case of an excessive space consumption. To that end, we define an upper bound  $\mathcal{M}^{\max}$  on the number of routes stored in the memory and eliminate half of the entries, those used with less frequency, whenever this limit is attained.

The second aspect to be discussed concerns the effort spent querying the memory. It is well known that local searches for the CVRP evaluate millions of moves, and that constant-time move evaluations are essential for a good performance. Capacity checks (Line 5) and simple distance computations (Line 7) can be easily achieved in  $\mathcal{O}(1)$  using incremental move evaluations or concatenation techniques (Vidal et al. 2014a). Moreover, querying the memory for a given route supposes the availability of a hash index which characterizes the associated sequence of visits, but a direct approach that sweeps through the route to compute this index already takes  $\mathcal{O}(n)$ time. To avoid this bottleneck, we employ specific hash functions and calculation techniques based, again, on concatenations in  $\mathcal{O}(1)$ . These concepts are discussed in the following section.

#### **3.3** Constant-Time Evaluations

We use the concatenation strategy of Vidal et al. (2014a, 2015b) to perform efficient cost- and load-feasibility evaluations. This strategy exploits the fact that any route obtained from a classical move  $\phi(x^t)$  on an incumbent solution  $x^t$  corresponds to a recombination of a bounded number of (customer and depot) visit sequences of  $x^t$ . As such, the new routes can be expressed as a concatenation of sequences  $\sigma_1 \oplus \cdots \oplus \sigma_b$ . We also extend this approach to enable  $\mathcal{O}(1)$ computations of hash keys.

To efficiently evaluate the cost, load, and compute the hash keys, we perform a preliminary preprocessing on the  $\mathcal{O}(n^2)$  subsequences of consecutive visits which compose the solution  $x^t$ . Four quantities are calculated: the total demand  $Q(\sigma)$  of a sequence  $\sigma$ , its distance  $C(\sigma)$ , and its hash keys  $H^p(\sigma)$  and  $H^s(\sigma)$ . For a sequence  $\bar{\sigma} = [i]$  containing a single visit *i* with demand  $q_i$ ,  $Q(\bar{\sigma}) = q_i$ ,  $C(\bar{\sigma}) = 0$ ,  $H^p(\bar{\sigma}) = \rho \times i$  and  $H^s(\bar{\sigma}) = \rho^i$ , where  $\rho$  is a prime number. Moreover, Equations (3–5) extend these quantities, by induction, for any sequence of visits  $\sigma_1 \oplus \sigma_2$  expressed as the concatenation of two sequences  $\sigma_1$  and  $\sigma_2$ . In these equations,  $d_{ij}$ expresses the distance between visits *i* and *j*.

$$Q(\sigma^1 \oplus \sigma^2) = Q(\sigma^1) + Q(\sigma^2)$$
(3)

$$C(\sigma^{1} \oplus \sigma^{2}) = C(\sigma^{1}) + d_{\sigma^{1}(|\sigma^{1}|),\sigma^{2}(1)} + C(\sigma^{2})$$
(4)

$$H^p(\sigma^1 \oplus \sigma^2) = H^p(\sigma^1) + \rho^{|\sigma_1|} \times H^p(\sigma^2)$$
(5)

$$H^s(\sigma^1 \oplus \sigma^2) = H^s(\sigma^1) + H^s(\sigma^2).$$
(6)

As in Vidal et al. (2014a), Equations (3–6) are first employed iteratively, in lexicographic order, to obtain information concerning all sequences during the preprocessing phase. Afterwards, the same equations are used for move evaluations. Since any route obtained from a classical move corresponds to the concatenation of a bounded number of sequences, it is possible to obtain the associated load, distance, and hash keys by applying these equations a limited number of times. Then, the information on subsequences is updated every time an improving move is applied, a rare occurrence in comparison to the number of moves evaluated.

The two hash functions defined in Equations (5–6) are employed together as a means of reducing chances of two distinct sequences having identical hashes. The function  $H^p$  is a multiplicative hash which depends on the visit permutation (Knuth 1973). Note that, when implementing such a function, the values  $\rho^i$  must be precomputed and bounded (taking the rest of the integer division by a large number) to prevent overflow during multiplication. The second function  $H^s$  is an additive hash which only depends on the set of visited customers, and not on the visit sequence. These hash functions are easily recognized when reformulated as follows:

$$H^{p}(\sigma) = \sum_{i=1}^{|\sigma|} \rho^{i} \times \sigma_{i}$$
(7)

$$H^{s}(\sigma) = \sum_{i=1}^{|\sigma|} \rho^{\sigma_{i}}.$$
(8)

These functions fit well our purposes due to their inductive definition based on the concatenation operation. They are employed, along with the route distance and its number of visits, to verify a correct match in the memory in  $\mathcal{O}(1)$  without a complete route comparison in  $\mathcal{O}(n)$ . To minimize the risk of two routes having identical hashes, we duplicated these hash functions with different values for  $\rho$ , leading to four hash values overall. In the first case,  $\rho$  is set to the smallest prime number greater than the number of customers. In the second case,  $\rho$  is set to 31 (multiplier of Kernighan and Ritchie 1988). Despite this strategy, a tiny chance of false positives remains. However, no false positive was registered within our computational experiments considering multiple runs on 100 different instances.

#### 3.4 Reshaping the search space – Tunneling strategy

Until now, the purpose of the global memory has been focused on saving computational effort by avoiding duplicate calls to the B&S algorithm. Yet, as shown in the following, this structure can be exploited to a larger extent to promote the discovery of good solutions.

Consider two input routes  $\sigma_1$  and  $\sigma_2$  indexed in the order of their appearance in the local search, and representing the same set of customer visits. The route  $\sigma_1$  is first saved in the global memory along with its associated  $B^k$ -optimal route of cost  $z_1$ . Subsequently, the LS considers  $\sigma_2$  without finding a match in the memory, triggering a new execution of the B&S algorithm and leading to a cost  $z_2$ . if  $z_2 > z_1$ , then the algorithm has failed to recognize that a better TSP tour has been found in prior search for the same customers.

To improve the behavior of the algorithm in such situations, we introduce a guidance mechanism called *tunneling*. Guidance techniques are a set of strategies which analyze and exploit the search history to direct the search towards promising or unexplored regions of the search space (Crainic and Toulouse 2008). Our method works as follows: every route  $\sigma$  issued from a non-filtered LS move and absent from the memory is decoded by the B&S algorithm; yet, rather than directly returning the output of B&S, the algorithm finds and returns the best known permutation of the visits for this customer set, found over previous B&S executions. The goal of this strategy is to intensify the search around known high-quality tours without jeopardizing the discovery of better route configurations. It can be efficiently implemented with a refinement of the hashtable-based memory structure, by grouping the routes into different buckets according to their visit set, and using the additive hash function of Equation (6) for  $\mathcal{O}(1)$  queries. Figure 5 summarizes this process.

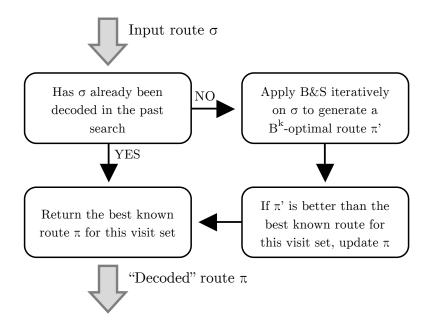


Figure 5: Tunneling strategy and solution decoding

This tunneling strategy has a significant impact on the search space. Initially, as the search starts, the algorithm explores the space  $S_k^{\text{B}}$ . Then, as the search progresses, the memory starts to be filled, and the algorithm re-introduces more and more frequently the best known routes in its solutions. In a hypothetical situation where all feasible routes have already been memorized (hypothetical due to the needed exponential memory size), the TSP–optimal routes would be systematically returned, and the algorithm behaves as if it was searching in  $S^{\text{A}}$ . With this limit case in mind, the tunneling strategy contributes to reshape the space  $S_k^{\text{B}}$  into  $S^{\text{A}}$  as the search progresses. Moreover, note that this strategy remains fully relevant for a classical neighborhood search, even without B&S decoder.

Consider the same example as depicted in Section 3.1 (Figures 2, 3 and 4). Suppose that the route [3, 2, 1] has been identified in the past search along with its associated B<sup>k</sup>-optimal tour [3, 1, 2] and that the tunneling strategy is employed. Figure 6 illustrates the resulting search space: all solutions that include '[1, 2, 3]' in their neighborhood now point towards solution '[3, 1, 2]' instead, which has identical customer-to-vehicle ASSIGNMENTS but a lower cost due to better SEQUENCING decisions. With only one route in memory, the resulting search space already becomes equivalent to  $S^A$ .

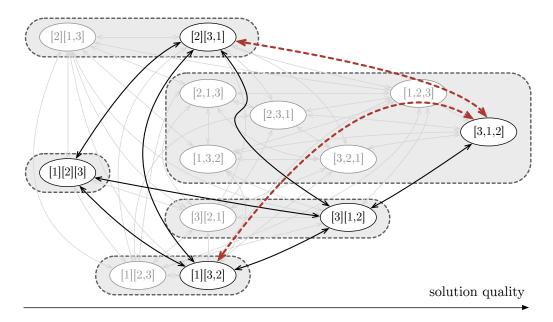


Figure 6: Search space  $S_1^B$  with the tunneling search strategy, after discovering the route [3, 1, 2]

#### 4 Computational experiments

We conducted extensive computational analyses to measure the benefits of a search in  $S^{A}$  and  $S_{k}^{B}$ , the impact of the tunneling strategy and move evaluation filters. For these tests, we considered the simple local search (LS) described in Section 3, as well as a more advanced metaheuristic, the UHGS of Vidal et al. (2012, 2014a), which was adapted by replacing its native local search by the proposed method. This extension of the method will be referred as UHGS-BS. Except this modification of the local search, all other parameters and procedures of UHGS-BS remain the same as in the original article, and the termination criterion is set to  $It_{MAX} = 20000$  consecutive iterations without improvement.

A single local search requires only a limited computational effort. Thus, the first analyses (Section 4.1) on the performance of the LS in  $S^A$  and  $S_k^B$  could be done for multiple values of the range parameter k. It was also possible to evaluate the impact of k without the interference of dynamic move filters and tunneling techniques. Since UHGS-BS performs a more extensive search with multiple local search runs, our analyses with this method (Section 4.2) are focused on a smaller set of values for the range parameter k, in the presence of dynamic move filters.

All algorithms were implemented in C++ and executed on a single thread of an Intel(R) Xeon(R) E5-2680v3 CPU. A RAM limit of 8GB was imposed for each run. To solve the TSP problems when considering the space  $S^A$ , we used the CONCORDE solver (Applegate et al. 2006). To conduct the experiments with the UHGS-BS, we used the code base made available at https://github.com/vidalthi/HGS-CARP, from Vidal (2017).

#### 4.1 Preliminary experiments with a simple local search

In a first experiment, we tested the local search of Section 3 on spaces  $S^{A}$  and  $S_{k}^{B}$  for  $k \in \{0, \ldots, 9\}$ , to observe the growth of its computational time as a function of the parameter k, and identify a range of values over which the approach remains practical. As an initial solution, we used the result of the *savings* algorithm of Clarke and Wright (1964). We set  $\psi = \infty$  in order to observe the results without the interference of move filters.

We considered the 100 recent benchmark instances of Uchoa et al. (2017), as these instances remain highly challenging for metaheuristics and cover a larger variety of instance size and characteristics: demand and customer distribution, depot location, and route length. For each instance, we ran the method 20 times with different random seeds. The results are summarized in Figure 7, in the form of boxplots. The leftmost graph represents the percentage gap in terms of solution quality, relative to that of the best known solution (BKS) collected from Uchoa et al. (2017): Gap =  $100 \times (z - z_{BKS})/z_{BKS}$ , where z is the solution value of the method and  $z_{BKS}$  is the BKS value. The rightmost graph represents the CPU time of the method, using a logarithmic scale.

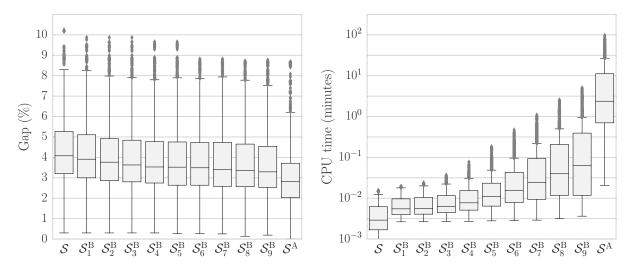


Figure 7: Solution quality and CPU time of the LS, depending on the search space

As illustrated by these experiments, the search in space  $S^A$  visibly leads to solutions of higher average quality, albeit in a CPU time largely greater than that of a classical local search in S. The solution quality of a search in the space  $S_k^{\rm B}$  consistently increases as k grows, along with the needed CPU time. When k = 0, the algorithm behaves as a classical local search in S. When k is large, the method becomes more similar to a search in  $S^{\rm A}$ . A difference of solution quality can still be noticed between  $S_9^{\rm B}$  and  $S^{\rm A}$ , due to some instances containing up to 25 deliveries per route.

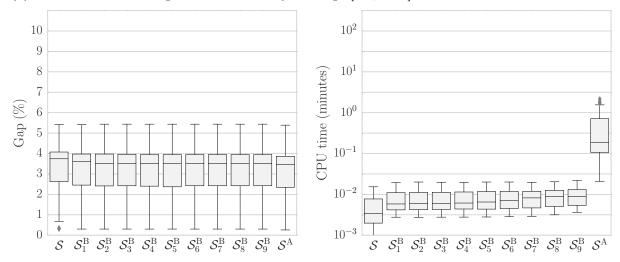
Each value of the range parameter k establishes a trade-off between computational effort and solution quality. The computational time of the local search does not exceed two seconds when exploring  $S_k^{\text{B}}$  with  $k \leq 2$ , but it culminates to 1000 seconds on the largest instances when exploring  $S^{\text{A}}$ . Clearly, the additional CPU time required by Concorde is not compatible with the repeated application of local searches within state-of-the-art metaheuristic algorithms, such that we should concentrate our efforts on the exploration of the space  $S_k^{\text{B}}$  with moderate values of k.

Moreover, a careful analysis of these results on subsets of instances with a different average number of customers per route gives additional insights. This analysis is reported in Figure 8, considering the 20 instances with smallest average route cardinality, in the range [3.0, 4.55], and the 20 instances with largest average route cardinality, in [16.47, 24.43].

As illustrated in Figure 8, the benefits of a search in  $S_k^B$  or  $S^A$  are small for instances with a small number of customer visits per route. In particular, all runs with  $k \ge 4$  lead to a similar solution quality and CPU time. This is due to the fact that B&S does an exact TSP optimization when k is greater or equal to the route cardinality. In contrast, the benefits in terms of solution quality are larger on instances with a high number of customer visits per vehicle. We observe a significant improvement of the solutions when k varies from 0 to 4, from an average gap of 6.15% down to 5.25%. Subsequently, as k increases beyond 4, the rate of improvement is smaller. Increasing k up to the maximum route size would still be beneficial, but impracticable in terms of CPU time.

# 4.2 Experiments with UHGS-BS – range parameter, move filters and tunneling

As viewed in the previous section, a local search in the space  $S_k^{\text{B}}$  can lead to solutions of better quality than a search in S, at the expense of a higher computational effort. Still, even if solution improvements were observed for simple local searches, it is an open question whether



(a) Instances with average route cardinality in range [3.0, 4.55]:

(b) Instances with average route cardinality in range [16.47, 24.43]:

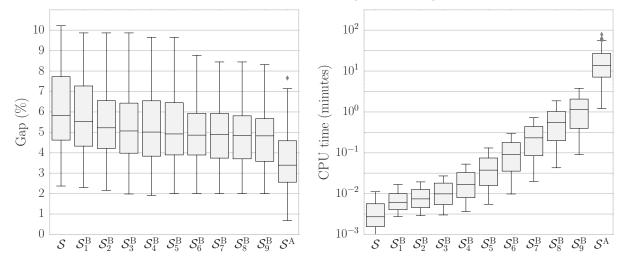


Figure 8: Results (solution quality and runtime) of local search on different search spaces for instances with different route cardinalities

the inclusion of these extended search procedures into state-of-the-art metaheuristics translates back into significant quality improvements.

This section now analyses the performance of the UHGS-BS metaheuristic, considering  $k \in \{1, ..., 5\}$  in combination with dynamic move filters. The move filters are designed to eliminate a large fraction of complete move evaluations, such that a larger computational effort can be spent in the evaluation of each remaining move without significantly impacting the overall CPU time of the method.

After preliminary experiments, we observed that setting k = 2 and  $[\xi^-, \xi^+] = [90\%, 95\%]$ establishes a good compromise between solution quality and computational effort. This configuration, without tunneling strategy, was used as baseline for the experiments of this section. We then modified each parameter and design choice, in turn, to investigate its impact. This experimentation was restricted to a subset of 40 instances with a number of customer visits  $n \in \{195, 411\}$ , as these instances require limited CPU time and remain challenging for state-ofthe-art metaheuristics. For each instance, ten runs have been conducted with different seeds.

Impact of the range parameter. Figure 9 compares the performance, in terms of average percentage gap and CPU time, of the classical UHGS with that of its extended version searching in  $S_k^{\text{B}}$ , for  $k \in \{1, ..., 5\}$ . As in previous figures, the results are presented in the form of boxplots.

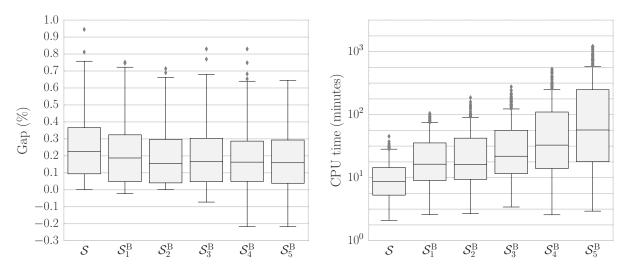


Figure 9: Results (solution quality and runtime) of UHGS-BS for different cache strategies and k values

As expected, the gaps obtained with the variants of UHGS-BS are much smaller than those of simple local searches, due to the better exploration capabilities of the method. Average gaps range from 0.25% when exploring the classical search space S, to 0.18% when exploring  $S_5^B$ . As highlighted by pairwise Wilcoxon tests, statistically significant differences exist between the results of S,  $S_1^B$  and  $S_2^B$  (p-values < 0.05). A *decreasing returns* effect can also be observed; the difference of quality between the solutions obtained by S and  $S_1^B$  is larger than between  $S_1^B$  by  $S_2^B$ , which is turn is larger than between  $S_2^B$  by  $S_3^B$ , and so on. The configuration  $S_3^B$ , in particular, achieves a good trade-off between quality and search effort. As demonstrated by the outliers with negative gap in the figure, this configuration has led to new best known solutions for surprisingly small instances with 256 and 294 customers, on which hundreds of test runs had been conducted in past. This is an indication that the search in  $S_k^{\rm B}$  has the potential to lead to structurally different solutions, which were not attained with more classical searches. The main challenge therefore is to harness this ability without sacrificing too much computational effort.

Impact of the dynamic move filter. Figure 10 investigates the impact of different target intervals  $[\xi^-, \xi^+]$  (desired quantity of filtered moves – Section 3.2) for the dynamic move filters. The range parameter remains fixed to k = 2. It also indicates the results obtained when filtering *all* non-improving moves ( $\psi = 0$ ), which is equivalent to using B&S only as a post-optimization procedure, after the discovery of each improving move.

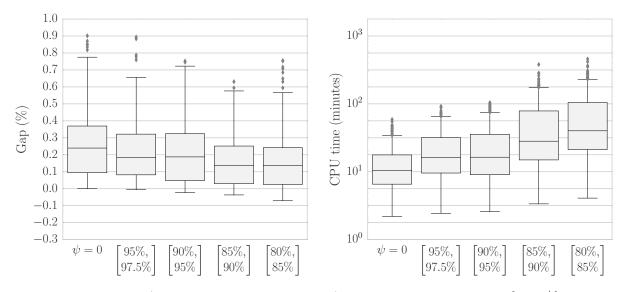


Figure 10: Results (solution quality and runtime) of UHGS-BS for different  $[\xi^-, \xi^+]$  values

These experiments demonstrate that move filters have a large incidence on the solution quality. These filters, are however, essential to maintain a low computational effort. In particular, filtering all non-improving moves prior to the evaluation of B&S ( $\psi = 0$ ) leads to an average gap of 0.26%, compared to 0.21% when setting [ $\xi^-, \xi^+$ ] = [90%, 95%] as a target for the dynamic move filter and evaluating the non-filtered moves in combination with B&S. This validates an important hypothesis explored in this article: many moves that are usually discarded in regular local search methods and metaheuristics can lead to improved solutions when applied in combination with a route optimization procedure. Naturally, this capability goes along with an increased CPU time. Nonetheless, by an adequate calibration of the move filters, the total CPU time dedicated to B&S can be restricted enough to not intervene as a bottleneck. This is visible by the results of configuration  $[\xi^-, \xi^+] = [90\%, 95\%]$ , which on average used no more than twice the time of  $\psi = 0$ . For the remainder of these analyses, we selected this configuration, which establishes a good balance between the exploitation of the capabilities of B&S and the computational effort.

Impact of the tunneling strategy. Finally, Table 1 compares the performance of UHGS-BS without and with the tunneling strategy. The range parameter has been set to k = 2, and  $[\xi^-, \xi^+] = [90\%, 95\%]$ . The leftmost group of columns reports the instance name, number of customers n average number of visits per route in the BKS for each instance. Then, the next columns present, for each approach, the average solution value over ten runs, best solution value, average CPU time, percentage of routes which have been successfully queried from the global memory without a re-evaluation, number of executions of the B&S optimization procedure, total number of iterations.

The tunneling strategy leads to an average Gap(%) of 0.15%, compared to 0.17% without tunneling. Although this is only a difference of 0.02%, reducing the gap indeed becomes harder as the solution quality approaches known BKS and optimal solutions. This improvement in solution quality also comes with a reduction of the overall CPU time, as the tunneling stimulates a faster convergence towards local minima and allows a better management of the global memory, by storing at most one route per customer set. As a consequence, the chances of successful queries in the memory is sensibly higher (81.5% compared to 80.2% on average), thereby reducing on average the number of B&S executions as well as the total number of iterations. Based on these observations, tunneling is beneficial without any other visible counterpart. We will use this mechanism for the final tests on the complete set of benchmark instances, in the next section.

		Without tunneling strategy							With tunneling strategy						
# In	Instance	Time	Avg.	Best	Cache	B&S	Iters	Time	Avg.	Best	Cache	B&S	Iters		
21	X-n195-k51	3.8	44289.5	44225	60.6%	1.4E + 08	34577	5.2	44272.6	44225	60.2%	1.8E + 08	41713		
22	X-n200-k36	5.3	58618.5	58578	97.8%	1.1E+07	43664	6.2	58625.7	58578	97.8%	1.0E + 07	41788		
23	X-n204-k19	5.8	19569.0			2.7E + 07		6.6	19568.5			2.2E + 07			
24	X-n209-k16	15.5	30673.1	30656	77.6%	1.1E + 08	35319	17.8	30676.8	30656	81.0%	9.1E + 07	36174		
25	X-n214-k11	34.8	10873.2				48054	32.3	10872.0			1.5E + 08			
26	X-n219-k73	12.9	117602.7	117595	3.7%	5.0E + 08	30949	11.0	117603.8	117595	3.6%	5.0E + 08	30773		
27	X-n223-k34	6.2	40490.3	40437	95.4%	$2.3E{+}07$	38698	7.7	40489.0	40437	95.7%	$2.1E{+}07$	39268		
28	X-n228-k23	14.5	25784.1	25743	87.9%	8.5E + 07	48303	14.6	25779.5	25743	88.6%	$6.9E{+}07$	42435		
29	X-n233-k16	10.9	19305.3	19230	87.1%	4.7E + 07	31274	9.5	19309.0	19230	90.4%	$3.2E{+}07$	29652		
30	X-n237-k14	16.6	27053.8	27050	75.9%	9.7E + 07	26927	17.5	27047.2	27042	81.1%	$8.1E{+}07$	30294		
31	X-n242-k48	8.7	82922.0	82792	94.3%	$4.4\mathrm{E}{+07}$	49734	12.9	82919.6	82792	93.6%	$6.6E{+}07$	62591		
32	X-n247-k47	14.6	37380.7	37278	49.2%	$6.1\mathrm{E}{+}08$	63084	13.7	37393.1	37281	49.1%	$5.1\mathrm{E}{+08}$	52872		
33	X-n251-k28	12.7	38767.4	38699	90.8%	$6.4\mathrm{E}{+07}$	48107	11.4	38793.5	38699	91.2%	$4.5\mathrm{E}{+07}$	35265		
34	X-n256-k16	8.8	18880.0	18880	85.9%	$4.3\mathrm{E}{+}07$	22991	9.4	18875.9	18839	89.6%	$3.3E{+}07$	24930		
35	X-n261-k13	43.0	26628.7	26579	71.9%	$2.3E{+}08$	46952	38.9	26620.5	26586	75.1%	$1.7\mathrm{E}{+08}$	39770		
36	X-n266-k58	14.3	75703.6	75558	98.9%	1.5E+07	69013	17.8	75737.9	75646	98.9%	$1.5E{+}07$	72435		
37	X-n270-k35	6.6	35310.5	35303	96.8%	1.5E+07	34796	8.5	35318.5			$1.4E{+}07$			
38	X-n275-k28	11.7	21256.9	21245	89.0%	$5.9\mathrm{E}{+}07$	36470	12.8	21255.0	21245	91.0%	$4.4\mathrm{E}{+07}$	34488		
39	X-n280-k17	69.1	33614.0	33593	66.7%	$4.1\mathrm{E}{+}08$	53528	86.3	33600.8	33584	70.1%	$4.3E{+}08$	63405		
40	X-n284-k15	82.2	20306.0	20255	70.0%	$4.3\mathrm{E}{+}08$	73605	67.4	20283.3	20238	73.9%	$3.0\mathrm{E}{+}08$	61772		
41	X-n289-k60	18.3	95501.4	95395	69.6%	$4.5\mathrm{E}{+}08$	75465	20.7	95475.6	95245	69.5%	$4.4\mathrm{E}{+08}$	72940		
42	X-n294-k50	9.3	47272.9	47240	96.8%	$2.6\mathrm{E}{+}07$	47162	11.6	47289.7			$3.3E{+}07$			
43	X-n298-k31	7.1	34282.8	34231	94.6%	$2.3E{+}07$	27625	8.1	34280.8	34231	95.2%	$2.0\mathrm{E}{+}07$	26203		
44	X-n303-k21	22.3	21839.1	21744	86.7%	$1.0\mathrm{E}{+}08$	43974	21.1	21833.3	21744	88.9%	7.9E + 07	39415		
45	X-n308-k13	73.6	25893.2	25864	68.5%	$3.3E{+}08$	48194	63.6	25911.8	25866	71.8%	2.6E + 08	42804		
	X-n313-k71	15.8	94270.5			4.7E + 08		16.8	94289.7			$4.9E{+}08$			
47	X-n317-k53	29.7	78389.3	78372	97.5%	$3.3E{+}07$	60402	31.6	78405.0	78380	97.7%	3.2E + 07	65092		
48	X-n322-k28	10.9	29918.8			3.7E + 07		17.4	29894.6			$4.3E{+}07$			
	X-n327-k20	31.2	27618.2			1.5E + 08			27591.7			1.5E+08			
	X-n331-k15	71.6	31138.6			3.7E + 08			31128.3			3.0E + 08			
51	X-n336-k84		139522.2						139572.7			1.4E+09			
-	X-n344-k43	11.7	42161.9			2.3E + 07			42136.7			3.0E + 07			
	X-n351-k40	26.1	26010.1			7.9E+07	72726		25991.2			8.3E + 07			
	X-n359-k29	65.3	51676.6			3.1E+08		56.1	51684.5			2.4E + 08			
	X-n367-k17	92.0	22870.1			4.0E + 08		66.8	22894.6			2.8E + 08			
	X-n376-k94		147736.8			1.6E + 07						1.4E + 07			
	X-n384-k52	26.0	66254.7			4.2E+07			66184.1			3.8E+07			
	X-n393-k38	22.7	38361.0			7.2E+07			38305.5			6.5E + 07			
59	X-n401-k29	79.6	66357.8				86787		66347.6			2.7E+08			
60	X-n411-k19	110.9	19753.4	19725	72.8%	4.9E + 08	65729	74.8	19748.3	19719	77.9%	2.9E + 08	51034		
A	verage values:	30.4	0.17%	0.02%	80.2%	$2.1E{+}08$	51058	29.3	0.15%	0.01%	81.5%	1.8E+08	49912		

Table 1: Impact of the tunneling strategy for 40 medium-size instances

#### 4.3 Comparison with recent state-of-the-art algorithms

Finally, this section reports detailed results of UHGS-BS, using the baseline configuration and the tunneling strategy, on the complete set of 100 instances proposed by Uchoa et al. (2017). The results of UHGS-BS are compared to that of the current state-of-the-art algorithms: the Hybrid Iterated Local Search (HILS) proposed by Subramanian et al. (2013), and the original UHGS of Vidal et al. (2012, 2014a), which were executed 50 times for each instance. To keep the total computational effort within reasonable limits, UHGS-BS was executed 10 times for each instance. The maximum number of consecutive iterations without improvements was set to  $It_{MAX} = 50000$  to evaluate UHGS-BS in the same conditions as UHGS on this set of instances (Uchoa et al. 2017). A hard runtime limit of 24 hours was imposed for each run.

Tables 2 and 3 report the results obtained with UHGS-BS, in comparison with UHGS and HILS. The columns present the average CPU time in minutes, the average solution value and the best solution value for all approaches. The best results are highlighted in boldface in the table, with  $\circledast$  indicating an improvement over the best known solution from http://vrp.atd-lab.inf.puc-rio.br/, and the average gap to the best solution produced by the considered methods (including those generated during this research) is presented for each algorithm in each table's final row.

These tables highlight how the local search applied on  $S_2^{\text{B}}$  resulted in several improvements over the best solutions obtained by the state-of-the-art methods considered, with an average gap of 0.10% and 0.24% on the medium and large instances, respectively, in comparison with 0.14% and 0.30% for a classical search in S. This improvement in solution quality comes at the price of an overall twofold increase of CPU time.

Another notable observation of these experiments is that the search in  $S_2^B$  finds solutions which are structurally different. Indeed, we obtained some new best known solutions for unexpectedly small instances, with 256, 294, 322 and 327 customers (marked with a  $\circledast$ ). This is not a coincidence, given that the BKS listed at http://vrp.atd-lab.inf.puc-rio.br/ already originate from various previous articles and methods, over a large cumulated amount of test runs and parameter settings. For the particular case of the instance X-n256-k16, one interesting characteristic was observed: only 16 vehicles are used, with a total capacity usage of 99.6%.

			ILS			UHGS		UHGS-BS			
#	Instance	Time	Average	Best	Time	Average	Best	Time	Average	Best	
1	X-n101-k25	0.1	27591.0	27591	1.4	27591.0	27591	2.4	27591.0	27591	
2	X-n106-k14	2.0	26375.9	26362	4.0	26381.8	26378	17.6	26374.3	26362	
3	X-n110-k13	0.2	14971.0	14971	1.6	14971.0	14971	3.9	14971.0	14971	
	X-n115-k10	0.2	12747.0	12747	1.8	12747.0	12747		12747.0	12747	
5	X-n120-k6	1.7	13337.6	13332	2.3	13332.0	13332	38.3	13332.0	13332	
6	X-n125-k30	1.4	55673.8	55539	2.7	55542.1	55539	6.1		55539	
7	X-n129-k18	1.9	28998.0	28948	2.7	28948.5	28940		28940.0	28940	
8	X-n134-k13	2.1	10947.4	10916	3.3	10934.9	10916		10916.0	10916	
9	X-n139-k10	1.6	13603.1	13590	2.3	13590.0	13590	8.9	13590.0	13590	
	X-n143-k7	1.6	15745.2	15726	3.1	15700.2	15700		15700.0	15700	
	X-n148-k46	0.8	43452.1	43448	3.2	43448.0	43448	5.1		43448	
	X-n153-k22	0.5	21400.0	21340	5.5	21226.3	21220		21225.6	21225	
	X-n157-k13	0.8	16876.0	16876	3.2	16876.0	16876		16876.0	16876	
	X-n162-k11	0.5	14160.1	14138	3.3	14141.3	14138		14138.0	14138	
	X-n167-k10	0.9	20608.7	20562	3.7	20563.2	20557		20557.0	20557	
	X-n172-k51	0.6	45616.1	45607	3.8	45607.0	45607	5.7		45607	
	X-n176-k26	1.1	48249.8	48140	7.6	47957.2	47812	16.2		47812	
18	X-n181-k23	1.6	25571.5	25569	6.3	25591.1	25569	13.9	25569.4	25569	
19	X-n186-k15	1.7	24186.0	24145	5.9	24147.2	24145	20.2	24145.0	24145	
20	X-n190-k8	2.1	17143.1	17085	12.1	16987.9	16980	161.9	16985.3	16980	
21	X-n195-k51	0.9	44234.3	44225	6.1	44244.1	44225	9.3	44283.8	44225	
22	X-n200-k36	7.5	58697.2	58626	8.0	58626.4	58578	12.0	58615.1	58578	
23	X-n204-k19	1.1	19625.2	19570	5.4	19571.5	19565	15.7	19567.0	19565	
24	X-n209-k16	3.8	30765.4	30667	8.6	30680.4	30656	35.7	30671.3	30656	
25	X-n214-k11	2.3	11126.9	10985	10.2	10877.4	10856	52.3	10872.1	10856	
26	X-n219-k73	0.9	117595.0	117595	7.7	117604.9	117595	18.2	117600.5	117595	
27	X-n223-k34	8.5	40533.5	40471	8.3	40499.0	40437	18.6	40478.4	40437	
28	X-n228-k23	2.4	25795.8	25743	9.8	25779.3	25742	29.0	25768.0	25743	
29	X-n233-k16	3.0	19336.7	19266	6.8	19288.4	19230	34.0	19276.5	19230	
30	X-n237-k14	3.5	27078.8	27042	8.9	27067.3	27042	32.2	27048.8	27042	
31	X-n242-k48	17.8	82874.2	82774	12.4	82948.7	82804	18.1	82920.9	82751	
32	X-n247-k47	2.1	37507.2	37289	20.4	37284.4	37274	27.7	37388.9	37274	
33	X-n251-k28	10.8	38840.0	38727	11.7	38796.4	38699	20.2	38778.7	38684	
34	X-n256-k16	2.0	18883.9	18880	6.5	18880.0	18880	23.0	18867.7	18839	*
35	X-n261-k13	6.7	26869.0	26706	12.7	26629.6	26558	48.6	26618.1	26558	
36	X-n266-k58	10.0	75563.3	75478	21.4	75759.3	75517	29.9	75710.7	75478	
37	X-n270-k35	9.1	35363.4	35324	11.3	35367.2	35303	18.9	35314.6	35303	
38	X-n275-k28	3.6	21256.0	21245	12.0	21280.6	21245	22.7	21255.0	21245	
39	X-n280-k17	9.6	33769.4	33624	19.1	33605.8	33505	136.2	33587.9	33503	
40	X-n284-k15	8.6	20448.5	20295	19.9	20286.4	20227	97.7	20282.1	20228	
	X-n289-k60	16.1	95450.6	95315	21.3	95469.5	95244		95447.2	95211	
	X-n294-k50	12.4	47254.7	47190	14.7	47259.0	47171	27.0	47272.7	47161	*
	X-n294-k00 X-n298-k31	6.9	34356.0	34239	10.9	34292.1	34231		34276.3	34231	0
	X-n303-k21	14.2	21895.8	21812	17.3	21850.9	21748		21811.2	21744	
	X-n308-k13	9.5	26101.1	25901	15.3		25859	112.8	25897.3	25861	
	X-n313-k71	17.5	94297.3	94192		94265.2	94093	30.6	94280.4	<b>94045</b>	
	X-n317-k53	8.6	78356.0	<b>78355</b>	22.4 22.4	78387.8	<b>78355</b>	50.0 50.3	78385.3	78355	
48	X-n322-k28	14.7	29991.3	29877	15.2	29956.1	29870	27.7		<b>29834</b>	æ
	X-n327-k20	14.7 19.1	23331.3 27812.4	23811 27599	18.2	27628.2	23870 27564	68.7		23034 27532	
	X-n321-k25	15.1 15.7	31235.5	31105	24.4	31159.6	<b>31103</b>		31126.7	31103	9
	Average gap:		0.37%	0.13%		0.14%	0.02%		0.10%	0.00%	

Table 2: Results for the instances with up to 331 customers from Uchoa et al. (2017)

			ILS			UHGS		UHGS-BS				
#	Instance	Time	Average	Best	Time	Average	Best	Time	Average	Best		
51	X-n336-k84	21.4	139461.0	139197	38.0	139534.9	139210	66.0	139460.1	139303		
52	X-n344-k43	22.6	42284.0	42146	21.7	42208.8	42099	39.7	42156.1	42056	*	
53	X-n351-k40	25.2	26150.3	26021	33.7	26014.0	25946	51.5	25981.8	25938		
54	X-n359-k29	48.9	52076.5	51706	34.9	51721.7	51509	112.0	51640.7	51555		
55	X-n367-k17	13.1	23003.2	22902	22.0	22838.4	22814	117.3	22876.2	22814		
	X-n376-k94	7.1	147713.0		28.3	147750.2	147717	70.3	147740.5	147714		
	X-n384-k52	34.5	66372.5	66116	40.2	66270.2	66081	56.8	66170.3	65997		
	X-n393-k38	20.8	38457.4	38298	28.7	38374.9	38269	49.3	38309.3	38260	*	
	X-n401-k29	60.4	66715.1	66453	49.5	66365.4	66243	110.2	66359.0	66212		
	X-n411-k19	23.8	19954.9	19792	34.7	19743.8	19718	126.0	19736.7	19721		
	X-n420-k130	22.2	107838.0		53.2	107924.1		87.7	107913.7			
	X-n429-k61	38.2	65746.6	65563	41.5	65648.5	65501	65.6	65661.6	65470		
	X-n439-k37	39.6	36441.6	36395	34.6	36451.1	36395	57.1	36410.1	36395		
	X-n449-k29	59.9	56204.9	55761	64.9	55553.1	55378	132.6	55432.7	55330		
	X-n459-k26	60.6	24462.4	24209	42.8	24272.6	24181	92.9	24226.0	24145	*	
66	X-n469-k138	36.3	222182.0	221909	86.7	222617.1	222070	142.3	222427.5	222235		
67	X-n480-k70	50.4	89871.2	89694	67.0	89760.1	89535	73.1	89744.7	89513		
68	X-n491-k59	52.2	67226.7	66965	71.9	66898.0	66633	81.9	66794.1	66607		
69	X-n502-k39	80.8	69346.8	69284	63.6	69328.8	69253	177.7	69277.1	69247		
70	X-n513-k21	35.0	24434.0	24332	33.1	24296.6	24201	99.4	24256.2	24201		
71	X-n524-k137	27.3	155005.0	154709	80.7	154979.5	154774	207.3	155038.1	154787		
72	X-n536-k96	62.1	95700.7	95524	107.5	95330.6	95122	144.5	95335.4	95112		
73	X-n548-k50	64.0	86874.1	86710	84.2	86998.5	86822	136.6	86881.0	86778		
74	X-n561-k42	68.9	43131.3	42952	60.6	42866.4	42756	77.2	42860.0	42733		
75	X-n573-k30	112.0	51173.0	51092	188.2	50915.1	50780	782.4	50876.9	50801		
76	X-n586-k159	78.5	190919.0	190612	175.3	190838.0	190543	234.3	190752.4	190442		
77	X-n599-k92	73.0	109384.0	109056	125.9	109064.2	108813	166.9	108993.3	108576		
78	X-n613-k62	74.8	60444.2	60229	117.3	59960.0	59778	103.6	59859.7	59654		
79	X-n627-k43	162.7	62905.6	62783	239.7	62524.1	62366	543.1	62442.9	62254		
80	X-n641-k35	140.4	64606.1	64462	158.8	64192.0	63839	304.4	64105.6	63859		
81	X-n655-k131	47.2	106782.0	106780	150.5	106899.1	106829	253.2	106855.6	106804		
82	X-n670-k126	61.2	147676.0	147045	264.1	147222.7	146705	267.7	147663.9	147163		
83	X-n685-k75	73.9	68988.2	68646	156.7	68654.1	68425	177.0	68596.0	68496		
84	X-n701-k44	210.1	83042.2	82888	253.2	82487.4	82293	368.0	82409.2	82174		
85	X-n716-k35	225.8	44171.6	44021	264.3	43641.4	43525	437.2	43599.9	<b>43498</b>		
86	X-n733-k159	111.6	137045.0	136832	244.5	136587.6		334.2	136607.4	136424		
87	X-n749-k98	127.2	78275.9	77952	313.9	77864.9	77715	308.3	77862.8	77605		
	X-n766-k71	242.1	115738.0	115443	383.0	115147.9		330.5	115115.9	114812		
	X-n783-k48	235.5	73722.9	73447	269.7	73009.6	72781	351.2	72892.4	72738		
90	X-n801-k40	432.6	74005.7	73830	289.2	73731.0	73587	424.0	73651.6	73466		
	X-n819-k171	148.9	159425.0	159164	374.3	158899.3	158611	675.6	158849.0			
	X-n837-k142	173.2	195027.0	194804		194476.5		634.9	194504.0	194356		
	X-n856-k95	153.7	89277.6	89060	288.4	89238.7	89118	314.6	89220.0	89020		
	X-n876-k59	409.3	100417.0	100177	495.4	99884.1	99715	543.1	99780.3	99610		
	X-n895-k37	410.2	54958.5	54713	321.9	54439.8	54172	500.2	54407.4	54254		
	X-n916-k207	226.1	330948.0	330639	560.8	330198.3		1082.5	330153.2	329866		
	X-n936-k151	202.5	134530.0	133592	531.5	<b>133512.9</b>		1022.2	133729.3	133376		
	X-n957-k87	311.2	85936.6	85697	432.9	85822.6	85672	307.9	85681.5	85555		
	X-n979-k58	687.2	120253.0	119994		<b>119502.1</b>	119194	928.4	119527.7			
	X-n1001-k43	792.8	73985.4	73776	549.0	72956.0	72742	952.8	<b>72903.3</b>	72629		
	Average gap:		0.74%	0.42%		0.30%	0.06%		0.24%	0.03%		
	monage gap.		0.1470	0.4270		0.5070	0.0070		0.24/0	0.0070		

Table 3: Results for the instances with more than 331 customers from Uchoa et al. (2017)

# 5 Conclusions and future work

In this article, we investigated decision-set decompositions for the classic CVRP. Our experiments show that decomposing the problem into ASSIGNMENT and SEQUENCING decisions, and conducting local search in the ASSIGNMENT space ( $S^A$ ) generates consistently better results than heuristically searching in the complete search space S. When doing so, each solution is systematically decoded by finding optimal routes (SEQUENCING decisions) with the CONCORDE TSP solver. However, the extra CPU dedicated to solution decoding is prohibitively high to employ this technique within state-of-the-art metaheuristics. To circumvent this issue, the B&S neighborhood was employed to define an intermediate search space ( $S^B_k$ ) which can be more efficiently searched while retaining a high solution quality.

Different techniques were proposed and evaluated for efficiently searching in space  $S_k^{\text{B}}$ : neighborhood reduction, dynamic move filters, concatenation techniques and efficient memory structures. Moreover, tunneling techniques were employed to reshape  $S_k^{\text{B}}$  into a search space more similar to  $S^{\text{A}}$  as the search progresses. The combination of these techniques within the UHGS solver resulted in an significant improvement of solution accuracy. Multiple instances from the literature had their best known solution improved, and new state-of-the-art results were obtained for the CVRP.

This improvement of search space, however, still results in some extra computational effort. Therefore, many research perspectives are open about how to fully exploit a larger search space such as  $S_k^{\rm B}$  without any time compromise. One possibility could be to employ the search in  $S_k^{\rm B}$  only in exceptional circumstances, for a selected subset of promising solutions (e.g., each new best incumbent solutions during the search). Other open research possibilities relate to the search space  $S^{\rm A}$ . Indeed, even with efficient memory structures and neighborhood reduction techniques, using Concorde for each solution evaluation remains impracticable. This effort could be mitigated if good and fast lower bounds were proposed for the cost of the routes, therefore permitting to filter a large proportion of moves as in Vidal (2017). CONCORDE is also not optimized to handle millions of small cardinality routes issued from a local search, such that a dedicated TSP solution procedure exploiting information from the current incumbent solution represents another promising research line. Finally, the proposed approach can be naturally evaluated for other variants of the CVRP, in the presence of different types of attributes that have an impact on the ASSIGNMENT and SEQUENCING decision classes. These are all promising perspectives for future research at the crossroads of dynamic programming, integer programming, and metaheuristics.

### Acknowledgements

This research has been funded by the Belgian Science Policy Office (BELSPO) in the Interuniversity Attraction Pole COMEX (http://comex.ulb.ac.be), the National Council for Scientific and Technological Development (CNPQ – grant number 308498/2015-1) and FAPERJ in Brazil (grant number E-26/203.310/2016). The computational resources and services used in this work were provided by the VSC (Flemish Supercomputer Center), funded by the Hercules Foundation and the Flemish Government – department EWI. This support is gratefully acknowledged. In addition, we would like to thank Luke Connolly for providing editorial consultation.

# References

- Ahuja, R., Ergun, Ö., Orlin, J., and Punnen, A. (2002). A survey of very large-scale neighborhood search techniques. Discrete Applied Mathematics, 123(1-3):75–102.
- Applegate, D., Bixby, R., Chvatal, V., and Cook, W. (2006). CONCORDE TSP Solver. http://www. math.uwaterloo.ca/tsp/concorde.html. Accessed: 2017-10-17.
- Balas, E. and Simonetti, N. (2001). Linear time dynamic-programming algorithms for new classes of restricted TSPs: A computational study. *INFORMS Journal on Computing*, 13(1):56–75.
- Balinski, M. and Quandt, R. (1964). On an integer program for a delivery problem. Operations Research, 12(2):300–304.
- Beasley, J. (1983). Route first-cluster second methods for vehicle routing. Omega, 11(4):403–408.
- Bodin, L. and Berman, L. (1979). Routing and scheduling of school buses by computer. Transportation Science, 13(2):113.
- Bompadre, A. (2012). Exponential lower bounds on the complexity of a class of dynamic programs for combinatorial optimization problems. *Algorithmica*, 62:659–700.
- Clarke, G. and Wright, J. W. (1964). Scheduling of vehicles from a central depot to a number of delivery points. Operations Research, 12(4):568–581.
- Crainic, T. and Toulouse, M. (2008). Explicit and emergent cooperation schemes for search algorithms. In Maniezzo, V., Battiti, R., and Watson, J.-P., editors, *Learning and Intelligent Optimization*, volume 5315 of *LNCS*, pages 95–109. Springer-Verlag, Berlin, Heidelberg.

- Deineko, V. and Woeginger, G. (2000). A study of exponential neighborhoods for the travelling salesman problem and for the quadratic assignment problem. *Mathematical Programming*, 87(3):519–542.
- Fisher, M. and Jaikumar, R. (1981). A generalized assignment heuristic for vehicle routing. Networks, 11(2):109–124.
- Foster, B. and Ryan, D. (1976). An integer programming approach to the vehicle scheduling problem. Operational Research Quarterly, 27(2):367–384.
- Gendreau, M. and Potvin, J.-Y. (2010). Handbook of Metaheuristics, volume 146.
- Geoffrion, A. (1970). Elements of large-scale mathematical programming: Part I: Concepts. Management Science, 16(11):652–675.
- Goel, A. and Vidal, T. (2014). Hours of service regulations in road freight transport: an optimization-based international assessment. *Transportation Science*, 48(3):391–412.
- Gschwind, T. and Drexl, M. (2016). Adaptive large neighborhood search with a constant-time feasibility test for the dial-a-ride problem. Working Papers 1624, Gutenberg School of Management and Economics, Johannes Gutenberg-Universität Mainz.
- Gutin, G. and Yeo, A. (2003). Upper bounds on ATSP neighborhood size. *Discrete Applied Mathematics*, 129(2-3):533–538.
- Hintsch, T. and Irnich, S. (2017). Large multiple neighborhood search for the clustered vehicle-routing problem.
- Irnich, S. (2008). Solution of real-world postman problems. European Journal of Operational Research, 190(1):52–67.
- Irnich, S. (2013). Efficient local search for the CARP with combined exponential and classical neighborhood. In VEROLOG, Southampton, U.K.
- Johnson, D. and McGeoch, L. (1997). The traveling salesman problem: A case study in local optimization. In Aarts, E. and Lenstra, J., editors, *Local search in Combinatorial Optimization*, pages 215–310. University Press, Princeton, NJ.
- Kernighan, B. and Ritchie, D. (1988). The C programming language, volume 78. Prentice-Hall, Inc., 2 edition.
- Knuth, D. (1973). The art of computer programming, Vol. 3: Sorting and Searching. Addison-Wesley.
- Laporte, G., Ropke, S., and Vidal, T. (2014). Heuristics for the vehicle routing problem. In Toth, P. and Vigo, D., editors, Vehicle Routing: Problems, Methods, and Applications, chapter 4, pages 87–116. Society for Industrial and Applied Mathematics.
- Muter, I., Birbil, S., and Sahin, G. (2010). Combination of metaheuristic and exact algorithms for solving set covering-type optimization problems. *INFORMS Journal on Computing*, 22(4):603–619.

- Pollaris, H., Braekers, K., Caris, A., Janssens, G. K., and Limbourg, S. (2015). Vehicle routing problems with loading constraints: state-of-the-art and future directions. OR Spectrum, 37(2):297–330.
- Renaud, J., Boctor, F., and Laporte, G. (1996). An improved petal heuristic for the vehicle routeing problem. Journal of the Operational Research Society, 47(2):329–336.
- Subramanian, A., Uchoa, E., and Ochi, L. S. (2013). A hybrid algorithm for a class of vehicle routing problems. *Computers & Operations Research*, 40(10):2519–2531.
- Toth, P. and Vigo, D. (2003). The granular tabu search and its application to the vehicle-routing problem. INFORMS Journal on Computing, 15(4):333–346.
- Toth, P. and Vigo, D., editors (2014). Vehicle Routing: Problems, Methods, and Applications. Society for Industrial and Applied Mathematics, Philadelphia, PA, 2nd edition.
- Uchoa, E., Pecin, D., Pessoa, A., Poggi, M., Subramanian, A., and Vidal, T. (2017). New benchmark instances for the capacitated vehicle routing problem. *European Journal of Operational Research*, 257(3):845–858.
- Vidal, T. (2017). Node, edge, arc routing and turn penalties : Multiple problems One neighborhood extension. Operations Research, 65(4):992–1010.
- Vidal, T., Battarra, M., Subramanian, A., and Erdogan, G. (2015a). Hybrid metaheuristics for the clustered vehicle routing problem. *Computers & Operations Research*, 58(1):87–99.
- Vidal, T., Crainic, T., Gendreau, M., Lahrichi, N., and Rei, W. (2012). A hybrid genetic algorithm for multidepot and periodic vehicle routing problems. *Operations Research*, 60(3):611–624.
- Vidal, T., Crainic, T., Gendreau, M., and Prins, C. (2013a). A hybrid genetic algorithm with adaptive diversity management for a large class of vehicle routing problems with time-windows. *Computers* & Operations Research, 40(1):475–489.
- Vidal, T., Crainic, T., Gendreau, M., and Prins, C. (2013b). Heuristics for multi-attribute vehicle routing problems: A survey and synthesis. *European Journal of Operational Research*, 231(1):1–21.
- Vidal, T., Crainic, T., Gendreau, M., and Prins, C. (2014a). A unified solution framework for multiattribute vehicle routing problems. *European Journal of Operational Research*, 234(3):658–673.
- Vidal, T., Crainic, T., Gendreau, M., and Prins, C. (2015b). Timing problems and algorithms: Time decisions for sequences of activities. *Networks*, 65(2):102–128.
- Vidal, T., Crainic, T. G., Gendreau, M., and Prins, C. (2014b). A unified solution framework for multi-attribute vehicle routing problems. *European Journal of Operational Research*, 234(3):658– 673.