Topological protection can arise from thermal fluctuations and interactions

Ricardo Pablo Pedro,^{1, *} Jayson Paulose,^{2, *} Anton Souslov,^{3, 4} Mildred Dresselhaus,⁵ and Vincenzo Vitelli^{3, †}

¹Department of Chemistry, Massachusetts Institute of Technology, Cambridge, MA 02139, USA

²Department of Physics and Institute of Theoretical Science, University of Oregon, Eugene, OR 97403, USA

³ The James Franck Institute and Department of Physics,

The University of Chicago, Chicago, IL 60637, USA

⁴Department of Physics, University of Bath, Bath BA2 7AY, United Kingdom

⁵Department of Physics and Department of Electrical Engineering and Computer Science,

Massachusetts Institute of Technology, Cambridge, MA 02139, USA

Topological quantum and classical materials can exhibit robust properties that are protected against disorder, for example for noninteracting particles and linear waves. Here, we demonstrate how to construct topologically protected states that arise from the combination of strong interactions and thermal fluctuations inherent to soft materials or miniaturized mechanical structures. Specifically, we consider fluctuating lines under tension (e.g., polymer or vortex lines), subject to a class of spatially modulated substrate potentials. At equilibrium, the lines acquire a collective tilt proportional to an integer topological invariant called the Chern number. This quantized tilt is robust against substrate disorder, as verified by classical Langevin dynamics simulations. This robustness arises because excitations in this system of thermally fluctuating lines are gapped by virtue of inter-line interactions. We establish the topological underpinning of this pattern via a mapping that we develop between the interacting-lines system and a hitherto unexplored generalization of Thouless pumping to imaginary time. Our work points to a new class of classical topological phenomena in which the topological signature manifests itself in a structural property observed at finite temperature rather than a transport measurement.

Topological mechanics [1–6] and optics [7, 8] typically focus on systems of linear waves assuming that mode interactions and finite-temperature effects can be ignored in deriving the relevant topological invariants and corresponding physical observables. However, these assumptions break-down when structures are miniaturized down to the micron scale. The resulting interplay between large-amplitude thermal displacements and mechanical constraints arises in contexts ranging from molecular robotics to soft materials. In this Letter, we show that thermal fluctuations and interactions, far from being a hindrance, can actually create topologically protected states by acting in tandem. We provide a specific illustration of this mechanism in thermally fluctuating and interacting lines (or chains) under tension whose statistics describe such diverse systems as directed polymers [9– 12], crystal step edges on vicinal surfaces [13] and vortex lines in superconductors [14, 15].

Consider, as an example, polymers confined within a thin layer parallel to the xy-plane and experiencing a tension τ along the direction y (Fig. 1a). Spatial modulations in the polymer-substrate interaction potential influence the equilibrium monomer density along the chain (Fig. 1b). Previous studies of directed polymer systems have focused on the effect of localized or randomly-distributed constraining potentials on line conformations [14, 16]. By contrast, we characterize the patterns of directed lines induced by *periodic* substrate potentials. Although the underlying principle is more general, we focus here on the specific form for the potential energy per unit length [17, 18]

$$V(x,y) = V_1 \cos\left(\frac{2\pi q}{a}x\right) + V_2 \cos\left(\frac{2\pi p}{a}x - \frac{2\pi}{\lambda}y\right), \quad (1)$$

which combines a y-independent sinusoidal component (first term) with a mixed one (second term) which slides along the x-direction as y advances (Fig. 1c). The period in the x-direction is given by a divided by the greatest common divisor of the integers p and q, and in the ydirection the period is denoted by λ . (V₁ and V₂ are substrate energy scales.) The form of the potential in Eq. (1) is motivated by an analogy between the system of fluctuating lines and the so-called Thouless charge pump [19], which was recently realized and extended in ultracold atom experiments [20-22]. As we shall see, the formalism of the Thouless pump needs to be extended to account for the thermally fluctuating classical systems considered here.

A quantum Thouless pump describes the adiabatic flow of charge in a one-dimensional electron gas subject to a potential that varies periodically in both space and time. When the electrons populate an energy band completely, the number of electrons transported in one cycle is quantized to an integer-valued topological invariant of the filled band—the Chern number, C [23]. The static potential in Eq. 1 can be viewed as a time-dependent potential with the spatial coordinate y interpreted as the time coordinate. For electrons experiencing this potential, the Chern numbers are determined by the integers p and q [24] and can be nonzero, leading to charge flow. For the potential in Fig. 1 with (p,q) = (1,2), the lowest band has C = 1. Hence, under a filling density of one

^{*} These authors contributed equally to this work.

[†] vitelli@uchicago.edu

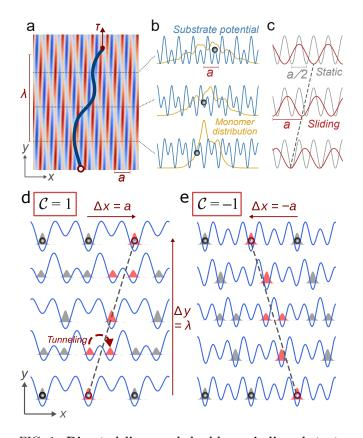


FIG. 1. Directed lines and doubly-periodic substrate potentials. (a) Schematic of single directed line in a potential described by Eq. (1) with (p,q) = (1,2), y-axis period λ , and x-axis period a. (b) Substrate potential (blue curves) and the theoretical density distribution [from Eq. (2), yellow curves] for a single chain at three y-positions indicated by the dotted lines. (c) The compound potential V(x, y)[blue] combines two components, static (gray) with wavelength a/q = a/2 and sliding (red) with wavelength a/p = a. (d) Illustration of a Thouless pump for a potential with (p,q) = (1,2), corresponding to $\mathcal{C} = 1$. Under a filling density of one electron per lattice constant, each electron is exponentially localized to a unique unit cell. The drift of one such localized wavefunction over an adiabatic cycle is shown schematically; it is exactly quantized to \mathcal{C} steps of lattice size a over each period λ of the potential variation along the y direction. The tunneling of probability weight between adjacent potential minima during the adiabatic evolution, indicated by the dashed arrow, is crucial for the shift. (e) Same as (d) for a potential with (p,q) = (2,3) for which $\mathcal{C} = -1$.

electron per lattice period a, the electrons are shifted to the *right* by one lattice period over one time cycle λ , see Fig. 1d. By contrast, Fig. 1e illustrates the case (p,q) = (2,3), for which $\mathcal{C} = -1$. In this case of socalled "anomalous" pumping [18], the electrons flow to the *left* even though the potential is still sliding to the right. As long as the gap between occupied and unoccupied bands remains open, the topological nature of \mathcal{C} insures that the charge flow is robust against electron interactions and disorder in the potential V(x, y) [25].

Can we formulate a thermal generalization of Thouless pumping and use it to engineer topological soft materials? Here, we show that directed fluctuating lines can order into tilted patterns that mimic the spacetime paths traced by the quantum particles in Fig. 1d-e. Several studies have shown that the conformations of a thermally fluctuating chain can be mapped to the paths of a quantum particle [9–12, 26, 27]. However, Thouless pumping introduces a new facet to this mapping: the requirement of a gapped phase. For electrons, the gapped phase is accomplished by filling a band, which requires Pauli exclusion—a distinctive feature of fermions. To recreate exclusion effects in classical fluctuating lines, we exploit the fact that the chains do not cross. Remarkably, the noncrossing constraint reproduces the effects of Fermi statistics in the directed line system [9], allowing us to "fill" bands by tuning the number of chains per lattice constant along the x-direction.

To test whether interacting, thermal chains can replicate topological charge pumping, we have conducted Langevin dynamics simulations of collections of chains interacting with each other via a harmonic contact repulsion below a cutoff separation and, in addition, interacting with the substrate according to Eq. (1) with V_1 and V_2 of the same order as the thermal energy $k_B T$. (Simulation details are provided in SI.) We emulate filling of the lowest band by including lines at a density of one chain per lattice constant a. When parameters (p,q) = (1,2)are chosen so that $\mathcal{C} = 1$, the chains acquire a collective tilt to the right (Fig. 2a) which is also apparent in the equilibrium density profile (Fig. 2b). Probability distributions of the monomer x-positions at different values of y show that the shift in average chain position advances to the right by one lattice constant per cycle, matching the quantization expected from the Chern number to within 1% accuracy (Figs. 2c-d).

In contrast to the quantum pump, the topological tilt of the lines is a direct consequence of many-body interactions between the chains: a single chain on an otherwise empty lattice diffuses freely through the system and, on average, does not tilt, see Supplementary Movie for an illustration. Moreover, thermal fluctuations do not destroy the topological state, but rather are crucial for creating the tilt via a series of "thermal tunneling" events visible in the density profiles of Fig. 2c. These events are analogous to the quantum tunneling in Fig. 1.

The non-vanishing slope resulting whenever $C \neq 0$ cannot be intuited from superficial aspects of the substrate potential or from the (real-time) dynamics of classical particles under the same potential. For instance, Fig. 2e-h shows the case (p, q) = (2, 3), for which C = -1. Surprisingly, the lines tilt to the left even though the sliding part of the potential, given by the last term in Eq. (1), has the positive slope $a/(\lambda p)$ which by itself would suggest a tilt to the right. Note that the topologically distinct left-and right-leaning configurations can be differentiated by their diffraction patterns (Figs. 2b and 2f, insets), suggesting a scattering experiment that would directly mea-

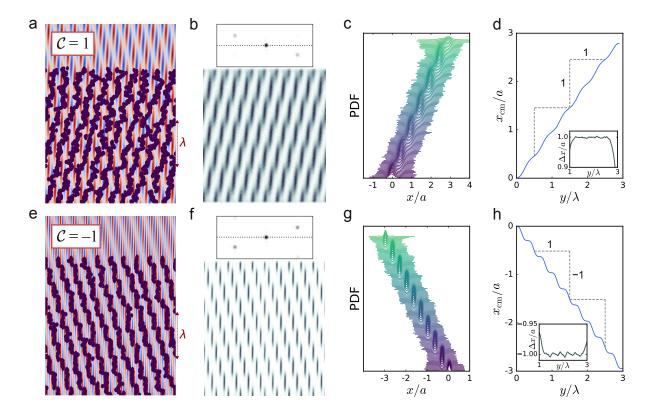


FIG. 2. Topological tilt of directed line conformations. a, Snapshot of a molecular dynamics simulation (see SI) of ten noncrossing directed lines experiencing the substrate potential from Fig. 2a with C = 1 under commensurate filling (one chain per unit cell of the potential along the x direction). b, Equilibrium monomer density distribution, and numerically-computed scattering intensity profile (inset; see Methods). c, Probability distribution of monomer x-position for a subset of monomers along the length of the chains. Data from different chains are aggregated by first shifting the pth chain by an amount pa along x, where $p \in \{0, ..., 9\}$ indexes the chains in order from left to right. d, Centre of mass computed from the probability distributions in c. The inset shows the shift over one period, $x_{cm}(y) - x_{cm}(y - \lambda)$, which agrees with the prediction of C = 1away from the line ends. e-h, Same as a-d for the potential from Fig. 2b with C = -1. The lines display an anomalous tilt to the left, even though the potential slides to the right with increasing y.

sure the underlying topological index.

To rigorously establish the topological origin of the observed tilt, we turn to the aforementioned mathematical correspondence between quantum particles and thermally fluctuating lines[9–12, 26–30]. This quantumclassical correspondence stems from the formal similarity between the Schrödinger equation and the diffusion equation describing the chain statistics:

$$\partial_y \Psi = \frac{k_B T}{2\tau} \partial_x^2 \Psi - \frac{1}{k_B T} V \Psi \equiv H \Psi.$$
 (2)

Interpreted using the directed line language, Eq. (2) describes the (real) probability distribution $\Psi(x, y)$ of chain location x at distance y from the constrained end at y = 0, given the initial distribution $\Psi(x, 0)$. [The external tension prevents directed chains from doubling back on themselves, which means that the instantaneous chain configurations are described by single-valued functions x(y).] On the other hand, upon equating y with it and k_BT with \hbar , Eq. (2) describes the evolution of the (complex) wavefunction $\Psi(x,t)$ for a particle of mass τ in the time-dependent potential V(x,t). The transformation to imaginary time is a key aspect of our proposal in two ways. First, it guarantees that the solutions to Eq. (2) for long chains are described by the ground-state wavefunction of the analogous quantum system (see SI). Below we exploit this condition, known as ground-state dominance, to generate a gapped state. Going to imaginary time also turns wavelike Bloch states into states that decay over time, and thus requires an extension of the standard formalism of Thouless pumping beyond the quantum case which we perform later on.

Inter-line interactions, together with ground-state dominance, can give rise to gapped phases. To see this, consider the y-evolution of the joint probability distribution of x-positions $\{x_0(y), x_1(y), ..., x_N(y)\}$ of N chains in a y-independent potential V(x), such as the potential in Eq. (1) when $V_2 = 0$. This many-body probability is described via the exchange-symmetric eigenstates of the effective Hamiltonian H in Eq. (2), augmented by a pair interaction term of the form $(k_BT)^{-1} \sum_{i < j} V_p(x_i - x_j)$. These (bosonic) many-body eigenstates may be challenging to describe. However, a tremendous simplification exists for non-crossing directed lines, for which the pair potential is infinitely large when the positions of two lines coincide at any y and is zero otherwise: $V_{\rm p} = c\delta(x_i - x_j)$, $c \to \infty$. In this case, there is a one-to-one mapping between the requisite exchange-symmetric line eigenstates and the many-body wavefunctions of N noninteracting fermions confined to the x-axis and experiencing the same substrate potential V(x) [9, 31]. In particular, if the number of lines is equal to the number of lattice periods, the ground state is obtained by filling up the lowest band entirely. This trivial electronic insulator in the fermion picture describes a Mott insulator in the fluctuating-line picture: a state in which excitations are gapped by virtue of interactions. The many-body joint probability distribution of the line system $\Psi_0^{\rm P}$ is then equal to the absolute value of the fermionic ground state $\Psi_0^{\rm F}$ [9, 12, 31].

When this gapped state is subjected to an additional y-dependent potential, such as the V_2 term in Eq. (1), the probability distributions are modulated along the chain length. As long as the energy gap remains open throughout, time-dependent perturbation theory [adapted to the imaginary-time evolution of Eq. (2) can be used to evaluate the adiabatic change in the densities of the lines along the y-direction. As we show in the SI, the instantaneous yprobability current across the system can be expressed as $J(y) = \frac{1}{L} \partial_y \langle X \rangle$, where crucially $\langle X \rangle$ depends only on the square modulus of the ground-state wavefunction. As a result, the density current is unchanged by the linefermion mapping $\Psi_0^{\rm P} = |\Psi_0^{\rm F}|$ and by the transformation to imaginary time. The shift in the center of mass of the chains over one cycle corresponds exactly to the net shift of electrons belonging to the filled band in the Thouless pump [19, 25],

$$\frac{\langle \Delta x \rangle_{\lambda}}{a} = \frac{1}{a} \int_0^{\lambda} J(y) \, dy = \frac{1}{2\pi} \int_0^{\lambda} dy \int_0^{\frac{2\pi}{a}} dk \, \mathcal{F}(y,k) \equiv \mathcal{C},$$
(3)

where $\mathcal{F}(y,k) = i(\langle \partial_y u_k(y) | \partial_k u_k(y) \rangle - \text{c.c.})$ is the Berry curvature computed using the Bloch eigenstates $|u_k(y)\rangle$ of the lowest band of the Hamiltonian in Eq. (2) with the periodic potential V(x,y) evaluated at a fixed y and C is the Chern number.

Equation (3) establishes the topological origin of the tilt observed in Fig. 2. The nontrivial mapping between the directed-line and the electronic systems is a physical consequence of two features. First, adiabatic evolution is determined solely by changes in the instantaneous eigenstates of H when the parameter y is changed, and the form of H is preserved exactly on both sides of the mapping. Second, while the Berry curvature is a property of the *complex* eigenstates of the Fourier-transformed Hamiltonian, the Chern number (i.e., integrated Berry curvature) describes the *real*-valued shift in the center of mass of the directed-line probability distribution. Hence, the tilt angle is a physical observable proportional to the Chern number which is analogous to the quantized charge transport of the electronic system.

An important property of topological adiabatic pumps is their robustness against disorder: since the shift in

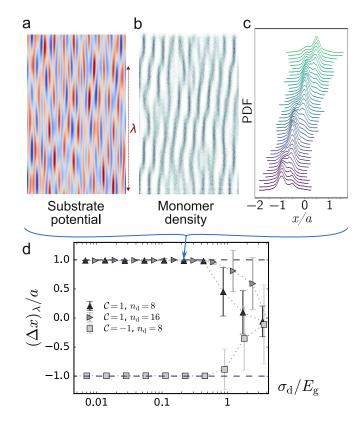


FIG. 3. The line tilt is robust against disorder. a, Example of a substrate potential with $\mathcal{C} = 1$ from Fig. 2a, with random disorder added. b, Equilibrium monomer density distribution for potential in a under commensurate filling. c, Aggregated probability density function of monomer x-positions. Although the density profiles of individual chains show deviations, the aggregated profile maintains the quantized tilt. d, Tilt as measured in simulations for increasing disorder added to the substrate interaction for the potentials studied in Fig. 2. Each point represents an average over ten realizations of random disorder; the error bars represent estimated standard deviations. Triangles and squares correspond to underlying periodic potentials with Chern numbers $\mathcal{C} = 1$ and -1 respectively, with n_d additional modes with random amplitude and phase added on. The quantized tilt is preserved until the disorder strength $\sigma_{\rm d}$ becomes comparable to the excitation gap $E_{\rm g}$.

centres of mass of the single-particle states is associated with a topological index, it is unchanged by disorder in the substrate potential as long as the energy gap between the lowest and higher bands does not close [25]. To test the robustness of the tilt, we add a random noise $V_d(x, y)$ to the substrate potential (implemented as a superposition of n_d sine functions with random amplitudes and phases, see Methods). Figs. 3a-b show a substrate potential with added disorder, and the corresponding equilibrium monomer density. The density profile in Fig. 3b looks substantially different from its crystalline counterpart in Fig. 2b. In the absence of disorder, the quantized collective shift of all the chains translated to a quantized tilt in the contour of each individual chain; this is no longer true when disorder is present. Nevertheless, the aggregated tilt (Fig. 3c) shows a striking regularity. The measured slope of the equilibrium directed-line conformations over one period (Fig. 3d) remains quantized by the Chern number until the disorder strength (the standard deviation $\sigma_{\rm d}$ of the disorder potential) becomes comparable to the energy gap $E_{\rm g}$ between the occupied band and the next-highest band in the energy spectrum.

The topological patterning is also robust against general interactions among chains on top of the noncrossing constraint, which translate in the quantum language to many-body interactions (of the same functional form) among the fermions [31]. As with substrate disorder, the quantization is unaffected as long as the excitation gap remains open when the interactions are turned on [25]. This property is demonstrated by the results of our simulations that employ a harmonic contact potential in addition to the noncrossing constraint (see SI).

The proposed topological phenomenon stands apart from its counterparts in optics and mechanics in several ways. The Chern number manifests itself in a structural property which can be measured directly from the equilibrium pattern. By contrast, in the topological band theory of classical waves, Chern numbers only control the number of chiral edge modes which are typically probed via the transport of energy along the edge. Moreover, to excite an acoustic, optical or mechanical chiral edge mode, the system must be driven at a specific frequency corresponding to the band gap, whereas in the directedline case there is a notion of band filling, i.e., an effective Fermi level tuned by the chain density.

ACKNOWLEDGMENTS

We thank Benny van Zuiden for programming assistance, and Vadim Cheianov, Michel Fruchart, Alexander Grosberg, Charles L. Kane, David R. Nelson, Philip Pincus, D. Zeb Rocklin, and Tom Witten for insightful discussions. VV was primarily supported by the University of Chicago Materials Research Science and Engineering Center, which is funded by the National Science Foundation under award number DMR-1420709. JP acknowledges funding from NWO through a Delta ITP Zwaartekracht grant. RPP gratefully acknowledges the Office of Graduate Education of MIT for the graduate Unitec Blue Fellowship, and the King Abdullah University of Science and Technology for support under contract (OSR-2015-CRG4-2634).

Appendix A: Simulation details

We performed 2D molecular dynamics simulations in which directed lines are approximated as discrete chains of N beads (monomers) of mass m connected by nonlinear springs with equilibrium length l_0 and maximum

Simulation	Parameter	Value
Fig. 3, $\mathcal{C} = 1$	N	250
	H	2×10^7
	V_1	0.3333
	V_2	0.2333
Fig. 3, $C = -1$	N	250
	H	$4 imes 10^7$
	V_1	2
	V_2	0.8
Fig. 4, $C = 1$	N	130
	H	$5 imes 10^7$
	V_1	0.3333
	V_2	0.2333
Fig. 4, $C = -1$	N	160
	H	$8 imes 10^7$
	V_1	2
	V_2	0.8
Fig. A1	N	200
	H	$2 \times 10^8 \ (2 \times 10^7)$ for panel b (c)
	V_1	0.0667
	V_2	0

TABLE I. Simulation parameters

extension $l_{\rm max}$, implemented using the pair potential

$$V_{\rm chain}(r) = -\frac{K l_{\rm max}^2}{2} \log\left[1 - (r - l_0)^2 / l_{\rm max}^2\right]$$
(A1)

for linked beads with separation r. To implement the noncrossing constraint, each bead has a finite radius $r_{\rm c} = l_0$ and interacts with all other beads via a harmonic contact potential $V_{\rm c}(r) = k_{\rm c}(r-l_0)^2$, $r < l_0$. Tension is applied by pulling the topmost bead along the y direction with a force τ . The bottom beads are either pinned to specific points with horizontal spacing a at y = 0 (for simulations in Fig. 1) or confined to y = 0 but free to slide along the x direction (for Figs. 2 and 3). The substrate interaction V(x, y) per unit length is implemented as a position-dependent potential of strength $l_0V(x,y)$ acting on every bead. For all simulations, we set m = 1, $l_0 = 0.3, K = k_c = 10^3, \tau = 10, a = 1, \lambda = 25$ in simulation units. The simulation box size is $L_x = 10a$ and $L_y = 16\lambda$ with periodic boundary conditions along x. The box size along y is always many times the chain length.

Temperature is implemented by applying a friction force with drag coefficient γ to all beads, and adding a random force of strength $\sqrt{2\gamma k_{\rm B}T}$ along each dimension to each bead. In all our simulations, we set $k_{\rm B}T = 1$ and $\gamma = 0.5$ in simulation units. Newton's equations are solved using the velocity-Verlet algorithm with time steps of length 0.001 in simulation units, which equates to $0.0316/\omega$ where $\omega = \sqrt{k_{\rm c}/m}$ is the contact-force time scale.

Simulations are initialized with straight, tension-free

chains arranged parallel to the y axis and with horizontal spacing a along x. Each simulation is run for H time steps where H is of the order of 10^7 . To aid equilibration, simulations begin with an annealing phase in which the temperature is set to 2–3 times the desired temperature and reduced to the final temperature via a linear ramp in time for the first H/2 steps. Equilibrium quantities such as density profiles are measured from snapshots of the bead positions taken at every 1000 to 2000 time steps for the last quarter of the simulation.

Disorder is implemented by adding to the substrate potential a superposition of $n_{\rm d}$ products of sine functions with random amplitudes, wavelengths, and phases:

$$V_{\rm d} = \sum_{i=1}^{n_{\rm d}} \alpha_i \sin\left(\frac{2\pi r_i}{L_x}x + \phi_i\right) \sin\left(\frac{2\pi s_i}{L_y}y + \varphi_i\right), \quad (A2)$$

where amplitude α_i is drawn from a normal distribution with zero mean and standard deviation $2\sigma_d/\sqrt{n_d}$, and random phases ϕ_i and φ_i are uniformly distributed in the interval $[0, 2\pi)$. The amplitudes are chosen so that the root-mean-square deviation of the potential V_d over the entire substrate matches the desired disorder strength σ_d .

To satisfy the periodic boundary conditions, the random wavelengths are integral fractions of the simulation box sizes (L_x, L_y) , with r_i and s_i drawn uniformly from integers in the intervals $5 \le r_i \le 20$ and $8 \le s_i \le 32$ respectively. In Fig. 3, we use $n_d = 8$ and 16.

Table I shows values of the situation-specific simulation parameters that have not been defined above.

Appendix B: Computing the scattering intensity profile

From the numerically averaged distribution of monomer density, we compute the scattering instensity profile. This quantity is proportional to the static structure factor $S(\mathbf{k})$ for the wavevector \mathbf{k} . The characteristic features of the scattering profile are the nearest-neighbor density peaks situated along the direction separating the chains (i.e., the direction perpendicular to the average chain orientation). These peaks are signatures of orientiational order in the chain liquid, and can be compared to the peaks observed in X-ray scattering profiles for nematic or smectic liquid crystals. Numerically, we compute the scattering intensity by taking the Fourier transform of the density-density correlation function, i.e., we compute $\langle \rho(\mathbf{k})\rho(-\mathbf{k})\rangle$. We plot the results in Figs. 3b,f of the main text.

Appendix C: Mapping directed line probability distributions to quantum-mechanical wavefunctions

The probability distribution $\Psi(x_1, y|x_0, 0)$ describing the statistical weight of a chain with ends fixed at x(0) = x_0 and $x(y) = x_1$ can be expressed in terms of path integrals as

$$\Psi(x_1, y | x_0, 0) = \int_{x(0)=x_0}^{x(y)=x_1} \mathcal{D}\{x(y)\} \exp(-\beta E[x(y)]),$$
(C1)

where $\beta = 1/(k_B T)$ is the inverse thermal energy scale, and the line energy E is a functional of x(y) of the form

$$E = \int dy \left[\frac{\tau}{2} \left(\frac{dx(y)}{dy} \right)^2 + V[x(y)] \right].$$
(C2)

Upon discretizing the path integral above, the Schrödinger-like equation governing the change in partition weights due to the addition of a small element of length is given by Eq. (2) in the main text.

The many-body version of main text Eq. (2) is obtained by replacing the Laplacian operator ∂_x^2 with $\sum_i \partial_{x_i}^2$ and the potential V(x) with a sum over pairs $\sum_{i < j} V(x_i - x_j)$.

Appendix D: Ground-state dominance and the directed-line Mott insulator

To further develop the line-quantum mapping, we formally express the solution to partition function evolution, Eq. [2], in terms of the eigenstates ψ_n and corresponding eigenvalues ε_n of H [11]:

$$\Psi(X_0, y | x_0, 0) = \langle X_0 | \left(\sum_n |\psi_n\rangle e^{-\beta \varepsilon_n y} \langle \psi_n | \right) | x_0 \rangle.$$
(D1)

Here, the initial and final "wavefunctions" $|X_0\rangle$ and $|x_0\rangle$ are identified with the probability distributions of the chain position at the initial and final locations: $|X_0\rangle =$ $\delta(x-X_0)$ in the position basis. Equation (D1) highlights a crucial feature of the imaginary-time evolution: at long distances from the origin, all contributions to Ψ become exponentially small compared to the ground-state contribution. This situation, known as ground state dominance, simplifies the description of long directed lines at equilibrium, which is completely captured by the ground state.

As an example of ground-state dominance for a single chain, we consider the evolution in the probability density function of a single directed line, pinned at $(x_0, 0)$, in a periodic potential of the form $V(x) = V_1 \cos(2\pi x/a)$. The eigenstates of H are Bloch waves of the form $\psi_{nk}(x) = u_{nk}(x)e^{ikx}$, with cell-periodic functions $u_{nk}(x) = u_{nk}(x + a)$ of the same periodicity as the potential, and the normalization $\int dx \,\psi_{nk}^* \psi_{n'k'} = (2\pi/a)\delta_{n,n'}\delta(k-k')$ for wavevectors belonging to the first Brillouin zone (BZ) $k, k' \in [-\pi/a, \pi/a)$. All real combinations of Bloch waves contribute to the probability evolution; the pinning condition corresponds to a deltafunction probability distribution $\delta(x - x_0)$ represented as $\langle x|x_0\rangle$, which has a nonzero overlap with eigenfunctions across the Brillouin zone. As y increases, however, the partition sum is dominated by states close to the ground state (red region in Fig. A1a, which is the k = 0eigenstate of the lowest band and therefore carries equal weight on all lattice sites. As a result, the chain density becomes more delocalized at larger y, as verified in simulations of a single chain experiencing a periodic potential (Fig. A1b).

As described in the main text, noncrossing interactions among lines can be exploited to prepare the directed-line system in the analogue of a Mott-insulating state at a density of one chain per lattice constant a. In the absence of any variation along the (imaginary) time axis, a signature of the Mott-insulating state is that lines are confined to their respective potential wells due to repulsion with their neighbours. In Fig. A1c-d, we verify this fact for the y-independent potential. Simulations of a system of noncrossing lines experiencing the same substrate potential as the single chain in Fig. A1b, at the density needed to "fill" the lowest band, show that the noncrossing condition confines each line to its respective well (Fig. A1c), even though the depth of the wells was not sufficient to confine a single line (Fig. A1b). The diffusive evolution of the probability distribution with length for the lone chain is overcome by line-line and line-substrate interactions under commensurate filling (Fig. A1d).

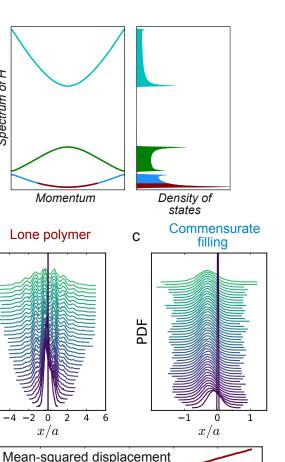
Appendix E: Many-body position operator for the directed-line system

The concept of adiabatic pumping is closely connected to the modern theory of electronic polarization [32, 33], which builds on the realization that changes in polarization and associated current flows in an electronic system undergoing an adiabatic change are not captured by the expectation value of the ordinary position operator xwhich is ill-defined under periodic boundary conditions. However, they are captured by an appropriately-defined many-body position operator [34, 35],

$$\langle X \rangle = \frac{L}{2\pi} \operatorname{Im} \ln \langle \Psi_0 | e^{i \frac{2\pi}{L} \sum_{i=1}^N x_i} | \Psi_0 \rangle, \qquad (E1)$$

where L is the system size.

Below, we apply this operator to the directed-line system. First, let us provide a quantitative description of the Mott-insulating ground state using Wannier functions associated with the lowest band of the periodic potential. The Wannier functions, $W_{n,R}(x) = W_n(x-R)$ with $W_n(x) = \frac{a}{2\pi} \int_{\text{BZ}} dk \,\psi_{nk}(x) e^{-ikx}$, are a set of orthonormal basis functions for band n, each of which is associated with a unit cell at lattice vector R = ja and exponentially localized around it. For fermions, Wannier functions are not uniquely defined because of a gauge freedom in defining the cell-periodic Bloch eigenstates $|u_{n,k}(y)\rangle$, but a real set of Wannier functions can always be found



а

b

PDF

-6

 $(a) = \frac{1}{2} \frac{1}{2$

 $\langle x^2
angle$

10

20

30

y/a

40

50

60

Spectrum of H

FIG. A1. Mott insulator of noncrossing directed lines on a periodic substrate. a, Example of the single-particle band structure for a potential with $V_2 = 0$ which is constant along y, and exhibits gaps in the spectrum. The probability distribution of a solitary chain is governed by states near the zero-momentum eigenstate of the lowest band (red area in **a**), and wanders over many lattice sites as shown by the spread of the probability density function of the chain position with distance from the pinning point (b). By contrast, under commensurate filling (having as many chains as potential periods along x), the ground state of the analogous fermionic system is a completely filled lowest band (blue and red areas in a combined), which puts the system in a Mott-insulating state with lines localized to individual potential valleys (c). d, The localization due to interactions in the many-line system (blue curve) tames the random-walk-like evolution of the position of a single chain (red curve) as evidenced by the mean square displacement of monomer position as a function of distance y(which equates to time in the diffusion problem).

for isolated bands in one-dimensional periodic potentials [36]. When the number of chains equals the number of unit cells N, the fermionic ground state is obtained by assigning one line to each of the real Wannier functions spanning the lowest band $W_0(x - ja)$, $0 \le j < N$, and computing a Slater determinant. The many-body ground state probability distribution of the directed-line system is then the absolute value of the fermionic ground state [31]: $\Psi_0^{\rm P} = |\Psi_0^{\rm F}|$, where $\Psi_0^{\rm P}$ and $\Psi_0^{\rm F}$ denote the directed-line and fermionic ground-state wavefunctions respectively. As a result, the mapping from fermions to bosons preserves expectation values of operators that commute with the position wavefunctions.

Continuous changes in the substrate potential shift the centres of mass of the Wannier functions. A striking result underlying the modern theory of electronic polarization is that these shifts can be expressed in terms of Berry phases of the cell-periodic Bloch eigenstates of the corresponding bands [32, 33, 37]. As a result, when the underlying lattice Hamiltonian H(x+a) = H(a) undergoes a periodic change along the y axis $H(x, y) = H(x, y+\lambda)$, the shift in centre of mass $\langle x \rangle_n = \int dx \, x W_{n,0}^2(x)$ of the R = 0 Wannier function over one period is a topological invariant built upon the Berry phase, quantized by the Chern number C_n . Note that the Chern number describes a shift in the centre of mass of the *real* Wannier functions which can be used to build the many-body states of the directed-line system.

Now we show that the position operator in Eq. (E1)

describes the flow of probability density of the chain positions under the imaginary-time Schrödinger evolution, Eq.[2].For comparison to the quantum case, we use t in place of y as the coordinate along the tension direction. We work with eigenstates $\psi_n(x,t)$ of the "Hamiltonian" $\beta H = -[(1/2\tau\beta)\nabla^2 - \beta V]$. For convenience we set $\beta = 1$ in the remainder of this section. The Hamiltonian is real, and hence has a set of real orthonormal eigenstates at each time (instantaneous eigenstates) with corresponding eigenvalues ε_n :

$$H(t)\psi_n(t) = \varepsilon_n(t)\psi_n(t), \qquad (E2)$$

and $\langle \psi_m(t)|\psi_n(t)\rangle = \int dx\psi_m(x,t)\psi_n(x,t) = \delta_{mn}$. We drop the spatial coordinate x in what follows. If we begin with the decomposition $\Psi(t_0) = \sum_n a_n(t_0)\psi_n(t_0)$, then we can always find the eigenfunctions at all times $\psi_n(t)$, and the solution $\psi(t)$ can always be written as as a superposition of these eigenfunctions, but the key to describing the evolution lies in finding the quantities $a_n(t)$.

We write the state at time t as

$$\Psi(t) = \sum_{n} a_n(t)\psi_n(t)e^{-\int_{t_0}^t \varepsilon_n(t')dt'},$$
 (E3)

so that

$$\partial_t \Psi(t) = -H\Psi(t) \tag{E4}$$

$$\Rightarrow \sum_{n} \left(-\varepsilon_n a_n \psi_n + \dot{a}_n \psi_n + a_n \dot{\psi}_n \right) e^{-\int_{t_0}^t \varepsilon_n(t') dt'} = -\sum_{n} \varepsilon_n a_n \psi_n e^{-\int_{t_0}^t \varepsilon_n(t') dt'}$$
(E5)

$$\Rightarrow \sum_{n} \dot{a}_n \psi_n e^{-\int_{t_0}^t \varepsilon_n(t')dt'} = -\sum_{n}^{\infty} a_n \dot{\psi_n} e^{-\int_{t_0}^t \varepsilon_n(t')dt'}.$$
 (E6)

Using the orthogonality property, taking a dot product of the equation with ψ_m gives

$$\dot{a}_m = -a_m \langle \psi_m | \dot{\psi}_m \rangle - \sum_{n \neq m} a_n \langle \psi_m | \dot{\psi}_n \rangle e^{-\int_{t_0}^t (\varepsilon_n(t') - \varepsilon_m(t')) dt'}$$
(E7)

However, since we restrict ourselves to real orthogonal eigenstates, $\partial_t \langle \psi_m | \psi_m \rangle = 0 = \langle \dot{\psi}_m | \psi_m \rangle + \langle \psi_m | \dot{\psi}_m \rangle = 2 \langle \psi_m | \dot{\psi}_m \rangle \Rightarrow \langle \psi_m | \dot{\psi}_m \rangle = 0$. (In quantum perturbation theory, this condition would be imposed by a "parallel transport" gauge choice $\langle \psi_m | \dot{\psi}_m \rangle = 0$). Hence,

$$\dot{a}_m = -\sum_{n \neq m} a_n \left\langle \psi_m | \dot{\psi}_n \right\rangle e^{-\int_{t_0}^t (\varepsilon_n(t') - \varepsilon_m(t')) dt'}.$$
 (E8)

If we begin in the ground state: $a_0(t_0) = 1$, then to lowest order we have $\dot{a}_0 = 0 \Rightarrow a_0(t) = 1$. However the coefficients of the excited states $m \neq 0$ have a lowest order contribution that is nonzero:

$$\dot{a}_m = -\langle \psi_m | \dot{\psi}_0 \rangle e^{-\int_{t_0}^t (\varepsilon_0(t') - \varepsilon_m(t')) dt'}.$$
 (E9)

with initial condition $a_m(t_0) = 0$. In the adiabatic limit where variations happen over a time scale $T \to \infty$, we are satisfied with a solution to the above equations for $a_m(t)$ to lowest order in 1/T. We obtain this by integrating once by parts to get

$$a_m(t) \approx \frac{\langle \psi_m | \psi_0 \rangle}{\varepsilon_0(t) - \varepsilon_m(t)} e^{-\int_{t_0}^t (\varepsilon_0(t') - \varepsilon_m(t')) dt'}.$$
 (E10)

The corrections to the above equations go as $\partial_t \langle \psi_m | \dot{\psi}_0 \rangle \sim \langle \psi_m | \dot{\psi}_0 \rangle / T$, and higher powers of 1/T, as required for accuracy in the adiabatic limit. Finally, the time-evolved wavefunction at all times can be written using Eq. E3 as

$$\Psi(t) = e^{-\int_{t_0}^t \varepsilon_0(t')dt'} \left(\psi_0(t) + \sum_{m \neq 0} \frac{\langle \psi_m | \dot{\psi}_0 \rangle}{\varepsilon_0(t) - \varepsilon_m(t)} \psi_m(t) \right).$$
(E11)

At first glance, the time evolution of the ground state

appears to depend on the lowest instantaneous eigenvalue. This is, however, an artifact: although the imaginary-time Schrödinger equation does not conserve probability, any computations involving the partition weight $\Psi(x,t)$ requires normalization by the partition sum $Z \equiv \int dx \Psi(x,t)$. Therefore, the overall magnitude of the time-evolved wavefunction is arbitrary and we may choose a factor that explicitly conserves net probability integrated over the span of the system:

$$\Psi(t) = \psi_0(t) + \sum_{m \neq 0} \frac{\langle \psi_m | \psi_0 \rangle}{\varepsilon_0(t) - \varepsilon_m(t)} \psi_m(t), \qquad \text{(E12)}$$

for which $\langle \Psi | \Psi \rangle = 1 + O(1/T^2)$.

We are interested in the probability distribution of points in the interior of a directed line at y = t, far away from the ends at y = 0 and y = L, which is described purely by the ground state of the Hamiltonian regardless of pinning conditions. In addition to the partial partition weight $\Psi(x,t|x_0,0)$ of finding the line at position x at y-coordinate t, we need to consider the weight $\Psi^{\dagger}(x,t|x_L,L)$ associated with conformations connecting the interior point at t to the pinning point at L. The complementary partition function is governed by the equation $-\partial_t \Psi^{\dagger} = [(1/2\tau\beta)\nabla^2 - \beta V]\Psi^{\dagger} = -\beta H\Psi^{\dagger}.$ The dagger does not signify conjugation; Ψ and Ψ^{\dagger} are different functions. However the notation is suggestive and the situation parallels that of a wavefunction and its conjugate in the quantum mechanical picture. Repeating the time-dependent perturbation theory calculation provides the following expression for $\Psi^{\dagger}(t)$:

$$\Psi^{\dagger}(t) = \psi_0(t) - \sum_{m \neq 0} \frac{\langle \psi_m | \psi_0 \rangle}{\varepsilon_0(t) - \varepsilon_m(t)} \psi_m(t), \qquad (E13)$$

The spatial density distribution at y-coordinate t is written as:

$$\rho(x,t) = \frac{1}{Z} \Psi(x,t|x_0,0) \Psi^{\dagger}(x,t|x_L,L),$$
(E14)

where $Z = \int dx \Psi(x, r_0; t) \Psi^{\dagger}(x, r_1; t) = \Psi(x_L, L|x_0, 0)$ is the full partition function of the chain and therefore independent of t. We can treat Z as a time-independent normalization, and we will not write it explicitly in what follows. The time evolution of the spatial density produces a "probability current density" j through the continuity equation

$$\partial_t \rho(x,t) + \partial_x j(x,t) = 0 \tag{E15}$$

$$\Rightarrow \partial_x j = -\Psi \partial_t \Psi^\dagger - \Psi^\dagger \partial_t \Psi \quad (E16)$$

$$= \frac{1}{2\tau\beta} \left(\Psi \partial_x^2 \Psi^{\dagger} - \Psi^{\dagger} \partial_x^2 \Psi \right) - \beta V \left(\Psi \Psi^{\dagger} - \Psi^{\dagger} \Psi \right) \quad (E17)$$

$$\Rightarrow j = \frac{1}{2\tau\beta} \left(\Psi \partial_x \Psi^{\dagger} - \Psi^{\dagger} \partial_x \Psi \right).$$
(E18)

(we reintroduce the general β from now on).

,

The shift in expected position of the chain upon traversing a period T in "time" (i.e. distance along the chain) is now obtained by integrating the current density over a period and over all space. Substituting the perturbative expressions for Ψ and Ψ^{\dagger} into the current equation, we get

$$j(x,t) = \frac{1}{2\tau\beta} \sum_{m\neq 0} \frac{\langle \psi_m | \dot{\psi}_0 \rangle}{\varepsilon_0(t) - \varepsilon_m(t)} \left[2\psi_m \partial_x \psi_0 - 2\psi_0 \partial_x \psi_m \right].$$
(E19)

Integrating over space to get the average current, we have

$$J(t) = \frac{1}{L} \int dx \, j(x,t) = \frac{2}{\tau\beta} \sum_{m \neq 0} \frac{\langle \partial_x \psi_0 | \psi_m \rangle \langle \psi_m | \partial_t \psi_0 \rangle}{\varepsilon_0 - \varepsilon_m},$$
(E20)

where we have used the orthogonality $\langle \psi_m | \psi_0 \rangle = 0$ which implies $\langle \psi_m | \partial_x \psi_0 \rangle + \langle \partial_x \psi_m | \psi_0 \rangle = 0$.

Using the fact that the instantaneous eigenstates ψ_i can always be chosen to be real for real Hamiltonians, the right hand side of Eq. E20 may be written as

$$J(t) = \frac{1}{\tau\beta} \sum_{m \neq 0} \left(\frac{\langle \partial_x \psi_0 | \psi_m \rangle \langle \psi_m | \partial_t \psi_0 \rangle}{\varepsilon_0 - \varepsilon_m} + \frac{\langle \partial_t \psi_0 | \psi_m \rangle \langle \psi_m | \partial_x \psi_0 \rangle}{\varepsilon_0 - \varepsilon_m} \right)$$
(E21)

Upon identifying the quantum-mechanical momentum operator p with $-i\hbar\partial_x$ and substituting $\hbar^2/2m$ for $1/2\tau\beta$, the right hand side of Eq. E21 is identical to the average flow of current under adiabatic evolution of a quantum electronic system with the same potential V(x) [19, 25, 34], which forms the basis for the theories of polarization and quantized charge pumping. Furthermore, for adiabatic evolution of the Hamiltonian, the current is the time-derivative of the expectation value of the many-body position operator:

$$J(t) = \frac{1}{L} \frac{d}{dt} \langle X \rangle.$$
 (E22)

Like the position operator, the probability flow therefore depends only on the square modulus of the instantaneous ground-state wavefunction [34]. Since the instantaneous adiabatic ground states of the directed line system are simply the absolute values of the corresponding ground states of the electron system and share the same form of their probability evolution over time, the equivalence of the two problems has been established.

The equivalence of the probability current with the quantum-mechanical system and the existence of exponentially localized Wannier functions for the directed line system also provides a route to rigorously proving the robustness of the tilt under many-body interactions and substrate disorder, following the techniques of Niu and Thouless [25].

Appendix F: Descriptions of SI Videos

1. SI Video 1

One chain fluctuating in a two-dimensional external potential. This chain does not exhibit a topologically protected tilt because there is no band gap to (diffusive) excitations. Instead, the chain diffuses freely over many lattice sites.

2. SI Video 2

Nine chains fluctuating in a two-dimensional external potential with an incommensurate system size (corresponding to ten periods of the potential in the horizontal direction). In this video, the single vacancy (i.e., unfilled

- Sebastian D. Huber, "Topological mechanics," Nature Physics 12, 621–623 (2016).
- [2] Roman Süsstrunk and Sebastian D. Huber, "Observation of phononic helical edge states in a mechanical topological insulator," Science **349**, 47–50 (2015).
- [3] C. L. Kane and T. C. Lubensky, "Topological boundary modes in isostatic lattices," Nature Physics 10, 39–45 (2014).
- [4] Jayson Paulose, Bryan Gin-ge Chen, and Vincenzo Vitelli, "Topological modes bound to dislocations in mechanical metamaterials," Nat Phys 11, 153–156 (2015).
- [5] Emil Prodan and Camelia Prodan, "Topological phonon modes and their role in dynamic instability of microtubules," Phys. Rev. Lett. 103, 248101 (2009).
- [6] Lisa M Nash, Dustin Kleckner, Alismari Read, Vincenzo Vitelli, Ari M Turner, and William T M Irvine, "Topological mechanics of gyroscopic metamaterials," Proceedings of the National Academy of Sciences 112, 14495– 14500 (2015).
- [7] Mikael C Rechtsman, Julia M Zeuner, Yonatan Plotnik, Yaakov Lumer, Daniel Podolsky, Felix Dreisow, Stefan Nolte, Mordechai Segev, and Alexander Szameit, "Photonic Floquet topological insulators." Nature 496, 196– 200 (2013).
- [8] Ling Lu, John D Joannopoulos, and Marin Soljačić, "Topological photonics," Nature Photonics 8, 821–829 (2014).
- [9] P.-G. de Gennes, "Soluble model for fibrous structures with steric constraints," Journal of Chemical Physics 48, 2257–2259 (1968).
- [10] P. Le Doussal and D. R. Nelson, "Statistical mechanics of directed polymer melts," EPL (Europhysics Letters) 15, 161 (1991).
- [11] David R Nelson, "Defects and geometry in condensed matter physics," (Cambridge University Press, 2002) Chap. 9.
- [12] D. Zeb Rocklin, Shina Tan, and Paul M. Goldbart, "Directed-polymer systems explored via their quantum analogs: Topological constraints and their consequences," Physical Review B 86, 165421 (2012).

lattice site) diffuses freely much like the single chain in SI Video 1. Despite strong interactions, there is no gap to excitations in this case of incommensurate lattice filling. Again, the chains do not exhibit a topologically protected tilt.

3. SI Video 3

Ten chains fluctuating in a two-dimensional external potential with a *commensurate* system size, having exactly ten periods of the potential. Due to a gap in excitations, the individual chains no longer freely diffuse but are instead confined to their potential wells by strong repulsive interactions with their neighbors (c.f., SI Figure 1). In this case of commensurate filling the system does exhibit a topologically protected tilt.

- [13] N.C. Bartelt, T.L. Einstein, and Ellen D Williams, "The influence of step-step interactions on step wandering," Surface Science 240, L591–L598 (1990).
- [14] David R. Nelson and V. M. Vinokur, "Boson localization and correlated pinning of superconducting vortex arrays," Physical Review B 48, 13060–13097 (1993).
- [15] Anatoli Polkovnikov, Yariv Kafri, and David R. Nelson, "Vortex pinning by a columnar defect in planar superconductors with point disorder," Physical Review B - Condensed Matter and Materials Physics **71**, 1–11 (2005), arXiv:0409520 [cond-mat].
- [16] V. S. Dotsenko, V. B. Geshkenbein, D. A. Gorokhov, and G. Blatter, "Free-energy distribution functions for the randomly forced directed polymer," Phys. Rev. B 82, 174201 (2010).
- [17] Lei Wang, Matthias Troyer, and Xi Dai, "Topological Charge Pumping in a One-Dimensional Optical Lattice," Physical Review Letters 111, 026802 (2013).
- [18] Ran Wei and Erich J Mueller, "Anomalous charge pumping in a one-dimensional optical superlattice," Physical Review A 92, 013609 (2015).
- [19] D. J. Thouless, "Quantization of particle transport," Physical Review B 27, 6083–6087 (1983).
- [20] Shuta Nakajima, Takafumi Tomita, Shintaro Taie, Tomohiro Ichinose, Hideki Ozawa, Lei Wang, Matthias Troyer, and Yoshiro Takahashi, "Topological Thouless pumping of ultracold fermions," Nature Physics 12, 296–300 (2016).
- [21] Michael Lohse, Christian Schweizer, Oded Zilberberg, Monika Aidelsburger, and Immanuel Bloch, "A Thouless quantum pump with ultracold bosonic atoms in an optical superlattice," Nature Physics 12, 350–354 (2015).
- [22] Michael Lohse, Christian Schweizer, Hannah M. Price, Oded Zilberberg, and Immanuel Bloch, "Exploring 4D quantum Hall physics with a 2D topological charge pump," Nature 553, 55–58 (2018), arXiv:1705.08371.
- [23] D. J. Thouless, M. Kohmoto, M. P. Nightingale, and M. den Nijs, "Quantized Hall Conductance in a Two-Dimensional Periodic Potential," Physical Review Letters 49, 405–408 (1982).

- [24] J E Avron, O Kenneth, and G Yehoshua, "A study of the ambiguity in the solutions to the Diophantine equation for Chern numbers," Journal of Physics A: Mathematical and Theoretical 47, 185202 (2014).
- [25] Q Niu and D J Thouless, "Quantised adiabatic charge transport in the presence of substrate disorder and manybody interaction," Journal of Physics A: Mathematical and General 17, 2453–2462 (1984).
- [26] Randall D. Kamien, Pierre Le Doussal, and David R. Nelson, "Theory of directed polymers," Phys. Rev. A 45, 8727–8750 (1992).
- [27] D. Zeb Rocklin and Paul M. Goldbart, "Directedpolymer systems explored via their quantum analogs: General polymer interactions and their consequences," Physical Review B 88, 165417 (2013).
- [28] Sam F Edwards, "The statistical mechanics of polymers with excluded volume," Proceedings of the Physical Society 85, 613 (1965).
- [29] P G De Gennes, "Some conformation problems for long macromolecules," Reports on Progress in Physics 32, 304 (1969).
- [30] Mark W. Matsen, "Self-Consistent Field Theory and Its Applications," in Soft Matter Vol. 1, Vol. 1 (Wiley-VCH)

Verlag GmbH & Co. KGaA, Weinheim, Germany, 2006) pp. 87–178.

- [31] M Girardeau, "Relationship between Systems of Impenetrable Bosons and Fermions in One Dimension," Journal of Mathematical Physics 1, 516 (1960).
- [32] R. D. King-Smith and David Vanderbilt, "Theory of polarization of crystalline solids," Physical Review B 47, 1651–1654 (1993).
- [33] Raffaele Resta, "Macroscopic polarization in crystalline dielectrics: the geometric phase approach," Reviews of Modern Physics 66, 899–915 (1994).
- [34] Raffaele Resta, "Quantum-Mechanical Position Operator in Extended Systems," Physical Review Letters 80, 1800–1803 (1998).
- [35] Raffaele Resta, "Manifestations of Berry's phase in molecules and condensed matter," Journal of Physics: Condensed Matter 12, R107–R143 (2000).
- [36] A. Bruno-Alfonso and D R Nacbar, "Wannier functions of isolated bands in one-dimensional crystals," Physical Review B 75, 115428 (2007).
- [37] J. Zak, "Berry's phase for energy bands in solids," Physical Review Letters 62, 2747–2750 (1989).