Nonlinear Bilateral Output-Feedback Control for a Class of Viscous Hamilton-Jacobi PDEs

Nikolaos Bekiaris-Liberis $^{\rm a,1}$ and Rafael Vazquez $^{\rm b}$

^aDepartment of Production Engineering & Management, Technical University of Crete, Chania, 73100, Greece.

^bDepartment of Aerospace Engineering, University of Seville, Seville 41092, Spain.

Abstract

arXiv:1803.03488v1 [math.OC] 9 Mar 2018

We tackle the boundary control and estimation problems for a class of viscous Hamilton-Jacobi PDEs, considering bilateral actuation and sensing, i.e., at the two boundaries of a 1-D spatial domain. First, we solve the nonlinear trajectory generation problem for this type of PDEs, providing the necessary feedforward actions at both boundaries. Second, in order to guarantee trajectory tracking with an arbitrary decay rate, we construct nonlinear, full-state feedback laws employed at the two boundary ends. Third, a nonlinear observer is constructed, using measurements from both boundaries, which is combined with the full-state feedback designs into an observer-based output-feedback law. All of our designs are explicit since they are constructed interlacing a feedback linearizing transformation (which we introduce) with backstepping. Due to the fact that the linearizing transformation is locally invertible, only regional stability results are established, which are, nevertheless, accompanied with region of attraction estimates. Our stability proofs are based on the utilization of the linearizing transformation together with the employment of backstepping transformations, suitably formulated to handle the case of bilateral actuation and sensing. We illustrate the developed methodologies via application to traffic flow control and we present consistent simulation results.

1 Introduction

1.1 Motivation

Contrary to linear parabolic Partial Differential Equations (PDEs), for which explicit boundary control and estimation designs are now largely available, see, for instance, [31], [35], in the nonlinear case, the design of explicit boundary control and estimation schemes is a more challenging problem. In addition, specific engineering applications, such as, for example, vehicular traffic [26], [46], plasma systems [10], [11], fluids [6], [12], chemical reactors [35], heat exchangers [35], and litium-ion batteries [44], [45], to name only a few, call for the development of systematic control and estimation design methodologies that, besides being able to efficiently exploit the capabilities of the available actuators and sensors, they can also be made fault tolerant. Motivated by scalar, conservation law models for vehicular traffic flow that include a viscous term, in order to account for drivers' look-ahead ability [26], [46], we consider the problems of boundary control and estimation of a certain class of viscous Hamilton-Jacobi (HJ) PDEs, which constitutes an alternative macroscopic description of traffic flow dynamics [14], [39]. In particular, we consider the case in which actuation and sensing is available at both boundaries (which we refer to as "bilateral" in our control and estimation approaches), aiming at constructing control and estimation schemes capable of utilizing efficiently both the available actuators and the available measurements.

1.2 Literature

Arguably, the most relevant results to the ones presented here are those dealing with the controller and observer designs for viscous Burgers-type PDEs, which may be viewed as conservation law counterparts of the class of viscous HJ PDEs with quadratic Hamiltonian considered here. The trajectory generation problem for certain forms of viscous Burgers equations is considered in [30], [37], [41], whereas full-state boundary feedback laws are designed in [18], [24], [28], [29], [33], [43]. Observers and output-feedback controllers are presented in [4], [5], [12], [25], [30]. Explicit boundary control and observer designs for other nonlinear parabolic PDEs also exist, see, e.g., [20], [21], [36], [47], [48]. Although it is a different problem, for completeness, it should be mentioned that the control design problem of inviscid versions of Burgers or of specific HJ PDEs is considered in, e.g., [1], [8], [14], [28]. Bilateral controllers and observers for certain classes of linear parabolic and hyperbolic PDEs are recently developed in [2], [3], [50], [51]. We should also mention here that, in comparison to [7], in the

Email addresses: nikos.bekiaris@dssl.tuc.gr (Nikolaos Bekiaris-Liberis), rvazquez1@us.es (Rafael Vazquez).

¹ Corresponding author.

present paper we consider, 1) a more general class of viscous HJ PDE systems, 2) the problems of trajectory generation and tracking, and 3) the problems of bilateral control and estimation.

1.3 Results

Our contributions are summarized as follows. First, we solve the nonlinear trajectory generation problem for the considered viscous HJ PDE, providing explicit feedforward actions at both boundaries. The key ingredient in our approach is the employment of a feedback linearizing transformation (inspired by the Hopf-Cole transformation [15], [23]) that we introduce, which allows us to convert the original nonlinear problem to a motion planning problem for a linear heat equation. We then establish the well-posedness of the feedforward controllers for the original nonlinear PDE system, for reference outputs that belong to Gevrey class (of certain order) with sufficiently small magnitude.

Second, we design full-state feedback laws in order to achieve trajectory tracking, with an arbitrary decay rate, as the system is not, in general, asymptotically stable around a given reference trajectory. Modifying, in a suitable way, the introduced feedback linearizing transformation we recast the original nonlinear control problem to a problem of fullstate feedback stabilization of a linear heat equation, with Neumann actuation at each of the two boundaries. The bilateral boundary controllers are designed using the recently introduced backstepping technique [50]. We then establish local asymptotic stability of the closed-loop system in H^1 norm, employing a Lyapunov functional and we provide an estimate of the region of attraction of the controller. Our stability result is local in H^1 norm due to the fact that the linearizing transformation is invertible only locally and, in particularly, the size of the supremum norm of the transformed PDE state should be appropriately restricted.

Third, we turn our attention to the observer-based outputfeedback trajectory tracking problem. We design a nonlinear observer, employing boundary measurements from both ends of the spatial domain. The observer design is based on the introduced linearizing transformation and on a suitable formulation of the backstepping methodology in [51] to the case of a one-dimensional spatial domain. We then show that the bilateral, observer-based output-feedback controller achieves local asymptotic stabilization of the reference trajectory in H^1 norm.

Finally, we apply the developed methodologies to a model of highway traffic flow. We illustrate, in simulation, the effectiveness of the proposed control design technique, including also a comparison with the unilateral case (i.e., the case in which a full-state feedback controller is applied only at the one boundary). In general, less control effort is required in the bilateral case, fact that may be useful in actual implementations.

1.4 Organization

We start presenting the class of viscous HJ PDEs under consideration and introducing the feedback linearizing transformation in Section 2. We then continue in a way such that a reader interested only in the designs could skip the details of the proofs. Specifically, in Section 3 we present the nonlinear feedforward control designs. In Section 4 we present the nonlinear, full-state feedback controllers and in Section 5 we prove local asymptotic stability of the closed-loop system. In Section 6 we present the nonlinear observer design and in Section 7 we prove stability of the closed-loop system under the observer-based output-feedback laws. We present an example of traffic flow control in Section 8. Concluding remarks and directions of future research are provided in Section 9.

1.5 Notation and Definitions

We use the common definition of class \mathcal{K} , \mathcal{K}_{∞} and \mathcal{KL} functions from [27]. For a function $u \in L^2(0,1)$ we denote by $||u(t)||_{L^2}$ the norm $||u(t)||_{L^2} = \sqrt{\int_0^1 u(x,t)^2 dx}$. For $u \in H^1(0,1)$ we denote by $||u(t)||_{H^1}$ the norm $||u(t)||_{H^1} = \sqrt{\int_0^1 u(x,t)^2 dx} + \sqrt{\int_0^1 u_x(x,t)^2 dx}$. We denote by $C^j(A)$ the space of functions that have continuous derivatives of order j on A. We denote an initial condition as $u_0(x) = u(x,t_0)$ with some $t_0 \ge 0$, for all $x \in [0,1]$. With $C([t_0,\infty); H^2(0,1))$ we denote the class of continuous mappings on $[t_0,\infty)$ with values into $H^2(0,1)$. We denote by $C_T^{2,1}([0,1] \times (t_0,T))$ the space of functions that have continuous spatial derivatives of order 2 and continuous time derivatives of order 1 on $[0,1] \times (t_0,T)$, and define $C_{2,1}^{2,1} = C^{2,1}$.

Definition 1 The function f(t) belongs to $G_{F,M,\gamma}(\mathbb{S})$, the Gevrey class of order γ in \mathbb{S} , if $f(t) \in C^{\infty}(\mathbb{S})$ and there exist positive constants F, M such that $\sup_{t\in\mathbb{S}} |f^{(n)}(t)| \leq FM^n (n!)^{\gamma}$, for all $n = 0, 1, 2, \ldots$

2 Problem Formulation and Feedback Linearization

We consider the following viscous HJ PDE system

$$u_t(x,t) = \epsilon u_{xx}(x,t) - a u_x(x,t) (b + u_x(x,t))$$
(1)

$$u_x(0,t) = U_0(t)$$
(2)

$$u_x(1,t) = U_1(t), (3)$$

where u is the PDE state, $x \in [0, 1]$ is the spatial variable, $t \ge t_0 \ge 0$ is time, $\epsilon > 0$ is a viscosity coefficient, $a \ne 0$ and $b \in \mathbb{R}$ are constant parameters, and U_0 , U_1 are control variables. We introduce next a feedback linearizing transformation, which allows us to convert the problems of trajectory generation and tracking for the nonlinear HJ PDE (1)–(3) to the corresponding problems for a linear diffusion-advection PDE. The following locally invertible transformation

$$\bar{v}(x,t) = e^{-\frac{a}{\epsilon}u(x,t)} - 1, \tag{4}$$

and the control laws

$$U_0(t) = -\frac{\epsilon}{a} e^{\frac{a}{\epsilon} u(0,t)} \bar{V}_0(t)$$
⁽⁵⁾

$$U_1(t) = -\frac{\epsilon}{a} e^{\frac{a}{\epsilon}u(1,t)} \bar{V}_1(t), \tag{6}$$

where \bar{V}_0 , \bar{V}_1 are the new control variables yet to be chosen, transform system (1)–(3) to

$$\bar{v}_t(x,t) = \epsilon \bar{v}_{xx}(x,t) - ab\bar{v}_x(x,t) \tag{7}$$

$$\bar{v}_x(0,t) = V_0(t)$$
 (8)

$$\bar{v}_x(1,t) = V_1(t).$$
 (9)

It turns out that in the control design and analysis it is more convenient to perform an additional transformation, namely

$$v(x,t) = \bar{v}(x,t)e^{-\frac{ab}{2\epsilon}x},$$
(10)

in order to re-write (7)-(9) as

$$v_t(x,t) = \epsilon v_{xx}(x,t) - \frac{a^2 b^2}{4\epsilon} v(x,t)$$
(11)

$$v_x(0,t) = V_0(t)$$
(12)

$$v_x(1,t) = V_1(t),$$
 (13)

where

$$\bar{V}_0(t) = V_0(t) + \frac{ab}{2\epsilon}\bar{v}(0,t)$$
 (14)

$$\bar{V}_1(t) = e^{\frac{ab}{2\epsilon}} V_1(t) + \frac{ab}{2\epsilon} \bar{v}(1,t), \qquad (15)$$

and V_0 , V_1 are the new control variables.

3 Trajectory Generation

In this section we design the feedforward boundary control laws that generate the desired reference outputs. We solve the problem first for the linearized system (11)–(13) and we then provide the feedforward actions for the original system (1)–(3). We consider as outputs of the system the values $u(x_0, t)$ and $u_x(x_0, t)$, where x_0 is some fixed point within the interval [0, 1].

Theorem 1 Let $y_1^{\rm r}(t)$ and $y_2^{\rm r}(t)$ be in $G_{F,M,\gamma}([0, +\infty))$ class with $1 \le \gamma < 2$. There exists a positive constant μ_1 such that if $F \leq \mu_1$ then the functions

$$u^{\mathrm{r}}(x,t) = -\frac{\epsilon}{a} \ln\left(e^{\frac{ab}{2\epsilon}x}v^{\mathrm{r}}(x,t) + 1\right)$$
(16)

$$U_{0}^{r}(t) = -\frac{\epsilon}{a} \frac{v_{x}(0,t) + \frac{1}{2\epsilon}v_{z}(0,t)}{1 + v^{r}(0,t)}$$
(17)

$$U_{1}^{\rm r}(t) = -\frac{\epsilon e^{\frac{av}{2\epsilon}}}{a} \frac{v_{x}^{\rm r}(1,t) + \frac{ab}{2\epsilon}v^{\rm r}(1,t)}{1 + e^{\frac{ab}{2\epsilon}}v^{\rm r}(1,t)},\tag{18}$$

where

$$v^{r}(x,t) = \sum_{k=0}^{\infty} \frac{1}{\epsilon^{k}} \frac{(x-x_{0})^{2k}}{(2k)!} \sum_{m=0}^{k} \binom{k}{m} \left(\frac{a^{2}b^{2}}{4\epsilon}\right)^{k-m} \\ \times y^{r}_{1,v}{}^{(m)}(t) + \sum_{k=0}^{\infty} \frac{1}{\epsilon^{k}} \frac{(x-x_{0})^{2k+1}}{(2k+1)!} \\ \times \sum_{m=0}^{k} \binom{k}{m} \left(\frac{a^{2}b^{2}}{4\epsilon}\right)^{k-m} y^{r}_{2,v}{}^{(m)}(t)$$
(19)

$$y_{1,v}^{r}(t) = e^{-\frac{ab}{2\epsilon}x_{0}} \left(e^{-\frac{a}{\epsilon}y_{1}^{r}(t)} - 1 \right)$$
(20)

$$y_{2,v}^{\mathbf{r}}(t) = e^{-\frac{ab}{2\epsilon}x_0} \left(-\frac{a}{\epsilon} e^{-\frac{a}{\epsilon}y_1^{\mathbf{r}}(t)} y_2^{\mathbf{r}}(t) -\frac{ab}{2\epsilon} \left(e^{-\frac{a}{\epsilon}y_1^{\mathbf{r}}(t)} - 1 \right) \right),$$
(21)

satisfy the boundary value problem (1)–(3) and, in particular, $u^{r}(x_{0},t) = y_{1}^{r}(t)$ and $u_{x}^{r}(x_{0},t) = y_{2}^{r}(t)$.

Proof Via transformations (4) and (10), in order to generate the desired trajectory $u^{r}(x,t)$ and to provide the feedforward laws $U_{0}^{r}(t)$, $U_{1}^{r}(t)$, which achieve $u^{r}(x_{0},t) = y_{1}^{r}(t)$ and $u_{x}^{r}(x_{0},t) = y_{2}^{r}(t)$, it is sufficient to generate $v^{r}(x,t)$ that satisfies (11) with

$$v^{r}(x_{0},t) = y^{r}_{1,v}(t)$$
 (22)

$$v_x^{\rm r}(x_0,t) = y_{2,v}^{\rm r}(t),$$
 (23)

where $y_{1,v}^{r}(t)$ and $y_{2,v}^{r}(t)$ are defined in (20) and (21), respectively. The feedforward laws $U_{0}^{r}(t)$, $U_{1}^{r}(t)$ are then given combining (12), (13) with (14), (15) and (5), (6). Moreover, $v^{r}(x,t)$ should be restricted appropriately such that (16) and (17) are well-posed, which holds true whenever

$$\sup_{x \in [0,1]} |v^{\mathbf{r}}(x,t)| < \bar{c}e^{-\left|\frac{ab}{2\epsilon}\right|}, \quad \text{for all } t \ge t_0,$$
(24)

for some constant $\bar{c} \in (0, 1)$, in addition to $v_x^{\mathbf{r}}(x, t)$ being bounded for all $x \in [0, 1]$ and $t \ge t_0$.

Since system (11)–(13) is in the form of a linear diffusionadvection PDE we postulate the reference trajectory $v^{\rm r}$ in the form, see, e.g., [34], [37], [38]

$$v^{r}(x,t) = \sum_{k=0}^{\infty} \alpha_{k}(t) \frac{(x_{0}-x)^{k}}{k!},$$
(25)

where the functions $\alpha_k(t)$, k = 0, 1, ... are yet to be determined in order for (25) to satisfy (11) as well as (22) and (23). Substituting (25) into (11) we arrive at the following recursive relation for α 's

$$\alpha_{k+2}(t) = \frac{1}{\epsilon} \left(\dot{\alpha}_k(t) + \frac{a^2 b^2}{4\epsilon} \alpha_k(t) \right)$$
(26)

$$\alpha_0(t) = y_{1,v}^{\rm r}(t) \tag{27}$$

$$\alpha_1(t) = -y_{2,v}^{\rm r}(t), \tag{28}$$

and thus, (25) may be written as in (19), see, e.g., [34], [37], [38]. Employing the results in, for example, [37] (Remark 4), one can conclude that the series (19) is convergent (with an infinite radius of convergence) provided that $y_{1,v}^{\rm r}(t)$ and $y_{2,v}^{\rm r}(t)$ belong to $G_{F_1^*,M_1^*,\gamma}([0,+\infty))$ for $1 \leq \gamma < 2$, for some positive constants F_1^* and M_1^* .

We derive next explicit Gevrey-type estimates for $y_{1,v}^{r}(t)$ and $y_{2,v}^{r}(t)$ as, in order to guarantee that condition (24) holds, one has to guarantee that, in addition to the functions $y_{1,v}^{r}(t)$ and $y_{2,v}^{r}(t)$ belonging to $G_{F_{1}^{*},M_{1}^{*},\gamma}([0,+\infty))$ for $1 \leq \gamma < 2$, that the constant F_{1}^{*} may be chosen sufficiently small when F is sufficiently small. Toward that end, from Lemmas A.1 and A.2 in Appendix A we obtain that

$$\sup_{t \ge 0} \left| y_{1,v}^{r}^{(n)}(t) \right| \le \bar{F}_1 \bar{M}_1^n (n!)^{\gamma}, \quad \text{for all } n = 0, 1, \dots$$
(29)
$$\sup_{t \ge 0} \left| y_{2,v}^{r}^{(n)}(t) \right| \le \bar{F}_2 \bar{M}_2^n (n!)^{\gamma}, \quad \text{for all } n = 0, 1, \dots,$$
(30)

where

$$\bar{F}_1 = F \frac{|a|}{\epsilon} e^{F \frac{|a|}{\epsilon}} e^{-\frac{ab}{2\epsilon}x_0}$$
(31)

$$\bar{M}_1 = M e^{F\frac{|a|}{\epsilon}} \tag{32}$$

$$\bar{F}_2 = F \frac{|a|}{\epsilon} e^{F \frac{|a|}{\epsilon}} e^{-\frac{ab}{2\epsilon} x_0} \left(e^{-F \frac{|a|}{\epsilon}} + \frac{|ab|}{2\epsilon} + F \frac{|a|}{\epsilon} \right)$$
(33)

$$\bar{M}_2 = \left(1 + F \frac{|a|}{\epsilon} e^{F \frac{|a|}{\epsilon}}\right) \bar{M}_1, \tag{34}$$

and hence, one can choose $F_1^* = F \frac{|a|}{\epsilon} e^{F \frac{|a|}{\epsilon}} e^{-\frac{ab}{2\epsilon}x_0} \times \max\left\{1, e^{-F \frac{|a|}{\epsilon}} + \frac{|ab|}{2\epsilon} + F \frac{|a|}{\epsilon}\right\}$ and $M_1^* = \bar{M}_2$. Consequently, series (19) is convergent. Moreover, combining (19) and (29), (30) we get that

$$|v^{\mathrm{r}}(x,t)| \leq \bar{F}_{1} \sum_{k=0}^{\infty} \frac{1}{\epsilon^{k}} (k!)^{\gamma-2} \left(\frac{a^{2}b^{2}}{4\epsilon} + \bar{M}_{1}\right)^{k} + \bar{F}_{2} \sum_{k=0}^{\infty} \frac{1}{\epsilon^{k}} (k!)^{\gamma-2} \left(\frac{a^{2}b^{2}}{4\epsilon} + \bar{M}_{2}\right)^{k}, \quad (35)$$

where we used the fact that $(k!)^2 \leq (2k)!$. For all $x \in [0, 1]$

the general term, say ζ_k , in the first series satisfies

$$\left|\frac{\zeta_{k+1}}{\zeta_k}\right| = \frac{1}{\epsilon} \left(\frac{a^2 b^2}{4\epsilon} + \bar{M}_1\right) (k+1)^{\gamma-2}, \qquad (36)$$

and thus, since $\gamma < 2$, we conclude that $\lim_{k\to\infty} \left| \frac{\zeta_{k+1}}{\zeta_k} \right| = 0 < 1$, which in turn implies, employing D'Alembert's criterion, that the infinite sum converges to a positive number, say l_1 . Similarly, the second infinite sum converges to a positive number, say l_2 . Therefore, from (35) we arrive at

$$|v^{\mathbf{r}}(x,t)| \le \max\{F_1, F_2\} (l_1 + l_2),$$

for all $x \in [0,1]$ and $t \ge t_0$, (37)

and hence, by choosing μ_1 such that $\max\left\{\bar{F}_1, \bar{F}_2\right\}(l_1 + l_2) < \bar{c}e^{-\left|\frac{ab}{2c}\right|}$, for some constant $\bar{c} \in (0, 1)$, which, according to relations (31), (33) is always possible (note that l_1, l_2 are continuous functions of F since the two series in (35) converge uniformly and from (32), (34) it follows that \bar{M}_1, \bar{M}_2 are continuous with respect to F), condition (24) is satisfied. It follows from (16) that $u^r(x,t)$ is uniformly bounded with respect to time and spatial variable. The uniform bounded-ness, with respect to time and spatial variable. The uniform bounded-ness, with respect to time and spatial variable, of $v_x^r(x,t)$, $v_{xx}^r(x,t)$, and $v_t^r(x,t)$, which, from (16) and (24), imply the uniform boundedness of $u_x^r(x,t), u_{xx}^r(x,t)$, and $u_t^r(x,t)$, follow by differentiating (19) and employing almost identical arguments (see also, e.g., Section 3 in [34]). \Box

Example 1 Consider system (1)–(3) with a = -1, b = 0 and assume that the desired reference trajectories are $y_1^{\rm r}(t) = 0$ and $y_2^{\rm r}(t) = d\sin(t)$, where d > 0. For sufficiently small d the conditions of Theorem 1 are satisfied. The reference trajectory as well as the reference inputs are given by

$$u^{r}(x,t) = \epsilon \ln (1+g_{1}(x,t))$$

$$g_{1}(x,t) = \frac{d}{2\sqrt{\epsilon}} e^{\frac{x-x_{0}}{\sqrt{2\epsilon}}} \sin \left(t + \frac{x-x_{0}}{\sqrt{2\epsilon}} - \frac{\pi}{4}\right)$$

$$-\frac{d}{2\sqrt{\epsilon}} e^{\frac{x_{0}-x}{\sqrt{2\epsilon}}} \sin \left(t + \frac{x_{0}-x}{\sqrt{2\epsilon}} - \frac{\pi}{4}\right)$$
(39)

$$U_{0}^{r}(t) = \frac{d}{2} \frac{e^{-\frac{x_{0}}{\sqrt{2\epsilon}}} \sin\left(t - \frac{x_{0}}{\sqrt{2\epsilon}}\right)}{1 + g_{1}(0, t)} + \frac{d}{2} \frac{e^{\frac{x_{0}}{\sqrt{2\epsilon}}} \sin\left(t + \frac{x_{0}}{\sqrt{2\epsilon}}\right)}{1 + g_{1}(0, t)}$$
(40)

$$U_{1}^{r}(t) = \frac{d}{2} \frac{e^{\frac{1-x_{0}}{\sqrt{2\epsilon}}} \sin\left(t + \frac{1-x_{0}}{\sqrt{2\epsilon}}\right)}{1+g_{1}(1,t)} + \frac{d}{2} \frac{e^{\frac{x_{0}-1}{\sqrt{2\epsilon}}} \sin\left(t + \frac{x_{0}-1}{\sqrt{2\epsilon}}\right)}{1+g_{1}(1,t)},$$
(41)

where we also used the fact that $\sin(y) - \cos(y) = \sqrt{2}\sin\left(y - \frac{\pi}{4}\right)$, for any $y \in \mathbb{R}$. In Fig. 1 we show the generated trajectory u^r as well as its spatial derivative u_x^r .

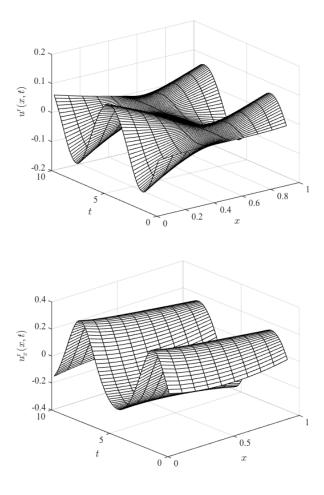


Fig. 1. Functions (38)–(41) that solve the nonlinear trajectory generation problem for system (1)–(3) with a = -1, b = 0, and $\epsilon = 0.5$, with reference trajectories $y_1^{\rm r}(t) = 0$ and $y_2^{\rm r}(t) = 0.25 \sin(t)$, for $x_0 = \frac{1}{2}$.

To see that the functions defined in (38)–(41) solve the nonlinear trajectory generation problem note first that relation (19) in the present case becomes

$$v^{\rm r}(x,t) = \frac{d}{\epsilon} \sum_{k=0}^{\infty} \frac{1}{\epsilon^k} \frac{(x-x_0)^{2k+1}}{(2k+1)!} \sin^{(k)}(t).$$
(42)

Using the facts that $\sin(t) = \frac{1}{2j} (e^{jt} - e^{-jt}), j = \frac{1}{2} (1+j)^2$, and $-j = \frac{1}{2} (1-j)^2$ we obtain

$$v^{\mathrm{r}}(x,t) = \frac{d}{2j\epsilon} \sum_{k=0}^{\infty} \frac{1}{\epsilon^{k}} \frac{\left(x-x_{0}\right)^{2k+1}}{(2k+1)!} \left(\frac{1}{2^{k}} \left(1+j\right)^{2k} e^{jt} -\frac{1}{2^{k}} \left(1-j\right)^{2k} e^{-jt}\right),$$
(43)

and hence, employing the power series expansion for the

hyperbolic sine we arrive at

$$v^{\mathrm{r}}(x,t) = \frac{d}{\sqrt{2\epsilon_j}} \left(\frac{1}{1+j} e^{jt} \mathrm{sinh}\left(\frac{(x-x_0)\left(1+j\right)}{\sqrt{2\epsilon}}\right) - \frac{1}{1-j} e^{-jt} \mathrm{sinh}\left(\frac{(x-x_0)\left(1-j\right)}{\sqrt{2\epsilon}}\right) \right).$$
(44)

Performing some tedious algebraic manipulations we get

$$v^{\mathrm{r}}(x,t) = \frac{d}{2\sqrt{\epsilon}} e^{\frac{x-x_0}{\sqrt{2\epsilon}}} \sin\left(t + \frac{x-x_0}{\sqrt{2\epsilon}} - \frac{\pi}{4}\right) -\frac{d}{2\sqrt{\epsilon}} e^{\frac{x_0-x}{\sqrt{2\epsilon}}} \sin\left(t + \frac{x_0-x}{\sqrt{2\epsilon}} - \frac{\pi}{4}\right).$$
(45)

Equations (38)-(41) are then derived combining (45) with (16)-(18).

4 Bilateral Full-State Feedback Boundary Control Design

Having available the reference trajectory for system (1)–(3), in this section, we design the boundary feedback laws that stabilize the desired reference trajectory for any initial condition. We start deriving the dynamics of the error between the actual and the reference states. We then introduce a feedback linearizing transformation for the tracking error's dynamics, which, in turn, enables us to design full-state feedback, boundary control laws utilizing infinite-dimensional backstepping for linear systems.

4.1 Tracking error dynamics and motivation for control

We define the error variables

$$\tilde{u}(x,t) = u(x,t) - u^{\mathrm{r}}(x,t) \tag{46}$$

$$U_0(t) = U_0(t) - U_0^{\rm r}(t) \tag{47}$$

$$U_1(t) = U_1(t) - U_1^{\rm r}(t).$$
(48)

Differentiating (46) with respect to t and x, using the fact that $u^{r}(x,t)$ satisfies system (1)–(3) we get that \tilde{u} satisfies the following system

$$\tilde{u}_{t}(x,t) = \epsilon \tilde{u}_{xx}(x,t) - a \tilde{u}_{x}(x,t) (b + \tilde{u}_{x}(x,t))
-2a u_{x}^{r}(x,t) \tilde{u}_{x}(x,t)$$

$$\tilde{u}_{x}(0,t) = \tilde{U}_{0}(t)$$
(49)
(50)

$$\tilde{u}_x(1,t) = \tilde{U}_1(t). \tag{51}$$

A feedback control design is needed to asymptotically stabilize the origin of (49)–(51). To see this note that the zero solution of (49)–(51) is not asymptotically stable since any constant could be an equilibrium of (49)–(51).

4.2 Feedback linearizing transformation for the tracking error dynamics

Guided from the feedback linearizing transformation (4) we define

$$\tilde{\bar{v}}(x,t) = e^{-\frac{a}{\epsilon}\tilde{u}(x,t)} - 1,$$
(52)

which it is readily shown that satisfies the following PDE

$$\tilde{\bar{v}}_t(x,t) = \epsilon \tilde{\bar{v}}_{xx}(x,t) - a \left(b + 2u_x^{\rm r}(x,t)\right) \tilde{\bar{v}}_x(x,t)$$
(53)

$$\tilde{\bar{v}}_x(0,t) = \tilde{\bar{V}}_0(t) \tag{54}$$

$$\tilde{\bar{v}}_x(1,t) = \bar{V}_1(t),\tag{55}$$

where we choose

$$\tilde{U}_0(t) = -\frac{\epsilon}{a} e^{\frac{a}{\epsilon} \tilde{u}(0,t)} \tilde{\tilde{V}}_0(t)$$
(56)

$$\tilde{U}_1(t) = -\frac{\epsilon}{a} e^{\frac{a}{\epsilon} \tilde{u}(1,t)} \tilde{\bar{V}}_1(t),$$
(57)

and $\tilde{V}_0(t)$, $\tilde{V}_1(t)$ are new control variables. With the additional transformation (see also Fig. 2)

$$\tilde{v}(x,t) = \tilde{\tilde{v}}(x,t)e^{-\frac{ab}{2\epsilon}x - \frac{a}{\epsilon}u^{r}(x,t)},$$
(58)

and selecting the control variables $\tilde{V}_0(t), \tilde{V}_1(t)$ as

$$\bar{\tilde{V}}_{0}(t) = e^{\frac{a}{\epsilon} u^{\mathrm{r}}(0,t)} \tilde{V}_{0}(t) + \frac{a}{\epsilon} \left(\frac{b}{2} + u^{\mathrm{r}}_{x}(0,t)\right) \left(e^{-\frac{a}{\epsilon}\tilde{u}(0,t)} - 1\right)$$
(59)

$$\tilde{\tilde{V}}_{1}(t) = e^{\frac{ab}{2\epsilon} + \frac{a}{\epsilon}u^{\mathrm{r}}(1,t)}\tilde{V}_{1}(t)
+ \frac{a}{\epsilon}\left(\frac{b}{2} + u_{x}^{\mathrm{r}}(1,t)\right)\left(e^{-\frac{a}{\epsilon}\tilde{u}(1,t)} - 1\right),$$
(60)

we arrive at the following system

$$\tilde{v}_t(x,t) = \epsilon \tilde{v}_{xx}(x,t) - \frac{a^2 b^2}{4\epsilon} \tilde{v}(x,t)$$
(61)

$$\tilde{v}_x(0,t) = \tilde{V}_0(t) \tag{62}$$

$$\tilde{v}_x(1,t) = \tilde{V}_1(t),\tag{63}$$

where the control variables $\tilde{V}_0(t)$ and $\tilde{V}_1(t)$ are chosen later on (in Section 4.3) via the backstepping methodology.

Note that system (61)–(63), besides being linear, does not incorporate any spatially- or time-dependent terms, which may be the case when considering trajectory tracking problems for nonlinear systems. This is possible here because the overall feedback linearizing transformation (58) may be expressed as the difference of two nonlinear functions of uand $u^{\rm r}$, which both satisfy the linear PDE (11) (or, equivalently, (61)) since both u and $u^{\rm r}$ satisfy (1). Moreover, relations (62), (63) are derived differentiating (58) with respect to x and using (54), (55) as well as defining the new control inputs \tilde{V}_0 , \tilde{V}_1 according to (59), (60).

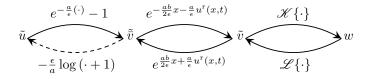


Fig. 2. The interconnections between \tilde{u} , $\tilde{\tilde{v}}$, \tilde{v} , and w involved in transformations (52), (58), and (79). The operators $\mathscr{H}\{\cdot\}$ and $\mathscr{L}\{\cdot\}$ are defined as $\mathscr{H}\{\tilde{v}\}(x) = \tilde{v}(x) - \int_{-x+1}^{x} k(x,y)\tilde{v}(y)dy$ and $\mathscr{L}\{w\}(x) = w(x) + \int_{-x+1}^{x} l(x,y)w(y)dy$ respectively. The leftmost transformation (i.e., transformation (52)) is only locally invertible.

4.3 Bilateral boundary control design

Exploiting the fact that the \tilde{v} variable satisfies the linear diffusion-advection PDE (61)–(63) we design the boundary feedback laws as [50]

$$\tilde{V}_{0}(t) = k(0,0)\,\tilde{v}(0,t) - \int_{0}^{1} k_{x}(0,\xi)\,\tilde{v}(\xi,t)\,d\xi$$
(64)

$$\tilde{V}_{1}(t) = k (1,1) \,\tilde{v} (1,t) + \int_{0}^{1} k_{x} (1,\xi) \,\tilde{v} (\xi,t) \,d\xi, \qquad (65)$$

where the kernel $k(x,\xi)$ is given explicitly, for (x,ξ) in the domain $D = D_1 \cup D_2$, where $D_1 = \{(x,\xi) : \frac{1}{2} \le x \le 1, -x+1 \le \xi \le x\}$ and $D_2 = \{(x,\xi) : 0 \le x \le \frac{1}{2}, x \le \xi \le 1-x\}$, by

$$k(x,\xi) = -\frac{1}{2}\sqrt{\frac{c_1}{\epsilon}} \frac{I_1\left(\sqrt{\frac{c_1}{\epsilon}}\left(\left(x - \frac{1}{2}\right)^2 - \left(\xi - \frac{1}{2}\right)^2\right)\right)}{\sqrt{\left(x - \frac{1}{2}\right)^2 - \left(\xi - \frac{1}{2}\right)^2}} \times (x + \xi - 1),$$
(66)

with I_1 denoting the modified Bessel function of the first kind of first order. Combining (56), (57) and (59), (60) with (64), (65) the boundary feedback laws in the original variables are written via (52), (58) as

$$U_{0}(t) = -\frac{\epsilon}{a} e^{\frac{a}{\epsilon} \tilde{u}(0,t)} \left(\left(k\left(0,0\right) + \frac{ab}{2\epsilon} \right) \left(e^{-\frac{a}{\epsilon} \tilde{u}(0,t)} - 1 \right) - e^{\frac{a}{\epsilon} u^{r}(0,t)} \int_{0}^{1} k_{x}\left(0,\xi\right) e^{-\frac{ab}{2\epsilon}\xi - \frac{a}{\epsilon} u^{r}(\xi,t)} \times \left(e^{-\frac{a}{\epsilon} \tilde{u}(\xi,t)} - 1 \right) d\xi \right) + U_{0}^{r}(t) e^{\frac{a}{\epsilon} \tilde{u}(0,t)}$$

$$(67)$$

$$U_{1}(t) = -\frac{\epsilon}{a} e^{\frac{a}{\epsilon} \tilde{u}(1,t)} \left(\left(k\left(1,1\right) + \frac{ab}{2\epsilon} \right) \left(e^{-\frac{a}{\epsilon} \tilde{u}(1,t)} - 1 \right) \right. \\ \left. + e^{\frac{ab}{2\epsilon} + \frac{a}{\epsilon} u^{\mathrm{r}}(1,t)} \int_{0}^{1} k_{x}\left(1,\xi\right) e^{-\frac{ab}{2\epsilon}\xi - \frac{a}{\epsilon} u^{\mathrm{r}}(\xi,t)} \right. \\ \left. \times \left(e^{-\frac{a}{\epsilon} \tilde{u}(\xi,t)} - 1 \right) d\xi \right) + U_{1}^{\mathrm{r}}(t) e^{\frac{a}{\epsilon} \tilde{u}(1,t)}, \tag{68}$$

where $U_0^{\rm r}(t)$ and $U_1^{\rm r}(t)$ are defined in (17) and (18), respectively, with the error variable \tilde{u} being defined in (46) and the reference trajectory $u^{\rm r}$ being defined in (16).

5 Trajectory Tracking Under Full-State Feedback

In order to show asymptotic stability of the closed-loop system, under the full-state feedback laws, in the original variable \tilde{u} we have to ensure that the linearizing transformation (52) is invertible. The inverse of transformation (52) is given by (see also Fig. 2)

$$\tilde{u}(x,t) = -\frac{\epsilon}{a} \ln\left(\tilde{v}(x,t) + 1\right),\tag{69}$$

which is well-defined when the initial conditions and solutions of the system satisfy for some $c \in (0, 1]$

$$\sup_{x \in [0,1]} \left| \tilde{\tilde{v}}(x,t) \right| < c, \quad \text{for all } t \ge t_0.$$

$$\tag{70}$$

Due to the feasibility condition (70), only a local stability result can be obtained, which is stated next.

Theorem 2 Consider a closed-loop system consisting of the plant (1)–(3) and the control laws (67), (68). Under the conditions of Theorem 1 for the reference outputs, there exist a positive constant μ and a class \mathcal{KL} function β such that for all initial conditions $u_0 \in H^2(0, 1)$ which are compatible with the feedback laws (67), (68) and which satisfy

$$\|\tilde{u}(t_0)\|_{H^1} < \mu,\tag{71}$$

the following holds

$$\|\tilde{u}(t)\|_{H^1} \le \beta \left(\|\tilde{u}(t_0)\|_{H^1}, t-t_0\right), \text{ for all } t \ge t_0.$$
 (72)

Moreover, the closed-loop system has a unique solution $u \in C([t_0,\infty); H^2(0,1))$ with $u \in C^{2,1}([0,1] \times (t_0,\infty))$.

The proof of Theorem 2 is based on the following three lemmas whose proofs can be found in Appendix B. Note that the compatibility conditions in the statement of Theorem 2 are the following

$$u_{0}'(0) = -\frac{\epsilon}{a} e^{\frac{a}{\epsilon}(u_{0}(0) - u^{r}(0,t_{0}))} \left(\left(k\left(0,0\right) + \frac{ab}{2\epsilon} \right) \right)$$

$$\times \left(e^{-\frac{a}{\epsilon}(u_{0}(0) - u^{r}(0,t_{0}))} - 1 \right) - e^{\frac{a}{\epsilon}u^{r}(0,t_{0})}$$

$$\times \int_{0}^{1} k_{x}\left(0,\xi\right) e^{-\frac{ab}{2\epsilon}\xi} \left(e^{-\frac{a}{\epsilon}u_{0}(\xi)} - e^{-\frac{a}{\epsilon}u^{r}(\xi,t_{0})} \right)$$

$$\times d\xi + u_{x}^{r}\left(0,t_{0}\right) e^{\frac{a}{\epsilon}(u_{0}(0) - u^{r}(0,t_{0}))}$$
(73)

$$u_{0}'(1) = -\frac{\epsilon}{a} e^{\frac{a}{\epsilon}(u_{0}(1) - u^{r}(1, t_{0}))} \left(\left(k\left(1, 1\right) + \frac{ab}{2\epsilon} \right) \times \left(e^{-\frac{a}{\epsilon}(u_{0}(1) - u^{r}(1, t_{0}))} - 1 \right) + e^{\frac{ab}{2\epsilon} + \frac{a}{\epsilon}u^{r}(1, t_{0})}$$

$$\times \int_{0}^{1} k_{x}(1,\xi) e^{-\frac{ab}{2\epsilon}\xi - \frac{a}{\epsilon}u^{r}(\xi,t_{0})} \\ \times \left(e^{-\frac{a}{\epsilon}(u_{0}(\xi) - u^{r}(\xi,t_{0}))} - 1\right) d\xi \right) \\ + u_{x}^{r}(1,t_{0}) e^{\frac{a}{\epsilon}(u_{0}(1) - u^{r}(1,t_{0}))}.$$
(74)

Lemma 1 There exists a class \mathcal{K}_{∞} function α_1 such that if $\tilde{u} \in H^1(0, 1)$ then $\tilde{\tilde{v}} \in H^1(0, 1)$ and the following holds

$$\|\tilde{\tilde{v}}(t)\|_{H^1} \le \alpha_1 \left(\|\tilde{u}(t)\|_{H^1}\right).$$
(75)

Lemma 2 For all solutions of the system that satisfy (70) for some 0 < c < 1, if $\tilde{v} \in H^1(0, 1)$ then $\tilde{u} \in H^1(0, 1)$ and the following holds

$$\|\tilde{u}(t)\|_{H^1} \le \frac{\epsilon}{|a|(1-c)} \|\tilde{\tilde{v}}(t)\|_{H^1}.$$
(76)

Lemma 3 Under the conditions of Theorem 1 for the reference outputs, if $\tilde{v} \in H^1(0, 1)$ then $\tilde{v} \in H^1(0, 1)$ and there exists a positive constant ξ_1 such that the following holds

$$\|\tilde{v}(t)\|_{H^1} \le \xi_1 \|\tilde{\bar{v}}(t)\|_{H^1}.$$
(77)

In reverse, if $\tilde{v} \in H^1(0,1)$ then $\tilde{\tilde{v}} \in H^1(0,1)$ and there exists a positive constant ξ_2 such that the following holds

$$\|\tilde{\tilde{v}}(t)\|_{H^1} \le \xi_2 \|\tilde{v}(t)\|_{H^1}.$$
(78)

Proof of Theorem 2 We start by considering the following backstepping transformation, which is introduced in [50] (see also Fig. 2)

$$w(x,t) = \tilde{v}(x,t) - \int_{-x+1}^{x} k(x,\xi) \,\tilde{v}(\xi,t) \,d\xi,$$
(79)

where k is defined in (66). Transformation (79), together with the control laws (64), (65), map system (61)–(63) to $[50]^2$

$$w_t(x,t) = \epsilon w_{xx}(x,t) - \left(\frac{a^2b^2}{4\epsilon} + c_1\right)w(x,t)$$
(80)

$$w_x(0,t) = 0 \tag{81}$$

$$w_x(1,t) = 0,$$
 (82)

where $c_1 > 0$ is arbitrary. The backstepping transformation (79) is invertible with inverse that may be expressed as

$$\tilde{v}(x,t) = w(x,t) + \int_{-x+1}^{x} l(x,\xi) w(\xi,t) d\xi,$$
(83)

 $^{^2}$ In order to become clear how the results from [50] are employed we provide additional details in Appendix C.

which follows specializing the results in [51] to the present case 3 (see also the discussion in [50]), where 4

$$l(x,\xi) = -\frac{1}{2}\sqrt{\frac{c_1}{\epsilon}} \frac{J_1\left(\sqrt{\frac{c_1}{\epsilon}\left(\left(x-\frac{1}{2}\right)^2 - \left(\xi-\frac{1}{2}\right)^2\right)}\right)}{\sqrt{\left(x-\frac{1}{2}\right)^2 - \left(\xi-\frac{1}{2}\right)^2}} \times (x+\xi-1),$$
(84)

with J_1 being the first-order Bessel function of the first kind. Having defined the backstepping transformation and its inverse it is shown, specializing the results in [51] (Section 6.3), that there exist positive constants m_1 and m_2 such that

$$\|w(t)\|_{H^1} \le m_1 \|\tilde{v}(t)\|_{H^1} \tag{85}$$

$$\|\tilde{v}(t)\|_{H^1} \le m_2 \|w(t)\|_{H^1}.$$
(86)

Defining the Lyapunov functional

$$S_1(t) = \frac{1}{2} \int_0^1 w(x,t)^2 dx + \frac{1}{2} \int_0^1 w_x(x,t)^2 dx, \qquad (87)$$

we get along the solutions of the "target" system (80)–(82) that $\dot{S}_1(t) \leq -2\left(c_1 + \frac{a^2b^2}{4\epsilon}\right)S_1(t)$, where we took the L^2 -inner product of (80) with w, w_{xx} and performed one step of integration by parts. Using (85), (86), we get for all $t \geq t_0$

$$\|\tilde{v}(t)\|_{H^1} \le m_1 m_2 \sqrt{2} \|\tilde{v}(t_0)\|_{H^1} e^{-\left(c_1 + \frac{a^2 b^2}{4\epsilon}\right)(t-t_0)}, \quad (88)$$

and hence, from Lemma 3, we conclude that there exists a constant ν_4 such that for all $t \ge t_0$

$$\|\tilde{\tilde{v}}(t)\|_{H^{1}} \le \nu_{4} \|\tilde{\tilde{v}}(t_{0})\|_{H^{1}} e^{-\left(c_{1} + \frac{a^{2}b^{2}}{4\epsilon}\right)(t-t_{0})}.$$
(89)

From Lemma 1, estimate (89) implies that one can choose μ in (71) sufficiently small, in fact, such that $\mu \leq \alpha_1^{-1} \left(\frac{c}{2\nu_4}\right)$, in order for relation $\|\tilde{\tilde{v}}(t)\|_{H^1} < \frac{c}{2}$, for some 0 < c < 1, to hold for all $t \geq t_0$. Hence, since $\sup_{x \in [0,1]} |\tilde{\tilde{v}}(x,t)| \leq 2\|\tilde{\tilde{v}}(t)\|_{H^1}$, for any $\tilde{v} \in H^1(0,1)$, we conclude that condition (70), for some 0 < c < 1, is satisfied. Estimate (72) is then obtained, employing Lemma 2 and combining estimate (89) with estimates (75), (76), with $\beta(s, t - t_0) = \frac{\nu_4 \epsilon}{|a|(1-c)}\alpha_1(s) e^{-\left(c_1 + \frac{a^2 b^2}{4\epsilon}\right)(t-t_0)}$.

We study next the well-posedness of the closed-loop system. We start with the target system (80)–(82). Since from

(66) we get that $k \in C^2(D)$, from transformation (83) it follows, using the fact that $\tilde{v}_0 \in H^2(0,1)$ (which follows, in a similar way to the derivation of estimates (75), (77), from (52), (58) exploiting the regularity assumption on u_0 and the regularity properties of the reference trajectory $u^{r}(t_{0})$ in Theorem 1) and the compatibility conditions, that $w_0 \in H^2(0,1)$ satisfies the compatibility conditions $w'_0(0) = w'_0(1) = 0$. Therefore, from (80)–(82) it is shown, see, for example, [9], that there exists a unique $w \in C([t_0,\infty); H^2(0,1))$. The inverse transformation (83) and the fact that $l \in C^2(D)$ (which follows from expression (84)) guarantee the existence and uniqueness of $\tilde{v} \in C([t_0,\infty); H^2(0,1))$. Using (52), (58) it follows that $\tilde{u}(x,t) = -\frac{\epsilon}{a} \log \left(\tilde{v}(x,t) e^{\frac{ab}{2\epsilon} + \frac{a}{\epsilon} u^{r}(x,t)} + 1 \right)$, and hence, in a similar way to the derivation of estimates (76), (78), the regularity properties of u^{r} and condition (70) guarantee the existence and uniqueness of $u \in C([t_0, \infty); H^2(0, 1))$. Employing similar arguments, with [9] (see also, e.g., [32]) it is shown that $u \in C^{2,1}([0,1] \times (t_0,\infty))$. \Box

6 Nonlinear Observer and Output Feedback Law Designs

In this section, we design a nonlinear observer to estimate the state $\tilde{u}(x)$, $x \in [0, 1]$, which may be employed in the full-state feedback laws (67), (68) giving rise to an observerbased output-feedback design or, it may be utilized independently when the goal is only state estimation. The observer utilizes measurements from both ends of the spatial domain. Furthermore, we also present static, collocated output-feedback controllers, which, however, cannot achieve an arbitrary decay rate.

6.1 Observer design

Exploiting the convenient form of system (61)–(63) we introduce the following observer

$$\hat{\tilde{v}}_{t}(x,t) = \epsilon \hat{\tilde{v}}_{xx}(x,t) - \frac{a^{2}b^{2}}{4\epsilon} \hat{\tilde{v}}(x,t) + p_{2}(x) \\
\times \left(\left(e^{-\frac{a}{\epsilon} \tilde{u}(0,t)} - 1 \right) e^{-\frac{a}{\epsilon} u^{r}(0,t)} - \hat{\tilde{v}}(0,t) \right) \\
+ p_{1}(x) \left(\left(e^{-\frac{a}{\epsilon} \tilde{u}(1,t)} - 1 \right) \\
\times e^{-\frac{ab}{2\epsilon} - \frac{a}{\epsilon} u^{r}(1,t)} - \hat{\tilde{v}}(1,t) \right) \tag{90}$$

$$\hat{\tilde{v}}_{x}(0,t) = \tilde{V}_{0}(t) + p_{00} \left(\left(e^{-\frac{a}{\epsilon} \tilde{u}(0,t)} - 1 \right) e^{-\frac{a}{\epsilon} u^{r}(0,t)} - \hat{\tilde{v}}(0,t) \right)$$

$$\hat{\tilde{v}}_{x}(1,t) = \tilde{V}_{1}(t) + p_{11} \left(\left(e^{-\frac{a}{\epsilon} \tilde{u}(1,t)} - 1 \right) e^{-\frac{ab}{2\epsilon} - \frac{a}{\epsilon} u^{r}(1,t)} \right)$$
(91)

$$\tilde{b}_{x}(1,t) = \tilde{V}_{1}(t) + p_{11} \left(\left(e^{-\frac{a}{\epsilon} \tilde{u}(1,t)} - 1 \right) e^{-\frac{ab}{2\epsilon} - \frac{a}{\epsilon} u^{r}(1,t)} - \hat{\tilde{v}}(1,t) \right).$$
(92)

The gains $p_2(x)$, $p_1(x)$, p_{00} , and p_{11} are designed via the backstepping methodology, specializing the results from

³ To see this, note that a one-dimensional ball is, in fact, an interval and, its boundary, i.e., a "zero-sphere" just consists of the two endpoints of the interval.

⁴ In terms of the $z = x - \frac{1}{2}$ and $y = \xi - \frac{1}{2}$ variables the inverse backstepping transformation (83) can be written as $\tilde{v}_1(z,t) = w_1(z,t) + \int_{-z}^{z} L(z,y) w_1(y,t) dy$, where $w_1(z,t) = w (z + \frac{1}{2},t)$, $\tilde{v}_1(z,t) = \tilde{v} (z + \frac{1}{2},t)$, and $L(z,y) = l (z + \frac{1}{2}, y + \frac{1}{2})$.

[51] to a one-dimensional spatial domain, as

$$p_2(x) = -\epsilon P_{\xi}(x,0) \tag{93}$$

$$p_1(x) = -\epsilon P_{\xi}(x, 1) \tag{94}$$

$$p_{00} = -P(0,0) \tag{95}$$

$$p_{11} = -P(1,1), \tag{96}$$

where the kernel P is given explicitly, for (x,ξ) in the domain $E = E_1 \cup E_2$, where $E_1 = \{(x,\xi) : \frac{1}{2} \le \xi \le 1, -\xi + 1 \le x \le \xi\}$ and $E_2 = \{(x,\xi) : 0 \le \xi \le \frac{1}{2}, \xi \le x \le 1 - \xi\}$, by

$$P(x,\xi) = -\frac{1}{2}\sqrt{\frac{c_2}{\epsilon}} \frac{I_1\left(\sqrt{\frac{c_2}{\epsilon}\left(\left(\xi - \frac{1}{2}\right)^2 - \left(x - \frac{1}{2}\right)^2\right)}\right)}{\sqrt{\left(\xi - \frac{1}{2}\right)^2 - \left(x - \frac{1}{2}\right)^2}} \times (\xi + x - 1),$$
(97)

where I_1 denotes the modified Bessel function of the first kind of first order and $c_2 > 0$ is arbitrary.

Note that observer (90)–(92) is a copy of the (linear) system (61)–(63) plus output injection, where the output-injection terms are linear in the state \tilde{v} , which can be seen using relations (52), (58) for x = 0 and x = 1.

6.2 Observer-based output feedback boundary control design

In order to employ the full-state feedback laws (67), (68), which may achieve an arbitrary decay rate for the closed-loop system, utilizing only boundary measurements, we first modify the control laws (64), (65) as

$$\tilde{V}_{0}(t) = k(0,0)\,\tilde{v}(0,t) - \int_{0}^{1} k_{x}(0,\xi)\,\hat{\tilde{v}}(\xi,t)\,d\xi$$
(98)

$$\tilde{V}_{1}(t) = k (1,1) \,\tilde{v} (1,t) + \int_{0}^{1} k_{x} (1,\xi) \,\hat{\tilde{v}} (\xi,t) \,d\xi, \qquad (99)$$

and hence, the control laws (67), (68) now become

$$U_{0}(t) = -\frac{\epsilon}{a} e^{\frac{a}{\epsilon} \tilde{u}(0,t)} \left(\left(k(0,0) + \frac{ab}{2\epsilon} \right) \left(e^{-\frac{a}{\epsilon} \tilde{u}(0,t)} - 1 \right) - e^{\frac{a}{\epsilon} u^{r}(0,t)} \int_{0}^{1} k_{x} \left(0,\xi \right) \hat{\tilde{v}} \left(\xi,t \right) d\xi \right) + U_{0}^{r}(t) e^{\frac{a}{\epsilon} \tilde{u}(0,t)}$$
(100)

$$U_{1}(t) = -\frac{\epsilon}{a} e^{\frac{a}{\epsilon} \tilde{u}(1,t)} \left(\left(k\left(1,1\right) + \frac{ab}{2\epsilon} \right) \left(e^{-\frac{a}{\epsilon} \tilde{u}(1,t)} - 1 \right) + e^{\frac{ab}{2\epsilon} + \frac{a}{\epsilon} u^{r}(1,t)} \int_{0}^{1} k_{x}\left(1,\xi\right) \hat{\tilde{v}}\left(\xi,t\right) d\xi \right) + U_{1}^{r}(t) e^{\frac{a}{\epsilon} \tilde{u}(1,t)}.$$
(101)

6.3 Static collocated output-feedback controllers

Provided that $b \neq 0$, the zero solution of system (61)–(63) is asymptotically stable when $\tilde{V}_0(t) = \tilde{V}_1(t) = 0$ for all $t \geq t_0$ (and hence, so is the zero solution of system (53)–(55) provided that u^r is uniformly bounded), i.e., when

$$U_{0}(t) = \frac{b}{2} \left(e^{\frac{a}{\epsilon} \tilde{u}(0,t)} - 1 \right) + U_{0}^{r}(t) e^{\frac{a}{\epsilon} \tilde{u}(0,t)}$$
(102)

$$U_{1}(t) = \frac{b}{2} \left(e^{\frac{a}{\epsilon} \tilde{u}(1,t)} - 1 \right) + U_{1}^{r}(t) e^{\frac{a}{\epsilon} \tilde{u}(1,t)},$$
(103)

which may be viewed as decentralized (in the sense that each controller requires measurements of the state at the same boundary), static output-feedback control laws. However, the convergence rate to the zero equilibrium of the closed-loop solution of system (61)–(63) under the control laws (102), (103) is not arbitrary (in contrast to the achievable decay rate under the full-state feedback laws (67), (68), which is arbitrary), but depends on the parameters of the system, namely a, b, and ϵ .

7 Trajectory Tracking Under Observer-Based Output Feedback

We next state and prove the following stability result for the closed-loop system, under the observer-based output feed-back law.

Theorem 3 Consider a closed-loop system consisting of system (1)–(3), the control laws (100), (101), and the observer (90)–(92) with (98), (99). Under the conditions of Theorem 1 for the reference outputs, there exist a positive constant μ^* and a class KL function β^* such that for all initial conditions $(u_0, \hat{v}_0) \in H^2(0, 1) \times H^2(0, 1)$ which are compatible with the control laws (98)–(101) and which satisfy

$$\|\tilde{u}(t_0)\|_{H^1} + \|\hat{\tilde{v}}(t_0)\|_{H^1} < \mu^*,$$
(104)

the following holds

$$\Omega(t) \le \beta^* \left(\Omega\left(t_0\right), t - t_0 \right), \quad \text{for all } t \ge t_0 \tag{105}$$

$$\Omega(t) = \|\tilde{u}(t)\|_{H^1} + \|\tilde{v}(t)\|_{H^1}.$$
(106)

Moreover, the closed-loop system has a unique solution $u, \hat{v} \in C([t_0, \infty); H^2(0, 1))$ with $u, \hat{v} \in C^{2,1}([0, 1] \times (t_0, \infty))$.

Proof of Theorem 3 The proof is divided into three parts.

Part 1: Backstepping transformation of the state estimation error

We start defining the state estimation error

$$e = \tilde{v} - \hat{\tilde{v}}.\tag{107}$$

Using relations (61)–(63) for the \tilde{v} system and relations (90)–(92) for the observer, we get with equations (52), (58) for x = 0 and x = 1 that the state estimation error e satisfies the PDE $e_t(x,t) = \epsilon e_{xx}(x,t) - \frac{a^2b^2}{4\epsilon}e(x,t) - p_2(x)e(0,t) - p_1(x)e(1,t)$ with boundary conditions $e_x(0,t) = -p_{00}e(0,t)$ and $e_x(1,t) = -p_{11}e(1,t)$. Since it turns out to be convenient to shift from the variable x to the variable $z = x - \frac{1}{2}$ (in order to make the connection with the results from [51] more clear), we re-write the error system as

$$\bar{e}_t(z,t) = \epsilon \bar{e}_{zz}(z,t) - \frac{a^2 b^2}{4\epsilon} \bar{e}(z,t) - \bar{p}_2(z) \bar{e}\left(-\frac{1}{2},t\right) - \bar{p}_1(z) \bar{e}\left(\frac{1}{2},t\right)$$
(108)

$$\bar{e}_z\left(-\frac{1}{2},t\right) = -p_{00}\bar{e}\left(-\frac{1}{2},t\right) \tag{109}$$

$$\bar{e}_z\left(\frac{1}{2},t\right) = -p_{11}\bar{e}\left(\frac{1}{2},t\right),\tag{110}$$

where we define $\bar{e}(z,t) = e\left(z+\frac{1}{2}\right)$ as well as $\bar{p}_2(z) = p_2\left(z+\frac{1}{2}\right)$ and $\bar{p}_1(z) = p_1\left(z+\frac{1}{2}\right)$. Consider the following transformation, which is derived specializing the result from [51] (Section 5) to the case of a one-dimensional spatial domain

$$\bar{e}(z,t) = \bar{w}(z,t) - \int_{z}^{\frac{1}{2}} p(z,y) \,\bar{w}(y,t) \,dy + \int_{-\frac{1}{2}}^{-z} p(z,y) \,\bar{w}(y,t) \,dy, \quad 0 \le z \le \frac{1}{2}$$
(111)
$$\bar{e}(z,t) = \bar{w}(z,t) + \int_{-\frac{1}{2}}^{z} p(z,y) \,\bar{w}(y,t) \,dy - \int_{-z}^{\frac{1}{2}} p(z,y) \,\bar{w}(y,t) \,dy, \quad -\frac{1}{2} \le z \le 0,$$
(112)

where

$$p(z,y) = P\left(z + \frac{1}{2}, y + \frac{1}{2}\right),$$
 (113)

and the kernel P is defined in (97). From [51] (Section 5) it follows⁵ that transformation (111), (112) maps the following system into (108)–(110)

$$\bar{w}_t(z,t) = \epsilon \bar{w}_{zz}(z,t) - \left(\frac{a^2b^2}{4\epsilon} + c_2\right)\bar{w}(z,t) \quad (114)$$

$$\bar{w}_z\left(-\frac{1}{2},t\right) = 0\tag{115}$$

$$\bar{w}_z\left(\frac{1}{2},t\right) = 0. \tag{116}$$

Moreover, transformation (111), (112) is invertible and its inverse may be expressed, specializing the results from [51], as

$$\begin{split} \bar{w}(z,t) &= \bar{e}(z,t) + \int_{z}^{\frac{1}{2}} \bar{p}\left(z,y\right) \bar{e}\left(y,t\right) dy \\ &- \int_{-\frac{1}{2}}^{-z} \bar{p}\left(z,y\right) \bar{e}\left(y,t\right) dy, \quad 0 \le z \le \frac{1}{2} \end{split} \tag{117} \\ \bar{w}(z,t) &= \bar{e}(z,t) - \int_{-\frac{1}{2}}^{z} \bar{p}\left(z,y\right) \bar{e}\left(y,t\right) dy \\ &+ \int_{-z}^{\frac{1}{2}} \bar{p}\left(z,y\right) \bar{e}\left(y,t\right) dy, \quad -\frac{1}{2} \le z \le 0, \tag{118} \end{split}$$

where the kernel $\bar{p}(z, y)$ has a very similar structure to $l\left(z + \frac{1}{2}, y + \frac{1}{2}\right)$ in (84).

Having defined the direct and inverse backstepping transformations for the state estimation error, it can be shown, utilizing the results from [51] (Section 6, where almost identical arguments to the proofs of estimates (85), (86) in the proof of Theorem 2 are employed), that there exist positive constants m_3 and m_4 such that

$$\|\bar{w}(t)\|_{H^1} \le m_3 \|\bar{e}(t)\|_{H^1} \tag{119}$$

$$\|\bar{e}(t)\|_{H^1} \le m_4 \|\bar{w}(t)\|_{H^1}.$$
(120)

Part 2: Backstepping transformation of the observer state

Consider the transformation

$$\hat{w}_1(z,t) = \hat{v}_1(z,t) - \int_{-z}^{z} K(z,y) \,\hat{v}_1(y,t) \, dy, \qquad (121)$$

where $\hat{v}_1(z,t) = \hat{v}\left(z + \frac{1}{2},t\right)$ and $K(z,y) = k\left(z + \frac{1}{2},y + \frac{1}{2}\right)$, with k being defined in (66). Following [51] (see also the discussion in [50]), it is shown that the inverse of transformation (121) is defined, similarly to the case of transformation (79), as

$$\hat{\tilde{v}}_1(z,t) = \hat{w}_1(z,t) + \int_{-z}^{z} L(z,y) \,\hat{w}_1(y,t) \, dy, \qquad (122)$$

where $L(z, y) = l(z + \frac{1}{2}, y + \frac{1}{2})$, with *l* being given in (84). Noting that the variable \hat{v}_1 satisfies the same PDE system with the variable \hat{v} , i.e., system (90)–(92), with the difference that the variable *x* is shifted to $z = x - \frac{1}{2}$, one can conclude that transformation (121) together with the control laws (98), (99) map the \hat{v}_1 system to

$$\hat{w}_{1_t}(z,t) = \epsilon \hat{w}_{1_{zz}}(z,t) - \left(\frac{a^2 b^2}{4\epsilon} + c_1\right) \hat{w}_1(z,t) + \left(\bar{p}_2(z) - \int_{-z}^{z} K(z,y) \,\bar{p}_2(y) \,dy\right)$$

⁵ For the reader's benefit, we provide some further explanations in Appendix D, which are given, specifically, for the case of a one-dimensional spatial domain.

$$\times \bar{w}\left(-\frac{1}{2},t\right) + \left(\bar{p}_{1}(z) - \int_{-z}^{z} K\left(z,y\right)\bar{p}_{1}\left(y\right)dy\right)\bar{w}\left(\frac{1}{2},t\right)$$
(123)

$$\hat{w}_{1_z}\left(-\frac{1}{2},t\right) = \left(k(0,0) + p_{00}\right)\bar{w}\left(-\frac{1}{2},t\right)$$
(124)

$$\hat{w}_{1_z}\left(\frac{1}{2},t\right) = (k(1,1) + p_{11})\,\bar{w}\left(\frac{1}{2},t\right),$$
(125)

where we also used the facts that $\bar{e}\left(\frac{1}{2},t\right) = \bar{w}\left(\frac{1}{2},t\right)$ and $\bar{e}\left(-\frac{1}{2},t\right) = \bar{w}\left(-\frac{1}{2},t\right)$, which follow from (111) and (112), respectively. From transformations (121), (122), employing identical arguments to the corresponding arguments within the proof of Theorem 2 that led to estimates (85), (86) (see also [51]), it follows that there exist positive constants m_5 and m_6 such that

$$\|\hat{w}_1(t)\|_{H^1} \le m_5 \|\tilde{v}_1(t)\|_{H^1} \tag{126}$$

$$\|\tilde{v}_1(t)\|_{H^1} \le m_6 \|\hat{w}_1(t)\|_{H^1}.$$
(127)

Part 3: Stability estimates and well-posedness

The (\bar{w}, \hat{w}_1) system is a cascade in which, the homogenous part of both subsystems is an exponentially stable (also in the H^1 norm) heat equation and the non-autonomous part, i.e., the \hat{w}_1 subsystem, is driven by the autonomous \bar{w} subsystem. Therefore, employing similar arguments to the proof of Theorem 5 in [42] (see also, e.g., [17], [16], [49], [51]) one can conclude that the (\bar{w}, \hat{w}_1) system is exponentially stable in the H^1 norm, and hence, so is system (\bar{e}, \hat{v}_1) (based on estimates (119), (120), (126), and (127)). Thus,

$$\begin{aligned} \|\hat{\tilde{v}}(t)\|_{H^{1}} + \|e(t)\|_{H^{1}} &\leq \bar{\nu} \left(\|\hat{\tilde{v}}(t_{0})\|_{H^{1}} + \|e(t_{0})\|_{H^{1}} \right) \\ &\times e^{-\bar{\mu}(t-t_{0})}, \quad \text{for all } t \geq t_{0}, (128) \end{aligned}$$

for some positive constants $\bar{\nu}$ and $\bar{\mu}$. Therefore, with definition (107) and employing Lemma 3 we arrive at

$$\begin{aligned} \|\hat{\tilde{v}}(t)\|_{H^{1}} + \|\tilde{\tilde{v}}(t)\|_{H^{1}} &\leq \bar{\nu}_{1} \left(\|\hat{\tilde{v}}(t_{0})\|_{H^{1}} + \|\tilde{\tilde{v}}(t_{0})\|_{H^{1}} \right) \\ &\times e^{-\bar{\mu}(t-t_{0})}, \quad \text{for all } t \geq t_{0}, (129) \end{aligned}$$

for some positive constant $\bar{\nu}_1$. From Lemma 1 (relation (75)) we conclude that

$$\begin{aligned} \|\hat{\tilde{v}}(t)\|_{H^{1}} + \|\tilde{\tilde{v}}(t)\|_{H^{1}} &\leq \rho \left(\|\hat{\tilde{v}}(t_{0})\|_{H^{1}} + \|\tilde{u}(t_{0})\|_{H^{1}} \right) \\ &\times e^{-\bar{\mu}(t-t_{0})}, \quad \text{for all } t \geq t_{0}, (130) \end{aligned}$$

where the class \mathcal{K}_{∞} function ρ is given by $\rho(s) = \bar{\nu}_1 s + \bar{\nu}_1 \alpha_1(s)$. Since $\sup_{x \in [0,1]} |\theta(x,t)| \leq 2 \|\theta(t)\|_{H^1}$, for any $\theta \in H^1(0,1)$, choosing any positive constant μ^* such that $\mu^* \leq \rho^{-1}\left(\frac{c}{2}\right)$, for some 0 < c < 1, we get that (70) holds. Thus, using Lemma 2 (relation (76)) we get (105).

Similarly to Theorem 2, due to the regularity properties of the control and observer kernels, the well-posedness of the closed-loop system is studied using the (\bar{w}, \hat{w}_1) system (114)–(116), (123)–(125), with initial condition $(\bar{w}_0, \hat{w}_{1_0}) \in$ $H^2(-\frac{1}{2}, \frac{1}{2}) \times H^2(-\frac{1}{2}, \frac{1}{2})$, which satisfies the compatibility conditions. Well-posedness of the (\bar{w}, \hat{w}_1) system may be established with, e.g., [9], following the arguments employed in, e.g., [51], (see also [42], [49]) and exploiting the cascade form of (\bar{w}, \hat{w}_1) together with the regularity of \bar{w} . \Box

8 Application to Traffic Flow Control

8.1 Model description

Consider a highway stretch with inlet at x = 0 and outlet at x = 1. We model the traffic density dynamics within the stretch with a conservation law PDE. In order to account for drivers' look-ahead ability, we incorporate in the expression for the traffic flow, in addition to the term that corresponds to a conventional fundamental diagram relation between speed and density of vehicles, an additional term that depends on the spatial derivative of the traffic density, giving rise to the following model, see, e.g., [26], [46]

$$\rho_t(x,t) + (\rho(x,t)V(\rho(x,t)) - \epsilon \rho_x(x,t))_x = 0$$
(131)
$$\rho(0,t) = -U_0(t) (132)$$

$$\rho(1,t) = -U_1(t), (133)$$

where, for Greenshield's fundamental diagram [19] we have

$$V(\rho) = a(b - \rho), \qquad (134)$$

with a, b being free-flow speed and maximum density, respectively, whereas ρ denotes the traffic density. The density at the boundaries may be imposed manipulating either the flow or the speed of vehicles, via the employment of rampmetering (RM) and variable speed limits (VSL), as well as exploiting the capabilities of connected and automated vehicles see, e.g., [13], [40].

In order to bring model (131)–(133) into the form (1)–(3) we define the following variable

$$u(x,t) = \int_{x}^{1} \rho(y,t) dy + \int_{0}^{t} Q\left(\rho(1,s), \rho_{x}(1,s)\right) ds(135)$$
$$Q\left(\rho, \rho_{x}\right) = \rho V\left(\rho\right) - \epsilon \rho_{x}.$$
(136)

It can be shown, by direct differentiation of (135) with respect to t and x, and by employing (131), that the variable u satisfies (1)–(3). The state u represents the so-called Moskowitz function, which constitutes an alternative macroscopic description of the dynamics of traffic flow in a highway. In particular, the value of the Moskowitz function M = u(x, t) is interpreted as the "label" of a given vehicle at position x at time t, along a road segment [14], [39].

8.2 Design and motivation of the feedforward/feedback control laws

A typical aim of a traffic control scheme is to regulate the outlet flow to a certain set-point, say q^* , which may be the point that achieves the maximum flow (capacity flow) [13]. In terms of the u variable this corresponds to u(1,t) tracking the reference trajectory q^*t . This motivates the trajectory generation and tracking problems for the class of systems described by (1)–(3). Moreover, since the value $u_x(1,t)$ could be also assigned, one may choose for reference value of $-u_x(1,t)$ the value of the density that corresponds to the critical density (i.e., the density at which capacity flow is achieved) of the nominal fundamental diagram relation (i.e., when there is no ρ_x term in (136)) between flow and density at the outlet of the considered stretch, which in turn would guarantee that the obtained desired profile for u_x (or, for ρ) is uniform with respect to space. Setting a = b = 1, we obtain $y_1^r(t) = \frac{1}{4}t$ and $y_2^r(t) = -\frac{1}{2}$. Relations (19)–(21) are then written for $x_0 = 1$ as

$$v^{r}(x,t) = \sum_{k=0}^{\infty} \frac{1}{\epsilon^{k}} \frac{(x-1)^{2k}}{2k!} \sum_{m=0}^{k} \binom{k}{m} \left(\frac{1}{4\epsilon}\right)^{k-m} \\ \times y_{1,v}^{r}(m)(t) + \sum_{k=0}^{\infty} \frac{1}{\epsilon^{k}} \frac{(x-1)^{2k+1}}{(2k+1)!} \\ \times \sum_{m=0}^{k} \binom{k}{m} \left(\frac{1}{4\epsilon}\right)^{k-m} y_{2,v}^{r}(m)(t)$$
(137)

$$y_{1,v}^{r}(t) = e^{-\frac{1}{2\epsilon}} \left(e^{-\frac{1}{4\epsilon}t} - 1 \right)$$
(138)

$$y_{2,v}^{\rm r}(t) = \frac{1}{2\epsilon} e^{-\frac{1}{2\epsilon}},$$
 (139)

and hence,

$$v^{\mathrm{r}}(x,t) = e^{-\frac{1}{2\epsilon}} \left(e^{-\frac{1}{4\epsilon}t} - e^{\frac{1-x}{2\epsilon}} \right).$$
 (140)

Therefore, employing (16)–(18) the reference trajectory and reference inputs are given explicitly as

$$u^{\mathrm{r}}(x,t) = \frac{1}{4}t + \frac{1-x}{2} \tag{141}$$

$$U_0^{\rm r}(t) = U_1^{\rm r}(t) = -\frac{1}{2}.$$
(142)

The feedback control laws are given in (67), (68) with $c_1 = 1$.

Note that although the reference trajectory (141) doesn't satisfy the conditions of Theorem 1 (since $y_1^r(t) = \frac{1}{4}t$ is not uniformly bounded) trajectory tracking is achieved, which is explained as follows. The trajectory tracking problem is solvable provided that stabilization of the zero equilibrium of system (61)–(63) implies stabilization of system (53)–(55), which is possible when relations (77) and (78) hold. In the case of the reference trajectory given by (141) relation (77) holds, but relation (78) does not. However, since from relation (58) it holds that $\tilde{\tilde{v}}(x,t) = \tilde{v}(x,t)e^{\frac{1}{2\epsilon}+\frac{1}{4\epsilon}t}$, stabilization of system (53)–(55) is achieved provided that the convergence rate of the H_1 norm of \tilde{v} is larger than $\frac{1}{4\epsilon}$, which holds true whenever $c_1 > 0$ (that would also imply from (64), (65) that the control inputs (54), (55) are bounded). This in turn implies that in order for stabilization to be achieved the full-state feedback control laws should be employed, whereas when $c_1 = 0$ the closed-loop system is not asymptotically stable. To see this, note that because $u_x^r(x,t) = -\frac{b}{2}$ system (53)–(55) reduces to $\tilde{v}_t(x,t) = \epsilon \tilde{v}_{xx}(x,t)$, $\tilde{v}_x(0,t) = \tilde{v}_x(1,t) = 0$ when $\tilde{V}_0(t) = \tilde{V}_1(t) = 0$. This strengthens the motivation for the design of the bilateral, full-state feedback controllers.

8.3 Trajectory tracking

We choose $\epsilon = 0.25$, whereas the initial condition is defined as $u(x, 0) = u^{r}(x, 0) + 0.1 \sin(\pi x) = \frac{1-x}{2} + 0.1 \sin(\pi x)$. In Fig. 3 we show the output u(1, t), from which it is evident that asymptotic trajectory tracking is achieved. In Fig. 4, we

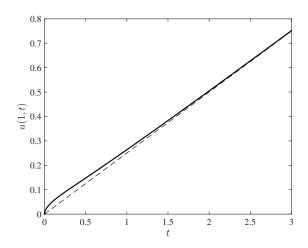


Fig. 3. Solid line: The output u(1,t) of system (1)–(3) with $a = b = 1, \epsilon = 0.25$, under the feedback laws (67), (68), (16)–(18) with $c_1 = 1$ for initial condition $u(x, 0) = \frac{1-x}{2} + 0.1\sin(\pi x)$. Dashed line: The reference output $u^r(1,t) = \frac{1}{4}t$.

show the highway density $\rho(x, t)$. One can observe that the density converges to the desired reference profile, namely, to the uniform profile $\rho^{e}(x) = \frac{1}{2}$, for all $x \in [0, 1]$. Note that the output $u_x(1, t)$ equals $-\rho(1, t)$ and, according to Fig. 4, converges to $u_x^r(1, t) = -\frac{1}{2}$.

8.4 Control effort comparison with the unilateral case

In Fig. 5 we show the control efforts (67), (68), (16)–(18) of the bilateral boundary control design as well as the control efforts in the unilateral case, in which, a full-state feedback law is employed only at the one boundary, while, at the other end, only the static, collocated output feedback law (102) is applied (for the same initial conditions

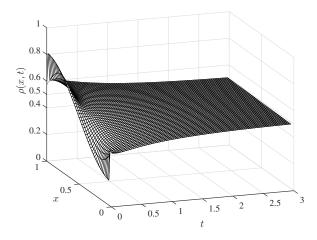


Fig. 4. The density evolution of the highway stretch.

and reference outputs). The control laws in the unilateral case are designed such that the same decay rate for the closed-loop system is obtained (or, in other words, the same target system w is obtained). The unilateral backstepping controller is derived from (68) replacing k by the kernel $k_1(x,y) = -\frac{c_1}{\epsilon} x \frac{I_1\left(\sqrt{\frac{c_1}{\epsilon}(x^2-y^2)}\right)}{\sqrt{\frac{c_1}{\epsilon}(x^2-y^2)}}$ (see, e.g., [31]), whereas in the present numerical example, the control law (102) simplifies to the reference input ⁶. The unilateral control laws are then given as

$$U_0^{\rm uni}(t) = U_0^{\rm r}(t) \tag{143}$$

$$U_{1}^{\text{uni}}(t) = -\epsilon e^{\frac{1}{\epsilon}\tilde{u}(1,t)} \left(\left(k_{1}\left(1,1\right) + \frac{1}{2\epsilon} \right) \left(e^{-\frac{1}{\epsilon}\tilde{u}(1,t)} - 1 \right) + e^{\frac{1}{2\epsilon} + \frac{1}{\epsilon}u^{r}(1,t)} \int_{0}^{1} k_{1x}\left(1,\xi\right) e^{-\frac{1}{2\epsilon}\xi - \frac{1}{\epsilon}u^{r}(\xi,t)} \times \left(e^{-\frac{1}{\epsilon}\tilde{u}(\xi,t)} - 1 \right) d\xi \right) + U_{1}^{r}(t) e^{\frac{1}{\epsilon}\tilde{u}(1,t)}.$$
 (144)

From Fig. 5 it is evident that the unilateral control design results in larger control effort, although the convergence rate of the closed-loop system would be identical to the bilateral case. Thus, although in both cases actuation is applied at both ends, the bilateral control design results in a feedback law that utilizes more efficiently both the available actuators and the available measurements. It should be also noted that, from a traffic flow control perspective, such large control values may lead to practically unrealistic ordered values for flows or speeds.

9 Conclusions

For a class of viscous HJ PDEs with actuation and sensing at both boundaries we, 1) solved the nonlinear trajec-

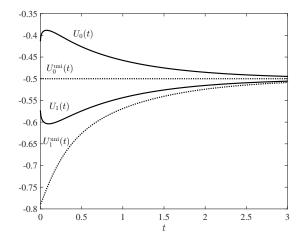


Fig. 5. Solid lines: Control efforts (67), (68), (16)–(18). Dotted lines: Control efforts (143), (144) of the unilateral controllers.

tory generation problem, 2) presented nonlinear, bilateral full-state feedback control designs, 3) constructed a nonlinear observer as well as observer-based output-feedback controllers, 4) established local asymptotic stability of the closed-loop systems under the developed controllers, 5) illustrated our results in simulation via a traffic flow control example.

As a potential topic of future research one may consider problems that involve interconnections of viscous HJ PDEs with Ordinary Differential Equations (ODEs), as it is the case, for example, in [22], which considers an interconnected system consisting of a viscous Burgers PDE and a linear ODE. The bilateral backstepping design used in this work can potentially deal with more complex PDE-ODE couplings than the standard unilateral design, thus we expect to be able to consider new families of previously unexplored systems. Another possible next step may be problems that incorporate viscous HJ PDE systems with actuator (or sensor) dynamics governed by certain types of ODEs or PDEs, as it is the case with, e.g., [18], [33], which are dealing with viscous Burgers PDEs with ODE input dynamics.

Appendix A

Technical lemmas

Lemma A.1 Let f(t) be in $G_{F,M,\gamma}([0, +\infty))$ with $\gamma \in [1, 2)$. Then the function $g(t) = e^{f(t)} - 1$ belongs to $G_{F_1,M_1,\gamma}([0, +\infty))$ with $F_1 = Fe^F$ and $M_1 = Me^F$.

Proof From the power series expansion of the exponential function and the triangular inequality we obtain that

$$\left|g^{(n)}(t)\right| \le \sum_{k=1}^{\infty} \frac{\left|\frac{d^n f(t)^k}{dt^n}\right|}{k!}.$$
 (A.1)

 $^{^{6}}$ Similarly, one could apply a backstepping controller only at the end x = 0.

We claim that for any k-th power of f the following holds

$$\sup_{t \ge 0} \left| \frac{d^n f(t)^k}{dt^n} \right| \le (n+1)^{k-1} F^k M^n (n!)^{\gamma},$$

 $n = 0, 1, \dots,$ (A.2)

which we prove by induction. For k = 1 our claim is true by assumption. Assume next that relation (A.2) holds for k > 1. We show below that it holds for k + 1. Toward that end, we employ Leibniz formula for the *n*-th derivative of the product of two functions to get that

$$\left|\frac{d^n f(t)^{k+1}}{dt^n}\right| = \left|\frac{d^n \left(f(t)^k f(t)\right)}{dt^n}\right|$$
$$= \left|\sum_{i=0}^n \binom{n}{i} f^{(i)}(t) \frac{d^{n-i} \left(f(t)^k\right)}{dt^{n-i}}\right|, \qquad (A.3)$$

and hence, using (A.2) we obtain

$$\left|\frac{d^{n}f(t)^{k+1}}{dt^{n}}\right| \leq \sum_{i=0}^{n} \binom{n}{i} \left|f^{(i)}(t)\right| (n-i+1)^{k-1} F^{k} \times M^{n-i} \left((n-i)!\right)^{\gamma}, \tag{A.4}$$

which, under the assumption that $f \in G_{F,M,\gamma}([0, +\infty))$, in turn implies that

$$\left|\frac{d^{n}f(t)^{k+1}}{dt^{n}}\right| \leq F^{k+1}M^{n}(n+1)^{k-1} \times \sum_{i=0}^{n} \binom{n}{i} (i!)^{\gamma} \left((n-i)!\right)^{\gamma}.$$
 (A.5)

From the definition of the binomial coefficient we obtain from (A.5) that

$$\left|\frac{d^{n}f(t)^{k+1}}{dt^{n}}\right| \leq (n+1)^{k-1}F^{k+1}M^{n}(n!)^{\gamma} \\ \times \sum_{i=0}^{n} \frac{(i!)^{\gamma-1}\left((n-i)!\right)^{\gamma-1}}{(n!)^{\gamma-1}} \\ = (n+1)^{k-1}F^{k+1}M^{n}(n!)^{\gamma} \\ \times \sum_{i=0}^{n} \binom{n}{i}^{1-\gamma},$$
(A.6)

which gives

$$\left|\frac{d^{n}f(t)^{k+1}}{dt^{n}}\right| \le (n+1)^{k}F^{k+1}(M)^{n}(n!)^{\gamma},$$
(A.7)

where we used the fact that $\sum_{i=0}^{n} {\binom{n}{i}}^{1-\gamma} \leq \sum_{i=0}^{n} 1 = n+1$, for $\gamma \in [1, 2)$. Therefore, relation (A.2) is established,

which implies from (A.1) that

$$\left|g^{(n)}(t)\right| \le M^n \left(n!\right)^\gamma \frac{1}{n+1} \sum_{k=1}^\infty \frac{F^k \left(n+1\right)^k}{k!},$$
 (A.8)

and hence,

$$\left|g^{(n)}(t)\right| \le M^n (n!)^{\gamma} \frac{1}{n+1} \left(e^{F(n+1)} - 1\right).$$
 (A.9)

Using the fact that $e^r - 1 \le re^r$, for all $r \ge 0$ we get the following estimate for all n = 0, 1, 2, ...

$$\sup_{t\geq 0} \left| g^{(n)}(t) \right| \leq F e^F \left(e^F M \right)^n (n!)^{\gamma}, \tag{A.10}$$

which concludes the proof. \Box

Lemma A.2 Let $\overline{f}(t)$ and $\overline{g}(t)$ be in $G_{F,M,\gamma}([0, +\infty))$ with $\gamma \in [1, 2)$. Then the function $h(t) = e^{\overline{f}(t)}\overline{g}(t)$ belongs to $G_{F_2,M_2,\gamma}([0, +\infty))$ with $F_2 = F(1 + Fe^F)$ and $M_2 = (1 + Fe^F) Me^F$.

Proof We start by writing the function h as $h(t) = \left(e^{\bar{f}(t)} - 1\right)\bar{g}(t) + \bar{g}(t)$. Using Leibniz formula for the *n*-th derivative of the product of two functions we get $\left|h^{(n)}(t)\right| = \left|\sum_{i=0}^{n} {n \choose i} \bar{g}^{(i)}(t) \frac{d^{n-i}(e^{\bar{f}(t)}-1)}{dt^{n-i}} + \bar{g}^{(n)}(t)\right|$, and hence, from Lemma A.1 we obtain

$$h^{(n)}(t) \bigg| \leq \sum_{i=0}^{n} \binom{n}{i} F M^{i} (i!)^{\gamma} F_{1} M_{1}^{n-i} ((n-i)!)^{\gamma} + F M^{n} (n!)^{\gamma} \leq F F_{1} M^{*n} \sum_{i=0}^{n} \binom{n}{i} (i!)^{\gamma} ((n-i)!)^{\gamma} + F M^{*n} (n!)^{\gamma},$$
(A.11)

where $M^* = \max \{M, M_1\}$. With similar arguments to the proof of Lemma A.1 and employing Bernoulli's inequality we get the following estimate for all n = 0, 1, 2, ...

$$\sup_{t \ge 0} \left| h^{(n)}(t) \right| \le F \left(1 + F_1 \right) M^{*n} \left(1 + F_1 \right)^n \left(n! \right)^{\gamma}.$$
 (A.12)

The proof is completed using the expressions for M_1 and F_1 from Lemma A.1. \Box

Appendix B

Proof of Lemma 1

Using the fact that for the function $f(r) = e^{-\frac{a}{\epsilon}r} - 1$ it holds $|f(r)| \leq \frac{|a||r|}{\epsilon} e^{\frac{|a||r|}{\epsilon}}$, $\forall r \in \mathbb{R}$, we get from (52) that

$$\begin{split} |\tilde{\tilde{v}}(x,t)| &\leq \hat{\alpha} \left(|\tilde{u}(x,t)| \right), \text{ where } \hat{\alpha}(s) = \frac{|a|s}{\epsilon} e^{\frac{|a|s}{\epsilon}} \in \mathcal{K}_{\infty}.\\ \text{Hence, } |\tilde{\tilde{v}}(x,t)| &\leq \hat{\alpha} \left(\sup_{x \in [0,1]} |\tilde{u}(x,t)| \right), \forall x \in [0,1]. \text{ For any } u \in H^1(0,1) \text{ we have } u(x,t) = u(0,t) + \int_0^x u_y(y,t) dy.\\ \text{Hence, using Cauchy-Schwartz's inequality we get} \end{split}$$

$$|u(x,t)| \le |u(0,t)| + \sqrt{\int_0^1 u_x(x,t)^2 dx}, \quad x \in [0,1].$$
(B.1)

Since $u(0,t) = u(x,t) - \int_0^x u_y(y,t) dy$ we get $|u(0,t)| \le |u(x,t)| + \sqrt{\int_0^1 u_x(x,t)^2 dx}$. Hence, by integrating we get

$$|u(0,t)| \le ||u(t)||_{H^1}.$$
(B.2)

Since $\forall x, |\tilde{v}(x,t)| \leq \hat{\alpha} \left(\sup_{x \in [0,1]} |\tilde{u}(x,t)| \right)$ and by (B.1), (B.2)

$$\sup_{x \in [0,1]} |\tilde{u}(x,t)| \le 2 \|\tilde{u}(t)\|_{H^1},\tag{B.3}$$

we get $\sup_{x \in [0,1]} |\tilde{v}(x,t)| \le \hat{\alpha} (2 \|\tilde{u}(t)\|_{H^1})$. Thus,

$$\|\tilde{\tilde{v}}(t)\|_{L^2} \le \hat{\alpha} \left(2\|\tilde{u}(t)\|_{H^1}\right). \tag{B.4}$$

Differentiating (52) we get with (B.3) that $\sqrt{\int_0^1 \tilde{v}_x(x,t)^2 dx} \leq \frac{|a|}{\epsilon} e^{\frac{2|a|}{\epsilon} \|\tilde{u}(t)\|_{H^1}} \sqrt{\int_0^1 \tilde{u}_x(x,t)^2 dx}$, and hence, with (B.4) we get

$$\begin{split} \|\tilde{\tilde{v}}(t)\|_{H^{1}} &\leq \hat{\alpha} \left(2\|\tilde{u}(t)\|_{H^{1}}\right) \\ &+ \frac{|a|}{\epsilon} e^{\frac{2|a|}{\epsilon}\|\tilde{u}(t)\|_{H^{1}}} \|\tilde{u}(t)\|_{H^{1}}. \end{split} \tag{B.5}$$

The proof is completed with $\alpha_1(s) = \hat{\alpha}(2s) + \frac{|a|}{\epsilon} e^{\frac{2|a|}{\epsilon}s}s.$

Proof of Lemma 2

Using (69), (70) we get

$$|\tilde{u}(x,t)| \le \frac{\epsilon}{|a|(1-c)} |\tilde{\tilde{v}}(x,t)|, \tag{B.6}$$

since $|\ln (r+1)| \leq \frac{1}{1-c}|r|$, $\forall |r| < c$, 0 < c < 1. Hence, $\|\tilde{u}(t)\|_{L^2} \leq \frac{\epsilon}{|a|(1-c)|} \|\tilde{\tilde{v}}(t)\|_{L^2}$. Using this relation and (70) we arrive at (76) by differentiating (69) with respect to x.

Proof of Lemma 3

From (58) and (16) it follows that

$$\tilde{v}(x,t) = \tilde{\bar{v}}(x,t)e^{-\frac{ab}{2\epsilon}x} \left(e^{\frac{ab}{2\epsilon}x}v^{\mathrm{r}}(x,t) + 1\right).$$
(B.7)

Under the conditions of Theorem 1, which also guarantee that v^{r} is uniformly bounded with respect to time and spatial variable (see relation (24)), we obtain for all $x \in [0, 1]$ and $t \ge t_0$

$$\tilde{v}(x,t)^2 \le \nu_1 \tilde{\bar{v}}(x,t)^2, \tag{B.8}$$

for some positive constant ν_1 , and hence,

$$\|\tilde{v}(t)\|_{L^2}^2 \le \nu_1 \|\tilde{\tilde{v}}(t)\|_{L^2}^2.$$
(B.9)

Moreover, differentiating (B.7) with respect to x we get that

$$\tilde{v}_x(x,t) = \tilde{\tilde{v}}_x(x,t) \left(v^{\mathrm{r}}(x,t) + e^{-\frac{ab}{2\epsilon}x} \right) + \tilde{\tilde{v}}(x,t) \left(v^{\mathrm{r}}_x(x,t) - \frac{ab}{2\epsilon} e^{-\frac{ab}{2\epsilon}x} \right).$$
(B.10)

Mimicking the arguments of boundedness for v^{r} in the proof of Theorem 1, it is shown that v_{x}^{r} is uniformly bounded with respect to time and spatial variable, and thus, it follows from (B.10) that

$$\|\tilde{v}_x(t)\|_{L^2}^2 \le \nu_2 \|\tilde{\tilde{v}}(t)\|_{H^1}^2, \tag{B.11}$$

for some positive constant ν_2 . Combining (B.9) with (B.11) we arrive at (77) with $\xi_1 = \sqrt{\nu_1} + \sqrt{\nu_2}$.

Under the conditions of Theorem 1, using relations (24), (B.7) we obtain from (B.7) for all $x \in [0, 1]$ and $t \ge t_0$

$$\|\tilde{\tilde{v}}(t)\|_{L^2}^2 \le \frac{e^{\left|\frac{ab}{\epsilon}\right|}}{\left(1-\bar{c}\right)^2} \|\tilde{v}(t)\|_{L^2}^2.$$
(B.12)

With (24), solving (B.10) with respect to \tilde{v}_x and employing (B.12) we show that

$$|\tilde{\tilde{v}}_x(t)||_{L^2}^2 \le \nu_3 \|\tilde{v}(t)\|_{H^1}^2, \tag{B.13}$$

for some positive constant ν_3 . Combining (B.12) with (B.13) we get estimate (78) with $\xi_2 = \sqrt{\nu_3} + \frac{e^{\left|\frac{ab}{2\epsilon}\right|}}{1-\overline{c}}$.

Appendix C

Connection of transformation (79) with the one from [50]

It is convenient to define the shifted variables $z = x - \frac{1}{2}$ and $y = \xi - \frac{1}{2}$, to re-write transformation (79) as

$$w_1(z,t) = \tilde{v}_1(z,t) - \int_{-z}^{z} K(z,y) \,\tilde{v}_1(y,t) \, dy, \qquad (C.1)$$

where we define $w_1(z,t) = w\left(z+\frac{1}{2},t\right), \ \tilde{v}_1(z,t) = \tilde{v}\left(z+\frac{1}{2},t\right)$, and

$$K(z,y) = k\left(z + \frac{1}{2}, y + \frac{1}{2}\right),$$
 (C.2)

with K being defined for all $-z \le y \le z$ when $0 \le z \le \frac{1}{2}$ and for all $z \le y \le -z$ when $-\frac{1}{2} \le z \le 0$, where k is given in (66). Noting that the \tilde{v}_1 variable satisfies the same exact PDE system (61)–(63) as the \tilde{v} variable (with the only difference that the boundary conditions for \tilde{v}_1 are taken for $z = -\frac{1}{2}$ and $z = \frac{1}{2}$, which correspond to x = 0 and x = 1, respectively) and that the kernel K in (C.2) is the gain kernel introduced in [50], we conclude (see [50]) that the w_1 variable in (C.1) satisfies the PDE $w_{1_t}(z,t) = \epsilon w_{1_{zz}}(z,t) - \left(\frac{a^2b^2}{4\epsilon} + c_1\right) w_1(z,t)$. The boundary condition $w_{1_z}(-\frac{1}{2},t) = 0$ is obtained differentiating (C.1) with respect to z and using (64). The boundary condition $w_{1_z}(\frac{1}{2},t) = 0$ is obtained analogously.

Appendix D

Derivation of (108)–(110) from (114)–(116) via (111), (112)

Using relation (97), the kernel p in (113) can be written as

$$p(z,y) = -\frac{1}{2}\sqrt{\frac{c_2}{\epsilon}} \frac{I_1\left(\sqrt{\frac{c_2}{\epsilon}}\left(y^2 - z^2\right)\right)}{\sqrt{y^2 - z^2}} \left(y + z\right), \qquad (D.1)$$

which is defined in the domain $\overline{E} = \overline{E}_1 \cup \overline{E}_2$, where $\overline{E}_1 = \{(z, y) : 0 \le y \le \frac{1}{2}, -y \le z \le y\}$ and $\overline{E}_2 = \{(z, y) : -\frac{1}{2} \le y \le 0, y \le z \le -y\}$. Function p(z, y) satisfies the following problem in $\overline{E}_1 \cup \overline{E}_2$

$$\epsilon p_{yy}(z,y) - \epsilon p_{zz}(z,y) = c_2 p(z,y) \tag{D.2}$$

$$p(z,z) = -\frac{c_2}{2\epsilon}z \tag{D.3}$$

$$p(x - x) = 0 \tag{D4}$$

$$p(z,-z) = 0, \tag{D.4}$$

which can be either seen by direct computation (using the properties of Bessel functions, see, e.g., [31]) or by using relations (75)–(77) from [50] and noting that p(z, y) satisfies relation (78) from [50] with $x \rightarrow y$ and $\xi \rightarrow z$. Using (111), we next provide few details on the derivation of (108), (110) from (114), (116) (one can then derive (108), (109) from (114), (115) via (112), employing identical arguments). In fact, the computations follow the standard, but tedious, algebraic manipulations involved in the backstepping methodology when deriving a target system for a specific case. In our case, differentiating (111) with respect to t and x, and using equations (114)–(116) as well as equations (D.2)–(D.4) we arrive at

$$\begin{split} \bar{e}_t(z,t) &-\epsilon \bar{e}_{zz}(z,t) + \frac{a^2 b^2}{4\epsilon} \bar{e}(z,t) \\ &+ \bar{p}_2(z) \bar{e} \left(-\frac{1}{2},t\right) + \bar{p}_1(z) \bar{e} \left(\frac{1}{2},t\right) = \\ \bar{p}_2(z) \bar{e} \left(-\frac{1}{2},t\right) + \bar{p}_1(z) \bar{e} \left(\frac{1}{2},t\right) \\ &+ \epsilon p_y \left(z,\frac{1}{2}\right) \bar{w} \left(\frac{1}{2},t\right) + \epsilon p_y \left(z,-\frac{1}{2}\right) \bar{w} \left(-\frac{1}{2},t\right). \end{split}$$
(D.5)

Therefore, using (111) and (112) for $z = \frac{1}{2}$ and $z = -\frac{1}{2}$, respectively, one can conclude that the right-hand side of (D.5) is zero when $\bar{p}_2(z) = -\epsilon p_y(z, -\frac{1}{2})$ and $\bar{p}_1(z) = -\epsilon p_y(z, \frac{1}{2})$. In the shifted variables $x = z + \frac{1}{2}$ and $\xi = y + \frac{1}{2}$, it follows from (97), (D.1) that $P(x,\xi) = P(z + \frac{1}{2}, y + \frac{1}{2}) = p(z, y)$, and hence, $p_2(x) = -\epsilon P_{\xi}(x, 0)$ and $p_1(x) = -\epsilon P_{\xi}(x, 1)$, which are the gains defined in (93) and (94), respectively. Finally, differentiating (111) with respect to z and setting $z = \frac{1}{2}$, we get employing (116), (D.4) that $\bar{e}_z(\frac{1}{2},t) = p(\frac{1}{2},\frac{1}{2})\bar{w}(\frac{1}{2},t) = p(\frac{1}{2},\frac{1}{2})\bar{e}(\frac{1}{2},t)$, and hence, relation (110) is recovered utilizing the fact that $-p_{11} = P(1,1) = p(\frac{1}{2},\frac{1}{2})$, which follows from (96). One can then derive relations (108), (109) from (114), (115) via (112), employing identical arguments.

Acknowledgments

Nikolaos Bekiaris-Liberis was supported by the funding from the European Commission's Horizon 2020 research and innovation programme under the Marie Sklodowska-Curie grant agreement No. 747898, project PADECOT.

Rafael Vazquez acknowledges financial support of the Spanish Ministerio de Economia y Competitividad under grant MTM2015-65608-P.

References

- Aubin, J.-P., Bayen, A., Saint-Pierre, P. (2008). Dirichlet problems for some Hamilton-Jacobi equations with inequality constraints. *SIAM Journal on Control and Optimization*, 47, 2348–2380.
- [2] Auriol, J. and Di Meglio, F. (2016). Two-sided boundary stabilization of two linear hyperbolic PDEs in minimum time. *IEEE Conference* on Decision and Control, Las Vegas, NV.
- [3] Auriol, J. and Di Meglio, F. (2018). Two sided boundary stabilization of heterodirectional linear coupled hyperbolic PDEs. *IEEE Transactions on Automatic Control*, in press.
- [4] Balogh, A. and Krstic, M. (2000). Burgers equation with nonlinear boundary feedback: H¹ stability, well-posedness, and simulation. *Mathematical Problems in Engineering*, 6, 189–200.
- [5] Balogh, A. and Krstic, M. (2000). Boundary control of the Kortewegde Vries-Burgers equation: Further results on stabilization and numerical demonstration. *IEEE Transactions on Automatic Control*, 45, 1739–1745.
- [6] Balogh, A., Aamo, O.-M., and Krstic, M. (2005). Optimal mixing enhancement in 3D pipe flow. *IEEE Transactions on Control Systems Technology*, 13, 27–41.
- [7] Bekiaris-Liberis, N. and Bayen, A. M. (2015). Nonlinear local stabilization of a viscous Hamilton-Jacobi PDE. *IEEE Transactions* on Automatic Control, 60, 1698–1703.
- [8] Blandin, S., Litrico, X., Delle Monache, M.-L., Piccoli, B., and Bayen, A. (2017). Regularity and Lyapunov stabilization of weak entropy solutions to scalar conservation laws. *IEEE Transactions on Automatic Control*, 62, 1620–1635.
- [9] Brezis, H. (2011). Functional analysis, Sobolev spaces and Partial Differential Equations. Springer, New York.

- [10] Bribiesca Argomedo, F., Prieur, C., Witrant, E., Bremond, S. (2013). A strict control Lyapunov function for a diffusion equation with timevarying distributed coefficients. *IEEE Transactions on Automatic Control*, 58, 290–303.
- [11] Bribiesca Argomedo, F., Witrant, E., Prieur, C., Bremond, S., Nouailletas, R., and Artaud, J. F. (2013). Lyapunov-based distributed control of the safety factor profile in a tokamak plasma. *Nuclear Fusion*, 53, paper no. 033005.
- [12] Byrnes, C. I., Gilliam, D. S., and Shubov, V. I. (1998). On the global dynamics of a controlled viscous Burgers equation. *Journal* of Dynamical and Control Systems, 4, 457–519.
- [13] Carlson, R. C., Papamichail, I., Papageorgiou, M. (2014). Integrated feedback ramp metering and mainstream traffic flow control on motorways using variable speed limits. *Transportation Research Part C*, 46, 209–221.
- [14] Claudel, C. G. & Bayen, A. M. (2010). Lax-Hopf based incorporation of internal boundary conditions into Hamilton-Jacobi equation. Part I: Theory. *IEEE Transactions on Automatic Control*, 55, 1142–1157.
- [15] Cole, J. D. (1951). On a quasilinear parabolic equation occurring in aerodynamics. Q. Appl. Math., 9, 225–236.
- [16] Deutscher, J. (2015). A backstepping approach to the output regulation of boundary controlled parabolic PDEs. *Automatica*, 57, 56–64.
- [17] Deutscher, J. (2016). Backstepping design of robust output feedback regulators for boundary controlled parabolic PDEs. *IEEE Transactions on Automatic Control*, 61, 2288–2294.
- [18] Freudenthaler, G., Goettsch, F., Meurer, T. (2017). Backsteppingbased extended Luenberger observer design for a Burgers-type PDE for multi-agent deployment. *IFAC World Congress*, Toulouse, France.
- [19] Greenshields, B. D. (1935). A study of traffic capacity. Proceedings of the Highway Research Board, 14, 448–477.
- [20] Hasan, A. (2015). Backstepping boundary control for semilinear parabolic PDEs. *IEEE Conf. on Decision and Control*, Osaka, Japan.
- [21] Hasan, A., Aamo, O.-M., and Foss, B. (2013). Boundary control for a class of pseudo-parabolic differential equations. *Systems & Control Letters*, 62, 63–69.
- [22] Hasan, A. and Tang, S.-X. (2017). Local exponential stabilization of a Burgers' PDE-ODE cascaded system. *IEEE Conference on Decision* & Control, Melbourne, Australia.
- [23] Hopf, E. (1950). The partial differential equation $u_t + uu_x = \mu u_{xx}$. Comm. Pure Appl. Math., 3, 201–230.
- [24] Iwamoto, T. and Fujimoto, K. (2016). Optimal control of the viscous Burgers equation by the Hopf-Cole transformation and its properties. *IFAC Symposium NOLCOS*, CA, USA.
- [25] Jadachowski, L., Meurer, T., Kugi, A. (2014). Backstepping observers for periodic quasi-linear parabolic PDEs. *IFAC World Congress*, Cape Town, South Africa.
- [26] Kachroo, P. and Ozbay, K. (1999). Feedback Control Theory for Dynamic Traffic Assignment, Springer, London.
- [27] Khalil, H. (2002). Nonlinear Systems. Prentice Hall, New Jersey.
- [28] Krstic, M. (1999). On global stabilization of Burgers' equation by boundary control. *Systems and Control Letters*, 37, 123–142.
- [29] Krstic, M., Magnis, L., and Vazquez, R. (2008). Nonlinear stabilization of shock-like unstable equilibria in the viscous Burgers PDE. *IEEE Transactions on Automatic Control*, 53, 1678–1683.
- [30] Krstic, M., Magnis, L., and Vazquez, R. (2009). Nonlinear control of the viscous Burgers equation: Trajectory generation, tracking, and observer design. *Journal of Dynamic Systems, Measurement, and Control*, 131, paper 021012 (8 pages).
- [31] Krstic, M. and Smyshlyaev, A. (2008). Boundary Control of PDEs: A Course on Backstepping Designs, SIAM, Philadelphia.

- [32] Ladyzenskaja, O. A., Solonnikov, V. A., and Ural'ceva, N. N. (1968). *Linear and Quasilinear Equations of Parabolic Type*. Transl. of AMS, 23, Rhode Island.
- [33] Liu, W.-J. and Krstic, M. (2000). Backstepping boundary control of Burgers' equation with actuator dynamics. *Systems & Control Letters*, 41, 291–303.
- [34] Laroche, B., Martin, P., and Rouchon, P. (2000). Motion planning for the heat equation. *International Journal of Robust and Nonlinear Control*, 10, 629–643.
- [35] Meurer, T. (2013). Control of Higher-Dimensional PDEs: Flatness and Backstepping Designs. Springer, Berlin.
- [36] Meurer, T. (2013). On the extended Luenberger-type observer for semilinear distributed-parameter systems. *IEEE Transactions on Automatic Control*, 58, 1732–1743.
- [37] Meurer, T. and Krstic, M. (2011). Finite-time multi-agent deployment: A nonlinear PDE motion planning approach. *Automatica*, 47, 2534–2542.
- [38] Meurer, T. and Kugi, A. (2009). Tracking control for boundary controlled parabolic PDEs with varying parameters: Combining backstepping and differential flatness. *Automatica*, 45, 1182–1194.
- [39] Newell, G. F. (1993). A simplified theory of kinematic waves in highway traffic, part I: General theory. *Transportation Research Part B*, 27, 281–287.
- [40] Roncoli, C., Papageorgiou, M., Papamichail, I. (2015). Traffic flow optimization in presence of vehicle automation and communication systems - Part II: Optimal control for multi-lane motorways. *Transportation Research Part C*, 57, 260–275.
- [41] Servais, E., d'Andrea-Novel, B., and Mounier, H. (2014). Motion planning for multi-agent systems using Gevrey trajectories based on Burgers viscous equation. *IFAC WC*, Cape Town, South Africa.
- [42] Smyshlyaev, A. and Krstic, M. (2005). Backstepping observers for a class of parabolic PDEs. Systems and Control Letters, 54, 613–625.
- [43] Smyshlyaev, A., Meurer, T., and Krstic, M. (2010). Further results on stabilization of shock-like equilibria of the viscous Burgers PDE. *IEEE Transactions on Automatic Control*, 55, 1942–1946.
- [44] Tang, S.-X., Camacho-Solorio, L., Wang, Y., Krstic, M. (2017). State-of-Charge estimation from a thermal-electrochemical model of lithium-ion batteries. *Automatica*, 83, 206–219.
- [45] Tang, S.-X., Wang, Y., Sahinoglu, Z., Wada, T., Hara, S., and Krstic, M. (2015). State-of-charge estimation for Lithium-ion batteries via a coupled thermal-electrochemical model. *American Control Conference*, Chicago, Illinois.
- [46] Treiber, M. and Kesting, A. (2013). Traffic Flow Dynamics: Data, Models and Simulation, Springer, Berlin.
- [47] Vazquez, R. and Krstic, M. (2008). Control of 1-D parabolic PDEs with Volterra nonlinearities – Part I: Design. *Automatica*, 44, 2778– 2790.
- [48] Vazquez, R. and Krstic, M. (2008). Control of 1-D parabolic PDEs with Volterra nonlinearities – Part II: Analysis. *Automatica*, 44, 2791–2803.
- [49] Vazquez, R. and Krstic, M. (2010). Boundary observer for outputfeedback stabilization of thermal convection loop. *IEEE Transactions* on Control Systems Technology, 18, 789–797.
- [50] Vazquez, R. and Krstic, M. (2016). Bilateral boundary control of onedimensional first- and second-order PDEs using infinite-dimensional backstepping. *IEEE Conf. on Decision and Control*, Las Vegas, NV.
- [51] Vazquez, R. and Krstic, M. (2016). Explicit output-feedback boundary control of reaction-diffusion PDEs on arbitrary-dimensional balls. *ESAIM: Contr., Optim., & Calculus of Variat.*, 22, 1078–1096.