# Adaptive Deep Learning through Visual Domain Localization

Gabriele Angeletti<sup>1</sup> and Barbara Caputo<sup>1</sup> and Tatiana Tommasi<sup>1</sup>

Abstract-A commercial robot, trained by its manufacturer to recognize a predefined number and type of objects, might be used in many settings, that will in general differ in their illumination conditions, background, type and degree of clutter, and so on. Recent computer vision works tackle this generalization issue through domain adaptation methods, assuming as source the visual domain where the system is trained and as target the domain of deployment. All approaches assume to have access to images from all classes of the target during training, an unrealistic condition in robotics applications. We address this issue proposing an algorithm that takes into account the specific needs of robot vision. Our intuition is that the nature of the domain shift experienced mostly in robotics is local. We exploit this through the learning of maps that spatially ground the domain and quantify the degree of shift, embedded into an end-to-end deep domain adaptation architecture. By explicitly localizing the roots of the domain shift we significantly reduce the number of parameters of the architecture to tune, we gain the flexibility necessary to deal with subset of categories in the target domain at training time, and we provide a clear feedback on the rationale behind any classification decision, which can be exploited in human-robot interactions. Experiments on two different settings of the iCub World database confirm the suitability of our method for robot vision.

### I. INTRODUCTION

The importance of vision for robotics is pervasive: from self-driving cars to detecting and handling objects for service robots in homes, from kitting in industrial workshops, to robots filling shelves and shopping baskets in supermarkets, etc.. All these applications imply interacting with a wide variety of objects and being able to recognize them in unconstrained environments. To this end, robots must deal with significant changes in the visual appearance of objects when being deployed in various visual domains. Objects may look very differently due to changes in illumination, background, scale, rotation and occlusion, when for instance a portion of the object is outside the viewing area. Thanks to the recent adoption of high capacity deep neural networks for many robotics vision tasks, the effect of domain shift due to the described variations have been alleviated but not removed and the field is in need of reliable domain adaptation (DA) methods.

We focus on this problem, starting from the intuition that at least some of the visual characteristics of each domain can be localized in the images and this spatial grounding [1] can guide a tailored domain adaptation strategy. Differently from existing CNN-based domain adaptation methods that try to minimize the discrepancy between source and target domains while learning an object classifier on the source (we refer to section II for a review of previous work), we separate the two objectives. First we study how to localize the image regions more responsible for the domain shift as well as the regions that are shared among the domains. Then we use the obtained map to guide the attention of the source classifier. This path leads to a modular solution that is particularly suitable for robotics applications under several aspects:

- the information pre-saved in the maps allow to lighten the subsequent classification learning procedure by using pooling layers with adaptive window size that reduce the number of network parameters compared to standard architectures;
- the maps allow to get the rationale at the basis of the adaptive procedure. This is particularly relevant for human-robot interaction because the agent will be able to provide visual explanations supporting its final decision;
- the method can easily deal with classification problems in the target domain that differs from those experienced by the robot during training, because the maps may be learned on a subset of the target classes. This is extremely important for robot applications, where the details of the deployment task is not known a priori and it is unlikely to have transductive access to the whole target data.

We name our method *Local Adaptive* (LoAd) deep visual learning and we show that, besides providing a deeper understanding of the domain shift problem for robotics applications, it also gets better results than competing state of the art domain adaptation methods on two robotics settings.

The rest of the paper is organized as follows: section II briefly reviews the state of the art in domain adaptation and CNN visual analysis, section III describes the LoAd network and section IV presents the experimental evaluation with a discussion on the role of each network component to the final cross-domain object classification performance. Section V offers our final remarks and indicates possible directions for future research.

#### **II. RELATED WORK**

1) Domain Adaptation: The goal of domain adaptation is to produce good models on a target domain, by training on labeled data from the source domain and leveraging unlabeled samples from the target domain as auxiliary information during training. The problem of reducing the domain shift between train and test data was first tackled in the area of

<sup>\*</sup>This work was supported by the ERC grant 637076 - RoboExNovo.

<sup>&</sup>lt;sup>1</sup> G. Angeletti, B. Caputo, T. Tommasi are with the VANDAL Laboratory, Department of Computer, Management and Control Engineering (DIAG), Sapienza Rome University, Rome, Italy and with the Italian Institute of Technology, Milan, Italy tatiana.tommasi@iit.it

natural language processing [2] and in the last years has gained an increasing attention in computer vision for solving dataset bias in object recognition and detection [3]. Although much more robust than previous learning technologies, deep learning is still affected by domain shift [4] in particular in the considered unsupervised setting where no labeled target data are available and standard fine-tuning is not applicable [5].

We can identify two main solving directions, one based on instance re-weighting and the other on feature alignment. In the first case, the basic approach consists in evaluating the similarity of source instances to the target with the aim of balancing their importance or eventually sub-select them before learning a model. Different measures of similarity have been proposed in combination with shallow learning methods for this weighting procedure [6], [7], [8]. More recently in [9] a deep autoencoder was trained to weigh the importance of source samples by fitting the marginal distributions of target samples for pedestrian detection. The second adaptive solution based on feature transformation and alignment has been declined in a large number of ways, all based on searching a common subspace to minimize the difference among the corresponding domain distributions. Feature transformation was obtained through metric learning in [10], [11], PCA in [12], while multiple intermediate projection steps were considered in [13]. Intermediate features were also obtained in [14] by aligning source and target covariance matrices. Deep learning architectures for object classification have been modified to accommodate the second objective of minimizing a domain divergence measure [15], [16], [17]. An alternative way to measure domain similarity is that of discriminating among them and using the domain recognition loss in an adversarial min-max game while training for object classification [18]. Finally, a different solution based on the introduction of adaptive network layers for tunable batch normalization has shown high performance on several object classification benchmark datasets [19]. All the existing CNN-DA methods, with the notable exception of [20], are restricted by the assumption that samples of source and target share the same label space and that data of all the categories are provided at training time. In case only a subset of the target categories is available during training, a possible solution is to restrict also the source category set, but this implies that the classifier will not cover all the classes and it should be trained again in case new unlabeled target samples of the remaining classes become available. Alternatively the whole source can be used for adaptation with the partial target but this unbalanced condition generally affect the final classification performance. Our work overcomes this limitation, by proposing a modular approach that yields robustness with respect to variations in the number of classes from the source to the target domains.

In the latest robotics literature a lot of attention has been dedicated to adaptive methods for agents deployed in the real world but trained in simulation environments and with synthetic data produced or collected from free Web resources [21], [22], [23]. Although bridging the so-called reality-gap

is important to allow a reduction in the need of manually annotated data, robotic perception provides ample motivations for exploring domain adaptation methods even within real world settings, when changing the visual conditions [24] or when transferring the knowledge acquired by one robot to another [25]. In our work we focus on a single robot that needs to recognize object categories undergoing significant appearance changes due to scaling and translation and we show that the corresponding domain gap can be reduced with a tailored localized adaptive solution based on the identification of domain-invariant image regions.

2) CNN Visual Analysis: One of the advantages of convolutional neural networks is that they can be made transparent by visualizing the region of the input images that are important for the trained model. A widely adopted strategy to get those visualizations consists in starting from individual feature maps at any layer in the network and project them back towards the input image to identify the patches more responsible for strong activation [26], [27]. The produced heatmaps are informative at high level but often they are not class discriminative. A recent method named Class Activation Mapping [28] replaces fully-connected layers of image classification CNN architectures with convolutional layers and global average pooling to obtain class-specific feature maps, but the network modifications tend to reduce the accuracy performance in the final classification task. The Grad-CAM approach introduced in [29] does not need any change in the network architecture: on the basis of class specific gradients, it re-weights and combines the convolutional feature maps. This method produces classdiscriminative localization heatmaps as good as those obtained with strategies that directly start from the input images and either use a mask-out procedure occluding specific object parts, or classify multiple image patches to collect class-wise scores per pixels [30], [31]. However, differently for these last approaches which needs several pass per image through the network, Grad-CAM has a single forward and partial back-ward pass per image, resulting an order of magnitude more efficient.

Recently patch-occlusion CNN visualization has been used to search for the spatial roots of visual domain adaptation [1] and produced the so called *domainness maps* that indicate the localization of domain-specific and domain-generic regions. Features at different levels of domain specificity were extracted and evaluated for cross-domain object classification with shallow models. In our work we propose a different and more efficient strategy for domain localization by following [29] and we integrate the obtained domainness maps into an end-to-end deep learning architecture.

# III. LOAD: LOCAL ADAPTIVE NETWORK

The intuition at the basis of our Local Adaptive (LoAd) network is that, by discovering the image regions which contain information shared by the two domains, it will be possible to highlight them when learning the source classifier and obtain a model robust to domain shift. While

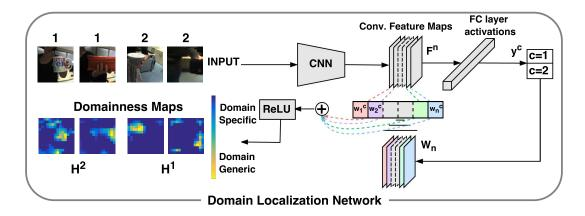


Fig. 1. Outline of the Domain Localization Network that produces the domainness maps. Here we consider as example the domain shift induced by object translation. As it can be expected, domain-generic regions are localized in correspondence of the objects while the background is domain specific. We use the same notation as in sec. III, we get a set of  $W_n$  filters per class that will guide the training of LoAd (see Fig. 2). Figure adapted from [29].

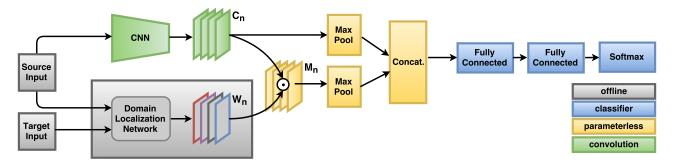


Fig. 2. An illustration of our Localized Adaptive (LoAd) Network. The colors are used to code different part of the architecture. With yellow we indicate that the multiplicative and concatenation layers execute operations that do not need parameter learning. The layers that are instead directly involved in the network parameter learning procedure are the green and the blue ones, corresponding to the convolutional and fully connected layers. Note that the final softmax performs object classification on the annotated source data, while the pre-trained domain localization network needs as input both the source and the target data but is unsupervised with respect to the object category labels.

designing the network, we need to answer two questions: how to localize domain-specific and domain-generic image regions, and how to integrate the obtained information to guide the attention of a deep learning model trained for object classification. The outline of the network and technical details for both answers are described in the following.

1) Domain localization: Discriminative information about two domains can be easily collected by training a deep model that differentiates among them. These information are stored in the inner layers of the network: inspired by [29], we exploit the gradients flowing into the final convolutional layer of a CNN to produce coarse maps about the spatial grounding of the domain in an image.

Basically the source and target images are given as input to the network sketched in Figure 1, which is pre-trained on Imagenet and fine-tuned on a single sigmoid unit for binary classification. We indicate with  $y^c = f(x)$  the softmax score at the last layer. Here f() is the input-output network mapping, and c = 1, 2 are the classes *i.e.* the domains in our case. The last convolutional layer produces  $n = 1, \ldots, N$ feature maps  $F_{ij}^n \in \mathbb{R}^{u \times v}$ , where i, j span on the width uand height v. These feature maps retain spatial information and we can measure how much each of them contributes to the final score for a class by calculating the derivatives  $\frac{\partial y^c}{\partial F_{ij}^n}$  which are then global average pooled in order to get a single number:

$$w_n^c = \underbrace{\frac{1}{Z} \sum_{i=1}^{u} \sum_{j=1}^{v}}_{\text{gradients via backprop}} \underbrace{\frac{\partial y^c}{\partial F_{ij}^n}}_{\text{gradients via backprop}} .$$
(1)

We can see that the derivative is positive if an increase in the value of the pixel  $F_{ij}^n$  yields an increase of the value of  $y^c$ . These weights are then used to define a rectified weighted linear combination of the feature maps

$$H^{c} = ReLU\left(\sum_{n=1}^{N} w_{n}^{c} F^{n}\right) \in \mathbb{R}^{u \times v}$$
<sup>(2)</sup>

which can be seen as coarse heatmaps. When starting from the AlexNet [32] basic architecture we have N = 256and u = v = 13. For visualization the heatmaps can be upsampled through bi-linear interpolation and we can use them to identify image regions shared by the domains, or specific of each of them: given an image of domain c = 1, the regions highlighted as important for domain c = 2 correspond to the *domain-generic* areas, while the regions highlighted as important for domain c = 1 are *domain-specific*. Same holds when inverting the domains. By following [1] we indicate the obtained heatmaps as *domainness maps*. Together with the network architecture, Figure 1 shows examples of domainness maps which highlight domain generic image regions.

2) Spatial attention by multiplicative fusion: Besides providing visual explanations about *where* the domain insists in an image, the procedure described above can be used to reduce the domain shift by guiding a learning procedure to attend the regions shared by the two domains. With this goal in mind we keep the *per-feature map activations* from the convolutional layer without summing over depth

$$W_n^c = ReLU(w_n^c F^n) \in \mathbb{R}^{u \times v}$$
 for  $n = 1 \dots N$ , (3)

in this way the information about how each filter contributed to the decision of a certain class (*i.e.* domain) is integrated in the filter itself. We propose to exploit the knowledge provided by these filters through *multiplicative fusion* [33] when training a network for object classification on the source.

A deep network with the same basic structure of that used for domain recognition (AlexNet) pre-trained on Imagenet and fine-tuned to minimize a softmax loss on the source object categories, will produce feature maps C of the same size of W at the last convolutional layer. Object and domain knowledge are then integrated by element-wise multiplication  $M = C \odot W$  to get convolutional maps that attend only domain-shared regions. The ReLU function in (3) is strictly selective and may reduce to zero many pixels also in gray areas of the image filters where domain specificity is questionable. With the aim of enhancing the domain-shared information without loosing information from the overall image appearance, we add back the original object filters by concatenating C to  $M^1$ .

3) LoAd Implementation: The final architecture of our LoAd network can be seen in Figure 2. From the input layer to the last convolutional layer, the architecture is the same as a standard AlexNet. Then the output feature maps are duplicated: one copy is kept as in its original form, the other is multiplicatively fused with the domain localization filters. Max pooling with an adaptive choice of the kernel and stride dimensions (see Section IV-C) is performed on each of the two branches which are then recombined by concatenation producing enriched feature maps with a highlight on the domain generic part of the images. The network ends with three fully connected layers with dimension  $2048 \rightarrow 2048 \rightarrow K$ , where K is the number of object categories to be recognized through the minimization of a softmax loss.

We implemented the LoAd network<sup>2</sup> with Torch7 [34]. Element-wise multiplication as well as concatenation are basic operations in Torch and could be easily used to prepare the filter integration layers. The adaptive max pooling layer was implemented as an extension of Torch7 while the domain localization network was implemented by starting from the code of [29] and we modified it according to the description provided above. We always start from Imagenet pre-trained models, so for both networks the initial layers till the last fully convolutional one are frozen while the remaining layers are either fine-tuned or trained from random initialization with learning rate  $5 \times 10^{-4}$  and weight decay of  $5 \times 10^{-4}$  as regularizer. For the fully connected layers the regularization is obtained through a dropout of 0.6. All these hyperparameters have been chosen using a validation set. The optimizer used in the training procedure is Stochastic Gradient Descent with momentum parameter [35] set to 0.9 and Nesterov method enabled [36]. We used a batch size of 256 and training was performed in parallel on four NVIDIA Titan X GPUs.

# **IV. EXPERIMENTS**

In this section we describe the experimental setup used to evaluate our LoAd network (IV-A) and the produced experimental results (IV-B). We also provide a detailed ablation study (IV-C) on different components of the proposed approach.

## A. Experimental Setup

For our experiments we use the *iCubWorld* dataset which was created as a benchmark for object recognition in robotics [38]. A human teacher shows a set of objects to the iCub robot, which uses a tracking routine to follow them with its gaze. Supervision is in form of objects' labels provided verbally by the human. In particular we focus on the *iCubWorld Transformations* [37] (see Figure 3-Left) which comprises 150 objects evenly divided into 15 categories with their appearance changing: each object is acquired while undergoing isolated visual transformations in order to study invariance to real-world nuisances. We considered two cases (see Figure 3-Right):

- **Translation:** the human moves in semi-circle around the iCub robot keeping approximately the same distance and pose of the object in the hand with respect to the cameras. Out of the whole rotation, that is covered on average by 150 images, we define two domains by considering only the first and last 50 images showing the object at the extreme of the semi-circle, starting on the left and ending on the right. Indeed in this movement the appearance of the object background changes significantly as well as the illumination conditions, while the object remains the same.
- Scale: the human moves the hand holding the object back and forth, thus changing the object scale with respect to the cameras. Also in this case the whole movement is depicted in 150 images on average and we pick only the first and the last 50 images to define our domains. The object in its extreme far and extreme close positions to the camera occupies a different portion of the image, thus inducing a significant changing in its overall appearance.

<sup>&</sup>lt;sup>1</sup>We also tried the alternative solution of using only multiplicative fusion in the form  $M = C \odot (W + 1)$  with lower results.

<sup>&</sup>lt;sup>2</sup>https://github.com/blackecho/LoAd-Network



Fig. 3. Left: Overview of the 15 object categories of the *iCubWorld Transformation* dataset with 10 instances per category. Figure adapted from [37]. Right: Illustrative description of the two domain adaptation tasks designed for our experiments. Out of the whole set of translation and rotation images, only the first 50 samples are considered as source data, while the last 50 samples define the target. To simplify the figure we show only 2 out of the beginning and ending 50 images and only 2 objects (book, mug) out of the whole set of 15 categories. Often the objects are not centered or can be seen only in part due to the large scale. Note also that the the set of object instances in the source and in the target do not overlap.

Since every category contains 10 object instances we divided them into 6 and 4 for the two domains, introducing a small unbalance that can be naturally present between source and target. Thus in both transformation cases, one domain (*left / close*) contains 4500 images while the other (*right / far*) contains 3000 images. Note also that the the set of object instances in the source and in the target do not overlap. Both domains are used as source and target in turn in our experiments. In particular we consider two settings:

- Adapt on whole-target: the whole labeled source data and the whole unlabeled target data are exploited during training and adaptation. At test time the learned model is used to annotate the target samples.
- Adapt on sub-target: during training all the source data are available, but only a sub-part of the target is provided. Specifically, the source is composed by samples of all the 15 object categories, while the target visible at the training phase contains only 8 object categories. Thus, while the source classifier can still be trained to recognize 15 classes, the joint adaptation process can leverage only 8 object categories. At test time the whole 15 object target set should be annotated, containing both the classes available during training and the initially unseen 7 categories.

To quantitatively verify the presence of the visual domain shift between the described data domains we run a first set of experiments by training a classifier on the source and then comparing the performance while testing on the source and on the target [10]. We started by extracting features from all the images by using the second fully-connected layer (fc7) of AlexNet pretrained on Imagenet which provides a representation vector of 4096 dimensions for each image. The source domain is then randomly divided into 80% -20% sets respectively used for training and testing a linear SVM classifier. The same model is finally tested also on the target. The obtained results are reported in Table I and show

#### TABLE I

Evaluation of the domain shift in our experimental setting when representing the images with AlexNet FC7 features. Here S/T stand for source/target, while  $X \rightarrow Y$  means that the classifier is trained on X and tested on Y. The presence of domain shift is indicated by the large drop in performance

Between  $S \to S$  and  $S \to T$ .

	S	Т	$S \rightarrow S$	$S \rightarrow T$
translation	left	right	98.33	45.80
	right	left	99.33	54.49
scale	close	far	99.45	18.44
	far	close	98.67	28.80

a drop in performance which indicate a significant amount of domain shift, even more evident in the scale case than in the translation one.

#### B. Experimental Analysis

We evaluate the performance of our LoAd network in reducing the domain gap for the translation and scale settings described above. As benchmark reference we use three domain adaptation approaches that have shown state of the art performance in computer vision for several non-robotic tasks:

- **DANN.** The Domain Adversarial Neural Network [18] takes as input both the labeled source and the unlabeled target data and promotes the emergence of features that are discriminative for the main learning task on the source domain and indiscriminate with respect to the shift between the domains. This is obtained by keeping a single CNN path till the second fully connected layer and then doubling the final part of the network with the standard branch that minimizes the classification loss and a new branch that learns to confuse the domain discriminator.
- Auto-DIAL. This is a deep learning network whose final objective is to minimize both the source classification

## TABLE II

PERCENTAGE CLASSIFICATION ACCURACY OF OUR LOAD NETWORK AND SEVERAL BASELINES ON THE DEFINED ICUBWORLD TRANSFORMATION SETTINGS. TO TAKE INTO CONSIDERATION POSSIBLE SMALL FLUCTUATIONS DUE TO THE NETWORK BATCH LEARNING, THE EXPERIMENTS WITH DEEP METHODS HAVE BEEN REPEATED FIVE TIMES AND WE REPORT HERE THE AVERAGE RESULTS WITH THEIR STANDARD DEVIATION. THE BEST RESULTS FOR EACH SETTING ARE HIGHLIGHTED IN BOLD.

		iCubWorld Translation			iCubWorld Scale		
		left $\rightarrow$ right	$right \rightarrow left$	average	$close \rightarrow far$	$far \rightarrow close$	average
Alexnet		$50.41 \pm 0.98$	$54.01 \pm 0.59$	52.21	$18.20 \pm 0.71$	$27.45 \pm 1.23$	22.83
	DANN [18]	$62.60 \pm 1.29$	$41.08 \pm 0.10$	51.08	38.86 ± 1.86	$47.87 \pm 0.31$	43.37
adap on	Auto-DIAL [19]	$58.51 \pm 1.16$	$60.67 \pm 1.21$	59.59	$36.33 \pm 0.10$	$42.58 \pm 0.12$	39.46
whole-target	ROOTS [1]	54.29	55.29	54.79	20.07	34.71	27.39
	LoAd	$67.35 \pm 0.97$	$61.75\pm0.54$	64.55	$29.68 \pm 1.52$	$31.43 \pm 0.49$	30.56
	DANN [18]	$57.94 \pm 2.54$	$40.37 \pm 0.53$	49.16	$22.71 \pm 1.52$	$34.56 \pm 0.36$	28.63
adapt on	Auto-DIAL [19]	$49.89 \pm 0.19$	$44.78 \pm 0.17$	47.33	$24.69 \pm 0.10$	$25.22 \pm 0.13$	24.96
sub-target	ROOTS [1]	54.29	55.29	54.79	20.07	34.71	27.39
	LoAd	$\textbf{67.10} \pm \textbf{0.97}$	$60.53 \pm 0.53$	63.82	$\textbf{28.38} \pm \textbf{1.45}$	$31.65 \pm 0.49$	30.01

loss and the target entropy loss by exploiting embedded domain alignment layers [19]. These layers perform batch normalization and induce a transformation of both the source and target distribution with a mixing parameter which is learned automatically.

• **ROOTS.** We use this short name to indicate the first work about learning the spatial roots of visual domain shift [1]. As already mentioned in Section II this approach was based on a computational intensive image patch occlusion process to produce domainness maps which were then statistically evaluated to create image features at different domainness levels. Linear SVM classifiers are then trained on the representations obtained at each level and the final annotation is based on the combined margin outputs. Here we adopt the strategy described in [1] to obtain the image representation, but we start from the maps produced through our efficient domain localization network (see section III-.1).

Finally, as non-adaptive reference we use standard AlexNet: the last fully connected layer of the network pre-trained on ImageNet is fine-tuned on the source samples and tested on the target.

Table II reports the classification accuracy obtained by the reference methods listed above and by our LoAd network. Let's focus first on the left part of the table containing results for the translation case. Here both DANN and Auto-DIAL improve over the standard CNN with the second better than the first on average. As we know, neither of these methods use local information but the image features are directly produced by end-to-end architectures. On the other hand, ROOTS exploits the domainness maps but the AlexNet features extracted from different image patches are then hand-crafted. The result is a method that still overcomes standard CNN but has lower performance than the other adaptive approaches. Finally our LoAd network outperforms all the competing methods. This remains true even when the target data available during the training phase covers just a subset of the source categories (adapt on sub-target rows of the table). Here DANN and Auto-DIAL show a significant performance drop while the accuracy of LoAd is

almost unchanged showing its robustness. Note that ROOTS results also remain unchanged and this support the hypothesis that the maps produced by the domain localization network when starting from a subset of categories contain the same information than that obtained over all the classes.

The right part of Table II shows the classification accuracy on the scale domain case produced by all the considered methods. As already indicated by the results in Table I, object scaling induces a larger domain shift than the one caused by translation, thus the adaptation task is more challenging. Here the best results are obtained by DANN, while LoAd improves on average over the AlexNet non adaptive baseline and over ROOTS but underperforms with respect to DANN and Auto-DIAL. However, when considering only a subset of the target classes for adaptation, the results obtained by DANN and Auto-DIAL decrease, while LoAd presents on average the best performance being just slightly affected by the change in training setting.

## C. Discussion

For a more in-depth analysis of the LoAd network, we present here an ablation study with separate evaluations on its components.

1) Domain localization performance: The role and functionality of the domain localization network can be qualitatively analyzed by observing the produced domainness maps. In the top part of Figure 4 we show four images from the translation setting, two from the left domain and two from the *right* domain. For each image the domain localization network produces two complementary maps: if the image belongs to the left domain, the left-map indicates what is domain-specific, while the right-map highlights domaingeneric areas *i.e.* the image parts that mostly make this sample similar to the right domain. Analogously, if the image belongs to the *right* domain, the left-map indicates domaingeneric areas. By comparing the maps with the images it can be easily seen that domain generic regions focus on the objects, while the domain specific ones focus on the background which is typical for each domain. The LoAd network uses the convolutional filters associated to the shown domain-generic maps while learning the object classification

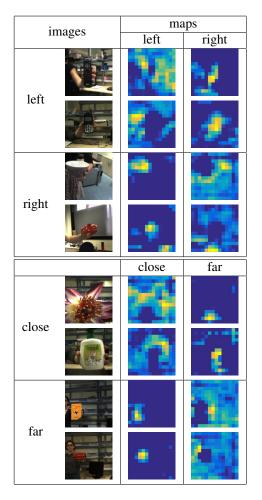


Fig. 4. Examples of domainness maps produced by the domain localization network: they highlight domain-specific and domain-generic image areas.

TABLE III EFFECT OF THE CAREFUL DESIGN OF THE LAST CNN POOLING LAYER WHICH ALSO ALLOW A REDUCTION IN THE NUMBER OF NEURONS IN FULLY CONNECTED LAYERS.

	iCubWorld Translation			
	left $\rightarrow$ right	$right \rightarrow left$	average	
pool5:6 $\times$ 6, fc:4096	55.40	57.40	56.40	
pool5:4 × 4, fc:2048	65.53	61.18	63.36	
pool5:3 $\times$ 3, fc:2048	65.23	60.87	63.05	
	iCubWorld Scale			
	$close \rightarrow far$	$far \rightarrow close$	average	
pool5:6 $\times$ 6, fc:4096	17.91	28.38	23.15	
pool5:4 $\times$ 4, fc:2048	25.64	29.49	27.57	
pool5:3 $\times$ 3, fc:2048	24.74	31.27	28.01	

model from the source data.

Similar considerations can be done for the scale case with examples shown in the bottom part of Figure 4. Here it can also be noticed that for the images of the *close* domain the far-maps tend to highlight only a portion of the object as well as part of the top corners background which is actually shared among the domains. We speculate that this effect influences LoAd results on scale and can explain the lower performance with respect to the competing DANN in the whole-target adaptation setting.

2) Careful choice of spatial pooling dimensions: When dealing with a domain shift that may be spatially grounded in the images, side tools that carefully manage localization can be extremely useful. The last pooling layer in standard deep architectures is at the interface between the convolutional part of the network that maintains local information from the images, and the fully connected part which instead disregards it. The design of this layer may have a significant impact on the final performance: we experienced it by changing the final dimensionality of the feature maps and adaptively calculating the window size and stride by following the same approach of [39]. The pool5 layer in AlexNet produces maps of size  $6 \times 6$  while we tested the effect of  $4 \times 4$  and  $3 \times 3$ maps. Besides reducing the filter dimensionality, this choice allows also to decrease the number of neurons in the fully connected layers to  $2048 \rightarrow 2048 \rightarrow K$  where K = 15 in our setting.

We report in Table III the obtained results on one classification run of the translation and scale domain shift tasks. Intuitively to reduce the map dimensionality we have to increase the pooling window size and this helps to produce a representation more invariant to the specific object location. Our LoAd network was designed to include adaptive pooling layers producing  $3 \times 3$  feature maps and fully connected layers of 2048 dimensions. By comparing the results here with that reported in Table II we can conclude that the careful design of the pooling layer has a relevant role in the final performance of LoAd.

# V. CONCLUSIONS

We presented an approach to domain adaptation that explicitly leverages over the spatial roots of the domain shift between source and target domains in an end-to-end deep architecture. We showed how this is especially beneficial in robot vision, where the most common reasons for domain shift have indeed a strong spatial connotation, which leads to strong experimental results on robot vision data. A further advantage of our approach is its ability to handle scenarios where the classes in the target are a subset of the classes in the source domain at training time, a mostly unresearched scenario of great relevance in robot vision due to the challenges of accessing target data during training.

Besides further testing of our approach, we will continue this work in three main directions: first, we will investigate up to which point LoAd can be applied to the open set domain adaptation scenario depicted in [20], with only a partial overlap between the classes in the source and the target domain at training and *test* time. Second, we will extend the framework so to move from domain adaptation to domain generalization, i.e. the ability to perform well on any possible target domain, as opposed to a given, specific one. Finally, we will move the approach to the multimodel setting, aiming for RGB-D domain adaptation and generalization, as this scenario is of tremendous relevance for robotics applications.

#### REFERENCES

- T. Tommasi, M. Lanzi, P. Russo, and B. Caputo, "Learning the roots of visual domain shift," in *TASK-CV Workshop at ECCV*, 2016.
- J. Jiang, "A literature survey on domain adaptation of statistical classifiers," 2008. [Online]. Available: http://www.mysmu.edu/faculty/ jingjiang/papers/da\_survey.pdf
- [3] G. Csurka, "A comprehensive survey on domain adaptation for visual applications," in *Domain Adaptation in Computer Vision Applications.*, ser. Advances in Computer Vision and Pattern Recognition. Springer, 2017, pp. 1–35.
- [4] J. Donahue, Y. Jia, O. Vinyals, J. Hoffman, N. Zhang, E. Tzeng, and T. Darrell, "Decaf: A deep convolutional activation feature for generic visual recognition," in *ICML*, 2014.
- [5] B. Chu, V. Madhavan, O. Beijbom, J. Hoffman, and T. Darrell, "Best practices for fine-tuning visual classifiers to new domains," in *TASK-CV Workshop at ECCV*, 2016.
- [6] J. Huang, A. J. Smola, A. Gretton, K. M. Borgwardt, and B. Scholkopf, "Correcting sample selection bias by unlabeled data," in *NIPS*, 2006.
- [7] B. Gong, K. Grauman, and F. Sha, "Connecting the dots with landmarks: Discriminatively learning domain-invariant features for unsupervised domain adaptation," in *ICML*, 2013.
- [8] W.-S. Chu, F. De la Torre, and J. F. Cohn, "Selective transfer machine for personalized facial action unit detection," in CVPR, 2013.
- [9] X. Zeng, W. Ouyang, M. Wang, and X. Wang, "Deep learning of scene-specific classifier for pedestrian detection," in *ECCV*, 2014.
- [10] K. Saenko, B. Kulis, M. Fritz, and T. Darrell, "Adapting visual category models to new domains." in ECCV, 2010.
- [11] B. Kulis, K. Saenko, and T. Darrell, "What you saw is not what you get: Domain adaptation using asymmetric kernel transforms," in *CVPR*, 2011.
- [12] B. Fernando, A. Habrard, M. Sebban, and T. Tuytelaars, "Unsupervised visual domain adaptation using subspace alignment," in *ICCV*, 2013.
- [13] B. Gong, Y. Shi, F. Sha, and K. Grauman, "Geodesic flow kernel for unsupervised domain adaptation," in CVPR, 2012.
- [14] B. Sun, J. Feng, and K. Saenko, "Return of frustratingly easy domain adaptation," in AAAI, 2016.
- [15] M. Long, Y. Cao, J. Wang, and M. I. Jordan, "Learning transferable features with deep adaptation networks," in *ICML*, 2015.
- [16] B. Sun and K. Saenko, "Deep coral: Correlation alignment for deep domain adaptation," in TASK-CV Workshop at ECCV, 2016.
- [17] M. Long, H. Zhu, J. Wang, and M. I. Jordan, "Unsupervised domain adaptation with residual transfer networks," in *NIPS*, 2016.
- [18] Y. Ganin, E. Ustinova, H. Ajakan, P. Germain, H. Larochelle, F. Laviolette, M. Marchand, and V. Lempitsky, "Domain-adversarial training of neural networks," *Journal of Machine Learning Research*, vol. 17, 2016.
- [19] F. M. Carlucci, L. Porzi, B. Caputo, E. Ricci, and S. R. Bulo, "Autodial: Automatic domain alignment layers," in *ICCV*, 2017.
- [20] P. P. Busto and J. Gall, "Open set domain adaptation," in ICCV, 2017.
- [21] A. A. Rusu, M. Vecerik, T. Rothrl, N. Heess, R. Pascanu, and R. Hadsell, "Sim-to-real robot learning from pixels with progressive nets," in *CoRL*, 2017.
- [22] J. Tobin, R. Fong, A. Ray, J. Schneider, W. Zaremba, and P. Abbeel., "Domain randomization for transferring deep neural networks from simulation to the real world," in *IROS*, 2017.
- [23] E. Tzeng, C. Devin, J. Hoffman, C. Finn, P. Abbeel, S. Levine, K. Saenko, and T. Darrell, "Adapting deep visuomotor representations with weak pairwise constraints," in *Workshop on Algorithmic Foundations in Robotics (WAFR)*, 2016.
- [24] M. Wulfmeier, A. Bewley, and I. Posner, "Addressing appearance change in outdoor robotics with adversarial domain adaptation," in *IROS*, 2017.
- [25] G. Costante, T. A. Ciarfuglia, P. Valigi, and E. Ricci, "Transferring knowledge across robots: A risk sensitive approach," *Robotics and Autonomous Systems*, vol. 65, pp. 1–14, 2015.
- [26] A. Z. K. Simonyan, A. Vedaldi, "Deep inside convolutional networks: Visualising image classification models and saliency maps," in *ICLR Workshop*, 2014.
- [27] J. T. Springenberg, A. Dosovitskiy, T. Brox, and M. Riedmiller, "Striving for simplicity: The all convolutional net," in *ICLR workshop*, 2015.
- [28] B. Zhou, A. Khosla, L. A., A. Oliva, and A. Torralba, "Learning Deep Features for Discriminative Localization." in CVPR, 2016.

- [29] R. R. Selvaraju, A. Das, R. Vedantam, M. Cogswell, D. Parikh, and D. Batra, "Grad-cam: Why did you say that? visual explanations from deep networks via gradient-based localization," in *ICCV*, 2017. [Online]. Available: https://github.com/ramprs/grad-cam
- [30] M. D. Zeiler and R. Fergus, "Visualizing and understanding convolutional networks," in ECCV, 2014.
- [31] M. Oquab, L. Bottou, I. Laptev, and J. Sivic, "Learning and transferring mid-level image representations using convolutional neural networks," in CVPR, 2014.
- [32] I. S. Alex Krizhevsky and G. E. Hinton, "Imagenet classification with deep convolutional neural networks," in *NIPS*, 2012.
- [33] E. Park, X. Han, T. Berg, and A. Berg, "Combining multiple sources of knowledge in deep cnns for action recognition," in WACV, 2016.
- [34] R. Collobert, K. Kavukcuoglu, and C. Farabet, "Torch7: A matlab-like environment for machine learning," *NIPS*, 2011.
- [35] I. Sutskever, J. Martens, G. Dahl, and G. Hinton, "On the importance of initialization and momentum in deep learning," in *ICML*, 2013.
- [36] Y. Nesterov, "A method of solving a convex programming problem with convergence rate  $o(1/k^2)$ ," *Soviet Mathematics Doklady*, vol. 27, 1983.
- [37] G. Pasquale, C. Ciliberto, L. Rosasco, and L. Natale, "Object identification from few examples by improving the invariance of a deep convolutional neural network," in *IROS*, 2016.
- [38] G. Pasquale, C. Ciliberto, F. Odone, L. Rosasco, and L. Natale, "Teaching iCub to recognize objects using deep Convolutional Neural Networks," in Workshop on Machine Learning for Interactive Systems at ICML, 2015.
- [39] K. He, X. Zhang, S. Ren, and J. Sun, "Spatial pyramid pooling in deep convolutional networks for visual recognition," *IEEE Trans. Pattern Anal. Mach. Intell.*, vol. 37, no. 9, pp. 1904–1916, 2015.