Observer-Based Controllers for Incrementally Quadratic Nonlinear Systems with Disturbances

Xiangru Xu, Behçet Açıkmeşe, Martin J. Corless

Abstract-Robust global stabilization of nonlinear systems by observer-based feedback controllers is a challenging task. This paper investigates the problem of designing observer-based stabilizing controllers for incrementally quadratic nonlinear systems with external disturbances. The nonlinearities considered in the system model satisfy the incremental quadratic constraints, which are characterized by incremental multiplier matrices and encompass many common nonlinearities. The simultaneous search for the observer and the controller gain matrices is formulated as a feasibility problem of linear matrix inequalities, for two parameterizations (i.e., the block diagonal parameterization and the block anti-triangular parameterization) of the incremental multiplier matrices, respectively. The closed-loop system implementing the observer-based feedback controller is proven to be input-to-state stable with respect to external disturbances. Using the proposed continuous-time observer-based controllers, eventtriggered controllers with time regularization are constructed for globally Lipschitz systems, such that the closed-loop system is Zeno-free and input-to-state practically stable.

I. INTRODUCTION

As the state variables of a system are difficult or expensive to measure in practice, output feedback control design has received a lot of attention (see, e.g., [1], [2], [3], [4]) and found applications in biological systems [5], [6], [7], mechanical systems [8], [9], [10], power systems [11], [12], and networked control systems [13], [14], among others. For linear systems, the output feedback stabilizing control design problem can be solved by designing the state-feedback controller and the state observer independently, which is known as the *controller-observer* separation principle. For nonlinear systems, a certainty-equivalence implementation of a globally stabilizing state-feedback controller with an asymptotic observer can lead to finite escape time (e.g., see the counter-examples in [15], [16]), which makes observer-based stabilizing controller design a challenging problem [17]. By using a high-gain observer [18], [19], separation principles for input-output linearizable systems were studied in [20], [21], [22], [23] and semiglobal asymptotic stability of the resulting closed-loop systems was proven in these papers. Separation principles for some other special class of nonlinear systems were also investigated, such as bilinear systems [24], [25], non-affine nonlinear systems [26], systems with nondecreasing or slope-restricted nonlinearities [27], [28], [29], and cascaded systems [30], [31]. Apart from the certaintyequivalence approach, interdependent design of the controller and the observer was investigated in [32], [33], [34].

Linear matrix inequalities (LMIs) provide a computationally efficient approach for the synthesis of observer-based output feedback controllers [35], where the main difficulty lies in the coupling between the unknown matrices of the observer and the controller and the Lyapunov matrices. For linear systems, LMI-based conditions were proposed for the robust observerbased stabilization of linear systems with state perturbations [36] or with parametric uncertainties [37], [38]. For nonlinear systems, the synthesis problem is often formulated as the feasibility of bilinear matrix inequalities (BMIs), which is known to be an NP-hard problem [39]. Different approaches that aim to transform the non-convex BMI conditions to convex LMI conditions have been proposed: [38] studied observerbased controller design for Lipschitz nonlinear systems with uncertain parameters, and developed an LMI-based design technique that relies on the linearization of the corresponding BMIs; [40] investigated observer-based control design for the interconnection of a linear system and an uncertain nonlinear operator satisfying the integral quadratic constraint, and proposed a sequential LMI algorithm to solve BMIs; [41] studied output feedback control of discrete-time parametric uncertain Lure systems, and developed an LMI-based iterative algorithm to solve BMIs. Moreover, [42] investigated H_{∞} stabilization of discrete-time globally Lipschitz nonlinear systems, and provided LMI-based conditions that compute simultaneously the observer and controller gains; [43] considered asymptotic stabilization of continuous-time Lipschitz nonlinear systems and developed LMI-based conditions that synthesize the gain matrices of the observer-based controller.

This paper considers observer-based output feedback global stabilization of a class of nonlinear systems whose nonlinearities satisfy incremental quadratic constraints. The incremental quadratic constraint is characterized by an incremental quadratic inequality with incremental multiplier matrices [44], [45], [46], [47], [48], [49]. This characterization with incremental multiplier matrices provides a general framework to represent many common classes of nonlinearities (e.g., globally Lipschitz nonlinearities, incrementally sector bounded nonlinearities, non-decreasing nonlinearities and the polytopic Jacobian nonlinearities), implying a wide range of applicability for the proposed theoretical results. Observer design for systems with nonlinearities satisfying incremental quadratic constraints was studied in [48], which was later generalized to the systems with bounded exogenous disturbances in [50]. Observer-based control design for some special classes of

X. Xu is with the Department of Mechanical Engineering, University of Wisconsin-Madison, Madison, WI, USA (email: xiangru.xu@wisc.edu).

B. Açıkmeşe is with the Department of Aeronautics & Astronautics, University of Washington, Seattle, WA, USA (email: behcet@uw.edu).

M. J. Corless is with the School of Aeronautics & Astronautics, Purdue University, W. Lafayette, IN, USA (email: corless@purdue.edu).

incrementally quadratic nonlinear systems have been investigated in [28], [43], [51], [52], [53].

Motivated by the development of networked control systems, event-triggered control (ETC) has recently received a lot of attention as it provides a new control paradigm to reduce the resource consumption of networked control systems whose communication bandwidth and computational power are usually limited [54], [55], [56]. Most of the ETC results assume that full-state information is available, but this assumption is restrictive since many systems only have information on their measured outputs. Extending results on observer-based, event-triggered control design from linear systems (e.g., see [57], [58], [59]) to nonlinear systems is difficult [60]. Existing results on ETC design for nonlinear systems mostly assume that the continuous-time observer-based controllers are already given, but the observers and controllers themselves can be hard to construct. When external disturbances or measurement noise are present, the triggering rules also need to be carefully designed to rule out the Zeno phenomenon [60], [61], [62], e.g., using time regularization to enforce a built-in lower bound for inter-execution times.

The main contributions of the paper are summarized as follows. For incrementally quadratic nonlinear systems affected by external disturbances and measurement noise, LMIbased sufficient conditions are developed for the design of robust stabilizing observer-based controllers. The simultaneous search for the observer and the controller gain matrices is formulated as a feasibility problem of LMIs when the incremental multiplier matrices are parameterized as the block diagonal matrices or the block anti-triangular matrices. The resulting closed-loop system is proven to be input-to-state stable with respect to disturbances. Using the proposed continuous-time observer-based controller, event-triggered controllers are constructed for globally Lipschitz systems affected by external disturbances and measurement noise where the triggering rule is designed with an enforced positive lower-bound on interexecution times. The resulting closed-loop system is Zeno-free and input-to-state practically stable with respect to external disturbances. A preliminary version of this work appeared in [63]. The present paper is different from [63] in the following important ways: the system model considered is subject to external disturbances and measurement noise; the event-triggered mechanism is considered; complete proofs are included, and more discussion is added. The remainder of the paper is organized as follows: Section II introduces preliminaries on incremental quadratic constraints and input-to-state practical stability, Section III develops LMI-based conditions for the design of robust stabilizing observer-based controllers for two parameterizations of the incremental multiplier matrices, Section IV presents the event-triggered controller design, Section V provides a simulation example, and Section VI provides the conclusions.

Notation. \mathbb{R}_0^+ denotes the set of non-negative real numbers; ||x|| denotes the 2-norm of a vector x; ||P|| denotes the maximum singular value of a matrix P; $\lambda_m(P)$ and $\lambda_M(P)$ denote the minimum and maximum eigenvalues of a symmetric matrix P, respectively; I_n denotes an identity matrix of size n; $\mathbf{0}_{n_1 \times n_2}$ and $\mathbf{0}_n$ denote the zero matrix of size $n_1 \times n_2$ and the zero vector of size n, respectively, where the subscript will be omitted when clear from context. For symmetric matrices, * denotes entries whose values follow from symmetry. For a matrix $M, M \succ 0, M \succeq 0, M \prec 0, M \preceq 0$ mean Mis positive definite, positive semi-definite, negative definite, and negative semi-definite, respectively. A continuous function $f: \mathbb{R}_0^+ \to \mathbb{R}_0^+$ belongs to class \mathcal{K} (denoted as $f \in \mathcal{K}$) if it is strictly increasing and f(0) = 0; f belongs to class \mathcal{K}_{∞} (denoted as $f \in \mathcal{K}_{\infty}$) if $f \in \mathcal{K}$ and $f(r) \to \infty$ as $r \to \infty$. A continuous function $f: \mathbb{R}_0^+ \times \mathbb{R}_0^+ \to \mathbb{R}_0^+$ belongs to class \mathcal{KL} (denoted as $f \in \mathcal{KL}$) if for each fixed s, the function $f(\cdot, s) \in \mathcal{K}_{\infty}$ and for each each fixed r, the function $f(r, \cdot)$ is decreasing and $f(r, s) \to 0$ as $s \to 0$.

II. PRELIMINARIES

Consider the following nonlinear system

$$\begin{cases} \dot{x} = Ax + Bu + Ep(q) + E_w w, \\ y = Cx + Du + F_w w, \\ q = C_q x, \end{cases}$$
(1)

where $x \in \mathbb{R}^{n_x}$ is the state, $u \in \mathbb{R}^{n_u}$ is the control input, $y \in \mathbb{R}^{n_y}$ is the measured output, $p : \mathbb{R}^{n_q} \to \mathbb{R}^{n_p}$ is the known nonlinearity of the system, $w \in \mathbb{R}^{n_w}$ is the unknown external disturbance or measurement noise, and $A \in \mathbb{R}^{n_x \times n_x}, B \in$ $\mathbb{R}^{n_x \times n_u}, C \in \mathbb{R}^{n_y \times n_x}, D \in \mathbb{R}^{n_y \times n_u}, C_q \in \mathbb{R}^{n_q \times n_x}, E \in$ $\mathbb{R}^{n_x \times n_p}, E_w \in \mathbb{R}^{n_x \times n_w}, F_w \in \mathbb{R}^{n_y \times n_w}$ are constant matrices of appropriate dimensions.

The characterization of the nonlinearity p is based on incremental multiplier matrices [48], [49].

Definition 1. Given a function $p : \mathbb{R}^{n_q} \to \mathbb{R}^{n_p}$, a symmetric matrix $M \in \mathbb{R}^{(n_q+n_p)\times(n_q+n_p)}$ is called an incremental multiplier matrix (δ -MM) for p if it satisfies the following incremental quadratic constraint for all $q_1, q_2 \in \mathbb{R}^{n_q}$:

$$\begin{pmatrix} \delta q \\ \delta p \end{pmatrix}^{\top} M \begin{pmatrix} \delta q \\ \delta p \end{pmatrix} \ge 0$$
 (2)

where $\delta q = q_2 - q_1$, $\delta p = p(q_2) - p(q_1)$.

For a given nonlinearity p, its δ -MM is not unique. Denote \mathcal{M} as the set of incremental multiplier matrices for p. If $M \in \mathcal{M}$, then $\lambda M \in \mathcal{M}$ for any $\lambda \geq 0$.

Remark 1. The global Lipschitz condition $||p(q_2) - p(q_1)|| \le \gamma ||q_2 - q_1||$ where $\gamma > 0$ can be expressed in the form of (2) with

$$M = \begin{pmatrix} \gamma^2 I & \mathbf{0} \\ \mathbf{0} & -I \end{pmatrix}.$$
 (3)

The incrementally sector bounded nonlinearity $(\delta p - K_1 \delta q)^\top S(\delta p - K_2 \delta q) \leq 0$ where $S = S^\top$ can be expressed in the form of (2) with

$$M = \begin{pmatrix} -K_1^{\top} S K_2 - K_2^{\top} S K_1 & * \\ S(K_1 + K_2) & -2S \end{pmatrix}.$$
 (4)

The nondecreasing nonlinearity, which satisfies $\delta p^{\top} \delta q \ge 0$, can be expressed in the form of (2) with

$$M = \begin{pmatrix} \mathbf{0} & I \\ I & \mathbf{0} \end{pmatrix}. \tag{5}$$

Refer to [48], [49] for some other nonlinearities that can be expressed using the incremental quadratic constraint.

Next, we introduce input-to-state practical stability and its characterization using Lyapunov functions. Consider the system

$$\dot{x} = f(x, u) \tag{6}$$

where $f : \mathbb{R}^{n_x} \times \mathbb{R}^{n_u} \to \mathbb{R}^{n_x}$ is a locally Lipschitz function and $u : \mathbb{R} \to \mathbb{R}^{n_u}$ is a measurable essentially bounded input. Define $x(t, x_0, u)$ as the solution of (6) with initial state x_0 and input u, which satisfies $x(0, x_0, u) = x_0$.

Definition 2. (Def. 2.1 of [64]) The system (6) is called inputto-state practically stable (ISpS) w.r.t. u, if there exist functions $\beta_1 \in \mathcal{KL}, \beta_2 \in \mathcal{K}$ and a non-negative constant d such that for every initial state x_0 and every measurable essentially bounded u defined on $[0, \infty)$, the solution $x(t, x_0, u)$ exists on $[0, \infty)$ and satisfies

$$\|x(t, x_0, u)\| \le \beta_1(\|x_0\|, t) + \beta_2(\|u\|_{\infty}) + d, \ \forall t \ge 0$$
(7)

where $||u||_{\infty} := \text{ess sup}_{t>0} ||u(t)||$.

When (7) is satisfied with d = 0, the system is said to be *input-to-state stable* (ISS) w.r.t. u [65].

Definition 3. (Remark 2.2 of [64]) A smooth function $V : \mathbb{R}^n \to \mathbb{R}$ is said to be an ISpS-Lyapunov function for the system (6) if V is radially unbounded, positive definite and there exist functions $\gamma \in \mathcal{K}_{\infty}, \chi \in \mathcal{K}$ and a non-negative constant d such that the following condition holds:

$$\nabla V(x)^T f(x, u) \le -\gamma(\|x\|) + \chi(\|u\|) + d.$$
(8)

Instead of requiring inequality (8), the ISpS-Lyapunov function can be also defined equivalently as follows: a smooth, positive definite, radially unbounded function V is an ISpS-Lyapunov function for the system (6) if there exist a positivedefinite function γ , a class \mathcal{K} function χ and a non-negative constant d such that the following condition holds (Def. 2.2 of [64]):

$$\|x\| \ge \chi(\|u\|) + d \Rightarrow \nabla V(x)^T f(x, u) \le -\gamma(\|x\|).$$
(9)

The existence of an *ISpS-Lyapunov function* is a necessary and sufficient condition for the ISpS property.

Proposition 1. [66] The system (6) is ISpS (resp. ISS) if and only if it has an ISpS- (resp. ISS-) Lyapunov function.

In particular, if there exist a symmetric and positive definite matrix $P = P^{\top} \succ 0$, two constants $\alpha > 0, d \ge 0$ and a function $\chi \in \mathcal{K}_{\infty}$ such that the positive definite function $V(x) = x^{\top}Px$ satisfies

$$\nabla V(x)^T f(x, u) \le -\alpha V(x) + \chi(\|u\|) + d, \qquad (10)$$

then V is an ISpS-Lyapunov function satisfying (8) with $\gamma(||x||) = \alpha \lambda_m(P) ||x||^2$, implying that (6) is ISpS w.r.t. u.

III. LMI-BASED CONDITIONS FOR ROBUST GLOBAL STABILIZATION OF INCREMENTALLY QUADRATIC NONLINEAR SYSTEMS

Consider a system described by (1) where the nonlinear term p satisfies the incremental quadratic constraint (2) for some $M \in \mathcal{M}$. In this section, a continuous-time observer and a feedback controller will be designed for (1), such that the closed-loop system is ISS w.r.t. w. LMI-based sufficient conditions will be given for the simultaneous design of the observer and controller gain matrices.

The following observer is proposed:

$$\begin{cases} \hat{x} = A\hat{x} + Bu + Ep(\hat{q} + L_1(\hat{y} - y)) + L_2(\hat{y} - y), \\ \hat{y} = C\hat{x} + Du, \\ \hat{q} = C_q\hat{x}, \end{cases}$$
(11)

where L_1, L_2 are gain matrices to be designed. This observer contains a copy of the plant and two correction terms, the *nonlinear injection term* $L_1(\hat{y} - y)$ and the Luenberger-type *correction term* $L_2(\hat{y} - y)$. Based on observer (11), we design the feedback controller u as

$$u = k(\hat{x}) \tag{12}$$

where $k : \mathbb{R}^{n_x} \to \mathbb{R}^{n_u}$ is a function that has the form of

$$k(x) = K_1 x + K_2 p(C_q x)$$
(13)

with gain matrices $K_1 \in \mathbb{R}^{n_u \times n_x}$, $K_2 \in \mathbb{R}^{n_u \times n_p}$ to be designed. Defining the estimation error by

$$e(t) = x(t) - \hat{x}(t)$$

the input (12) can be rewritten as

$$u = k(x) - \Delta k(x, \hat{x})$$

where $\Delta k(x, \hat{x}) = k(x) - k(\hat{x})$. Recalling (13), Δk can be expressed as $\Delta k = K_1 e - K_2 \Delta p$ where

$$\Delta p = p(\hat{q}) - p(q). \tag{14}$$

The closed-loop system resulting from the observer-based controller (12) can now be expressed as

$$\begin{cases} \dot{x} = (A + BK_1)x + (E + BK_2)p - B\Delta k + E_w w, \\ \dot{e} = (A + L_2C)e - E\delta p + (E_w + L_2F_w)w, \end{cases}$$
(15)

where

$$\begin{cases} \delta p = p(q + \delta q) - p(q), \\ \delta q = -(C_q + L_1 C)e - L_1 F_w w. \end{cases}$$
(16)

Defining $z = \begin{pmatrix} x \\ e \end{pmatrix}$, dynamics (15) are expressed compactly as

$$\dot{z} = A_c z + H_1 p + H_2 \delta p + H_3 \Delta p + H_4 w$$
(17)

where Δp is given in (14), δp is given in (16), and

$$A_c = \begin{pmatrix} A + BK_1 & -BK_1 \\ \mathbf{0} & A + L_2C \end{pmatrix}, \tag{18}$$

$$\begin{cases} H_1 = \begin{pmatrix} E + BK_2 \\ \mathbf{0} \end{pmatrix}, \ H_2 = \begin{pmatrix} \mathbf{0} \\ -E \end{pmatrix}, \\ H_3 = \begin{pmatrix} BK_2 \\ \mathbf{0} \end{pmatrix}, \ H_4 = \begin{pmatrix} E_w \\ E_w + L_2 F_w \end{pmatrix}. \end{cases}$$
(19)

The following proposition provides a sufficient condition for the closed-loop system (17) to be ISS w.r.t. w.

Proposition 2. Consider the system described by (1)-(2) with $p(\mathbf{0}) = \mathbf{0}$. Suppose that there exist matrices $L_1 \in \mathbb{R}^{n_q \times n_y}, L_2 \in \mathbb{R}^{n_x \times n_y}, K_1 \in \mathbb{R}^{n_u \times n_x}, K_2 \in \mathbb{R}^{n_u \times n_p}, P \in \mathbb{R}^{2n_x \times 2n_x}$ with $P \succ 0$, and real numbers $\alpha_0 > 0, \mu > 0, \sigma_1 \ge 0, \sigma_2 \ge 0, \sigma_3 \ge 0$ such that

$$\begin{pmatrix} S_0 & S_1 \\ * & \mathbf{0} \end{pmatrix} + \sigma_1 S_2^\top M S_2 + \sigma_2 S_3^\top M S_3 + \sigma_3 S_4^\top M S_4 \\ - \mu S_5^\top S_5 \leq 0$$
 (20)

where

$$\begin{split} S_{0} &= PA_{c} + A_{c}^{'}P + \alpha_{0}P, \\ S_{1} &= \left(PH_{1} \ PH_{2} \ PH_{3} \ PH_{4}\right), \\ S_{2} &= \begin{pmatrix} C_{q} & \mathbf{0}_{n_{q} \times (n_{x} + 3n_{p} + n_{w})} \\ \mathbf{0}_{n_{p} \times 2n_{x}} & I_{n_{p}} & \mathbf{0}_{n_{p} \times (2n_{p} + n_{w})} \end{pmatrix}, \\ S_{3} &= \begin{pmatrix} \mathbf{0}_{n_{q} \times n_{x}} & -\left(C_{q} + L_{1}C\right) & \mathbf{0}_{n_{q} \times 3n_{p}} & -L_{1}F_{w} \\ \mathbf{0}_{n_{p} \times (2n_{x} + n_{p})} & I_{n_{p}} & \mathbf{0}_{n_{p} \times (n_{p} + n_{w})} \end{pmatrix}, \\ S_{4} &= \begin{pmatrix} \mathbf{0}_{n_{q} \times n_{x}} & -C_{q} & \mathbf{0}_{n_{q} \times (3n_{p} + n_{w})} \\ \mathbf{0}_{n_{p} \times (2n_{x} + 2n_{p})} & I_{n_{p}} & \mathbf{0}_{n_{p} \times n_{w}} \end{pmatrix}, \\ S_{5} &= (\mathbf{0}_{n_{w} \times (2n_{x} + 3n_{p})} & I_{n_{w}}). \end{split}$$

Then the closed-loop system (17) is ISS w.r.t. w and satisfies $\dot{V} \leq -\alpha_0 V + \mu ||w||^2$ where $V(z) = z^\top P z$.

Proof. Since M is a δ -MM for p and $p(\mathbf{0}) = \mathbf{0}$, it holds that

$$\begin{pmatrix} q \\ p \end{pmatrix}^{\top} M \begin{pmatrix} q \\ p \end{pmatrix} \ge 0, \begin{pmatrix} \delta q \\ \delta p \end{pmatrix}^{\top} M \begin{pmatrix} \delta q \\ \delta p \end{pmatrix} \ge 0, \begin{pmatrix} \Delta q \\ \Delta p \end{pmatrix}^{\top} M \begin{pmatrix} \Delta q \\ \Delta p \end{pmatrix} \ge 0,$$
where δp δq are given in (16). Δp is given in (14), and

where $\delta p, \delta q$ are given in (16), Δp is given in (14), and

$$\Delta q = C_q \hat{x} - C_q x = -C_q e. \tag{21}$$

With $\xi = (x^\top e^\top p^\top \delta p^\top \Delta p^\top w^\top)^\top$,

$$\begin{pmatrix} q \\ p \end{pmatrix} = S_2 \xi, \quad \begin{pmatrix} \delta q \\ \delta p \end{pmatrix} = S_3 \xi, \quad \begin{pmatrix} \Delta q \\ \Delta p \end{pmatrix} = S_4 \xi.$$

Hence, $\xi^{\top} S_2^{\top} M S_2 \xi \ge 0, \xi^{\top} S_3^{\top} M S_3 \xi \ge 0, \xi^{\top} S_4^{\top} M S_4 \xi \ge 0$. Pre- and post-multiply (20) by ξ^{\top} and ξ , respectively. Since $\sigma_1, \sigma_2, \sigma_3$ are non-negative, we obtain that

$$\boldsymbol{\xi}^{\top} \begin{pmatrix} S_0 & S_1 \\ * & \mathbf{0} \end{pmatrix} \boldsymbol{\xi} - \boldsymbol{\mu} \boldsymbol{\xi}^{\top} S_5^{\top} S_5 \boldsymbol{\xi} \le 0.$$
 (22)

Consider the positive definite function defined by $V(z) = z^{\top}Pz$. Then, it is easy to check that $\dot{V} + \alpha_0 V - \mu w^{\top} w$ is equal to the left hand side of (22) where \dot{V} is the derivative of V along the trajectories of (17). Therefore, V is an ISS-Lyapunov function since $\dot{V} \leq -\alpha_0 V + \mu ||w||^2$. The conclusion follows from Proposition 1.

Clearly, matrix inequality (20) is not a LMI. In the next two subsections, we will consider two parameterizations of the δ -MM M and provide LMI conditions which can be used to solve for M and gain matrices L_1, L_2, K_1, K_2 simultaneously.

A. Block Diagonal Parameterization

This subsection considers a block diagonal parameterization of the δ -MM for p. We first make the following two assumptions on the parameterizations of M.

Assumption 1. There exist a set \mathcal{N}_1 of matrix pairs (X_1, Y_1) with $X_1 \in \mathbb{R}^{n_q \times n_q}$, $Y_1 \in \mathbb{R}^{n_p \times n_p}$ symmetric, and an invertible matrix T_1 with

$$T_1 = \begin{pmatrix} T_{11} & T_{12} \\ T_{13} & T_{14} \end{pmatrix}$$
(23)

and $T_{14} \in \mathbb{R}^{n_p \times n_p}$ invertible, such that M_1 given below is a δ -MM of p for all $(X_1, Y_1) \in \mathcal{N}_1$:

$$M_1 = T_1^{\top} \tilde{M}_1 T_1 \quad \text{where} \quad \tilde{M}_1 = \begin{pmatrix} X_1 & \mathbf{0} \\ \mathbf{0} & -Y_1 \end{pmatrix}. \tag{24}$$

Assumption 2. There exist a set \mathcal{N}_2 of matrix pairs (X_2, Y_2) with $X_2 \in \mathbb{R}^{n_q \times n_q}$, $Y_2 \in \mathbb{R}^{n_p \times n_p}$ symmetric and invertible, and an invertible matrix T_2 with

$$T_2 = \begin{pmatrix} T_{21} & T_{22} \\ T_{23} & T_{24} \end{pmatrix}$$
(25)

and $T_{24} \in \mathbb{R}^{n_p \times n_p}$ invertible, such that M_2 given below is a δ -MM of p for all $(X_2, Y_2) \in \mathcal{N}_2$:

$$M_2 = T_2^{\top} \tilde{M}_2 T_2 \text{ where } \tilde{M}_2 = \begin{pmatrix} X_2^{-1} & \mathbf{0} \\ \mathbf{0} & -Y_2^{-1} \end{pmatrix}.$$
 (26)

Remark 2. For the globally Lipschitz nonlinearity $||p(q_2) - p(q_1)|| \le \gamma ||q_2 - q_1||$, the matrix M in (3) satisfies Assumption 1 and 2 if we choose

$$T_1 = T_2 = \begin{pmatrix} \gamma I & \mathbf{0} \\ \mathbf{0} & I \end{pmatrix}, \ \mathcal{N}_1 = \mathcal{N}_2 = \{ (\lambda I, \lambda I) | \lambda > 0 \}.$$

For the incrementally sector bounded nonlinearity $(\delta p - K_1 \delta q)^\top S(\delta p - K_2 \delta q) \leq 0$ where S is symmetric and invertible, the matrix M in (4) satisfies Assumption 1 and 2 if we choose

$$T_1 = T_2 = \begin{pmatrix} K_2 - K_1 & \mathbf{0} \\ K_2 + K_1 & -2I \end{pmatrix}, \ \mathcal{N}_1 = \mathcal{N}_2 = \{ (\lambda S, \lambda S) | \lambda > 0 \}.$$

For the nondecreasing nonlinearity $\delta p^{\top} \delta q \ge 0$, the matrix M in (5) satisfies Assumption 1 and 2 if we choose

$$T_1 = T_2 = \begin{pmatrix} I & I \\ I & -I \end{pmatrix}, \ \mathcal{N}_1 = \mathcal{N}_2 = \{(\lambda I, \lambda I) | \lambda > 0\}.$$

 \mathcal{N}_1 and \mathcal{N}_2 do not have to be the set of scalings of a matrix pair as in the examples above. For instance, for the nonlinearity whose Jacobian is confined within a polytope or a cone, \mathcal{N}_1 that satisfies Assumption 1 (or \mathcal{N}_2 that satisfies Assumption 2) is characterized via matrix inequalities (see Section 5 in [48] for more details). Furthermore, T_1 does not necessarily has to be chosen to be equal to T_2 .

Because T_1 in Assumption 1 and T_2 in Assumption 2 are invertible, the matrix $\Gamma_{i1}(i = 1, 2)$ defined as

$$\Gamma_{i1} = T_{i1} - T_{i2}T_{i4}^{-1}T_{13} \tag{27}$$

is also invertible by the matrix inversion lemma. Furthermore, we define the matrix $\Gamma_{i2}(i = 1, 2)$ as

$$\Gamma_{i2} = T_{i2} T_{i4}^{-1}.$$
 (28)

The following theorem provides sufficient conditions for the design of matrices L_1, L_2 in the observer (11) and matrices K_1, K_2 in the controller (12), when the δ -MM can be parameterized in a block diagonal manner.

Theorem 1. Consider the system described by (1)-(2) with $p(\mathbf{0}) = \mathbf{0}$. Suppose that

1) Assumption 1 holds;

2) Assumption 2 holds with
$$M_2 = \begin{pmatrix} M_{21} & M_{22} \\ M_{23} & M_{24} \end{pmatrix}$$
 where $M_{24} \in \mathbb{R}^{n_p \times n_p}$ and $M_{24} \prec 0$;

3) there exist positive numbers $\alpha_1, \alpha_2, \mu_1, \mu_2$, matrices R_1, R_2, R_3, R_4 , symmetric and positive definite matrices

 R_1, R_2, R_3, R_4 , symmetric and positive definite matrices P_1, P_2, X_1, X_2, Y_2 and a symmetric matrix Y_1 , such that $(X_1, Y_1) \in \mathcal{N}_1$, $(X_2, Y_2) \in \mathcal{N}_2$ and

(observer ineq.)
$$\begin{pmatrix} \Phi - \varphi^{\top} Y_1 \varphi & \phi^{\top} \\ \phi & -X_1 \end{pmatrix} \leq 0,$$
 (29)

(controller ineq.)
$$\begin{pmatrix} \Psi - \varphi^{\top} Y_2 \varphi & \psi^{\top} \\ \psi & -X_2 \end{pmatrix} \preceq 0,$$
 (30)

where

$$\Phi = \begin{pmatrix} \Phi_0 & -P_1 E_1 & P_1 E_w + R_1 \\ * & \mathbf{0} & \mathbf{0} \\ * & * & -\mu_1 I \end{pmatrix},$$
(31)

$$\Phi_0 = \tilde{A}_1^\top P_1 + P_1 \tilde{A}_1 + C^\top R_1^\top + R_1 C + \alpha_1 P_1, \qquad (32)$$

$$\Psi = \begin{pmatrix} \Psi_0 & E_2 Y_2 + B R_4 & E_w \\ * & \mathbf{0} & \mathbf{0} \\ * & * & -\mu_2 I \end{pmatrix},$$
(33)

$$\Psi_{0} = \tilde{A}_{2}P_{2} + P_{2}\tilde{A}_{2}^{\top} + BR_{3} + R_{3}^{\top}B^{\top} + \alpha_{2}P_{2}, \quad (34)$$

$$\varphi = (-(X_1 I_1 I_1 \cup_q + I_{22} \cup), X_1 I_1 I_2, -I_{22} I_w), \tag{33}$$

$$\begin{aligned} \varphi &= (\mathbf{0}_{n_p \times n_x}, \mathbf{1}_{n_p}, \mathbf{0}_{n_p \times n_w}), \\ \psi &= (\Gamma_{21}C_q P_2, \Gamma_{22}Y_2, \mathbf{0}_{n_q \times n_w}), \end{aligned} \tag{37}$$

$$\tilde{A}_{i} = A - ET_{i}^{-1}T_{i2}C_{i1}, \quad i = 1, 2.$$
(38)

$$\tilde{E}_{i} = ET_{i4}^{-1}, \ i = 1, 2, \tag{39}$$

with $\Gamma_{i1}(i = 1, 2)$ given in (27) and $\Gamma_{i2}(i = 1, 2)$ given in (28). Then, the closed-loop system (15) is ISS w.r.t. w with

$$\begin{cases}
L_1 = \Gamma_{11}^{-1} X_1^{-1} R_2, \\
L_2 = P_1^{-1} R_1 + E T_{14}^{-1} T_{13} L_1, \\
K_1 = R_3 P_2^{-1} + K_2 T_{24}^{-1} T_{23} C_q, \\
K_2 = R_4 Y_2^{-1} T_{24}.
\end{cases}$$
(40)

Proof. The proof proceeds in five steps.

1) Firstly, we derive dynamics of the system under transformations of variables q and p via T_1 and T_2 . Since M_1 (resp. M_2) satisfies Assumption 1 (resp. Assumption 2) with an invertible matrix T_1 (resp. T_2), we introduce variable transformations from (q, p) to $(\tilde{q}_i, \tilde{p}_i)$ as follows:

$$\begin{pmatrix} \tilde{q}_i\\ \tilde{p}_i \end{pmatrix} = T_i \begin{pmatrix} q\\ p \end{pmatrix}.$$
(41)

Since $\tilde{p}_i = T_{i3}q + T_{i4}p$ and T_{i4} is invertible, we have $p = T_{i4}^{-1}\tilde{p}_i - T_{i4}^{-1}T_{i3}q$ and $\tilde{q}_i = \Gamma_{i1}q + \Gamma_{i2}\tilde{p}_i$ for i = 1, 2, where Γ_{i1}, Γ_{i2} are given in (27),(28). Recall that Γ_{i1} is invertible since T_i is invertible.

Substituting $p = T_{24}^{-1}\tilde{p}_2 - T_{24}^{-1}T_{23}q$ into (15), we have $\dot{x} = (\tilde{A}_2 + B\tilde{K}_1)x + (\tilde{E}_2 + B\tilde{K}_2)\tilde{p}_2 - B\Delta k + E_w w$, (42)

where $\tilde{p}_2 = \tilde{p}_2(C_q x)$, \tilde{A}_2 is given in (38), \tilde{E}_2 is given in (39),

$$\tilde{K}_1 = K_1 - K_2 T_{24}^{-1} T_{23} C_q, \qquad \tilde{K}_2 = K_2 T_{24}^{-1}, \qquad (43)$$

and

$$\Delta k = \tilde{K}_1 e - \tilde{K}_2 \Delta \tilde{p},\tag{44}$$

where

$$\Delta \tilde{p} = \tilde{p}_2(C_q \hat{x}) - \tilde{p}_2(C_q x). \tag{45}$$

Define $\begin{pmatrix} \delta \tilde{q}_1 \\ \delta \tilde{p}_1 \end{pmatrix} = T_1 \begin{pmatrix} \delta q \\ \delta p \end{pmatrix}$. Then, $\delta \tilde{p}_1 = T_{13} \delta q + T_{14} \delta p$, which implies that $\delta p = T_{14}^{-1} \delta \tilde{p}_1 - T_{14}^{-1} T_{13} \delta q$. Substituting this form of δp and (16) into (15), we have

$$\dot{e} = (\tilde{A}_1 + \tilde{L}_2 C)e - \tilde{E}_1 \delta \tilde{p}_1 + (E_w + \tilde{L}_2 F_w)w, \qquad (46)$$

where \tilde{A}_1 is given in (38), \tilde{E}_1 is given in (39), and \tilde{L}_2 is defined as

$$\tilde{L}_2 = L_2 - ET_{14}^{-1}T_{13}L_1.$$
(47)

Equations (42) and (46) are the dynamics of the closed-loop system after transformations of variables via T_1 and T_2 .

2) We now consider the performance of the observer. From (40) we have $R_1 = P_1 \tilde{L}_2$ where \tilde{L}_2 is given in (47), and $R_2 = X_1 \Gamma_{11} L_1$. Plugging R_1 into Φ in (31), we have $\Phi_0 = P_1(\tilde{A}_1 + \tilde{L}_2 C) + (\tilde{A}_1 + \tilde{L}_2 C)^\top P_1 + \alpha_1 P_1$, and the (1,3) entry of Φ to be $P_1 E_w + R_1 F_w = P_1(E_w + \tilde{L}_2 F_w)$; plugging R_2 into ϕ in (35) we have $\phi = X_1 \phi_0$ where $\phi_0 := (-\Gamma_{11}(C_q + L_1 C), \Gamma_{12}, -\Gamma_{11} L_1 F_w)$. Recalling φ given in (36) and applying Schur's complement to (29), we have

$$\Phi + \begin{pmatrix} \phi_0 \\ \varphi \end{pmatrix}^{\top} \tilde{M}_1 \begin{pmatrix} \phi_0 \\ \varphi \end{pmatrix} \preceq 0.$$
(48)

Define $\xi_1 = (e^{\top}, \delta \tilde{p}_1^{\top}, w^{\top})^{\top}$. Pre- and post-multiplying the inequality (48) by ξ_1^{\top} and ξ_1 , respectively, we have

$$\xi_1^{\top} \Phi \xi_1 + \xi_1^{\top} \begin{pmatrix} \phi_0 \\ \varphi \end{pmatrix}^{\top} \tilde{M}_1 \begin{pmatrix} \phi_0 \\ \varphi \end{pmatrix} \xi_1 \le 0.$$
 (49)

Note that $\delta \tilde{q}_1 = T_{11}\delta q + T_{12}\delta p = T_{11}\delta q + T_{12}T_{14}^{-1}\delta \tilde{p}_1 - T_{12}T_{14}^{-1}T_{13}\delta q = \Gamma_{11}\delta q + \Gamma_{12}\delta \tilde{p}_1 = -\Gamma_{11}(C_q + L_1C)e + \Gamma_{12}\delta \tilde{p}_1 - \Gamma_{11}L_1F_ww$. Therefore, $\begin{pmatrix} \delta \tilde{q}_1\\\delta \tilde{p}_1 \end{pmatrix} = \begin{pmatrix} \phi_0\\\varphi \end{pmatrix} \xi_1$. Since $\begin{pmatrix} \delta q\\\delta p \end{pmatrix}^\top M\begin{pmatrix} \delta q\\\delta p \end{pmatrix} \ge 0$, we have $\begin{pmatrix} \delta \tilde{q}_1\\\delta \tilde{p}_1 \end{pmatrix}^\top \tilde{M}_1\begin{pmatrix} \delta \tilde{q}_1\\\delta \tilde{p}_1 \end{pmatrix} \ge 0$, and therefore, $\xi_1^\top \begin{pmatrix} \phi_0\\\varphi \end{pmatrix}^\top \tilde{M}_1\begin{pmatrix} \phi_0\\\varphi \end{pmatrix} \xi_1 \ge 0$. Thus, $\xi_1^\top \Phi \xi_1 \le 0$ from (49), which is equivalent to $2e^\top P_1[(\tilde{A}+\tilde{L}_2\tilde{C})e-\tilde{E}_1\delta \tilde{p}_1+(E_w+\tilde{L}_2F_w)w] + \alpha_1e^\top P_1e - \mu_1\|w\|^2 \le 0$.

Define $V_1(e) = e^{\top} P_1 e$. Then the derivative of V_1 along the

trajectory of (46) satisfies

$$\dot{V}_{1} = 2e^{\top} P_{1}[(\tilde{A} + \tilde{L}_{2}\tilde{C})e - \tilde{E}_{1}\delta\tilde{p}_{1} + (E_{w} + \tilde{L}_{2}F_{w})w] \\ \leq -\alpha_{1}e^{\top} P_{1}e + \mu_{1}\|w\|^{2}.$$
(50)

3) We now prove that $\|\Delta k\|/\|e\|$ is bounded where Δk is given in (44). Since $M_{24} = T_{22}^{\top}X_2^{-1}T_{22} - T_{24}^{\top}Y_2^{-1}T_{24} \prec 0$ and T_{24} is invertible, we have

$$\Gamma_{22}^{\top} X_2^{-1} \Gamma_{22} - Y_2^{-1} = T_{24}^{-\top} M_{24} T_{24}^{-1} \prec 0.$$
 (51)

Recall that $\Delta q = -C_q e$ in (21) and define $\Delta \tilde{q} := \tilde{q}_2(C_q \hat{x}) - \tilde{q}_2(C_q x)$. Then, $\Delta \tilde{q} = -\Gamma_{21}C_q e + \Gamma_{22}\Delta \tilde{p}$ where $\Delta \tilde{p}$ is given in (45). Define $\zeta = (e^{\top}, \Delta \tilde{p}^{\top})^{\top}$. Therefore,

$$\begin{split} \zeta^{\top} \begin{pmatrix} -\Gamma_{21}C_q & \Gamma_{22} \\ \mathbf{0} & I \end{pmatrix}^{\top} \tilde{M}_2 \begin{pmatrix} -\Gamma_{21}C_q & \Gamma_{22} \\ \mathbf{0} & I \end{pmatrix} \zeta \\ = \begin{pmatrix} -\Gamma_{21}C_q e + \Gamma_{22}\Delta \tilde{p} \\ \Delta \tilde{p} \end{pmatrix}^{\top} \tilde{M}_2 \begin{pmatrix} -\Gamma_{21}C_q e + \Gamma_{22}\Delta \tilde{p} \\ \Delta \tilde{p} \end{pmatrix} \\ = \begin{pmatrix} \Delta q \\ \Delta p \end{pmatrix}^{\top} T_2^{\top} \tilde{M}_2 T_2 \begin{pmatrix} \Delta q \\ \Delta p \end{pmatrix} \geq 0, \end{split}$$

where the last equality is from (26) in Assumption 2. Hence, $e^{\top}C_q^{\top}\Gamma_{21}^{\top}X_2^{-1}\Gamma_{21}C_q e - 2e^{\top}C_q^{\top}\Gamma_{21}^{\top}X_2^{-1}\Gamma_{22}\Delta \tilde{p} + \Delta \tilde{p}^{\top}(\Gamma_{22}^{\top}X_2^{-1}\Gamma_{22} - Y_2^{-1})\Delta \tilde{p} \ge 0$. From (51), the inequality above implies that $\kappa_1 \|e\|^2 + \kappa_2 \|e\| \|\Delta \tilde{p}\| - \kappa_3 \|\Delta \tilde{p}\|^2 \ge 0$ where $\kappa_1 = \lambda_{\max}(C_q^{\top}\Gamma_{21}^{\top}X_2^{-1}\Gamma_{21}C_q), \ \kappa_2 = 2\|C_q^{\top}\Gamma_{21}^{\top}X_2^{-1}\Gamma_{22}\|, \ \kappa_3 = \lambda_{\min}(Y_2^{-1} - \Gamma_{22}^{\top}X_2^{-1}\Gamma_{22})$. Clearly, $\kappa_1, \kappa_3 > 0, \ \kappa_2 \ge 0$. Therefore, we have $\|\Delta \tilde{p}\| \le \kappa \|e\|$ where $\kappa := (\kappa_2 + \sqrt{\kappa_2^2 + 4\kappa_1\kappa_3})/2\kappa_3 > 0$.

Since $\Delta k = \tilde{K}_1 e + \tilde{K}_2 \Delta \tilde{p}$ by (44), we have

$$\|\Delta k\| \le \hat{\kappa} \|e\| \tag{52}$$

for all x, e, where $\hat{\kappa} = \|\tilde{K}_1\| + \|\tilde{K}_2\|\kappa > 0$, which bounds $\|\Delta k\| / \|e\|$.

4) Next, we analyse controller performance. From (40) we have $R_3 = \tilde{K}_1 P_2$ and $R_4 = \tilde{K}_2 Y_2$ where \tilde{K}_1, \tilde{K}_2 are given in (43). Plugging R_3, R_4 into (33), we have $\Psi_0 = (\tilde{A}_2 + B\tilde{K}_1)P_2 + P_2(\tilde{A}_2 + B\tilde{K}_1)^\top + \alpha_2 P_2$, and the (1, 2) entry of Ψ to be $(\tilde{E}_2 + B\tilde{K}_2)Y_2$. Pre- and post-multiplying the inequality (30) by the matrix $diag(I_n, Y_2^{-1}, I_{n_w}, I_{n_q})$, and then applying Schur's complement, we have

$$\tilde{\Psi} + \begin{pmatrix} \psi_1 \\ \varphi \end{pmatrix}^\top \tilde{M}_2 \begin{pmatrix} \psi_1 \\ \varphi \end{pmatrix} \preceq 0,$$
(53)

where

$$\tilde{\Psi} = \begin{pmatrix} \Psi_0 & \tilde{E}_2 + B\tilde{K}_2 & E_w \\ * & \mathbf{0} & \mathbf{0} \\ * & * & -\mu_2 I \end{pmatrix},$$

and $\psi_1 = (\Gamma_{21}C_q P_2, \Gamma_{22}, \mathbf{0}_{n_q \times n_w}), \Psi_0$ is shown above, φ is given in (36). Let $P_3 = P_2^{-1}$ and pre- and post-multiply the inequality (53) by $diag(P_3, I_{n_p}, I_{n_w})$ and its transpose, respectively. This results in

$$\hat{\Psi} + \begin{pmatrix} \psi_0 \\ \varphi \end{pmatrix}^\top \tilde{M}_2 \begin{pmatrix} \psi_0 \\ \varphi \end{pmatrix} \preceq 0, \tag{54}$$

where $\psi_0 = (\Gamma_{21}C_q, \Gamma_{22}, \mathbf{0}_{n_q \times n_w})$ and

$$\hat{\Psi} = \begin{pmatrix} \hat{\Psi}_0 & P_3(\tilde{E}_2 + B\tilde{K}_2) & P_3E_w \\ * & \mathbf{0} & \mathbf{0} \\ * & * & -\mu_2I \end{pmatrix},$$
(55)

$$\hat{\Psi}_0 = P_3(\tilde{A}_2 + B\tilde{K}_1) + (\tilde{A}_2 + B\tilde{K}_1)^\top P_3 + \alpha_2 P_3.$$
(56)

Define $\xi_2 = (x^{\top}, \tilde{p}_2^{\top}, w^{\top})^{\top}$. Pre- and post-multiplying the inequality (54) by ξ_2^{\top} and ξ_2 , respectively, we have

$$\xi_2^{\top} \hat{\Psi} \xi_2 + \xi_2^{\top} \begin{pmatrix} \psi_0 \\ \varphi \end{pmatrix}^{\top} \tilde{M}_2 \begin{pmatrix} \psi_0 \\ \varphi \end{pmatrix} \xi_2 \le 0.$$
(57)

By (26) and (41), we have $\begin{pmatrix} \tilde{q}_2 \\ \tilde{p}_2 \end{pmatrix}^\top \tilde{M}_2 \begin{pmatrix} \tilde{q}_2 \\ \tilde{p}_2 \end{pmatrix} \ge 0$. Since $\tilde{q}_2 = \Gamma_{21}q + \Gamma_{22}\tilde{p}_2 = \Gamma_{21}C_qx + \Gamma_{22}\tilde{p}_2, \begin{pmatrix} \tilde{q}_2 \\ \tilde{p}_2 \end{pmatrix} = \begin{pmatrix} \psi_0 \\ \varphi \end{pmatrix} \xi_2,$ $\xi_2^\top \begin{pmatrix} \psi_0 \\ \varphi \end{pmatrix}^\top \tilde{M}_2 \begin{pmatrix} \psi_0 \\ \varphi \end{pmatrix} \xi_2 \ge 0$. Thus, $\xi_2^\top \tilde{\Psi}\xi_2 \le 0$ from (57), which is equivalent to $2x^\top P_3[(\tilde{A}_2 + B\tilde{K}_1)x + (\tilde{E}_2 + B\tilde{K}_2)\tilde{p}_2 + E_ww] + \alpha_2 x^\top P_3 x - \mu_2 ||w||^2 \le 0$.

Let $V_2(x) = x^{\top} P_3 x$. Then the derivative of V_2 along the trajectory of (42) satisfies

$$\dot{V}_2 = 2x^{\top} P_3[(\tilde{A}_2 + B\tilde{K}_1)x + (\tilde{E}_2 + B\tilde{K}_2)\tilde{p}_2 - B\Delta k + E_w w]$$

$$\leq -\alpha_2 x^{\top} P_3 x + \mu_2 \|w\|^2 + 2\|P_3 B\| \|x\| \|\Delta k\|.$$

Recalling (52), we have

$$\dot{V}_2 \le -\alpha_2 x^\top P_3 x + \mu_2 \|w\|^2 + \theta \|x\| \|e\|.$$
(58)

where $\theta = 2 \| P_3 B \| \hat{\kappa}$.

5) Finally, we prove that the closed-loop system expressed by (42) and (46) is ISS with respect to w. Choose two constants c_1, c_2 as $c_1 = \alpha_1 \lambda_m(P_1)/\lambda_M(P_1)$, $c_2 = \alpha_1 \lambda_m(P_3)/\lambda_M(P_3)$. Since $c_1 > 0, c_2 > 0$, we can choose two constants $\alpha_0 > 0, \beta_0 > 0$ such that $\alpha_0 < \min\{c_1, c_2\}, \beta_0 \ge \frac{\theta^2}{4\lambda_M(P_1)\lambda_M(P_3)(c_1-\alpha_0)(c_2-\alpha_0)}$. Then, it is easy to check that the matrix $P_0 := \begin{pmatrix} P_0 & \theta/2 \\ \theta/2 & \hat{P}_0 \end{pmatrix}$ is negative semi-definite where $\tilde{P}_0 = -\alpha_2\lambda_m(P_3) + \alpha_0\lambda_M(P_3)$ and $\hat{P}_0 = \beta_0(-\alpha_1\lambda_m(P_1) + \alpha_0\lambda_M(P_1))$. Define a matrix P as $P = \begin{pmatrix} P_3 & \mathbf{0} \\ \mathbf{0} & \beta_0 P_1 \end{pmatrix}$. Clearly, P is positive definite. We can verify that the candidate Lyapunov function $V(x, e) := z^{\top}Pz$ satisfies $V(x, e) = \beta_0 V_1(e) + V_2(x)$, and its derivative along the trajectory of (42) and (46) satisfies

$$\dot{V} + \alpha_0 V \leq -\alpha_1 \beta_0 e^{\top} P_1 e - \alpha_2 x^{\top} P_3 x + \theta \|x\| \|e\| + \alpha_0 V \\\leq (\|x\|, \|e\|) P_0(\|x\|, \|e\|)^{\top} + (\mu_1 \beta_0 + \mu_2) \|w\|^2 \\\leq (\mu_1 \beta_0 + \mu_2) \|w\|^2.$$
(59)

Therefore, the closed-loop system (42) and (46), or equivalently (15), satisfies (8) with \mathcal{K}_{∞} functions $\gamma(||(x, e)||) = -\alpha_0 \lambda_m(P) ||(x, e)||^2$ and $\chi(||w||) = (\mu_1 \beta_0 + \mu_2) ||w||^2$. This completes the proof.

Remark 3. In the proof of Theorem 1, we first prove that the observer error e is ISS w.r.t. w (see (50) in step 2), then the state x is ISS w.r.t. w and e (see (58) in step 4), and finally (x, e) is ISS w.r.t. w (see (59) in step 5). This procedure of proving global stabilization is similar to the certainty equivalence proof used in [25].

Remark 4. If α_1 is fixed, then (29) is an LMI in decision variables $\mu_1, P_1, R_1, R_2, X_1, Y_1$ that are used to determine observer gains L_1, L_2 ; if α_2 is fixed, then (30) is an LMI in decision variables $\mu_2, P_2, R_3, R_4, X_2, Y_2$ that are used to determine controller gains K_1, K_2 . There is no coupling in decision variables in LMIs (29) and (30), implying a separation of the controller and observer designs.

Remark 5. The proof of Theorem 1 indicates that larger α_1, α_2 result in a larger function $\gamma(\cdot) \in \mathcal{K}_{\infty}$ in (8), which in turn indicates a faster convergence rate for the system (17). The convergence rate guarantee given in the proof of Theorem 1, α_0 , can be improved by finding a new ISS-Lyapunov function $V = z^{\top}Pz$ via Proposition 2.

Remark 6. The condition $M_{24} \prec 0$ in Theorem 1 is used to prove that $||\Delta k||/||e||$ is bounded, which holds automatically when p is globally Lipschitz. The condition $M_{24} \prec 0$ can be replaced by a growth condition on p similar to Theorem 2 of [28]. Specifically, for a system described by (1)-(2) where $E_w = F_w = 0$, if all the conditions of Theorem 1 but $M_{24} \prec 0$ hold, and there exist a \mathcal{K} function g_1 and a non-decreasing function $g_2 : [0, \infty) \rightarrow [0, \infty)$ such that $\|p(C_q(x + \Delta x)) - p(C_q x)\| \leq g_1(\|\Delta x\|)\|C_q x\|$ for all $x, \Delta x$ that satisfy $\|C_q x\| \geq g_2(\|\Delta x\|)$, then the feedback controller (12) with L_1, L_2, K_1, K_2 given by (40) renders the closed-loop system (15) globally exponentially stable.

The condition $M_{24} \prec 0$ can be eliminated by using a simpler form of u. Specifically, suppose that the observerbased controller u has the form $u(t) = K_1\hat{x}(t)$, all the conditions of Theorem 1 but $M_{24} \prec 0$ hold with $R_4 = 0$, and L_1, L_2, K_1 are given by (40), then the closed-loop system (15) is ISS w.r.t. w. In this case, the LMI (30) is less likely to be satisfied by fixing $R_4 = 0$.

B. Block Anti-Triangular Parameterization

In this subsection, we consider a block anti-triangular parameterization of the δ -MM for p. The following assumption on the parameterization of M is given first.

Assumption 3. There exist a set \mathcal{N} of matrix pairs (X, Y)with $X \in \mathbb{R}^{n_q \times n_p}$, $Y \in \mathbb{R}^{n_p \times n_p}$, and an invertible matrix $T \in \mathbb{R}^{(n_p+n_q) \times (n_p+n_q)}$, such that M given below is a δ -MM of p for all $(X, Y) \in \mathcal{N}$:

$$M = T^{\top} \tilde{M} T \text{ where } \tilde{M} = \begin{pmatrix} \mathbf{0} & X \\ X^{\top} & Y \end{pmatrix}.$$
 (60)

The following theorem provides sufficient conditions for the design of matrices L_1, L_2, K_1, K_2 when the δ -MM M can be parameterized in a block anti-triangular manner.

Theorem 2. Consider the system described by (1)-(2) with $p(\mathbf{0}) = \mathbf{0}$. Suppose that

1) Assumption 3 holds for some T_1 , \mathcal{N}_1 and T_2 , \mathcal{N}_2 , respectively, where T_1 and T_2 are partitioned as in (23) and in (25), respectively, with T_{14} , T_{24} invertible;

2) there exist positive constants $\alpha_1, \alpha_2, \mu_1, \mu_2$, matrices $R_1, R_2, R_3, R_4, X_1, Y_1.X_2, Y_2$, and symmetric and positive definite matrices P_1, P_2 , such that $(X_1, Y_1) \in \mathcal{N}_1$, $(X_2, Y_2) \in \mathcal{N}_2$, and

$$\Phi + \Upsilon_1^{\dagger} \tilde{M}_1 \Upsilon_1 + \Upsilon_2^{\dagger} \Upsilon_1 + \Upsilon_1^{\dagger} \Upsilon_2 \preceq 0, \tag{61}$$

$$\Psi + \Upsilon_3^{\top} \tilde{M}_2 \Upsilon_3 + \Upsilon_4^{\top} \Upsilon_3 + \Upsilon_3^{\top} \Upsilon_4 \preceq 0, \tag{62}$$

$$\Gamma_{12}^{\top} X_1 + X_1^{\top} \Gamma_{12} + Y_1 \prec 0, \tag{63}$$

where

$$\tilde{M}_1 = \begin{pmatrix} \mathbf{0} & X_1 \\ X_1^\top & Y_1 \end{pmatrix}, \quad \tilde{M}_2 = \begin{pmatrix} \mathbf{0} & X_2 \\ X_2^\top & Y_2 \end{pmatrix}, \quad (64)$$

$$\Psi = \begin{pmatrix} \Psi_0 & E_2 + BR_4 & E_w \\ * & \mathbf{0} & \mathbf{0} \\ * & * & -\mu_2 I \end{pmatrix}, \tag{65}$$

$$\begin{cases} \Upsilon_{1} = \begin{pmatrix} -\Gamma_{11}C_{q} & \Gamma_{12} & \mathbf{0}_{n_{q} \times n_{w}} \\ \mathbf{0}_{n_{p} \times n_{x}} & I_{n_{p}} & \mathbf{0}_{n_{p} \times n_{w}} \end{pmatrix}, \\ \Upsilon_{2} = \begin{pmatrix} \mathbf{0}_{n_{q} \times n_{x}} & \mathbf{0}_{n_{q} \times n_{p}} & \mathbf{0}_{n_{q} \times n_{w}} \\ -R_{2}C & \mathbf{0}_{n_{p}} & -R_{2}F_{w} \end{pmatrix}, \\ \Upsilon_{3} = \begin{pmatrix} \mathbf{0}_{n_{q} \times n_{x}} & \Gamma_{22} & \mathbf{0}_{n_{q} \times n_{w}} \\ \mathbf{0}_{n_{p} \times n_{x}} & I_{n_{p}} & \mathbf{0}_{n_{p} \times n_{w}} \end{pmatrix}, \\ \Upsilon_{4} = \begin{pmatrix} \mathbf{0}_{n_{q} \times n_{x}} & \mathbf{0}_{n_{q} \times n_{p}} & \mathbf{0}_{n_{q} \times n_{w}} \\ R_{2}\Gamma_{21}C_{q}P_{2} & \mathbf{0}_{n_{p}} & \mathbf{0}_{n_{p} \times n_{w}} \end{pmatrix}, \end{cases}$$
(66)

with $\Gamma_{i1}(i = 1, 2)$ given in (27), $\Gamma_{i2}(i = 1, 2)$ given in (28), Φ given in (31), Φ_0 given in (32), Ψ_0 given in (34), φ given in (36), $\tilde{A}_i(i = 1, 2)$ given in (38) and $\tilde{E}_i(i = 1, 2)$ given in (39). If X_1 has full row rank, then the closed-loop system (15) is ISS w.r.t. w with L_2 , K_1 given by (40), and L_1 , K_2 given by

$$L_1 = \Gamma_{11}^{-1} X_1^{\dagger} R_2, \quad K_2 = R_4 T_{24}, \tag{67}$$

where X_1^{\dagger} is the right inverse of X_1 .

Proof. As shown in (42) and (46), dynamics of the closed-loop system under transformations can be described as

$$\dot{x} = (A_2 + BK_1)x + (E_2 + BK_2)\tilde{p}_2 - B\Delta k + E_w w, \dot{e} = (\tilde{A}_1 + \tilde{L}_2 C)e - \tilde{E}_1\delta\tilde{p}_1 + (E_w + \tilde{L}_2 F_w)w,$$

where K_1, K_2 are given in (43), Δk is given in (44), \tilde{p}_2 is given in (41), and \tilde{L}_2 is given in (47). From (40) and (67), we have $R_1 = P_1 \tilde{L}_2$ and $R_2 = X_1 \Gamma_{11} L_1$. We claim that (61) is equivalent to

$$\Phi + Q_1^\top M_1 Q_1 \preceq 0 \tag{68}$$

and (62) is equivalent to

$$\Psi + Q_2^\top \tilde{M}_2 Q_2 \preceq 0 \tag{69}$$

where

$$Q_1 = \begin{pmatrix} -\Gamma_{11}(C_q + L_1C) & \Gamma_{12} & -\Gamma_{11}L_1F_w \\ \mathbf{0}_{n_p \times n_x} & I_{n_p} & \mathbf{0}_{n_p \times n_w} \end{pmatrix},$$
$$Q_2 = \begin{pmatrix} \Gamma_{21}C_qP_2 & \Gamma_{22} & \mathbf{0}_{n_q \times n_w} \\ \mathbf{0}_{n_p \times n_x} & I_{n_p} & \mathbf{0}_{n_p \times n_w} \end{pmatrix}.$$

given in (66) and

$$\hat{\Upsilon}_2 = \begin{pmatrix} -\Gamma_{11}L_1C & \mathbf{0}_{n_q \times n_p} & -\Gamma_{11}L_1F_w \\ \mathbf{0}_{n_p \times n_x} & \mathbf{0}_{n_p \times n_p} & \mathbf{0}_{n_p \times n_w} \end{pmatrix}.$$

It is easy to verify that $\Upsilon_2 = \tilde{M}_1 \hat{\Upsilon}_2$ and $\hat{\Upsilon}_2^\top \tilde{M}_1 \hat{\Upsilon}_2 = \mathbf{0}$. Therefore.

$$\begin{aligned} Q_1^\top \tilde{M}_1 Q_1 &= (\Upsilon_1 + \hat{\Upsilon}_2)^\top \tilde{M}_1 (\Upsilon_1 + \hat{\Upsilon}_2) \\ &= \Upsilon_1^\top \tilde{M}_1 \Upsilon_1 + \hat{\Upsilon}_2^\top \tilde{M}_1 \Upsilon_1 + \Upsilon_1^\top \tilde{M}_1 \hat{\Upsilon}_2 + \hat{\Upsilon}_2^\top \tilde{M}_1 \hat{\Upsilon}_2 \\ &= \Upsilon_1^\top \tilde{M}_1 \Upsilon_1 + \Upsilon_2^\top \Upsilon_1 + \Upsilon_1^\top \Upsilon_2. \end{aligned}$$

Similarly, Q_2 can be written as $Q_2 = \Upsilon_3 + \hat{\Upsilon}_4$ where Υ_3 is given in (66) and

$$\hat{\Upsilon}_4 = \begin{pmatrix} \Gamma_{21}C_q P_2 & \mathbf{0}_{n_q \times n_p} & \mathbf{0}_{n_q \times n_w} \\ \mathbf{0}_{n_p \times n_x} & \mathbf{0}_{n_p \times n_p} & \mathbf{0}_{n_p \times n_w} \end{pmatrix}.$$

It is easy to verify that $\Upsilon_4 = \tilde{M}_2 \hat{\Upsilon}_4$ and $\hat{\Upsilon}_4^\top \tilde{M}_2 \hat{\Upsilon}_4 =$ **0.** Therefore, $Q_2^{\top} \tilde{M}_2 Q_2 = (\Upsilon_3 + \hat{\Upsilon}_4)^{\top} \tilde{M}_2 (\Upsilon_3 + \hat{\Upsilon}_4)$ $\Upsilon_3^{\top} \tilde{M}_2 \Upsilon_3 + \Upsilon_3^{\top} \tilde{\Upsilon}_4 + \tilde{\Upsilon}_4^{\top} \Upsilon_3$. Hence, our claim is proved.

Plugging R_1 into Φ_0 and Φ , we have $\Phi_0 = P_1(\tilde{A}_1 + \tilde{A}_1)$ $\tilde{L}_2C) + (\tilde{A}_1 + \tilde{L}_2C)^\top P_1 + \alpha_1 P_1$, and the (1,3) entry of Φ is $P_1(E_w + \tilde{L}_2 F_w)$. Define $\xi_1 = (e^{\top}, \delta \tilde{p}_1^{\top}, w^{\top})^{\top}$. Pre- and post-multiplying (68) by ξ_1^{\top} and ξ_1 , respectively, we have $\xi_1^{\top} \Phi \xi_1 +$ $\xi_1^{\top} Q_1^{\top} \tilde{M}_1 Q_1 \xi_1 \leq 0$. Since $Q_1 \xi_1 = \begin{pmatrix} \delta \tilde{q}_1 \\ \delta \tilde{p}_1 \end{pmatrix} = T_1 \begin{pmatrix} \delta q \\ \delta p \end{pmatrix}$ and M_1 satisfies Assumption 3, we have $\xi_1^{\top} Q_1^{\top} \tilde{M}_1 Q_1 \xi_1 \geq 0$, which implies that $\xi_1^{\uparrow} \Phi \xi_1 \leq 0$. Hence, $2e^{\uparrow} P_1[(\tilde{A} + \tilde{L}_2 \tilde{C})e^{-1}]$ $\tilde{E}_1 \delta \tilde{p}_1 + (E_w + \tilde{L}_2 F_w) w + \alpha_1 e^\top P_1 e - \mu_1 \|w\|^2 \le 0.$ Define $V_1(e) = e^{\top} P_1 e$. Then, we have

$$V_1 \le -\alpha_1 e^{\top} P_1 e + \mu_1 ||w||^2.$$

Define $\Delta q = C_q \hat{x} - C_q x$ and $\Delta \tilde{q} := \tilde{q}_1(C_q \hat{x}) - \tilde{q}_1(C_q x)$. Then, $\Delta q = -C_q e$ and $\Delta \tilde{q} = -\Gamma_{11}C_q e + \Gamma_{12}\Delta \tilde{p}$ where $\Delta \tilde{p} =$ $\tilde{p}_1(C_q \hat{x}) - \tilde{p}_1(C_q x)$. Define $\zeta = (e^{\top}, \Delta \tilde{p}^{\top})^{\top}$. Therefore,

$$\zeta^{\top} \begin{pmatrix} -\Gamma_{11}C_q & \Gamma_{12} \\ \mathbf{0} & I \end{pmatrix}^{\top} \tilde{M}_1 \begin{pmatrix} -\Gamma_{11}C_q & \Gamma_{12} \\ \mathbf{0} & I \end{pmatrix} \zeta$$
$$= \begin{pmatrix} \Delta q \\ \Delta p \end{pmatrix}^{\top} T_1^{\top} \tilde{M}_1 T_1 \begin{pmatrix} \Delta q \\ \Delta p \end{pmatrix} \ge 0,$$

where the last equality is from Assumption 3. Hence, $-2e^{\top}C_a^{\top}\Gamma_{11}^{\top}X_1\Delta\tilde{p} + \Delta\tilde{p}^{\top}(\Gamma_{12}^{\top}X_1 + X_1^{\top}\Gamma_{12} + Y_1)\Delta\tilde{p} \ge 0.$ From (63), the inequality above implies that $\kappa_1 \|e\| \|\Delta \tilde{p}\|$ – $\kappa_2 \|\Delta \tilde{p}\|^2 \geq 0$, where $\kappa_1 = 2 \|C_q^\top \Gamma_{11}^\top X_1\|$ and $\kappa_2 =$ $-\lambda_{\min}(\Gamma_{12}^{\top}X_1 + X_1^{\top}\Gamma_{12} + Y_1)$. Noticing that $\kappa_1 \geq 0, \kappa_2 > 0$, we have $\|\Delta \tilde{p}\| \leq \frac{\kappa_1}{\kappa_2} \|e\|$. Noting that $\Delta k = \hat{K}_1 e + \hat{K}_2 \Delta \tilde{p}$ with $\Delta \tilde{p} = \tilde{p}_1(C_q \hat{x}) - \tilde{p}_1(C_q x), \ \hat{K}_1 = K_1 - K_2 T_{14}^{-1} T_{13} C_q,$ $\hat{K}_2 = K_2 T_{14}^{-1}$, we have $\|\Delta k\| \leq \hat{\kappa} \|e\|$ for all x, e, where $\hat{\kappa} = \|\ddot{K}_1\| + \|K_2\|\kappa_1/\kappa_2 \ge 0.$

From (40) and (67) we have $R_3 = \tilde{K}_1 P_2$ and $R_4 = \tilde{K}_2$ where K_1, K_2 are defined in (43). Plugging R_3, R_4 into Ψ_0 and Ψ , we have $\Psi_0 = (\tilde{A}_2 + B\tilde{K}_1)P_2 + P_2(\tilde{A}_2 + BK_1)^{\top} + \frac{1}{2}$ $\alpha_2 P_2$, and the (1,2) entry of Ψ is $\tilde{E}_2 + B\tilde{K}_2$. Let $P_3 = P_2^{-1}$ and pre- and post-multiply (69) by $diag(P_3, I_{n_w}, I_{n_w})$ and its transpose, respectively. This results in

$$\hat{\Psi} + Q_3^\top \tilde{M}_2 Q_3 \preceq 0, \tag{70}$$

Indeed, Q_1 can be written as $Q_1 = \Upsilon_1 + \hat{\Upsilon}_2$ where Υ_1 is where $Q_3 = \begin{pmatrix} \Gamma_{21}C_q & \Gamma_{22} & \mathbf{0}_{n_q \times n_w} \\ \mathbf{0}_{n_p \times n_x} & I_{n_p} & \mathbf{0}_{n_p \times n_w} \end{pmatrix}$ and $\hat{\Psi}$ is given in $\hat{\Upsilon}_2 = \begin{pmatrix} -\Gamma_{11}L_1C & \mathbf{0}_{n_q \times n_p} & -\Gamma_{11}L_1F_w \\ \mathbf{0}_{n_q \times n_p} & \mathbf{0}_{n_q \times n_p} \end{pmatrix}$. $\hat{\Upsilon}_2 = \begin{pmatrix} -\Gamma_{11}L_1C & \mathbf{0}_{n_q \times n_p} & -\Gamma_{11}L_1F_w \\ \mathbf{0}_{n_q \times n_p} & \mathbf{0}_{n_q \times n_p} \end{pmatrix}$. we have $\xi_2^\top \hat{\Psi} \xi_2 + \xi_2^\top \tilde{Q}_3^\top \tilde{M}_2 Q_3 \xi_2 \leq 0$. Since $Q_3 \xi_2 = Q_3 \xi_2$ $\begin{pmatrix} \tilde{q}_2\\ \tilde{p}_2 \end{pmatrix} = T_2 \begin{pmatrix} q\\ p \end{pmatrix}$ and M_2 satisfies Assumption 3, it follows that $\xi_2^{\top} Q_3^{\top} \tilde{M}_2 Q_3 \xi_2 \geq 0$. Hence, we have $\xi_2^{\top} \hat{\Psi} \xi_2 \leq 0$, which is equivalent to $2x^{\top}P_3[(\tilde{A}_2 + B\tilde{K}_1)x + (\tilde{E}_2 + B\tilde{K}_2)\tilde{p}_2 +$ $E_w w + \alpha_2 x^\top P_3 x - \mu_2 ||w||^2 \le 0$. Let $V_2(x) = x^\top P_3 x$. Then, we have $\dot{V}_2 = 2x^{\top} P_3[(\tilde{A}_2 + B\tilde{K}_1)x + (\tilde{E}_2 + B\tilde{K}_2)\tilde{p}_2 - B\Delta k +$ $E_w w] \le -\alpha_2 x^\top P_3 x + \mu_2 ||w||^2 + 2 ||P_3 B|| ||x|| ||\Delta k||.$ Recalling $\|\Delta k\| \leq \hat{\kappa} \|e\|$, we have

$$V_2 \le -\alpha_2 x^{\top} P_3 x + \mu_2 ||w||^2 + \theta ||x|| ||e||$$

where $\theta = 2 \| P_3 B \| \hat{\kappa}$. The rest of the proof proceeds as that given in part 5) of the proof of Theorem 1.

Remark 7. Inequality (61) is an LMI in decision variables μ_1, P_1, R_1, R_2 when α_1 is fixed, (62) is an LMI in decision variables μ_2, P_2, R_3, R_4 when α_2 and X_2 are fixed, and (63) is an LMI in decision variables X_1, Y_1 . Hence, we can fix α_1, α_2, X_2 and solve for (61)-(63). When L_1, L_2, K_1, K_2 are obtained, a re-computation for P, α_0, μ using Proposition 2 may result in a better convergence rate guarantee.

Remark 8. The LMIs (29) and (30) both have dimensions $(n_x + n_p + n_q + n_w) \times (n_x + n_p + n_q + n_w)$, the LMIs (61) and (62) both have dimensions $(n_x+n_p+n_w)\times(n_x+n_p+n_w)$, and the LMI (63) has dimension $n_p \times n_p$. These LMIs can be solved reliably and efficiently by the interior point method algorithms of convex optimization with a polynomial-time complexity. Exploring for what class of systems these LMIs are guaranteed to be feasible (i.e., analytical verification of feasibility) is still under our investigation. Furthermore, these LMI conditions might be conservative compared with specific results that focus on certain special nonlinearities such as the globally Lipschitz nonlinearity.

IV. EVENT-TRIGGERED CONTROL DESIGN

In this section, we discuss event-triggering mechanisms (ETMs) within the observer-based controller designed in the preceding section for the system described by (1)-(2) where the nonlinearity p is assumed to be globally Lipschitz. For certain incrementally quadratic nonlinearities that imply the global Lipschitzness (such as the incremental sector bounded nonlinearity and the nonlinearities with Jacobians in polytopes [48]), using their corresponding incremental matrix characterizations, instead of the matrix characterizations for global Lipschitzness, makes the associated LMIs in the design procedure less conservative, while benefiting from having the Lipschitz property needed for the upcoming ETM-related results to hold.

A. Configuration I: The Controller Channel Is Implemented By ETM

In this subsection, we discuss the configuration shown in Figure 1 where the plant is described by (1)-(2), the observer is given in (11), the continuous-time feedback controller is

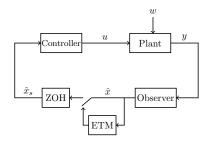


Fig. 1. Configuration where the ETM is implemented in the controller channel.

given in (12), and the ETM only has the information of \hat{x} , the state of the observer. We will assume that $||w||_{\infty} \leq \omega_0$ where ω_0 is a positive constant indicating the bound of the disturbance in this subsection and the next subsection.

The feedback controller u(t) is implemented by an ETM such that it is only updated at certain triggering time instances $t_1, t_2, ...$ where $t_k < t_{k+1}$ for any $k \ge 0$ and kept constant during consecutive time instances. Define $t_0 = 0$ and the piecewise constant signal \hat{x}_s as

$$\hat{x}_s(t) = \hat{x}(t_k), \ \forall t \in [t_k, t_{k+1}).$$

Then the control input u(t) is given by

$$u(t) = K_1 \hat{x}_s(t) + K_2 p(C_q \hat{x}_s(t))$$
(71)

where K_1, K_2 are matrices to be designed. The input u(t) has the same form as that in (12), but it is updated at triggering time instances t_1, t_2, \ldots , which are determined by the following type of triggering rule:

$$t_{k+1} = \inf\{t \mid t \ge t_k + \tau, \ \|\hat{x}_e(t)\| > \sigma \|\hat{x}(t)\| + \epsilon\}$$
(72)

where \hat{x}_e is defined as $\hat{x}_e(t) = \hat{x}_s(t) - \hat{x}(t)$ and τ, σ, ϵ are all positive numbers to be specified. The time-updating rule (72) guarantees that the inter-execution times $\{t_{k+1} - t_k\}$ are lower bounded by the built-in positive constant τ , which means that Zeno phenomenon (i.e., infinite executions happen in a finite amount of time) will not occur [55].

Remark 9. The triggering rule (72) only depends on the information of \hat{x} and \hat{x}_{e} , which are available from the proposed observer. This triggering rule is a combination of a mixed ETM and a time regularization technique. There are several motivations for choosing this type of rule. It was known that even in the absence of disturbances, inter-execution times of many ETMs converge to zero for output-based control configurations [59]. To exclude the Zeno phenomenon, time regularization or periodic event-triggered control, which enforces a builtin lower bound for inter-execution times, has been utilized in recent works on observer-based ETMs [62], [57], [61]. Furthermore, mixed ETM is known to be robust to external disturbances or measurement noise, while relative ETM and absolute ETM have zero robustness to disturbance/noise [60]. Additionally, an event-triggering rule with time regularization can benefit from using mixed ETMs in terms of the number of events that are generated (e.g., see Example 3 in [60]).

The closed-loop system that combines system (1)-(2), ob-

server (11) and event-triggered controller (71) is expressed compactly as

$$\dot{z} = A_c z + H_1 p + H_2 \delta p + H_3 \delta \hat{p} + H_4 w + H_5 \hat{x}_e$$
(73)

where $\delta p, \delta q$ are given in (16), A_c is given in (18), H_1, H_2, H_3, H_4 are given in (19), and

$$\delta \hat{p} = p(C_q \hat{x}_s) - p(C_q x), \tag{74}$$

$$H_5 = \begin{pmatrix} BK_1 \\ \mathbf{0} \end{pmatrix}. \tag{75}$$

Theorem 3. Consider the configuration shown in Figure 1 where the plant is described by (1)-(2) with $p(\mathbf{0}) = \mathbf{0}$ and $\|w\|_{\infty} \leq \omega_0$ with ω_0 a positive number. Suppose that there exists $\ell > 0$ such that $\|p(r) - p(s)\| \leq \ell \|r - s\|$ for any r, s. Suppose that there exist positive numbers $\alpha_0 > 0, \mu > 0$, and matrices $P \succ 0, K_1, K_2, L_1, L_2$ such that the closed-loop system (17) with controller (12) and observer (11) satisfies $\dot{V} \leq -\alpha_0 V + \mu \|w\|^2$ where $V = z^\top P z$. Choose any $\epsilon > 0$ and

$$\sigma = \frac{\varrho \alpha_0 \lambda_m(P)}{2\sqrt{2}s} > 0 \tag{76}$$

where $0 < \rho < 1$ and $s = ||PH_5|| + \ell ||PH_3|| ||C_q||$. Choose $\tau > 0$ as the solution to the equation $\phi(\tau) = 1$ where ϕ is the solution of the following ODE:

$$\dot{\phi} = \sqrt{2}(\eta_4 + \eta_2 \phi)(1 + \sigma \phi), \ \phi(0) = 0,$$

with

$$\begin{cases} \eta_{1} = \|A_{c}\| + \ell \sqrt{b_{1}^{2} + b_{2}^{2}}, \\ \eta_{2} = \|H_{5}\| + \ell \|H_{3}\| \|C_{q}\|, \\ \eta_{3} = \ell \|H_{2}\| \|L_{1}F_{w}\| + \|H_{4}\|, \\ \eta_{4} = \frac{\eta_{1}}{\sqrt{2\sigma}} + \frac{\eta_{3}\omega_{0}}{\epsilon}, \\ b_{1} = \|H_{1}\| \|C_{q}\|, \\ b_{2} = \|H_{2}\| \|C_{q} + L_{1}C\| + \|H_{3}\| \|C_{q}\|. \end{cases}$$

$$(77)$$

Then, the closed-loop system (73) that implements the triggering rule (72) is ISpS w.r.t. w.

Proof. Since the derivative of V along the trajectory of the closed-loop system (17) satisfies $\dot{V} \leq -\alpha_0 V + \mu \|w\|^2$, the derivative of V along the trajectory of the closed-loop system (73) satisfies $\dot{V} \leq -\alpha_0 V + \mu \|w\|^2 + 2z^\top P[H_5 \hat{x}_e + H_3(\delta \hat{p} - \Delta p)] \leq -\alpha_0 \lambda_m(P) \|z\|^2 + \mu \|w\|^2 + 2\|z\|(\|PH_5\|\|\hat{x}_e\| + \|PH_3\|\|\delta \hat{p} - \Delta p\|)$. Clearly, $\|\delta \hat{p} - \Delta p\| = \|p(C_q \hat{x}_s) - p(C_q \hat{x})\| \leq \ell \|C_q(\hat{x}_s - \hat{x})\| \leq \ell \|C_q\|\|\hat{x}_e\|$. Then, we have

$$V \leq -\alpha_{0}\lambda_{m}(P)\|z\|^{2} + \mu\|w\|^{2} + 2s\|z\|\|\hat{x}_{e}\|$$

$$\leq -(1-\varrho)\alpha_{0}\lambda_{m}(P)\|z\|^{2} + \mu\|w\|^{2}$$

$$+ \|z\|\Big[2s\|\hat{x}_{e}\| - \varrho\alpha_{0}\lambda_{m}(P)\|z\|\Big].$$
(78)

For any x, e, we have $||z|| = \sqrt{||x||^2 + ||x - \hat{x}||^2} = \sqrt{||\hat{x}||^2 + 2||x||^2 - 2x^\top \hat{x}} \ge ||\hat{x}||/\sqrt{2}$, meaning that $||\hat{x}|| \le \sqrt{2}||z||$. Therefore, the condition

$$\|\hat{x}_e\| \le \sigma \|\hat{x}\| + \epsilon \tag{79}$$

implies

$$\|\hat{x}_e\| \le \sqrt{2}\sigma \|z\| + \epsilon, \tag{80}$$

which is equivalent to the inequality $2s \|\hat{x}_e\| - \rho \alpha_0 \lambda_m(P) \|z\| \le 2s\epsilon$.

Choose a constant c such that $0 < c < (1 - \varrho)\alpha_0\lambda_m(P)$. Then, as long as (80) holds, from (78) we have

$$\dot{V} \le -[(1-\varrho)\alpha_0\lambda_m(P) - c]\|z\|^2 + \mu\|w\|^2 + \frac{s^2\epsilon^2}{c}.$$
 (81)

Recalling that $p(\mathbf{0}) = \mathbf{0}$ and ℓ is the Lipschitz constant of p, we have $||p|| \leq \ell ||C_q|| ||x||$, $||\delta p|| \leq \ell ||\delta q|| \leq \ell (||C_q + L_1C|||e|| + ||L_1F_w|||w||)$, and $||\delta \hat{p}|| \leq \ell ||C_q||(||\hat{x}_e|| + ||e||)$. Therefore, from (73) we have

$$\begin{split} \|\dot{z}\| &\leq \|A_c\| \|z\| + \|H_5\| \|\dot{x}_e\| + \ell \|H_1\| \|C_q\| \|x\| \\ &+ \ell \|H_2\| (\|C_q + L_1C\| \|e\| + \|L_1F_w\| \|w\|) \\ &+ \ell \|H_3\| \|C_q\| (\|\dot{x}_e\| + \|e\|) + \|H_4\| \|w\| \\ &\leq \eta_1 \|z\| + \eta_2 \|\dot{x}_e\| + \eta_3 \|w\| \end{split}$$

where the second inequality follows from Cauchy's inequality $b_1||x|| + b_2||e|| \le \sqrt{b_1^2 + b_2^2}||z||.$

 $\begin{array}{l} \text{Because } \|\dot{z}\| &= \sqrt{\|\dot{x}\|^2 + \|\dot{e}\|^2} = \sqrt{\|\dot{x}\|^2 + \|\dot{x} - \dot{\hat{x}}\|^2} = \\ \sqrt{\|\dot{x}\|^2 + 2\|\dot{x}\|^2 - 2\dot{x}^\top \dot{\hat{x}}} \geq \|\dot{\hat{x}}\|/\sqrt{2} \ \text{and } \|\dot{\hat{x}}_e\| &= \|\dot{\hat{x}}\|, \ \text{we} \\ \text{have } \|\dot{\hat{x}}_e\| \leq \sqrt{2}\|\dot{z}\|. \\ \text{Let } v(t) &= \frac{\|\hat{x}_e(t)\|}{\sqrt{2}\sigma\|z(t)\| + \epsilon}. \ \text{Then for any } h > 0, \end{array}$

$$\begin{split} v(t+h) - v(t) &= \frac{\|\hat{x}_e(t+h)\|}{\sqrt{2}\sigma\|z(t+h)\| + \epsilon} - \frac{\|\hat{x}_e(t)\|}{\sqrt{2}\sigma\|z(t)\| + \epsilon} \\ &= \frac{\|\hat{x}_e(t+h)\|(\sqrt{2}\sigma\|z(t)\| + \epsilon) - \|\hat{x}_e(t)\|(\sqrt{2}\sigma\|z(t+h)\| + \epsilon)}{(\sqrt{2}\sigma\|z(t+h)\| + \epsilon)(\sqrt{2}\sigma\|z(t)\| + \epsilon)} \\ &= \frac{(\|\hat{x}_e(t+h) - \|\hat{x}_e(t)\|)(\sqrt{2}\sigma\|z(t)\| + \epsilon)}{(\sqrt{2}\sigma\|z(t+h)\| + \epsilon)(\sqrt{2}\sigma\|z(t)\| + \epsilon)} \\ &- \frac{\sqrt{2}\sigma\|\hat{x}_e(t)\|(\|z(t+h)\| - \|z(t)\|)}{(\sqrt{2}\sigma\|z(t+h)\| + \epsilon)(\sqrt{2}\sigma\|z(t)\| + \epsilon)} \end{split}$$

and hence

j

$$D^{+}v(t) = \lim \sup_{h \to 0^{+}} \frac{v(t+h) - v(t)}{h}$$
$$= \frac{D^{+} \|\hat{x}_{e}(t)\|}{\sqrt{2}\sigma \|z(t)\| + \epsilon} - \frac{\sqrt{2}\sigma \|\hat{x}_{e}(t)\| D^{+} \|z(t)\|}{(\sqrt{2}\sigma \|z(t)\| + \epsilon)^{2}}.$$
 (82)

When $z(t) \neq 0$, $D^+ ||z(t)|| = \frac{z(t)^T \dot{z}(t)}{||z(t)||}$ and therefore $|D^+ ||z(t)||| \leq ||\dot{z}(t)||$. When z(t) = 0, $D^+ ||z(t)|| = \limsup_{h \to 0^+} \frac{||z(t+h)|| - ||z(t)||}{h} = \limsup_{h \to 0^+} \frac{||z(t+h)|| - ||z(t)||}{h} = \lim_{h \to 0^+} \sup_{h \to 0^+} \frac{||z(t+h)||}{h} = ||\dot{z}(t)||$. Thus, in all cases $|D^+ ||z(t)|| \leq ||\dot{z}(t)||$. Similarly, $|D^+ ||\dot{x}_e(t)||| \leq ||\dot{x}_e(t)||$. Dropping the argument t, it now follows from (82) that

$$\begin{split} D^+ v &\leq \frac{\|\dot{x}_e\|}{\sqrt{2}\sigma \|z\| + \epsilon} + \frac{\sqrt{2}\sigma \|\dot{x}_e\| \|\dot{z}\|}{(\sqrt{2}\sigma \|z\| + \epsilon)^2} \\ &\leq \frac{\sqrt{2}\|\dot{z}\|}{\sqrt{2}\sigma \|z\| + \epsilon} + \frac{\sqrt{2}\sigma \|\dot{x}_e\| \|\dot{z}\|}{(\sqrt{2}\sigma \|z\| + \epsilon)^2} \\ &= \frac{\sqrt{2}\|\dot{z}\|}{\sqrt{2}\sigma \|z\| + \epsilon} (1 + \frac{\sigma \|\dot{x}_e\|}{\sqrt{2}\sigma \|z\| + \epsilon}) \end{split}$$

$$\leq \sqrt{2}(\eta_4 + \eta_2 \frac{\|\hat{x}_e\|}{\sqrt{2}\sigma \|z\| + \epsilon})(1 + \sigma \frac{\|\hat{x}_e\|}{\sqrt{2}\sigma \|z\| + \epsilon})$$

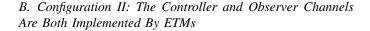
= $\sqrt{2}(\eta_4 + \eta_2 v)(1 + \sigma v)$

where the following facts are used to derive the last inequality:

$$\frac{\eta_1 \|z\|}{\sqrt{2}\sigma \|z\| + \epsilon} \le \frac{\eta_1}{\sqrt{2}\sigma}, \ \frac{\eta_3 \|w\|}{\sqrt{2}\sigma \|z\| + \epsilon} \le \frac{\eta_3 \omega_0}{\epsilon}.$$

Since $v(t_k) = 0$, it now follows from the comparison lemma that $v(t) \leq \phi(t - t_k)$. Since the time it takes for v to evolve from 0 to 1 is lower bounded by τ , (80) holds during the time interval $[t_k, t_k + \tau]$. For any $k \geq 0$, if $t_{k+1} = t_k + \tau$, then (80) holds during the interval $[t_k.t_{k+1})$ as shown above; if $t_{k+1} > t_k + \tau$, then, during the interval $[t_k + \tau, t_{k+1})$, condition (79) holds, which implies that (80) holds. Therefore, (80) holds during any interval $[t_k, t_{k+1})$ for any $k \geq 0$, i.e., it holds for any $t \geq 0$. Since satisfaction of (80) implies the inequality (81), we conclude that the function V is an ISpS-Lyapunov function since it satisfies (8) for any $t \geq 0$ with $\gamma(||z||) =$ $[(1 - \varrho)\alpha_0\lambda_m(P) - c]||z||^2 \in \mathcal{K}_{\infty}, \chi(||w||) = \mu||w||^2 \in \mathcal{K}$ and $d = s^2\epsilon^2/c > 0$. The conclusion follows by Proposition 1.

Remark 10. In the proof of Theorem 3, the equation for τ is given explicitly, and any $\tau' \in (0, \tau]$ also makes the proof valid. The parameter ϵ can be chosen arbitrarily, but there are trade-offs in choosing ϵ : on one hand, the value of d in the inequality (8) or (10) increases as ϵ increases, meaning that the ultimate bound for x increases as ϵ increases; on the other hand, the explicit equation of τ depends on ϵ , with τ decreasing to 0 when ϵ approaches 0. Hence, parameters in the triggering rule should be chosen appropriately to balance the execution times and the performance. Finding the maximal lower-bound of the inter-execution times is an interesting and challenging problem that will be investigated in our future work.



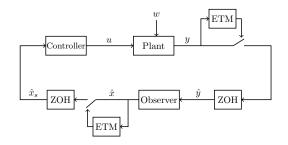


Fig. 2. Configuration where ETMs are implemented in both the observer and controller channels asynchronously

In this subsection, we discuss the configuration shown in Figure 2 where the ETM for the output is triggered by the information of y and the ETM for the input is triggered by the information of \hat{x} , in an asynchronous manner.

Consider a system described by (1)-(2). The observer in the configuration of Figure 2 only has sampled information $y_s(t)$

of the output y(t) where $y_s(t)$ is updated at time instances 0, and t_1^y, t_2^y, \dots by

$$y_s(t) = y(t_k^y), \ \forall t \in [t_k^y, t_{k+1}^y).$$

Here, $t_0^y = 0$ and the triggering times t_1^y, t_2^y, \ldots are determined by the following triggering rule:

$$t_{k+1}^{y} = \inf\{t \mid t \ge t_{k}^{y} + \tau_{y}, \ \|y_{e}(t)\| > \sigma_{y}\|y(t)\| + \epsilon_{y}\}$$
(83)

where $y_e(t) = y_s(t) - y(t)$ and $\tau_y, \sigma_y, \epsilon_y$ are all positive numbers to be specified.

With the sampled information $y_s(t)$, the observer now becomes

$$\begin{cases} \dot{\hat{x}} = A\hat{x} + Bu + E_p p(\hat{q} + L_1(\hat{y} - y_s)) + L_2(\hat{y} - y_s), \\ \hat{y} = C\hat{x} + Du, \\ \hat{q} = C_q \hat{x}, \end{cases}$$
(84)

where L_1, L_2 are matrices to be designed.

The observer-based controller u(t) has the form shown in (71) where $\hat{x}_s(t)$ is updated at time instances t_1^u, t_2^u, \dots by

$$\hat{x}_s(t) = \hat{x}(t_k^u), \ \forall t \in [t_k^u, t_{k+1}^u).$$

Here, $t_0^u = 0$ and the triggering times t_1^u, t_2^u, \ldots are determined by the following triggering rule:

$$t_{k+1}^{u} = \inf\{t \mid t \ge t_{k}^{u} + \tau_{u}, \ \|\hat{x}_{e}(t)\| > \sigma_{u}\|\hat{x}(t)\| + \epsilon_{u}\}$$
(85)

where $\hat{x}_e(t) = \hat{x}(t_k) - \hat{x}(t)$ and $\tau_u, \sigma_u, \epsilon_u$ are all positive numbers to be specified. Note that the information of \hat{x} and \hat{x}_e are available from the proposed observer.

The time-updating rule (83) (or (85)) provides a built-in positive lower bound au_y (or au_u) for inter-execution times $\{t_{k+1}^y - t_k^y\}$ (or $\{t_{k+1}^u - t_k^u\}$), implying that the Zeno phenomenon will not occur. Although there is no bound guarantee on the inter-execution times between t_k^y and t_k^u , this will not cause a problem since these two ETMs are implemented separately.

Since $y_e(t) = y_s(t) - y(t)$, the closed-loop system that combines system (1)-(2), observer (84) and event-triggered controller (71) is expressed compactly as

$$\dot{z} = A_c z + H_1 p + H_2 \delta \tilde{p} + H_3 \delta \hat{p} + H_4 w + H_5 \hat{x}_e + H_6 y_e \quad (86)$$

where A_c , H_1 , H_2 , H_3 , H_4 , H_5 are given in (18), (19), (75), respectively, $\delta \hat{p}$ is given in (74), and

$$\begin{split} \delta \tilde{p} &= p(q + \delta \tilde{q}) - p(q), \\ \delta \tilde{q} &= -(C_q + L_1 C)e - L_1 F_w w - L_1 y_e, \\ H_6 &= \begin{pmatrix} \mathbf{0} \\ L_2 \end{pmatrix}. \end{split}$$

Theorem 4. Consider the configuration shown in Figure 2 where the plant is described by (1)-(2) with D = 0, p(0) = 0, and $||w||_{\infty} \leq \omega_0$ with ω_0 a positive number. Suppose that there exists $\ell > 0$ such that $||p(r) - p(s)|| \le \ell ||r - s||$ for any r, s. Suppose that there exist constants $\alpha_0 > 0, \mu > 0$, and matrices $P \succ 0, K_1, K_2, L_1, L_2$ such that the closed-loop system (17) with controller (12) and observer (11) satisfies $\dot{V} \leq -\alpha_0 V + \mu \|w\|^2$ where $V = z^\top P z$. Choose any $\epsilon_u, \epsilon_u > 0$

$$\sigma_y = \frac{a_2 \rho \alpha_0 \lambda_m(P)}{2 \|C\| s_2}, \quad \sigma_u = \frac{a_1 \rho \alpha_0 \lambda_m(P)}{2 \sqrt{2} s_1}, \tag{87}$$

where $0 < \varrho < 1$, $s_1 = \|PH_5\| + \ell \|PH_3\| \|C_q\|$, $s_2 =$ $||PH_6|| + \ell ||PH_2|| ||L_1||$, and a_1, a_2 are two constants satis fying $0 < a_1, a_2 < 1$ and $a_1 + a_2 = 1$. Choose $\tau_u > 0$ as the solution to the equation $\phi_1(\tau_u) = 1$ where ϕ_1 is the solution of the following ODE

$$\dot{\phi}_1 = \sqrt{2}(1 + \sigma_u \phi_1)(\eta_5 + \eta_2 \phi_1 + d_1 \eta_7), \ \phi_1(0) = 0$$

and choose $\tau_y > 0$ as the solution to the equation $\phi_2(\tau_y) = 1$ where ϕ_2 is the solution of the following ODE

$$\phi_2 = \|C\|(1 + \sigma_y \phi_2)(\eta_6 + \eta_7 \phi_2 + d_2 \eta_2), \ \phi_2(0) = 0$$

where

$$\begin{cases} \eta_5 = \frac{\eta_1}{\sqrt{2}\sigma_u} + \frac{\eta_2\omega_0}{\epsilon_u}, \\ \eta_6 = \frac{\eta_1}{\sigma_y \|C\|} + \frac{\eta_{3\omega_0}}{\epsilon_y}, \\ \eta_7 = \ell \|H_2\| \|L_1\| + \|H_6\|, \\ d_1 = \max\{\frac{\epsilon_y}{\epsilon_u}, \frac{\sigma_y \|C\|}{\sqrt{2}\sigma_u}\}, \\ d_2 = \max\{\frac{\epsilon_u}{\epsilon_y}, \frac{\sqrt{2}\sigma_u}{\sigma_y \|C\|}\}, \end{cases}$$
(88)

and η_1, η_2, η_3 are given in (77). Then, the closed-loop system (86) that impllements triggering rules (83) and (85) is ISpS w.r.t. w.

Proof. If the derivative of V along the trajectory of (17)satisfies $\dot{V} \leq -\alpha_0 V + \mu ||w||^2$, then the derivative of V along the trajectory of the closed-loop system (86) satisfies

$$\dot{V} \leq -\alpha_0 V + \mu \|w\|^2 + 2z^\top P \Big[H_2(\delta \tilde{p} - \delta p) \\ + H_3(\delta \hat{p} - \Delta p) + H_5 \hat{x}_e + H_6 y_e \Big] \\ \leq -(1 - \varrho) \alpha_0 \lambda_m(P) \|z\|^2 + \mu \|w\|^2 + \|z\| \Big(2s_1 \|\hat{x}_e\| \\ + 2s_2 \|y_e\| - \varrho \alpha_0 \lambda_m(P) \|z\| \Big)$$
(89)

where the following facts are used: $\|\delta \tilde{p} - \delta p\| \le \ell \|\delta \tilde{q} - \delta q\| \le$ $\ell \|L_1\| \|y_e\|, \|\delta \hat{p} - \Delta p\| \leq \ell \|C_q\| \|\hat{x}_e\|.$ As $\|z\| \geq \|\hat{x}\|/\sqrt{2}$ and $||z|| \ge ||x|| \ge ||y|| / ||C||$, we have

$$\|z\| \ge \frac{a_1 \|\hat{x}\|}{\sqrt{2}} + \frac{a_2 \|y\|}{\|C\|}.$$
(90)

From (89) and (90) we have

$$\dot{V} \leq -(1-\varrho)\alpha_0\lambda_m(P)\|z\|^2 + \mu\|w\|^2 + \|z\|\Big[2s_1\|\hat{x}_e\| \\ -\frac{a_1\varrho\alpha_0\lambda_m(P)}{\sqrt{2}}\|\hat{x}\|\Big] + \|z\|\Big[2s_2\|y_e\| - \frac{a_2\varrho\alpha_0\lambda_m(P)}{\|C\|}\|y\|\Big].$$

The condition $\|\hat{x}_e\| \leq \sigma_u \|\hat{x}\| + \epsilon_u$ implies

$$|\hat{x}_e\| \le \sqrt{2\sigma_u} \|z\| + \epsilon_u, \tag{91}$$

and the condition $||y_e|| \leq \sigma_y ||y|| + \epsilon_y$ implies

$$\|y_e\| \le \sigma_y \|C\| \|z\| + \epsilon_y. \tag{92}$$

As long as (91) and (92) hold, we have

$$\dot{V} \le -[(1-\varrho)\alpha_0\lambda_m(P) - c]\|z\|^2 + \mu\|w\|^2 + \frac{\epsilon_0^2}{4c}$$
(93)

where $\epsilon_0 = 2(s_1\epsilon_u + s_2\epsilon_y)$, and c is a constant satisfying $0 < c < (1 - \varrho)\alpha_0\lambda_m(P)$.

Since $||p|| \leq \ell ||C_q|| ||x||$, $||\delta \hat{p}|| \leq \ell ||C_q|| (||\hat{x}_e|| + ||e||)$, and $||\delta \tilde{p}|| \leq \ell (||C_q + L_1C|| ||e|| + ||L_1F_w|| ||w|| + ||L_1|||y_e||)$, from (86) we have $||\dot{z}|| \leq \eta_1 ||z|| + \eta_2 ||\hat{x}_e|| + \eta_3 ||w|| + \eta_7 ||y_e||$.

Similar to the argument in the proof of Theorem 3, we can show the following inequality holds when $||\hat{x}_e|| \neq 0$ and $||z|| \neq 0$:

$$\frac{\mathrm{d}}{\mathrm{d}t} \left(\frac{\|\hat{x}_e\|}{\sqrt{2}\sigma_u \|z\| + \epsilon_u} \right) \leq \sqrt{2} \left(1 + \frac{\sigma_u \|\hat{x}_e\|}{\sqrt{2}\sigma_u \|z\| + \epsilon_u} \right) \times \left(\eta_5 + \frac{\eta_2 \|\hat{x}_e\|}{\sqrt{2}\sigma_u \|z\| + \epsilon_u} + \frac{\eta_7 \|y_e\|}{\sqrt{2}\sigma_u \|z\| + \epsilon_u} \right).$$
(94)

It is easy to verify that $\frac{\eta_7 ||y_e||}{\sqrt{2}\sigma_u ||z|| + \epsilon_u} \le d_1 \frac{\eta_7 ||y_e||}{\sigma_y ||C|| ||z|| + \epsilon_y}$. Hence, from (94) we have

$$\begin{aligned} \frac{\mathrm{d}}{\mathrm{d}t} &(\frac{\|\hat{x}_e\|}{\sqrt{2}\sigma_u \|z\| + \epsilon_u}) \leq \sqrt{2} (1 + \frac{\sigma_u \|\hat{x}_e\|}{\sqrt{2}\sigma_u \|z\| + \epsilon_u}) \times \\ &(\eta_5 + \frac{\eta_2 \|\hat{x}_e\|}{\sqrt{2}\sigma_u \|z\| + \epsilon_u} + d_1 \frac{\eta_7 \|y_e\|}{\sigma_y \|C\| \|z\| + \epsilon_y}). \end{aligned}$$

When $\|\hat{x}_e\| = 0$ or $\|z\| = 0$, the upper right-hand derivative of $\frac{\|\hat{x}_e\|}{\sqrt{2}\sigma_u \|z\| + \epsilon_u}$ can be calculated similar to the proof of Theorem 3, which can still be captured by the inequality above.

Since $||\dot{y}_e|| = ||\dot{y}|| \le ||C|| ||\dot{x}|| \le ||C|| ||\dot{z}||$, we can show that the following inequality holds using arguments similar to those used above:

$$\begin{aligned} \frac{\mathrm{d}}{\mathrm{d}t} &(\frac{\|y_e\|}{\sigma_y \|C\| \|z\| + \epsilon_y}) \le \|C\| (1 + \frac{\sigma_y \|y_e\|}{\sigma_y \|C\| \|z\| + \epsilon_y}) \times \\ &(\eta_6 + \frac{\eta_7 \|y_e\|}{\sigma_y \|C\| \|z\| + \epsilon_y} + d_2 \frac{\eta_2 \|\hat{x}_e\|}{\sqrt{2}\sigma_u \|z\| + \epsilon_u}) \end{aligned}$$

where the discussion on using the upper right-hand derivative is omitted since it is similar to that used in the proof of Theorem 3.

It is not hard to show that the time it takes for $\|\hat{x}_e\|$ (resp. $\|y_e\|$) to evolve from 0 to $\sqrt{2}\sigma_u\|z\| + \epsilon_u$ (resp. $\sigma_y\|C\|\|z\| + \epsilon_y$) is lower bounded by τ_u (resp. τ_y), which implies that (91) holds during $[t_k^u, t_k^u + \tau_u)$, and (92) holds during $[t_k^y, t_k^y + \tau_y)$, for any $k \ge 0$. Recalling that $\|\hat{x}_e\| \le \sigma_u\|\hat{x}\| + \epsilon_u$ implies (91) and $\|y_e\| \le \sigma_y\|y\| + \epsilon_y$ implies (92), the triggering rules (83) and (85) guarantee that (91) holds during the interval $[t_k^u, t_{k+1}^u)$ for any $k \ge 0$, and (92) holds during the interval $[t_k^y, t_{k+1}^y)$ for any $k \ge 0$, and (92) holds for any $t \ge 0$, implying that the function V is an ISpS-Lyapunov function since it satisfies (8) with $\gamma(\|z\|) = [(1 - \varrho)\alpha_0\lambda_m(P) - c]\|z\|^2 \in \mathcal{K}_\infty, \chi(\|w\|) = \mu\|w\|^2 \in \mathcal{K}$ and $d = \epsilon_0^2/4c > 0$. The conclusion follows by Proposition 1.

Remark 11. The assumption $\dot{V} \leq -\alpha_0 V + \mu ||w||^2$ in Theorem 3 and 4 can be verified by using Theorem 1. Therefore, Theorem 1, 3 and 4 altogether provide a systematic and constructive approach to design observer-based event-triggered controllers. One limitation of this ETC design, however, is that

it relies on the global Lipschitz constant which is normally very conservatively computed.

Remark 12. Similar to Remark 10, there are trade-offs in choosing parameters in triggering rules (83) and (85); for example, smaller ϵ_u, ϵ_y reduces the ultimate bounds but decreases the inter-execution times.

V. SIMULATION EXAMPLE

In this section, we use a single-link robot arm example given in [62] and the configuration of Figure 2 to illustrate Theorem 4. Dynamics of the single-link robot arm are expressed as:

$$\dot{x}_1 = x_2,$$

 $\dot{x}_2 = -\sin(x_1) + u + w,$
 $y = x_1,$

where $x = (x_1, x_2)^{\top}$ is the state representing the angle and the rotational velocity, u is the input representing the torque, and w is the external disturbance. The system can be written in the form of (1) with $A = \begin{pmatrix} 0 & 1 \\ 0 & 0 \end{pmatrix}$, $B = \begin{pmatrix} 0 \\ 1 \end{pmatrix}$, C = (1,0), D = 0, $E = \begin{pmatrix} 0 \\ -1 \end{pmatrix}$, $E_w = \begin{pmatrix} 0 \\ 1 \end{pmatrix}$, $F_w = 0$, $C_q = (1,0)$ and $p(q) = \sin(q)$. The nonlinearity p satisfies (2) with $M = \begin{pmatrix} 1 & 0 \\ 0 & -1 \end{pmatrix}$. Recalling Remark 2, p satisfies Assumption 1 and 2 with $T_1 = T_2 = \begin{pmatrix} I & \mathbf{0} \\ \mathbf{0} & I \end{pmatrix}$ and $\mathcal{N}_1 = \{ (\lambda_1 I, \lambda_1 I) | \lambda_1 > 0 \}, \ \mathcal{N}_2 = \{ (\frac{1}{\lambda_2} I, \frac{1}{\lambda_2} I) | \lambda_2 > 0 \},$ which means that $X_1 = Y_1 = \lambda_1 I, \ X_2 = Y_2 = \lambda_2 I.$ Additionally, the corresponding $M_{24} = -1 < 0$. By letting $\alpha_1 = \alpha_2 = 1, \ \mu_1 = \mu_2 = 0.1, \ \text{the LMIs} \ (29)-(30)$ with variables $\lambda_1, \lambda_2, P_1, P_2$ are feasible, from which we can obtain matrix gains $L_1 = -1$, $L_2 = \begin{pmatrix} -5.1294 \\ -18.0352 \end{pmatrix}$, $K_1 = (-7.3936, -3.9937), K_2 = 1$. The observer is given in (84) with L_1, L_2 above, and the controller is given in (71) with K_1, K_2 above. We then let $\alpha_0 = 0.25, w_0 = 0.02$ and recompute P via (20) with the objective to be minimizing the condition number of P. With $\rho = 0.8$, $a_1 = a_2 = 0.5$, $\epsilon_u = \epsilon_y = 0.005$, we can calculate that $\sigma_y = 0.0017$, $\sigma_u = 0.0023$, and $\tau_u \ge 1.07 \times 10^{-4}$ s, $\tau_u \ge 7.68 \times 10^{-5}$ s. In the simulations, we suppose that the random disturbance w is uniformly generated from $[-w_0, w_0]$, and the initial conditions of the plant and the observer are (0.1, -0.15) and (-0.1, 0.05), respectively. The simulation results are shown in Figure 3 through Figure 7.

Figure 3 and Figure 4 show trajectories of the state x and the estimation error e, respectively. Both x and e eventually enter a small neighborhood of the origin as expected. Figure 5 shows inter-execution times $\{t_{k+1}^y - t_k^y\}$ in the observer ETM (83), and Figure 6 shows inter-execution times $\{t_{k+1}^u - t_k^u\}$ in the controller ETM (85). Figure 7 shows the trajectory of the piecewise constant input u(t) that is fed into the plant. It is readily seen that the control input u(t) updates its values at each sampling time $t = t_k^u$, which is determined by the triggering rule (85).

Denote $\tau_{[T_1,T_2]}^{min}$ and $\tau_{[T_1,T_2]}^{avg}$ as the minimal and average inter-execution times during the time interval $[T_1,T_2]$, respectively. The values of $\tau_{min}^{[0,20]}$, $\tau_{avg}^{[0,20]}$, $\tau_{min}^{[3,20]}$, $\tau_{avg}^{[3,20]}$ for the observer ETM and the controller ETM are summarized in Table I. We notice that after 3 seconds, the controller input is updated about every 0.36 seconds on average, and the plant output is updated about every 1.09 seconds on average, which shows the effectiveness of our control design.

TABLE I MINIMAL AND AVERAGE INTER-EXECUTION TIMES FOR OBSERVER AND CONTROLLER ETMS

	$ au^{min}_{[0,20]}$	$ au^{avg}_{[0,20]}$	$ au^{min}_{[3,20]}$	$\tau^{avg}_{[3,20]}$
Observer ETM	0.0106 s	0.1945 s	0.2104 s	1.0977 s
Controller ETM	0.0013 s	0.0663 s	0.0903 s	0.3665 s

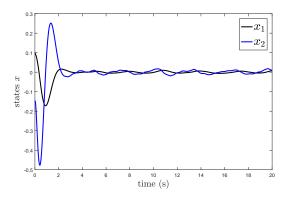


Fig. 3. Trajectory of the plant state x.

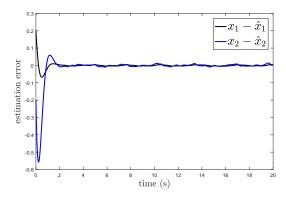


Fig. 4. Trajectory of the estimation error $e = x - \hat{x}$.

VI. CONCLUSION

In this paper, we studied observer-based, global stabilizing control design for incrementally quadratic nonlinear systems affected by external disturbances and measurement noise. We proposed LMI-based sufficient conditions for the simultaneous design of the observer and the controller in the continuoustime domain for two parameterizations of the incremental multiplier matrices. Based on that, we investigated ETM design within the observer-based controller setting for globally

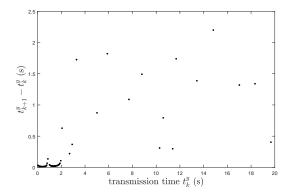


Fig. 5. Inter-execution times $\{t_{k+1}^y - t_k^y\}$ in the observer ETM (83).

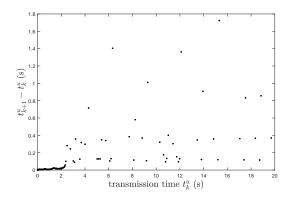


Fig. 6. Inter-execution times $\{t_{k+1}^u - t_k^u\}$ in the controller ETM (85).

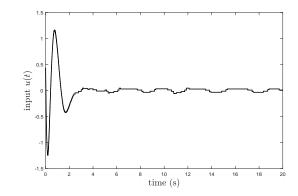


Fig. 7. Trajectory of the input u(t).

Lipschitz systems. The simulation example showed the effectiveness of the controller design and the proposed triggering rule.

REFERENCES

- A. J. Krener and A. Isidori, "Linearization by output injection and nonlinear observers," *Systems & Control Letters*, vol. 3, no. 1, pp. 47–52, 1983.
- [2] M. Vidyasagar, "On the stabilization of nonlinear systems using state detection," *IEEE Transactions on Automatic Control*, vol. 25, no. 3, pp. 504–509, 1980.
- [3] M. Krstic, I. Kanellakopoulos, and P. V. Kokotovic, Nonlinear and adaptive control design. Wiley, 1995.
- [4] V. Andrieu and L. Praly, "A unifying point of view on output feedback designs for global asymptotic stabilization," *Automatica*, vol. 45, no. 8, pp. 1789–1798, 2009.

- [5] A. Borri, F. Cacace, A. De Gaetano, A. Germani, C. Manes, P. Palumbo, S. Panunzi, and P. Pepe, "Luenberger-like observers for nonlinear timedelay systems with application to the artificial pancreas: The attainment of good performance," *IEEE Control Systems Magazine*, vol. 37, no. 4, pp. 33–49, 2017.
- [6] C. C. Cheah, X. Li, X. Yan, and D. Sun, "Observer-based optical manipulation of biological cells with robotic tweezers," *IEEE Transactions* on *Robotics*, vol. 30, no. 1, pp. 68–80, 2014.
- [7] H. O. Méndez-Acosta, R. Femat, and V. González-Álvarez, Selected topics in dynamics and control of chemical and biological processes. Springer, 2007, vol. 361.
- [8] H. K. Khalil, "High-gain observers in feedback control: Application to permanent magnet synchronous motors," *IEEE Control Systems Magazine*, vol. 37, no. 3, pp. 25–41, 2017.
- [9] R. Rajamani, Y. Wang, G. D. Nelson, R. Madson, and A. Zemouche, "Observers with dual spatially separated sensors for enhanced estimation: Industrial, automotive, and biomedical applications," *IEEE Control Systems Magazine*, vol. 37, no. 3, pp. 42–58, 2017.
- [10] Y. Su, P. C. Muller, and C. Zheng, "A simple nonlinear observer for a class of uncertain mechanical systems," *IEEE Transactions on Automatic Control*, vol. 52, no. 7, pp. 1340–1345, 2007.
- [11] M. Ouassaid, M. Maaroufi, and M. Cherkaoui, "Observer-based nonlinear control of power system using sliding mode control strategy," *Electric Power Systems Research*, vol. 84, no. 1, pp. 135–143, 2012.
- [12] M. A. Mahmud, H. Pota, and M. Hossain, "Full-order nonlinear observer-based excitation controller design for interconnected power systems via exact linearization approach," *International Journal of Electrical Power & Energy Systems*, vol. 41, no. 1, pp. 54–62, 2012.
- [13] Y. Hong, G. Chen, and L. Bushnell, "Distributed observers design for leader-following control of multi-agent networks," *Automatica*, vol. 44, no. 3, pp. 846–850, 2008.
- [14] T. Ahmed-Ali and F. Lamnabhi-Lagarrigue, "High gain observer design for some networked control systems," *IEEE Transactions on Automatic Control*, vol. 57, no. 4, pp. 995–1000, 2012.
- [15] P. V. Kokotovic, "The joy of feedback: nonlinear and adaptive," *IEEE Control Systems Magazine*, vol. 12, no. 3, pp. 7–17, 1992.
- [16] F. Mazenc, L. Praly, and W. Dayawansa, "Global stabilization by output feedback: examples and counterexamples," *Systems & Control Letters*, vol. 23, no. 2, pp. 119–125, 1994.
- [17] P. Kokotović and M. Arcak, "Constructive nonlinear control: a historical perspective," *Automatica*, vol. 37, no. 5, pp. 637–662, 2001.
- [18] F. Esfandiari and H. K. Khalil, "Output feedback stabilization of fully linearizable systems," *International Journal of control*, vol. 56, no. 5, pp. 1007–1037, 1992.
- [19] H. K. Khalil and L. Praly, "High-gain observers in nonlinear feedback control," *International Journal of Robust and Nonlinear Control*, vol. 24, no. 6, pp. 993–1015, 2014.
- [20] A. Teel and L. Praly, "Global stabilizability and observability imply semi-global stabilizability by output feedback," *Systems & Control Letters*, vol. 22, no. 5, pp. 313–325, 1994.
- [21] H. Khalil and F. Esfandiari, "Semiglobal stabilization of a class of non-linear systems using output feedback," *IEEE Transactions on Automatic Control*, vol. 38, no. 9, pp. 1412–1415, 1993.
 [22] A. Atassi and H. Khalil, "Separation results for the stabilization of
- [22] A. Atassi and H. Khalil, "Separation results for the stabilization of nonlinear systems using different high-gain observer designs," *Systems & Control Letters*, vol. 39, no. 3, pp. 183–191, 2000.
- [23] —, "A separation principle for the control of a class of nonlinear systems," *IEEE Transactions on Automatic Control*, vol. 46, no. 5, pp. 742–746, 2001.
- [24] J. Gauthier and I. Kupka, "A separation principle for bilinear systems with dissipative drift," *IEEE transactions on automatic control*, vol. 37, no. 12, pp. 1970–1974, 1992.
- [25] J. Tsinias, "Sontag's input to state stability conditionand global stabilization using state detection," *Systems & Control Letters*, vol. 20, no. 3, pp. 219–226, 1993.
- [26] W. Lin, "Bounded smooth state feedback and a global separation principle for non-affine nonlinear systems," *Systems & Control Letters*, vol. 26, no. 1, pp. 41–53, 1995.
- [27] M. Arcak and P. Kokotović, "Nonlinear observers: a circle criterion design and robustness analysis," *Automatica*, vol. 37, no. 12, pp. 1923– 1930, 2001.
- [28] M. Arcak and P. Kokotovic, "Observer-based control of systems with slope-restricted nonlinearities," *IEEE Transactions on Automatic Control*, vol. 46, no. 7, pp. 1146–1150, 2001.
- [29] M. Arcak, "Certainty-equivalence output-feedback design with circlecriterion observers," *IEEE Transactions on Automatic Control*, vol. 50, no. 6, pp. 905–909, 2005.

- [30] T. I. Fossen and J. P. Strand, "Passive nonlinear observer design for ships using lyapunov methods: full-scale experiments with a supply vessel," *Automatica*, vol. 35, no. 1, pp. 3–16, 1999.
- [31] A. Loria, T. I. Fossen, and E. Panteley, "A separation principle for dynamic positioning of ships: Theoretical and experimental results," *IEEE Transactions on Control Systems Technology*, vol. 8, no. 2, pp. 332–343, 2000.
- [32] L. Praly and Z.-P. Jiang, "Stabilization by output feedback for systems with ISS inverse dynamics," *Systems & Control Letters*, vol. 21, no. 1, pp. 19–33, 1993.
- [33] J.-B. Pomet, R. M. Hirschorn, and W. Cebuhar, "Dynamic output feedback regulation for a class of nonlinear systems," *Mathematics of Control, Signals and Systems*, vol. 6, no. 2, pp. 106–124, 1993.
- [34] L. Praly, "Lyapunov design of a dynamic output feedback for systems linear in their unmeasured state components," in *Nonlinear Control Systems Design*. Pergamon, 1993, pp. 63–68.
- [35] S. Boyd, L. El Ghaoui, E. Feron, and V. Balakrishnan, *Linear matrix inequalities in system and control theory*. SIAM, 1994.
- [36] C.-H. Lien, "Robust observer-based control of systems with state perturbations via LMI approach," *IEEE Transactions on Automatic Control*, vol. 49, no. 8, pp. 1365–1370, 2004.
- [37] H. Kheloufi, A. Zemouche, F. Bedouhene, and M. Boutayeb, "On LMI conditions to design observer-based controllers for linear systems with parameter uncertainties," *Automatica*, vol. 49, no. 12, pp. 3700–3704, 2013.
- [38] A. Zemouche, R. Rajamani, H. Kheloufi, and F. Bedouhene, "Robust observer-based stabilization of Lipschitz nonlinear uncertain systems via LMIs-discussions and new design procedure," *International Journal of Robust and Nonlinear Control*, vol. 27, no. 11, pp. 1915–1939, 2017.
- [39] O. Toker and H. Ozbay, "On the NP-hardness of solving bilinear matrix inequalities and simultaneous stabilization with static output feedback," in *American Control Conference*. IEEE, 1995, pp. 2525–2526.
- [40] Y. Wang, R. Rajamani, and A. Zemouche, "Sequential LMI approach for the design of a BMI-based robust observer state feedback controller with nonlinear uncertainties," *International Journal of Robust and Nonlinear Control*, vol. 28, no. 4, pp. 1246–1260, 2018.
- [41] K.-K. K. Kim and R. D. Braatz, "Robust static and fixed-order dynamic output feedback control of discrete-time parametric uncertain luré systems: Sequential sdp relaxation approaches," *Optimal Control Applications and Methods*, vol. 38, no. 1, pp. 36–58, 2017.
- [42] B. Grandvallet, A. Zemouche, H. Souley-Ali, and M. Boutayeb, "New LMI condition for observer-based H_∞ stabilization of a class of nonlinear discrete-time systems," *SIAM Journal on Control and Optimization*, vol. 51, no. 1, pp. 784–800, 2013.
- [43] M. Ekramian, "Observer-based controller for Lipschitz nonlinear systems," *International Journal of Systems Science*, vol. 48, no. 16, pp. 3411–3418, 2017.
- [44] A. Megretski and A. Rantzer, "System analysis via integral quadratic constraints," *IEEE Transactions on Automatic Control*, vol. 42, no. 6, pp. 819–830, 1997.
- [45] B. Açıkmeşe, "Stabilization, observation, tracking and disturbance rejection for uncertain/nonlinear and time-varying systems," Ph.D. dissertation, Purdue University, 2002.
- [46] B. Açıkmeşe and M. Corless, "Observers for systems with nonlinearities satisfying an incremental quadratic inequality," in *American Control Conference*, 2005, pp. 3622–3629.
- [47] —, "Stability analysis with quadratic lyapunov functions: some necessary and sufficient multiplier conditions," *Systems & Control Letters*, vol. 57, no. 1, pp. 78–94, 2008.
- [48] —, "Observers for systems with nonlinearities satisfying incremental quadratic constraints," *Automatica*, vol. 47, no. 7, pp. 1339–1348, 2011.
- [49] L. D'Alto and M. Corless, "Incremental quadratic stability," *Numerical Algebra, Control and Optimization*, vol. 3, no. 1, pp. 175–201, 2013.
- [50] A. Chakrabarty, M. Corless, G. T. Buzzard, S. H. Zak, and A. E. Rundell, "State and unknown input observers for nonlinear systems with bounded exogenous inputs," *IEEE Transactions on Automatic Control*, vol. 62, no. 11, pp. 5497–5510, 2017.
- [51] M.-S. Chen and C.-C. Chen, "Robust nonlinear observer for Lipschitz nonlinear systems subject to disturbances," *IEEE Transactions on Automatic control*, vol. 52, no. 12, pp. 2365–2369, 2007.
- [52] M. Arcak and P. Kokotović, "Observer-based stabilization of systems with monotonic nonlinearities," *Asian Journal of Control*, vol. 1, no. 1, pp. 42–48, 1999.
- [53] X. Fan and M. Arcak, "Observer design for systems with multivariable monotone nonlinearities," *Systems & Control Letters*, vol. 50, no. 4, pp. 319–330, 2003.

- [54] W. Heemels, K. H. Johansson, and P. Tabuada, "An introduction to eventtriggered and self-triggered control," in *IEEE Conference on Decision* and Control, 2012, pp. 3270–3285.
- [55] P. Tabuada, "Event-triggered real-time scheduling of stabilizing control tasks," *IEEE Transactions on Automatic Control*, vol. 52, no. 9, pp. 1680–1685, 2007.
- [56] R. Postoyan, P. Tabuada, D. Nešić, and A. Anta, "A framework for the event-triggered stabilization of nonlinear systems," *IEEE Transactions* on Automatic Control, vol. 60, no. 4, pp. 982–996, 2015.
- [57] P. Tallapragada and N. Chopra, "Event-triggered dynamic output feedback control for LTI systems," in *IEEE Conference on Decision and Control*, 2012, pp. 6597–6602.
- [58] S. Tarbouriech, A. Seuret, J. M. G. da Silva Jr, and D. Sbarbaro, "Observer-based event-triggered control co-design for linear systems," *IET Control Theory & Applications*, vol. 10, no. 18, pp. 2466–2473, 2016.
- [59] M. Donkers and W. Heemels, "Output-based event-triggered control with guaranteed \mathcal{L}_{∞} -gain and improved and decentralized event-triggering," *IEEE Transactions on Automatic Control*, vol. 57, no. 6, pp. 1362–1376, 2012.
- [60] D. N. Borgers and W. M. Heemels, "Event-separation properties of event-triggered control systems," *IEEE Transactions on Automatic Control*, vol. 59, no. 10, pp. 2644–2656, 2014.
- [61] V. Dolk, D. P. Borgers, and W. Heemels, "Output-based and decentralized dynamic event-triggered control with guaranteed \mathcal{L}_p -gain performance and zeno-freeness," *IEEE Transactions on Automatic Control*, vol. 62, no. 1, pp. 34–49, 2017.
- [62] M. Abdelrahim, R. Postoyan, J. Daafouz, and D. Nešić, "Robust eventtriggered output feedback controllers for nonlinear systems," *Automatica*, vol. 75, pp. 96–108, 2017.
- [63] X. Xu, B. Açıkmeşe, M. Corless, and H. Sartipizadeh, "Observer-based output feedback control design for systems with incrementally conic nonlinearities," in *American Control Conference*, 2018, pp. 1364–1369.
- [64] Z.-P. Jiang, I. M. Mareels, and Y. Wang, "A Lyapunov formulation of the nonlinear small-gain theorem for interconnected ISS systems," *Automatica*, vol. 32, no. 8, pp. 1211–1215, 1996.
- [65] A. Isidori, Nonlinear Control Systems-II. Springer Science & Business Media, 2013.
- [66] E. D. Sontag and Y. Wang, "On characterizations of the input-to-state stability property," *Systems & Control Letters*, vol. 24, no. 5, pp. 351– 359, 1995.