Heat transport in insulators from ab initio Green-Kubo theory

Stefano Baroni, Riccardo Bertossa, Loris Ercole, Federico Grasselli, and Aris Marcolongo

Heat conduction in insulators is determined by the dynamics of the atomic nuclei, the electrons following adiabatically in their ground state: a regime that we will refer to as atomic or *adiabatic heat transport*. When a quasi-particle picture of the heat carriers (phonons) is adequate, a kinetic approach to heat conduction based on the Boltzmann transport equation (Peierls 1929) has been demonstrated (Broido et al 2007) and successfully applied to crystalline insulators (Zhou et al 2016), leveraging phonon frequencies and lifetimes from density-functional perturbation theory (Baroni et al 1987; Giannozzi et al 1991; Debernardi et al 1995; Baroni et al 2001). As the temperature increases, anharmonic effects eventually make the quasi-particle picture break down well below melting (Turney et al 2009), while the Boltzmann transport equation simply does not apply to glasses and liquids, where phonon dispersions are not even defined.

The simulation of thermal transport in glasses, liquids, and high-temperature crystalline solids thus requires the full deployment of the statistical mechanics of hydrodynamic fluctuations (Kadanoff and Martin 1963), started in the thirties by Lars Onsager (Onsager 1931a,b) and culminated in the fifties with the Green-Kubo (GK) theory of linear response (Green 1952, 1954; Kubo 1957; Kubo et al 1957). According to this theory, the thermal conductivity, κ , can be expressed in terms of time correlations of the heat current, J, as:

Stefano Baroni, Riccardo Bertossa, Loris Ercole, and Federico Grasselli

SISSA – Scuola Internazionale Superiore di Studi Avanzati and CNR-IOM, 34136 Trieste, Italy

e-mail: stefano.baroni@sissa.it

Aris Marcolongo

Cognitive Computing and Computational Sciences Department, IBM Research, 8803 Zürich, Switzerland

THEOS-MARVEL, École Polytechnique Fédérale de Lausanne, 1015 Lausanne, Switzerland

S. Baroni et al.

$$\kappa \propto \int_0^\infty \langle J(t)J(0)\rangle \, dt,\tag{1}$$

where the brackets indicate ensemble averages over trajectories, which are accessible in principle to molecular dynamics (MD) simulations. In spite of the beauty, rigor, and broad scope of the GK theory, its adoption in the *ab initio* simulation of heat transport has stumbled at two seemingly insurmountable hurdles: first and foremost, the heat current entering Eq. (1) is ill-defined at the atomic scale, thus allegedly thwarting its implementation from first principles; second but not less important, experience in classical simulations, where a definition of the heat current is readily available in terms of suitably defined atomic energies (Irving and Kirkwood 1950) indicates that taming its statistical fluctuations requires so long MD simulations, as to be unaffordable using *ab initio* (AI) MD (Car and Parrinello 1985; Marx and Hutter 2009). As a matter of fact, no AIMD simulations of adiabatic heat transport based on GK theory have appeared until the spurious nature of these hurdles was recently revealed by Marcolongo et al (2016) and Ercole et al (2016, 2017).

The first difficulty was overcome by revealing a general *qauge invariance* principle for thermal transport, stemming from the hydrodynamic nature of energy fluctuations (see below), which makes transport coefficients independent of the microscopic expression of the energy density and current that are to a large extent ill defined (Marcolongo et al 2016; Ercole et al 2016). Building on this principle, an expression for the energy current was derived from density-functional theory (Hohenberg and Kohn 1964; Kohn and Sham 1965), which allows simulating heat transport within the GK formalism, using equilibrium AIMD. The second difficulty was addressed using advanced statistical methods for the spectral analysis of stationary time series, which provide an asymptotically unbiased and consistent estimate of the power spectrum of the energy current, meaning that both the bias and the statistical error of the estimated conductivity can be made arbitrarily and controllably small in the limit of long simulation time (Ercole et al 2017). The combination of these theoretical and methodological innovations makes the *ab initio* simulation of heat transport feasible in principle and affordable in practice. In this chapter we review the efforts that have led to these achievements, starting with a brief review of the relevant theoretical concepts, and illustrate them with relevant benchmarks and an application to a realistic model of water.

1 Green-Kubo theory of heat transport

1.1 Hydrodynamic variables

The macroscopic processes occurring in condensed matter are often described in terms of *extensive variables*. By definition, the value that such a variable assumes for a system is the sum of the values it has for each of its subsystems. This property allows one to express an extensive variable, A, as the integral of a suitably defined density, $a(\mathbf{r})$, as:

$$A[\Omega] = \int_{\Omega} a(\mathbf{r}) d\mathbf{r},\tag{2}$$

where Ω is the system volume. Here and in the following boldfaces indicate 3D vectors and Greek subscripts label Cartesian components: $\mathbf{u} = \{u_{\alpha}\} = \{u_1, u_2, u_3\}$. When an extensive quantity is locally conserved, a current density, $\mathbf{j}(\mathbf{r}, t)$, can be associated to its density in such a way that the two of them can be combined into a continuity equation, as:

$$\frac{\partial a(\mathbf{r},t)}{\partial t} = -\nabla \cdot \boldsymbol{j}(\mathbf{r},t), \qquad (3)$$

where $\nabla \cdot \boldsymbol{j}$ indicates partial differentiation and the middle dot a scalar product (a divergence in this case). The space Fourier transform of Eq. (3) reads:

$$\tilde{\tilde{a}}(\mathbf{q},t) = -i\mathbf{q} \cdot \tilde{\boldsymbol{j}}(\mathbf{q},t),\tag{4}$$

where the overdot indicates a time derivative and the tilde a Fourier transform, so that the longer the wavelength, the slower is the dynamics of a conserved density. We conclude that for long enough wavelengths, conserved densities are adiabatically decoupled from all the other (zillions of) fast atomic degrees of freedom. Note that in this chapter we are using the concept of *adiabatic decoupling* in two distinct senses, depending on the context: to indicate the decoupling of electronic from nuclear degrees of freedom, and that of hydrodynamic variables from fast atomic ones.

The long-wavelength Fourier components of conserved densities are called hydrodynamic variables. In macroscopically homogeneous systems, different wavelengths are decoupled from each other, while, as we have seen, the long wavelengths are adiabatically decoupled from all the other degrees of freedom. Let us suppose there are M conserved extensive variables. In the case of a mono-atomic fluid, for instance, M = 5, corresponding to mass (or particle number), energy, and the three components of the momentum. In order to simplify the notation, we set the value of the conserved quantities equal to zero, $A^i = 0$, so that their densities, $a^i(\mathbf{r})$, directly refer to the departure from equilibrium, and we indicate by $j^i(\mathbf{r},t)$ the corresponding currents. In the following the densities and current densities of conserved quantities will be called *conserved densities* and *conserved currents* for short. At equilibrium, all the conserved densities and currents vanish. Off equilibrium, it will be assumed that the wavelength and the time scale of the disturbances are so long that thermal equilibrium still holds *locally*. That is to say, a local temperature, pressure, and chemical potential can be defined, such that, when combined with the densities of extensive variable, they satisfy a local equation of state.

For small enough deviations from equilibrium, the time derivatives of conserved densities are linear combinations of the densities themselves. In the frequency/wavevector domains this condition can be expressed as

$$-i\omega\tilde{a}^{i}(\mathbf{q},\omega) = \sum_{j}\tilde{A}^{ij}(\mathbf{q},\omega)\tilde{a}^{j}(\mathbf{q},\omega),$$
(5)

where the tilde indicates now a space-time Fourier transform: $\tilde{a}(\mathbf{q},\omega) = \int e^{-i(\mathbf{q}\cdot\mathbf{r}-\omega t)}a(\mathbf{r},t)d\mathbf{r}dt$. By combining Eq. (5) with the time Fourier transform of Eq. (4), we obtain the so-called constitutive equations for the (longitudinal components of the) conserved currents:

$$\tilde{\boldsymbol{j}}^{i}(\mathbf{q},\omega) = i\frac{\mathbf{q}}{q^{2}}\sum_{j}\tilde{A}^{ij}(\mathbf{q},\omega)\tilde{a}^{j}(\mathbf{q},\omega).$$
(6)

In isotropic media, the \hat{A} 's are spherically symmetric functions of \mathbf{q} , whereas their value at $\mathbf{q} = 0$ vanishes, because a non-vanishing value would imply a non-physical long-range dependence of the currents on density fluctuations, in contrast with our assumption of local thermodynamic equilibrium. The long-wavelength low-frequency limit of the coupling constants can thus be assumed to be $\tilde{A}^{ij}(\mathbf{q},\omega) \sim q^2 \lambda^{ij}$, so that the macroscopic ($\mathbf{q} = 0$) stationary ($\omega = 0$) components of the currents, $\mathbf{J}^i = \frac{1}{\Omega} \int \mathbf{j}^i(\mathbf{r}) d\mathbf{r}$, are related to the corresponding components of the density gradients, $\mathbf{D}^i = \frac{1}{\Omega} \int \nabla a^i(\mathbf{r}) d\mathbf{r}$, through the equations:

$$\mathbf{J}^{i} = \sum_{j} \lambda^{ij} \mathbf{D}^{j}.$$
 (7)

In the following, the macroscopic component of a current will be indicated as a *flux*.

Let $x^i = \frac{\partial S}{\partial A^i}$ be the intensive variable conjugate to A^i , where S is the system's entropy, and $\chi^{ij} = \frac{1}{\Omega} \frac{\partial A^i}{\partial x^i}$ the corresponding susceptibilities. For instance, when A^i is the energy of the system, the corresponding conjugate variable is the inverse temperature, $x^i = 1/T$, while, when A^i represents the number of particles of a given species, $x^i = -\mu/T$, being μ the chemical potential. The hypothesis of local thermodynamic equilibrium allows defining local values of the intensive variables, and we define thermodynamic forces as their average gradients: $\mathbf{F}^i = \frac{1}{\Omega} \int \nabla x^i(\mathbf{r}) d\mathbf{r}$. The average density gradients are related to the thermodynamic forces through the susceptibility defined above, as:

$$\mathbf{D}^{i} = \sum_{j} \chi^{ij} \mathbf{F}^{j}.$$
 (8)

By inserting this relation into Eq. (7), one gets:

$$\mathbf{J}^{i} = \sum_{j} L^{ij} \mathbf{F}^{j},\tag{9}$$

where $L^{ij} = \sum_k \lambda^{ik} \chi^{kj}$. Eq. (9) expresses the linear relation between fluxes, the **J**'s, and thermodynamic affinities, the **F**'s, for which Onsager derived his celebrated reciprocity relations $(L^{ji} = L^{ij})$ from microscopic reversibility (Onsager 1931a,b; Casimir 1945). Note that, according to our definition, both the **J**'s and the **F**'s in Eq. (9) do not depend on the size of the system.

1.2 Linear-response theory

In order to evaluate the L^{ij} phenomenological coefficients appearing in Eq. (9), we consider a classical system of N interacting atoms described by the Hamiltonian

$$H^{\circ}(\Gamma) = \sum_{n} \frac{1}{2M_n} (\mathbf{P}_n)^2 + V(\mathbf{R}_1, \mathbf{R}_2, \cdots, \mathbf{R}_N), \qquad (10)$$

where M_n , \mathbf{R}_n , and \mathbf{P}_n are the masses, coordinates, and momenta of the *n*-th particle, $\Gamma = {\mathbf{R}_n, \mathbf{P}_n}$ indicates the phase-space coordinates of the entire system, and V is a generic many-body potential. Let us now suppose that the system is subject to an external perturbation that can be described as a linear combination of the conserved densities, ${a^i(\mathbf{r}; \Gamma)}$, as:

$$V'(\Gamma, t) = \sum_{i} \int v^{i}(\mathbf{r}, t) a^{i}(\mathbf{r}; \Gamma) d\mathbf{r}$$
(11)

where $a(\mathbf{r}; \Gamma)$ is a phase-space function whose ensemble average is the conserved density,

$$a(\mathbf{r}) = \langle a(\mathbf{r}; \Gamma) \rangle$$

= $\int a(\mathbf{r}; \Gamma) \mathcal{P}^{\circ}(\Gamma) d\Gamma,$ (12)

 $\mathcal{P}^{\circ}(\Gamma) \propto e^{-\frac{H^{\circ}(\Gamma)}{k_B T}}$ is the equilibrium distribution, k_B the Boltzmann constant, T the temperature, and $\{v^i(\mathbf{r},t)\}$ are time-dependent fields that couple to the conserved densities and vanish at $t = -\infty$, when the system is assumed to be in thermal equilibrium at some temperature T. Of course, conserved currents are also expected values of some phase-space functions, $\mathbf{j}(\mathbf{r}) = \langle \mathbf{j}(\mathbf{r};\Gamma) \rangle$. The phase-space functions whose expected values are conserved densities/currents will be referred to as *phase-space samples* of the current/densities. In the following, when the phase-space dependence of a conserved density/current is explicitly indicated, we will mean a phase-space sample; when it is not a phase-space average will be implied. When a phase-space sample is evaluated along a dynamical trajectory, Γ_t , the sample function will depend on time and on the initial conditions of the trajectory. Averaging with respect to the initial conditions will result in a time-dependent expected value for the

S. Baroni et al.

conserved densities (or currents):

$$a(\mathbf{r},t) = \langle a(\mathbf{r};\Gamma_t')\rangle_0$$

= $\int a(\mathbf{r};\Gamma_t')\mathcal{P}^{\circ}(\Gamma_0)d\Gamma_0.$ (13)

In Eq. (13) the notation Γ'_t denotes somewhat pedantically that the time evolution in phase space is driven by the perturbed Hamiltonian, $H^{\circ} + V'$. If it were driven by H° , evidently the value of a would be time-independent. In the following, the notation Γ_t will indicate an unperturbed time evolution. As an example, the phase-space sample of the particle density can be assumed to be $n(\mathbf{r}; \Gamma) = \sum_n \delta(\mathbf{r} - \mathbf{R}_n)$, the corresponding current is $\mathbf{j}(\mathbf{r}, \Gamma) = \sum_n \delta(\mathbf{r} - \mathbf{R}_n) \mathbf{P}_n / M_n$, and a local external potential is described by: $V'(\Gamma, t) = \sum_n v(\mathbf{R}_n, t) = \int v'(\mathbf{r}, t) n(\mathbf{r}; \Gamma) d\mathbf{r}$. Note that sample functions are not necessarily univocally defined. Different functions whose phase-space averages coincide in the long-wavelength limit sample the same hydrodynamical variable. More on this in Sec. 2.

According to Green (1954), Kubo (1957), and Kubo et al (1957), the linear response of the i-th conserved current to the perturbation is:

$$j^{i}_{\alpha}(\mathbf{r},t) = \frac{1}{k_{B}T} \sum_{j} \int_{-\infty}^{t} dt' \int d\mathbf{r}' \left\langle j^{i}_{\alpha}(\mathbf{r},\Gamma_{t})\dot{a}^{j}(\mathbf{r}',\Gamma_{t'})\right\rangle_{0} v^{j}(\mathbf{r}',t'), \qquad (14)$$

$$= \frac{-1}{k_B T} \sum_{j,\beta} \int_{-\infty}^{t} dt' \int d\mathbf{r}' \Big\langle j^i_{\alpha}(\mathbf{r}, \Gamma_t) \partial'_{\beta} j^j_{\beta}(\mathbf{r}', \Gamma_{t'}) \Big\rangle_0 v^j(\mathbf{r}', t')$$
(15)

$$=\frac{1}{k_BT}\sum_{j,\beta}\int_{-\infty}^t dt' \int d\mathbf{r}' \left\langle j^i_\alpha(\mathbf{r},\Gamma_t)j^j_\beta(\mathbf{r}',\Gamma_{t'})\right\rangle_0 \partial'_\beta v^j(\mathbf{r}',t').$$
(16)

The second line follows from the first through the continuity equation, Eq. (3), while the third line follows after integrating by parts with respect to \mathbf{r}' . The notation $\partial'_{\beta} = \frac{\partial}{\partial r'_{\beta}}$ has been adopted.

By integrating Eq. (16) all over the space, and assuming space-time homogeneity as well as isotropy, one recovers Eq. (9) with:

$$J^{i}_{\alpha}(\Gamma) = \frac{1}{\Omega} \int j^{i}_{\alpha}(\mathbf{r}, \Gamma) d\mathbf{r}$$
(17)

$$F^{i}_{\alpha}(\Gamma) = \frac{1}{\Omega T} \int \partial_{\alpha} v^{i}(\mathbf{r}, \Gamma) d\mathbf{r}$$
(18)

$$L_{\alpha\beta}^{ij} = \frac{\Omega}{k_B} \int_0^\infty \left\langle J_\alpha^i(\Gamma_t) J_\beta^j(\Gamma_0) \right\rangle_0 dt.$$
(19)

This completes the derivation of the Green-Kubo formula for transport coefficients, Eq. (1), from classical linear-response theory. Onsager's reciprocity relations, $L^{ij} = L^{ji}$ (Onsager 1931a,b), follow from Eq. (19) leveraging

time-translational invariance, $\langle J^i_{\alpha}(\Gamma_t) J^j_{\beta}(\Gamma_0) \rangle = \langle J^i_{\alpha}(\Gamma_0) J^j_{\beta}(\Gamma_{-t}) \rangle$, and microreversibility, $\langle J^i_{\alpha}(\Gamma_t) J^j_{\beta}(\Gamma_0) \rangle = \langle J^i_{\alpha}(\Gamma_{-t}) J^j_{\beta}(\Gamma_0) \rangle$.

1.2.1 Einstein-Helfand expression for transport coefficients and the Wiener-Khintchine theorem

The celebrated Einstein's relation between the mean-square displacement of a diffusing particle and its velocity auto-correlation function is easily generalized to an arbitrary stochastic process and has in fact been utilized by Helfand (1960) to provide an "Einstein-like" expression for transport coefficients.

Let X_t be a stationary stochastic process. One has:

$$\frac{1}{\mathcal{T}}\left\langle \left| \int_{0}^{\mathcal{T}} X_{t} dt \right|^{2} \right\rangle = 2 \int_{0}^{\mathcal{T}} \left\langle X_{t} X_{0} \right\rangle dt - \frac{2}{\mathcal{T}} \int_{0}^{\mathcal{T}} \left\langle X_{t} X_{0} \right\rangle t \, dt.$$
(20)

In the large- \mathcal{T} limit, when the second integral on the right-hand side of Eq. (20) is finite, the corresponding term can be neglected.

When the stochastic process is the velocity of a Brownian particle, Eq. (20) allows one to establish a relation between the diffusion constant of the particle, the temperature, and the auto-correlation time of the velocity. When X_t is the heat flux of a macroscopic body, Eq. (20) allows one to estimate the thermal conductivity, as given by Eq. (1), from the asymptotic behavior of the "energy displacement" $\mathcal{D}(\tau) = \int_0^{\tau} \mathbf{J}(\Gamma_t) dt$.

Eq. (20) can be easily generalized to the finite-frequency regime, to get:

$$S_{\mathcal{T}}(\omega) = \frac{1}{\mathcal{T}} \left\langle \left| \int_{0}^{\mathcal{T}} X_{t} \mathrm{e}^{i\omega t} dt \right|^{2} \right\rangle$$

$$= 2 \Re \mathfrak{e} \int_{0}^{\mathcal{T}} \left\langle X_{t} X_{0} \right\rangle \mathrm{e}^{i\omega t} dt + \mathcal{O}(\mathcal{T}^{-1}).$$
(21)

This equation expresses the Wiener-Khintchine theorem (Wiener 1930; Khintchine 1934), which states that the expectation of the squared modulus of the Fourier transform of a stationary process is the Fourier transform of its time correlation function, which is usually referred to as the process *power spectral density*,

$$S(\omega) = \int_{-\infty}^{\infty} \langle X_t X_0 \rangle e^{i\omega t} dt, \qquad (22)$$

aka the *power spectrum*. In the following the suffix \mathcal{T} will be neglected for simplicity and its value assumed to be sufficiently large as to be considered infinite. More generally, when several conserved currents interact with each other, one can define the *cross-spectrum* of the conserved fluxes as the Fourier transform of the cross time-correlation functions:

S. Baroni et al.

$$S^{kl}(\omega) = \int_{-\infty}^{\infty} \langle X_t^k X_0^l \rangle e^{i\omega t} dt,$$

$$= \frac{1}{\mathcal{T}} \Re \left\{ \int_0^{\mathcal{T}} X_t^k e^{-i\omega t} dt \times \int_0^{\mathcal{T}} X_t^l e^{i\omega t} dt \right\} + \mathcal{O}(\mathcal{T}^{-1})$$
(23)

Eqs. (20) and (21) indicate that the transport coefficients we are after essentially are the zero-frequency value of the (cross-) power spectrum of the corresponding current(s), a fact that will be instrumental in our approach to data analysis, as explained in Sec. 4. Therefore, Eq. (19) can be cast into the form:

$$L^{kl} = \frac{\Omega}{2k_B} S^{kl}(\omega = 0), \qquad (24)$$

where the Cartesian indices have been omitted for clarity.

1.3 Heat transport

The above treatment allows one to compute the linear response of a system at thermal equilibrium to a generic mechanical perturbation. Heat transport is determined by temperature gradients that cannot be described by any mechanical perturbation. The concept of temperature distribution implies that the system is locally at thermal equilibrium over lengths and times large with respect to atomic distances and relaxation times. Temperature affects the physical properties of a system through the Boltzmann distribution function. When the temperature is not constant, $T(\mathbf{r}) = T + \Delta T(\mathbf{r}) (|\Delta T| \ll T)$, the effects of this inhomogeneity can be formally described by the distribution function:

$$\mathcal{P}(\Gamma) \propto e^{-\int \frac{e(\mathbf{r};\Gamma)}{k_B T(\mathbf{r})} d\mathbf{r}},$$
(25)

$$= e^{-\frac{H^{\circ}(\Gamma) + V'(\Gamma)}{k_B T}}, \qquad (26)$$

where $e(\mathbf{r}; \Gamma)$ is an energy (Hamiltonian) density, such that $\int e(\mathbf{r}; \Gamma) d\mathbf{r} = H^{\circ}(\Gamma)$. Eq. (11) becomes:

$$V'(\Gamma) = -\frac{1}{T} \int \Delta T(\mathbf{r}) e(\mathbf{r}; \Gamma) d\mathbf{r} + \mathcal{O}(\Delta T^2).$$
(27)

Eq. (27) shows that the effects of temperature inhomogeneities can be mimicked by a mechanical perturbation coupled to the temperature distribution. From Eqs. (9), (17-19) we conclude that in a system where the only nontrivial conserved quantity is the energy, the heat (energy) flow is coupled to temperature gradients through the constitutive equation:

$$\mathbf{J}^{E} = -\kappa \nabla T, \tag{28}$$

where the thermal conductivity $\kappa_{\alpha\beta} = L_{\alpha\beta}^{EE}/T^2$ (see Eq. (9)) can be expressed by a Green-Kubo relation in terms of the fluctuations of the energy flux as:

$$\kappa_{\alpha\beta} = \frac{\Omega}{k_B T^2} \int_0^\infty \left\langle J^E_\alpha(\Gamma_t) J^E_\beta(\Gamma_0) \right\rangle_0 dt, \tag{29}$$

where

$$\mathbf{J}^{E}(\Gamma) = \frac{1}{\Omega} \int \boldsymbol{j}^{E}(\mathbf{r};\Gamma) d\mathbf{r}.$$
(30)

In order to obtain an explicit expression for the energy flux from a microscopic expression for the energy density, we multiply the continuity equation. Eq. (3), by **r** and integrate by parts, to obtain:

$$\mathbf{J}^{E}(\Gamma_{t}) = \frac{1}{\Omega} \int \dot{e}(\mathbf{r}; \Gamma_{t}) \, \mathbf{r} \, d\mathbf{r}$$
(31)

$$= \frac{1}{\Omega} \int \left[\sum_{n} \left(\frac{\partial e(\mathbf{r}; \Gamma_t)}{\partial \mathbf{R}_n} \cdot \mathbf{V}_n + \frac{\partial e(\mathbf{r}; \Gamma_t)}{\partial \mathbf{P}_n} \cdot \mathbf{F}_n \right) \right] \mathbf{r} \, d\mathbf{r}, \qquad (32)$$

where \mathbf{F}_n is the force acting on the *n*-th atom, and $\mathbf{V}_n = \frac{\mathbf{P}_n}{M_n}$ its velocity. The manipulations leading from the continuity equation, Eq. (3), to Eq. (32) deserve some further comments, as they imply neglecting a boundary term, $\mathbf{J}_{\partial\Omega} = \frac{1}{\Omega} \int_{\partial\Omega} (\mathbf{j}(\mathbf{r}) \cdot \hat{\mathbf{n}}) \mathbf{r} \, d\mathbf{r}$ (where $\partial\Omega$ is the boundary of the integration volume and $\hat{\mathbf{n}}$ the normal to it), which in general does not vanish in the thermodynamic limit and is ill-defined in periodic boundary conditions (PBC). The correct way of addressing this problem is to work with the Taylor expansion of the space Fourier transform of the continuity equation, Eq. (4), and to perform the thermodynamic limit at finite wavelength. The leading non-vaninishing term in the Taylor expansion yields Eq. (31) without any boundary term in the way.

1.3.1 Energy flux from classical force fields

When atoms interact through a classical force field, $V(\mathbf{R}_1, \mathbf{R}_2, \cdots, \mathbf{R}_N)$, an energy density can be defined in terms of local atomic energies as:

$$e(\mathbf{r},\Gamma) = \sum_{n} \delta(\mathbf{r} - \mathbf{R}_{n})e_{n}(\Gamma), \qquad (33)$$

$$e_n(\Gamma) = \frac{(\mathbf{P}_n)^2}{2M_n} + v_n(\{\mathbf{R}\}),\tag{34}$$

where the v_n 's are a set of atomic potential energies whose sum is the total potential energy of the system, $\sum_{n} v_n = V$, with a short-range dependence on the coordinates of the other atoms. In the presence of long-range forces, this condition is effectively guaranteed by local charge neutrality, which we will assume throughout. By inserting Eq. (33) into Eq. (32), the energy flux can be cast into the form:

$$\mathbf{J}^{E}(\Gamma) = \frac{1}{\Omega} \left[\sum_{n} \mathbf{V}_{n} e_{n} + \sum_{n} \mathbf{R}_{n} \left(\mathbf{F}_{n} \cdot \mathbf{V}_{n} + \sum_{m} \mathbf{V}_{m} \cdot \frac{\partial v_{n}}{\partial \mathbf{R}_{m}} \right) \right]$$
$$= \frac{1}{\Omega} \left[\sum_{n} \mathbf{V}_{n} e_{n} + \sum_{n,m} (\mathbf{R}_{n} - \mathbf{R}_{m}) \mathbf{F}_{nm} \cdot \mathbf{V}_{n} \right], \qquad (35)$$

where $\mathbf{F}_{nm} = -\frac{\partial v_m}{\partial \mathbf{R}_n}$ is the contribution of the *m*-th atom to the force acting on the *n*-th atom, $\sum_m \mathbf{F}_{nm} = \mathbf{F}_n$, and $\mathbf{F}_{nm} = -\mathbf{F}_{mn}$. When the interaction amongst atoms can be expressed in terms of two-body potentials, one has: $v_m = \frac{1}{2} \sum_n v(\mathbf{R}_n - \mathbf{R}_m)$ and $\mathbf{F}_{nm} = -\frac{1}{2} \nabla_{\mathbf{R}_n} v(\mathbf{R}_n - \mathbf{R}_m)$. Here we implicitly assumed the interaction energy is equally partitioned between atoms *m* and *n*. In Sec. 2 we shall see this is not the only possible choice, with far-reaching consequences on the theory of heat transport.

The first term on the right-hand side of Eq. (35) is often called *convective* and the second *virial*. We feel that the wording "convective" is somewhat misleading in this context, as the convective current, as well as its contribution to heat conductivity, may not vanish even in the absence of convection.

1.3.2 Multi-component fluids

In a multi-component fluid there is one conserved quantity (the particle number) per atomic species, plus the total energy and the three Cartesian components of the total momentum. The momentum densities are mass currents: the mass flux is therefore the total momentum, which vanishes in the center of mass reference frame. The transverse components of the momentum densities are decoupled from the other conserved densities (Foster 1975), while the longitudinal one can be assumed to coincide with the total momentum in the long-wavelength limit. Momentum conservation thus constrains the number of fluxes interacting with the energy flux in Eq. (9) to M-1, Mbeing the number of atomic species, so that the resulting dimension of the matrix of Onsager coefficients, L, is $M \times M$. The heat flux is defined as the non-convective component of the energy flux, *i.e.* the value of the latter in the absence of mass transport, that is to say when all the mass fluxes vanish. By imposing this condition in Eq. (9), with $\mathbf{J}^1 \equiv \mathbf{J}^E$, and \mathbf{J}^ℓ ($\ell = 2, \dots M$) being independent mass fluxes, the thermal conductivity, defined as the ratio of the heat flux over the temperature gradient, is given by:

$$\kappa = \frac{1}{T^2 \left(L^{-1}\right)^{11}}.$$
(36)

This expression can be proved to be invariant under *any* non-singular linear transformation of the independent mass fluxes. For instance, in the case of a two-component liquid, energy and mass currents are coupled as in:

$$\mathbf{J}^{E} = L^{EE} \nabla \left(\frac{1}{T}\right) + L^{EM} \nabla \left(\frac{\Delta \mu}{T}\right),$$

$$\mathbf{J}^{M} = L^{EM} \nabla \left(\frac{1}{T}\right) + L^{MM} \nabla \left(\frac{\Delta \mu}{T}\right),$$
(37)

where \mathbf{J}^{M} is the mass current of one of the two species, and $\Delta \mu$ the chemical potential difference of the two species (Sindzingre and Gillan 1990). By imposing that the mass current vanishes, the resulting thermal conductivity is:

$$\kappa = \frac{1}{T^2} \left(L^{EE} - \frac{(L^{EM})^2}{L^{MM}} \right). \tag{38}$$

2 Gauge invariance of heat transport coefficients

It is often implicitly assumed that the well-definiteness of thermal transport coefficients would stem from the uniqueness of the decomposition of the system's total energy into localized, atomic, contributions. This assumption is manifestly incorrect, as any decomposition leading to the same value for the total energy as Eq. (34) should be considered as legitimate. The difficulty of partitioning a system's energy into subsystems' contributions is illustrated in Fig. 1, which depicts a system made of two interacting subsystems. When defining the energy of each of the two subsystems, an arbitrary decision has to be made as to how the interaction energy is partitioned. In the case depicted in Fig. 1, for instance, the energy of each of the two subsystems can be defined as $\mathcal{E}(\Omega_i) = E(\Omega_i) + \frac{1}{2}(1 \pm \lambda)W_{12}$, where $E(\Omega_i)$ are the energies of the two isolated subsystems, W_{12} their interaction energy, and λ an arbitrary constant. In the thermodynamic limit, when all the subsystems' energies are much larger than the interaction between any pairs of them, the value of the λ constant is irrelevant. When it comes to defining energy densities (*i.e.* energies of infinitesimal portions of a system) or atomic energies, instead, the magnitude of the interaction between different subsystems is comparable to their energies, which become therefore intrinsically ill-defined.

Let us consider a mono-atomic fluid interacting through pair potentials, $v(|\mathbf{R}_n - \mathbf{R}_m|)$, and define the atomic energies as (Marcolongo 2014; Ercole et al 2016):

$$e_{\gamma,n}(\Gamma) = \frac{1}{2M_n} (\mathbf{P}_n)^2 + \frac{1}{2} \sum_{m \neq n} v(|\mathbf{R}_n - \mathbf{R}_m|)(1 + \gamma_{nm}),$$
(39)



Fig. 1 – The energy of an isolated system is the sum of the energies of its subsystems (as defined when they are isolated as well) plus the interaction among them, W_{12} , whose magnitude scales as the area of the interface, depicted in red. When defining the energies of individual subsystems, \mathcal{E} , W_{12} has to be arbitrarily partitioned among them.

where $\gamma_{nm} = -\gamma_{mn}$ is any antisymmetric matrix. As the inter-atomic potential appearing in Eq. (39) is symmetric with respect to the atomic indices, it is clear that the sum of all the atomic energies does not depend on γ , thus making any choice of γ equally permissible. This trivial observation has deep consequences on the theory of thermal fluctuations and transport, because the value of the macroscopic energy flux, instead, depends explicitly on γ , thus making one fear that the resulting transport coefficients would depend on γ as well. Using the same manipulations that lead from Eqs. (33) and (34) to Eq. (35), for any choice of the γ matrix in Eq. (39), a corresponding expression for the macroscopic energy flux can be found, reading (Marcolongo 2014; Ercole et al 2016):

$$\mathbf{J}_{\gamma}^{E} = \mathbf{J}^{E} + \frac{1}{2\Omega} \sum_{n,m \neq n} \gamma_{nm} \Big(v_{nm} \mathbf{V}_{n} + \big(\mathbf{V}_{n} \cdot \nabla_{\mathbf{R}_{n}} v_{nm} \big) (\mathbf{R}_{n} - \mathbf{R}_{m}) \Big), \quad (40)$$

where $v_{nm} = v(|\mathbf{R}_n - \mathbf{R}_m|)$.

As a specific example, Ercole et al (2016) ran MD simulations for a Lennard-Jones monoatomic fluid described by the inter-atomic potential $v(r) = \epsilon \left[\left(\frac{\sigma}{r} \right)^{12} - \left(\frac{\sigma}{r} \right)^6 \right]$ at temperature $T = 1.86 \frac{\epsilon}{k_B}$ and density $\rho = 0.925\sigma^{-3}$. In Fig. 2a we display the resulting macroscopic energy-flux autocorrelation function corresponding to different choices of the γ matrix in Eqs. (39) and (40). Fig. 2a clearly shows that the $\langle \mathbf{J}_{\gamma}^E(t) \cdot \mathbf{J}_{\gamma}^E(0) \rangle$ correlation functions dramatically depend on the γ matrices in Eqs. (39) and (40). Notwithstanding, the integrals of all these time correlation functions tend to the same limit at large integration times, as shown in Fig. 2b.

In order to get insight into this remarkable invariance property, let us inspect the difference between the generalized flux in Eq. (40) and the standard expression of Eq. (35):

$$\Delta \mathbf{J}_{\gamma}^{E} = \mathbf{J}_{\gamma}^{E} - \mathbf{J}^{E} = \frac{\mathrm{d}}{\mathrm{dt}} \frac{1}{4\Omega} \sum_{n, m \neq n} \gamma_{nm} v(|\mathbf{R}_{n} - \mathbf{R}_{m}|) (\mathbf{R}_{n} - \mathbf{R}_{m}).$$
(41)

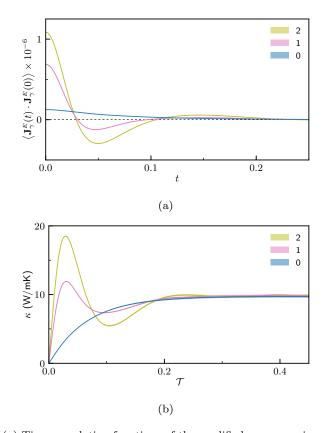


Fig. 2 – (a) Time correlation functions of the modified macroscopic energy flux of a Lennard-Jones fluid, at the conditions described in the text, as defined in Eq. (40), for different definitions of the γ matrix. The "0" line refers to the standard definition ($\Lambda = 0$), whereas the labels "1" and "2" correspond to two other (arbitrary) definitions of γ as described in Ercole et al (2016). (b) Integral of the time correlation functions displayed in Fig. 2a, multiplied by the prefactor appearing in the GK relation, Eq. (29), as a function of the upper limit of integration. The barely visible shaded area surrounding each line is an indication of the error bars, as estimated by standard block analysis. Units are Lennard-Jones units ($M = \sigma = \varepsilon = 1$).

We see that the two different expressions for the macroscopic energy flux differ by a total time derivative of a bounded phase-space vector function. In the following, we show that this is a consequence of energy conservation and extensivity and a sufficient condition for the corresponding thermal conductivities to coincide.

The very possibility of defining an energy current density, from which the energy fluxes of Eq. (35) and (40) ultimately depend, stems from energy extensivity. The considerations illustrated in Fig. 1 indicate that any two

densities, $e'(\mathbf{r}, t)$ and $e(\mathbf{r}, t)$, whose integrals over a macroscopic volume differ by a quantity that scales as the volume boundary, should be considered as equivalent. This equivalence can be expressed by the condition that two equivalent densities differ by the divergence of a (bounded) vector field:

$$e'(\mathbf{r},t) = e(\mathbf{r},t) - \nabla \cdot \boldsymbol{p}(\mathbf{r},t).$$
(42)

In a sense, two equivalent energy densities can be thought of as different *gauges* of the same scalar field. Energy is also conserved: because of this, for any given gauge of the energy density, $e(\mathbf{r}, t)$, an energy current density can be defined, $\mathbf{j}(\mathbf{r}, t)$, so as to satisfy the continuity equation, Eq. (3). By combining Eqs. (42) and (3) we see that energy current densities and macroscopic fluxes transform under a gauge transformation as:

$$\mathbf{j}'(\mathbf{r},t) = \mathbf{j}(\mathbf{r},t) + \dot{\mathbf{p}}(\mathbf{r},t), \qquad (43)$$

$$\mathbf{J}'(t) = \mathbf{J}(t) + \dot{\mathbf{P}}(t), \tag{44}$$

where $\mathbf{P}(t) = \frac{1}{\Omega} \int \mathbf{p}(\mathbf{r}, t) d\mathbf{r}$. We conclude that the macroscopic energy fluxes in two different energy gauges differ by the total time derivative of a bounded phase-space vector function.

We now show that the energy fluxes of the same system in two different energy gauges, e and e', differing by a bounded total time derivative, as in Eq. (44), result in the same heat conductivity, as given by the Green-Kubo formula, Eq. (29). More generally, the Onsager coefficients coupling two fluxes, \mathbf{J}_1 and \mathbf{J}_2 , do not depend on the gauge of either one of them. In fact, let $\mathbf{J}'_1 = \mathbf{J}_1 + \dot{\mathbf{P}}$; one has:

$$L'_{11} = \frac{\Omega}{2k_B} \int_{-\infty}^{\infty} \left\langle \left(\mathbf{J}_1(t) + \dot{\mathbf{P}}(t) \right) \cdot \left(\mathbf{J}_1(0) + \dot{\mathbf{P}}(0) \right) \right\rangle dt$$

$$= L_{11} + \frac{\Omega}{2k_B} \left[\left\langle \mathbf{P}(t) \cdot \dot{\mathbf{P}}(0) \right\rangle \Big|_{-\infty}^{\infty} + \left\langle \dot{\mathbf{P}}(t) \cdot \mathbf{J}_1(0) \right\rangle \Big|_{-\infty}^{\infty} \right].$$
(45)

The expectation of the time-lagged products in Eq. (45) is equal to the products of two expectations at large time lag. As the equilibrium expectation of a total time derivative vanishes, we conclude that $L'_{11} = L_{11}$. A slight generalization of this argument, also using microscopic reversibility as in Onsager (1931a,b), allows us to conclude that $L'_{12} = L_{12}$ and that, in general, $\kappa' = \kappa$.

2.1 Molecular fluids

In a one-component molecular fluid such as liquid water or, say, ethanol, there are in general P fluxes interacting with each other through Onsagers' Eq. (9), where P is the number of atomic species in a molecule. The requirement that

atoms are bound in molecules of fixed composition, however, sets a number of constraints that substantially simplify the treatment of heat transport, making the molecular case similar to the one-component one.

Let us consider a molecule of chemical formula $A_{N_A}B_{N_B}\cdots$, where A, B, \cdots indicate atomic species, and N_A, N_B, \cdots the corresponding atomic indices. For each atomic species we define the normalized number flux as:

$$\mathbf{J}_X = \frac{1}{N_X} \sum_{n \in X} \mathbf{V}_n.$$
(46)

If we indicate by M_X the atomic mass of species X, momentum conservation requires that $\sum_X M_X N_X \mathbf{J}_X = 0$ in the center-of-mass reference frame. The flux $\mathbf{J}_{XY} = \mathbf{J}_X - \mathbf{J}_Y$ is the total time derivative of a bounded vector, because its integral is the sum over all the molecules of the difference between the average atomic positions of either species within a same molecule, which is obviously bounded if molecules do not dissociate. As any atomic flux \mathbf{J}_X can be expressed as a linear combination of the total momentum and of several \mathbf{J}_{XY} fluxes, each of them is the total time derivative of a bounded vector. Therefore, the Onsager coefficient coupling any of these atomic fluxes with any other, or with the energy flux, vanishes. We conclude that energy is the only conserved quantity relevant for heat transport in a molecular fluid, and that the energy-flux autocorrelation function directly yields the thermal conductivity, as in Eq. (1).

3 Density-functional theory of adiabatic heat transport

Quantum simulation methods based on Density-Functional Theory (DFT) have long been thought to be incompatible with the GK theory of thermal transport because in first-principles calculations it is impossible to uniquely decompose the total energy into individual contributions from each atom (Stackhouse et al 2010). For this reason, ab initio simulations of heat transport have often been performed using non-equilibrium approaches.

Stackhouse et al (2010), for instance, computed the thermal conductivity of periclase MgO using a method devised by Mller-Plathe (1997). In this apporach a net heat flux, rather than a temperature gradient, is imposed to the simulated system and the thermal conductivity is evaluated as the ratio between the heat flux and the resulting temperature gradient.

In the so-called *approach to equilibrium* methodology of Lampin et al (2013) the system is first prepared in an out-of-equilibrium state characterized by an inhomogeneous temperature distribution and the thermal conductivity is evaluated from the time it takes for the system to relax to equilibrium. This technique has been combined with AIMD to simulate thermal transport

in a $GeTe_4$ glass by Bouzid et al (2017) and further generalized and applied to crystalline and nano-structured MgO by Puligheddu et al (2017).

Recently, there have been several attempts to combine the GK approach to heat transport with *ab initio* techniques based on electronic-structure theory, by adopting some *ad hoc* definitions for the energy flux. Kang and Wang (2017), for instance, derived an expression for the energy flux from a (rather arbitrary) quantum-mechanical definition of the atomic energies and used a modified MD integration algorithm to cope with the difficulties ensuing from the implementation of their expression in PBC. Carbogno et al (2017) gave a different expression for the energy flux, based on a normal-mode decomposition of the atomic coordinates and forces, which, while allowing to reduce the effects of thermal fluctuations, can only be applied to crystalline solids.

In spite of the undoubted ingenuity of these proposals, the problem still remains as of how it is possible that a rather arbitrary definition of the heat flux results in an allegedly well defined value for the thermal conductivity. The gauge-invariance principle introduced in Sec. 2 not only provides a solution to this conundrum, but it also gives a rigorous way of deriving an expression for the energy flux directly from DFT, without introducing any *ad hoc* ingredients.

In order to derive such an expression for the adiabatic energy flux, we start with the standard DFT expression of the total energy in terms of the Kohn-Sham (KS) eigenvalues ε_v , eigenfunctions $\phi_v(\mathbf{r})$, and density $n(\mathbf{r}) = \sum_v |\phi_v(\mathbf{r})|^2$ (Martin 2008):

$$E_{DFT} = \frac{1}{2} \sum_{n} M_{n} V_{n}^{2} + \frac{\mathbf{e}^{2}}{2} \sum_{n,m\neq n} \frac{Z_{n} Z_{m}}{|\mathbf{R}_{n} - \mathbf{R}_{m}|} + \sum_{v} \varepsilon_{v} - \frac{\mathbf{e}^{2}}{2} \int \frac{n(\mathbf{r})n(\mathbf{r}')}{|\mathbf{r} - \mathbf{r}'|} d\mathbf{r} d\mathbf{r}' + \int \left(\epsilon_{xc}[n](\mathbf{r}) - \mu_{xc}[n](\mathbf{r})\right) n(\mathbf{r}) d\mathbf{r}, \quad (47)$$

where **e** is the elementary charge, $\epsilon_{XC}[n](\mathbf{r})$ is a local exchange-correlation (XC) energy per particle defined by the relation $\int \epsilon_{XC}[n](\mathbf{r})n(\mathbf{r})d\mathbf{r} = E_{XC}[n]$, the latter being the total XC energy of the system, and $\mu_{XC}(\mathbf{r}) = \frac{\delta E_{XC}}{\delta n(\mathbf{r})}$ is the XC potential. The DFT total energy can be readily written as the integral of a DFT energy density (Chetty and Martin 1992):

$$E_{DFT} = \int e_{DFT}(\mathbf{r}) d\mathbf{r},$$

$$e_{DFT}(\mathbf{r}) = e_{el}(\mathbf{r}) + e_{z}(\mathbf{r}),$$
(48)

where:

$$e_{el}(\mathbf{r}) = \Re \mathbf{e} \sum_{v} \phi_{v}^{*}(\mathbf{r}) \left(H_{KS} \phi_{n}(\mathbf{r}) \right) - \frac{1}{2} n(\mathbf{r}) v_{H}(\mathbf{r}) + \left(\epsilon_{XC}(\mathbf{r}) - \mu_{XC}(\mathbf{r}) \right) n(\mathbf{r}), \quad (49)$$

$$e_{z}(\mathbf{r}) = \sum_{n} \delta(\mathbf{r} - \mathbf{R}_{n}) \left(\frac{1}{2}M_{n}V_{n}^{2} + w_{n}\right), \qquad (50)$$

$$w_n = \frac{\mathbf{e}^2}{2} \sum_{m \neq n} \frac{Z_n Z_m}{|\mathbf{R}_n - \mathbf{R}_m|},\tag{51}$$

 $H_{\rm KS}$ is the instantaneous self-consistent Kohn-Sham Hamiltonian, and $v_{\rm H} = \int d\mathbf{r'} \frac{e^2 n(\mathbf{r'})}{|\mathbf{r}-\mathbf{r'}|}$ is the Hartree potential. An explicit expression for the DFT energy flux is obtained by computing the first moment of the time derivative of the energy density, Eqs. (48-51), as indicated in Eq. (31), resulting in a number of terms, some of which are either infinite or ill-defined in PBC. Casting the result in a regular, boundary-insensitive, expression requires a careful breakup and refactoring of the various harmful terms, as explained by Marcolongo (2014) and in the online version of Marcolongo et al (2016). The final result reads:

$$\mathbf{J}_{DFT}^{E} = \mathbf{J}^{H} + \mathbf{J}^{Z} + \mathbf{J}^{0} + \mathbf{J}^{KS} + \mathbf{J}^{XC}, \qquad (52)$$

$$\mathbf{J}^{H} = \frac{1}{4\pi\Omega\mathbf{e}^{2}} \int \nabla v_{H}(\mathbf{r}) \dot{v}_{H}(\mathbf{r}) d\mathbf{r}, \qquad (53)$$

$$\mathbf{J}^{z} = \frac{1}{\Omega} \sum_{n} \left[\mathbf{V}_{n} \left(\frac{1}{2} M_{n} V_{n}^{2} + w_{n} \right) + \sum_{m \neq n} (\mathbf{R}_{n} - \mathbf{R}_{m}) \left(\mathbf{V}_{m} \cdot \frac{\partial w_{n}}{\partial \mathbf{R}_{m}} \right) \right],$$
(54)

$$\mathbf{J}^{0} = \frac{1}{\Omega} \sum_{n} \sum_{v} \left\langle \phi_{v} \left| \left(\mathbf{r} - \mathbf{R}_{n} \right) \left(\mathbf{V}_{n} \cdot \frac{\partial \hat{v}_{0}}{\partial \mathbf{R}_{n}} \right) \right| \phi_{v} \right\rangle, \tag{55}$$

$$\mathbf{J}^{KS} = \frac{1}{\Omega} \Re \mathfrak{e} \sum_{v} \langle \bar{\boldsymbol{\phi}}_{v} | H_{KS} + \varepsilon_{v} | \dot{\boldsymbol{\phi}}_{v} \rangle, \tag{56}$$

$$J_{\alpha}^{XC} = \begin{cases} 0 & \text{(LDA)} \\ -\frac{1}{\Omega} \int n(\mathbf{r}) \dot{n}(\mathbf{r}) \frac{\partial \epsilon^{GGA}(\mathbf{r})}{\partial (\partial_{\alpha} n)} d\mathbf{r} & \text{(GGA)}, \end{cases}$$
(57)

where \hat{v}_0 is the bare, possibly non-local, (pseudo-) potential acting on the electrons and

$$\bar{\boldsymbol{\phi}}_v = \hat{P}_c \, \mathbf{r} \, |\phi_v\rangle,\tag{58}$$

$$\dot{\phi}_v = \hat{P}_c \left| \dot{\phi}_v \right\rangle,\tag{59}$$

are the projections over the empty-state manifold of the action of the position operator over the v-th occupied orbital, Eq. (58), and of its adiabatic time

derivative, Eq. (59), \hat{P}_c being the projector operator. Both these functions are well defined in PBC and can be computed, explicitly or implicitly, using standard density-functional perturbation theory (Baroni et al 2001).

4 Data analysis

The MD evaluation of the GK integral, Eq. (1), usually proceeds in two steps. One first evaluates the integrand as a running average of the time-lagged current products, $\langle J^i(\tau)J^j(0)\rangle \sim \frac{1}{\mathcal{T}-\tau}\int_0^{\mathcal{T}-\tau}J^i(t+\tau)J^j(t)dt$, where \mathcal{T} is the length of the MD trajectory. The matrix defined in Eq. (19) is then estimated as a function of the upper limit of integration: $L^{ij}(\mathcal{T}) \propto$ $\frac{\Omega}{k_B} \int_0^{\mathcal{T}} \langle J^i(\tau) J^j(0) \rangle d\tau$. One then recovers, via Eq. (36), an estimate for the thermal conductivity depending on \mathcal{T} : $\kappa(\mathcal{T}) \propto \frac{1}{(L^{-1}(\mathcal{T}))^{11}}$. This function is usually very noisy: in fact, at times greater than the correlation time between J^i and J^j , the correlation function $\langle J^i(\tau) J^j(0) \rangle$ approaches zero, hence $L^{ij}(\mathcal{T})$ starts integrating noise and behaves like the distance traveled by a random walk, whose variance grows linearly with the upper integration limit. The evaluation of transport coefficients thus requires averaging over multiple trajectories (possibly multiple segments of a same long trajectory) and estimating the resulting uncertainty as a function of both the length of each trajectory and the upper limit of integration. This is a cumbersome task that often leads to a poor estimate of the statistical and systematic errors on the computed conductivity. All the more so when the signal is inherently oscillatory, due to the existence of high-frequency features in the power spectrum of the energy flux, possibly due to intramolecular oscillations that meddle with the noise. Some authors try to overcome these problems by either fitting the autocorrelation function or the GK integral with a double-exponential function (Schelling et al 2002; Zhang et al 2015), or by extrapolating the power spectrum of the energy flux to the zero-frequency limit (Volz and Chen 2000). Others have attempted an error analysis of the MD estimate of the GK integral, based on either euristic or rigurous arguments (Jones and Mandadapu 2012; Wang et al 2017; Oliveira and Greaney 2017), but they all require an estimate of an optimal value for the upper limit of integration, which determines a bias in the estimate, and which is in general difficult to obtain. Different classes of systems require a different approach to error analysis, but it is widely believed that all of them always require so long simulation times as to be unaffordable with accurate but expensive AIMD techniques (Carbogno et al 2017). In order to solve this problem, Ercole et al (2017) considered it in the light of the statistical theory of stationary time series.

4.1 Solids and one-component fluids

In practice, MD gives access to a discrete sample of the flux process (a *time series*), $J_n = J(n\epsilon)$, $0 \le n \le N - 1$, where ϵ is the sampling period of the flux and N the length of the time series, that we assume to be even. As was shown in Sec. 1.2.1, the Wiener-Khintchine theorem allows one to express the heat conductivity in terms of the power spectrum of the energy-flux (see Eqs. (21-24)), and more precisely as

$$\kappa = \frac{\Omega}{2k_B T^2} S(f=0), \tag{60}$$

where $f = \omega/2\pi$. Let us define the discrete Fourier transform of the flux time series as:

$$\tilde{J}_k = \sum_{n=0}^{N-1} e^{+2\pi i \frac{kn}{N}} J_n,$$
(61)

for $0 \leq k \leq N-1$.¹ The sample spectrum \hat{S}_k , aka periodogram, is defined as

$$\hat{S}_k = \frac{\epsilon}{N} \left| \tilde{J}_k \right|^2,\tag{62}$$

and, for large N, it is an unbiased estimator of the power spectrum of the process, as defined in Eq. (21), evaluated at $f_k = \frac{k}{N\epsilon}$: $\langle \hat{S}_k \rangle = S(f_k)$. The reality of the \hat{J} 's implies that $\tilde{J}_k = \tilde{J}^*_{N-k}$ and $\hat{S}_k = \hat{S}_{N-k}$, so that periodograms are usually reported for $0 \le k \le \frac{N}{2}$ and their Fourier transforms evaluated as discrete cosine transforms.

The space autocorrelations of conserved currents are usually short-ranged. Therefore, in the thermodynamic limit the corresponding fluxes can be seen as sums of (almost) independent identically distributed stochastic variables, so that, according to the central-limit theorem, their equilibrium distribution is Gaussian. A slight generalization of this argument allows us to conclude that any conserved-flux process is Gaussian as well. The flux time series is in fact a multivariate stochastic variable that, in the thermodynamic limit, results from the sum of (almost) independent variables, thus tending to a multivariate normal deviate. This implies that at equilibrium the real and imaginary parts of the \tilde{J}_k 's defined in Eqs. (61) are zero-mean normal deviates that, in the large-N limit, are uncorrelated among themselves and have variances proportional to the power spectrum evaluated at f_k . For k = 0 or $k = \frac{N}{2}$, \tilde{J}_k is real and $\sim \mathcal{N}\left(0, \frac{N}{2\epsilon}S(f_k)\right)$; for $k \notin \{0, \frac{N}{2}\}$, $\mathfrak{Re}\tilde{J}_k$ and $\mathfrak{Im}\tilde{J}_k$ are independent and both $\sim \mathcal{N}\left(0, \frac{N}{2\epsilon}S(f_k)\right)$, where $\mathcal{N}(\mu, \sigma^2)$ indicates a normal

¹ Here, the convention for the sign in the exponential of the time-to-frequency Fourier transform is opposite to what adopted in (Ercole et al 2017) and in most of the signal analysis literature, in order to comply with the convention for the space-time Fourier transforms usually adopted in the Physics literature and in Eqs. (4) and (5).

deviate with mean μ and variance σ^2 . We conclude that in the large-N limit the sample spectrum of the heat-flux time series reads:

$$\hat{S}_k = S\left(f_k\right)\xi_k,\tag{63}$$

where the ξ 's are independent random variables distributed as a χ_1^2 variate for k = 0 or $k = \frac{N}{2}$ and as one half a χ_2^2 variate, otherwise. Here and in the following χ_{ν}^2 indicates the chi-square distribution with ν degrees of freedom. For the sake of simplicity, we make as though all the ξ 's were identically distributed, $\xi_k \sim \frac{1}{2}\chi_2^2$ for all values of k, thus making an error of order $\mathcal{O}(1/N)$, which vanishes in the long-time limit that is being assumed throughout this section.

In many cases of practical interest, multiple time series are available to estimate the power spectrum of a same process, $\{{}^{p}J_{n}\}, p = 1, \dots \ell$. For instance, in equilibrium MD a same trajectory delivers one independent time series per Cartesian component of the heat flux, all of which are obviously equivalent in isotropic systems. In these cases it is expedient to define a mean sample spectrum by averaging over the ℓ different realizations,

$${}^{\ell}\hat{S}_{k} = \frac{\epsilon}{\ell N} \sum_{p=1}^{\ell} \left| {}^{p}\tilde{J}_{k} \right|^{2},$$

$$= S\left(f_{k}\right) {}^{\ell}\xi_{k},$$
(64)

where the ${}^{\ell}\xi$'s are $\chi^2_{2\ell}$ variates, divided by the number of degrees of freedom: ${}^{\ell}\xi_k \sim \frac{1}{2\ell}\chi^2_{2\ell}$ (for $k \notin \{0, \frac{N}{2}\}$).

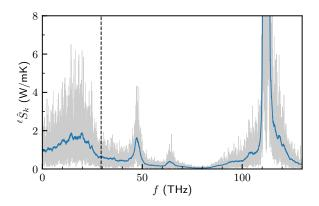


Fig. 3 – Periodogram of a classical flexible model of water obtained from a 100 ps MD trajectory. Grey: periodogram obtained directly from Eq. (64), with $\ell = 3$. Blue: periodogram filtered with a moving average window of width 1 THz, useful to reveal the main features of the spectrum (see text). The vertical dashed line delimits the low-frequency region used in the subsequent cepstral analysis.

Eqs. (63)) and (64) show that ${}^{\ell}\hat{S}_0$ is an unbiased estimator of the zerofrequency value of the power spectrum, $\langle {}^{\ell}\hat{S}_0 \rangle = S(0)$, and through Eq. (60), of the transport coefficients we are after. However, this estimator is not consistent, *i.e.* its variance does not vanish in the large-*N* limit. This is so because a longer time series increases the number of discrete frequencies at which the power spectrum is sampled, rather than its accuracy at any one of them.

Fig. 3 displays the periodogram of water at ambient conditions, obtained from a 100 ps classical MD trajectory, showing the extremely noisy behavior of the periodogram as an estimator of the spectrum. Averaging over the values of the periodogram within a frequency window of given width (Weisstein Moving Average) would consistently reduce the statistical noise, but the multiplicative nature of the latter in Eq. (63) makes it difficult to disentangle the noise from the signal and may introduce a bias. In order to cope with this problem, we had better transform the multiplicative noise into an additive one by defining the log-periodogram, ${}^{\ell}\hat{L}_{k}$ as:

where ${}^{\ell}\lambda_k = \log({}^{\ell}\xi_k) - {}^{\ell}\Lambda$ are zero-mean identically distributed independent stochastic variables, ${}^{\ell}\Lambda = \langle \log({}^{\ell}\xi) \rangle = \psi(\ell) - \log(\ell)$, and $\psi(z)$ and is the digamma function (Weisstein PolyGamma). The variance of the ${}^{\ell}\lambda$ variables is $\sigma_{\ell}^2 = \psi'(\ell)$, where $\psi'(z)$ is the tri-gamma function (Weisstein PolyGamma).

Whenever the number of (inverse) Fourier components of the logarithm of the power spectrum is much smaller than the length of the time series, applying a low-pass filter to Eq. (65) would result in a reduction of the power of the noise, without affecting the signal. In order to exploit this idea, we define the "*cepstrum*" of the time series as the inverse Fourier transform of its sample log-spectrum (Childers et al 1977):

$${}^{\ell}\hat{C}_n = \frac{1}{N} \sum_{k=0}^{N-1} {}^{\ell}\hat{L}_k \mathrm{e}^{-2\pi i \frac{kn}{N}}, .$$
(66)

A generalized central-limit theorem for Fourier transforms of stationary time series ensures that, in the large-N limit, these coefficients are a set of independent (almost) identically distributed zero-mean normal deviates (Anderson 1994; Peligrad and Wu 2010). It follows that:

$${}^{\ell}\hat{C}_{n} = \lambda_{\ell}\delta_{n0} + C_{n} + {}^{\ell}\mu_{n},$$

$$C_{n} = \frac{1}{N}\sum_{k=0}^{N-1} \log(S(f_{k})) e^{-2\pi i \frac{kn}{N}},$$
(67)

where ${}^{\ell}\mu_n$ are independent zero-mean *normal* deviates with variances $\langle {}^{\ell}\mu_n^2 \rangle = \frac{1}{N}\sigma_\ell$ for $n \notin \{0, \frac{N}{2}\}$ and $\langle {}^{\ell}\mu_n^2 \rangle = \frac{2}{N}\sigma_\ell^2$ otherwise. Fig. 4 displays the cepstral coefficients of the low-frequency region of the spectrum of water (marked in Fig. 3), showing that only the first few coefficients are substantially different from zero.

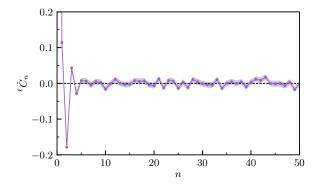


Fig. 4 – Cepstral coefficients of water computed analyzing the low-frequency region of the periodogram (see Fig. 3), defined in Eq. (66).

Let us indicate by P^* the smallest integer such that $C_n \approx 0$ for $P^* \leq n \leq N - P^*$. By limiting the Fourier transform of the sample cepstrum, Eq. (66), to P^* coefficients, we obtain an efficient estimator of the zero-frequency component of the log-spectrum as:

$${}^{\ell}\hat{L}_{0}^{*} = {}^{\ell}\hat{C}_{0} + 2\sum_{n=1}^{P^{*}-1} {}^{\ell}\hat{C}_{n}$$

$$= {}^{\ell}\Lambda + \log(S_{0}) + {}^{\ell}\mu_{0} + 2\sum_{n=1}^{P^{*}-1} {}^{\ell}\mu_{n}.$$
(68)

Inspection of Eq. (68) shows that ${}^{\ell}\hat{L}_0^*$ is a normal estimator whose expectation and variance are:

$$\langle {}^{\ell}\hat{L}_{0}^{*} \rangle = \log(S_{0}) + {}^{\ell}\Lambda, \tag{69}$$

$$\sigma_{\ell}^{*}(P^{*},N)^{2} = \sigma_{\ell}^{2} \frac{4P^{*}-2}{N}.$$
(70)

Using Eq. (60), we see that the logarithm of the conductivity can be estimated from the cepstral coefficients of the flux time series through Eqs. (68-70), and that the resulting estimator is always normal with a variance that depends on the specifc system *only* through the number of these coefficients, P^* . Notice

that the absolute error on the logarithm of the conductivity directly and nicely yields the relative error on the conductivity itself.

The efficacy of this approach obviously depends on our ability to estimate the number of coefficients necessary to keep the bias introduced by the truncation to a value smaller than the statistical error, while maintaining the magnitude of the latter at a prescribed acceptable level. Ercole et al (2017) proposed to estimate P^* using the Akaike's information criterion (Akaike (1974)), but other more advanced *model selection* approaches (Claeskens and Hjort 2008) may be more effective. This method consists in choosing P^* as the one that minimizes the function:

AIC(P) =
$$\frac{N}{\sigma_{\ell}^2} \sum_{n=P}^{\frac{N}{2}} \hat{C}_n^2 + 2P.$$
 (71)

In Fig. 5a we report the low-frequency region of the spectrum of water obtained by limiting the number of cepstral coefficients to P^* :

$${}^{\ell}\hat{S}_{k}^{*} = \exp\left[{}^{\ell}\hat{C}_{0} + 2\sum_{n=1}^{P^{*}-1}{}^{\ell}\hat{C}_{n}\mathrm{e}^{2\pi i\frac{kn}{N}} - {}^{\ell}\Lambda\right],\tag{72}$$

thus showing the filtering effect of this choice. Finally, Fig. 5b shows the value of thermal conductivity of water obtained through Eqs. (68-70).

4.2 Multi-component fluids

In Sec. 1.3.2 we have seen that in a fluid made of M atomic species there are in general M macroscopic fluxes interacting with each other through Onsager's phenomenological equations, Eq. (9), not counting the different Cartesian components that do not interact amongst themselves because of space isotropy. A MD simulation thus samples M stochastic processes, one for each interacting flux, that we suppose to be stationary. These processes can be thought of as different components of a same multivariate process (Bertossa et al 2018). As in Sec. 4.1, for the sake of generality we suppose to have ℓ independent samples of such a process, described by a multivariate time series of length N: $\{{}^{p}J_{n}^{i}\}; p = 1, ..., \ell; i = 1, ..., M; n = 0, ..., N - 1.$ Stationarity implies that $\langle J_n^i \rangle$ does not depend on n and that $\langle J_n^i J_m^j \rangle$ only depends on n-m. We will further assume that $\langle J_n^i \rangle = 0$ and that $\langle J_n^i J_0^j \rangle$ is an even function of n, which is the case when J^i and J^j have the same signature under time-reversal. By combining Eq. (36) with Eq. (24), we see that in order to evaluate the thermal conductivity in the multi-component case we need an efficient estimator for $(S_0^{-1})^{11}$, where $S_0^{kl} = S^{kl}(\omega = 0)$ is

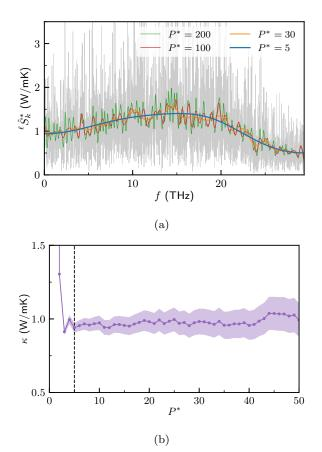


Fig. 5 – (a) Filtered low-frequency region of the power spectrum of water obtained by limiting the number of cepstral coefficients to various values of P^* , Eq. (72). $P^* = 7$ is the cutoff value suggested by the Akaike's information criterion, Eq. (71). Grey: the unfiltered periodogram obtained from Eq. (62). (b) Thermal conductivity of water estimated from Eqs. (68-70) as a function of the cutoff, P^* . The colored bands indicate one standard deviation as estimated from theory. The vertical dashed line indicates the value suggested by the Akaike's information criterion, Eq. (71).

the zero-frequency cross-spectrum of the relevant fluxes, ordered in such a way that the energy one is the first.

Similarly to the one-component case, we define a mean sample cross-spectrum (or *cross-periodogram*) as

$${}^{(\ell M)}\hat{S}_{k}^{ij} = \frac{1}{\ell} \sum_{p=1}^{\ell} \frac{\epsilon}{N} \left({}^{p}\tilde{J}_{k}^{i}\right)^{*}{}^{p}\tilde{J}_{k}^{j}.$$
(73)

By discretizing Eq. (23) we see that ${}^{(\ell M)}\hat{S}_k^{ij}$ is an unbiased estimator of the cross-spectrum, $\left< {}^{(\ell M)}\hat{S}_k^{ij} \right> = S^{ij} \left(\omega_k = \frac{2\pi k}{N\epsilon} \right)$. As it was the case for univariate processes, in the large-*N* limit the real and imaginary parts of \tilde{J}_k^i are normal deviates that are uncorrelated for $k \neq k'$. We conclude that the cross-periodogram is a random matrix distributed as a complex Wishart deviate (Goodman 1963b,a):

$$^{(\ell M)}\hat{S}_k \sim \mathcal{CW}_M\left(S(\omega_k),\ell\right).$$
 (74)

The notation $\mathcal{CW}_M(S,\ell)$ in Eq. (74) indicates the distribution of the $M \times M$ Hermitian matrix ${}^{(\ell M)}\hat{S}^{ij} = \frac{1}{\ell}\sum_{p=1}^{\ell}{}^{p}X^{i\,p}X^{j*}$, where $\{{}^{p}X^{i}\}$ $(p = 1, \dots \ell, i = 1, \dots M)$ are ℓ samples of an M-dimensional zero-mean normal variate whose covariance is $S^{ij} = \langle X^i X^{j*} \rangle$.

Similarly to the real case, a Bartlett decomposition (Kshirsagar 1959) holds for complex Wishart matrices (Nagar and Gupta 2011), reading:

$$^{(\ell M)}\hat{S} = \frac{1}{\ell}SRR^{\top}S^{\dagger},$$
(75)

where " \top " and " \dagger " indicate the transpose and the adjoint of a real and complex matrix, respectively; S is the Cholesky factor of the covariance matrix, $S = SS^{\dagger}$, and R is a real lower triangular random matrix of the form

$$R = \begin{pmatrix} c_1 & 0 & 0 & \cdots & 0\\ n_{21} & c_2 & 0 & \cdots & 0\\ n_{31} & n_{32} & c_3 & \cdots & 0\\ \vdots & \vdots & \vdots & \ddots & \vdots\\ n_{M1} & n_{M2} & n_{M3} & \cdots & c_M \end{pmatrix},$$
(76)

where $c_i^2 \sim \chi^2_{2(\ell-i+1)}$ and $n_{ij} \sim \mathcal{N}(0, 1)$. We stress that R is independent of the specific covariance matrix, and only depends upon ℓ and M. In particular it is independent of the ordering of the fluxes J^i . By expressing the MM matrix element of the inverse of ${}^{(\ell M)}\hat{S}$ in Eq. (75) as the ratio between the corresponding minor and the full determinant, and using some obvious properties of the determinants and of triangular matrices, we find that:

$$\frac{\ell}{\left({}^{(\ell M)}\hat{S}_{k}^{-1}\right)^{MM}} = \frac{1}{\left(S_{k}^{-1}\right)^{MM}}c_{M}^{2},\tag{77}$$

As the ordering of the fluxes is arbitrary, a similar relation holds for all the diagonal elements of the inverse of the cross-periodogram. We conclude that the generalization of Eq. (64) for the multi-component case is:

S. Baroni et al.

$${}^{\ell}\underline{\hat{S}}_{k} \equiv \frac{\ell}{2(\ell - M + 1)} \frac{1}{\left({}^{(\ell M)}\hat{S}_{k}^{-1}\right)^{11}} = \frac{1}{\left(S_{k}^{-1}\right)^{11}} \xi_{k},\tag{78}$$

where ξ_k are independent random (with respect to k) random variables, distributed as

$$\xi_k \sim \begin{cases} \frac{1}{\ell - M + 1} \chi_{\ell - M + 1}^2 & \text{for } k \in \{0, \frac{N}{2}\}, \\ \\ \frac{1}{2(\ell - M + 1)} \chi_{2(\ell - M + 1)}^2 & \text{otherwise.} \end{cases}$$
(79)

Starting from here we can apply the cepstral analysis as in the one-component case. The only difference is the number of degrees of freedom of the χ^2 distribution, that becomes $2(\ell - M + 1)$, and a different factor in front of the result.

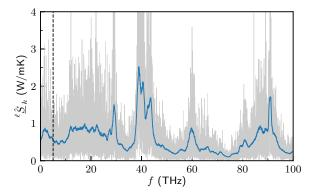
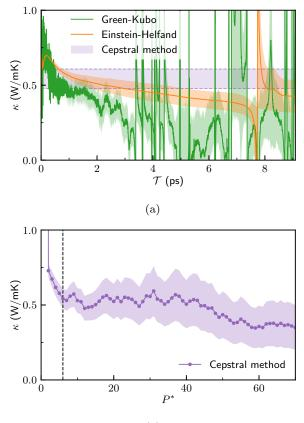


Fig. 6 – Multi-component power spectrum, as defined in Eq. (78), for a classical flexible model of a solution of water and ethanol 50 mol%, obtained from a 100 ps trajectory. Grey: ${}^{\ell}\underline{\hat{S}}_{k}$ obtained directly from Eq. (78), with $\ell = 3$ and M = 2. Blue: ${}^{\ell}\underline{\hat{S}}_{k}$ filtered with a moving average window of width 1 THz in order to reveal its main features. The vertical dashed line delimits the low-frequency region used in the subsequent cepstral analysis.

The method discussed so far shows a fundamental advantage with respect to a naïve implementation of direct time-integration approach. Fig. 7 shows the two-component conductivity κ , obtained via Eq. (38), in the case of a water-ethanol solution, as a function of the upper time-integration limit \mathcal{T} (Bertossa et al 2018). Both the Green-Kubo and the Einstein-Helfand definitions of the finite-time expression of Onsager's coefficients (see Eq. (20)) are displayed. Due to thermal fluctuations, the integral of the correlation function becomes a random walk soon as the latter vanishes, eventually assuming any value. Therefore, there will be a set of times (see Fig. 7) where

26



(b)

Fig. 7 – Convergence of the multi-component thermal conductivity estimator κ using the direct time-integration approach and the cepstral method, for a classical flexible model of a solution of water and ethanol 50 mol%, obtained from a 100 ps trajectory. (a) Direct time-integration approach in its Green-Kubo (green – obtained from the matrix $L_{ij}(\mathcal{T}) \propto \int_0^{\mathcal{T}} \langle J_i(t)J_j(0)\rangle dt$) and Einstein-Helfand (orange – obtained from the matrix $L'_{ij}(\mathcal{T}) \propto \int_0^{\mathcal{T}} (1 - \frac{t}{\mathcal{T}}) \langle J_i(t)J_j(0)\rangle dt$) formulations. The horizontal purple band indicates the value obtained by the cepstral method. (b) Estimate of κ with the cepstral method as a function of the number of cepstral coefficients, P^* , see Eqs. (68-70). The dashed vertical line indicates the value of P^* selected by the AIC, Eq. (71).

the term L^{MM} at the denominator in Eq. (38) is zero, leading to divergences in the evaluation of κ ; an issue not affecting the one-component case. Hence, in such a formulation of the multi-component case, the mean value of the thermal conductivity estimator *in the time domain* does not exist. On the contrary, the multi-component frequency-domain approach exposed in this section, and built on sound statistical basis, provides a well defined expression for the estimator of κ and its statistical error.

4.3 Data analysis work-flow

We summarize the steps leading to the estimation of thermal conductivity by the *cepstral analysis* method, in order to highlight the simplicity of its practical implementation.

- 1. From a MD simulation compute the heat flux time series J_n^1 and the independent mass fluxes J_n^i , i = 2, ..., M.
- 2. Compute the discrete Fourier transform of the fluxes, \tilde{J}_k^i , and the element $1/(\hat{S}^{-1})^{11}$. In practice, only a selected low-frequency region shall be used (see Ercole et al (2017) for a detailed discussion).²
- 3. Calculate log $\left| 1/(\hat{S}^{-1})^{11} \right|$.
- 4. Apply the inverse discrete Fourier transform to the result to obtain the cepstral coefficients \hat{C}_n .
- 5. Apply the Akaike Information Criterion, Eq. (71), to estimate the number of cepstral coefficients to retain, P^* .
- 6. Finally apply Eq. (68) to obtain \hat{L}_0^* , and evaluate the thermal conductivity as

$$\kappa = \frac{\Omega}{2k_B T^2} \exp\left[\hat{L}_0^* - \psi(\ell - M + 1) + \log(\ell - M + 1)\right], \quad (80)$$

and its statical error as

$$\frac{\Delta\kappa}{\kappa} = \sqrt{\psi'(\ell - M + 1)\frac{4P^* - 2}{N}}.$$
(81)

5 A few representative results

Calculations of thermal conductivity based on the Green-Kubo formalism combined with first-principles molecular dynamics are quite recent. The first benchmarks from Marcolongo et al (2016) have been performed on liquid Argon and heavy water at ambient conditions, showing two typical behaviors.

 $^{^2}$ To lighten the notation, we drop the left superscripts of the variables in this subsection.

5.1 A benchmark on a model mono-atomic fluid

As a first benchmark, liquid Argon is simulated via a local LDA functional neglecting dispersion forces. The resulting simpler fictitious system, named LDA-Argon, is a a weakly interacting fluid and its dynamics is expected to be easily reproduced by a simple two-body potential, which can be engineered by standard force-matching techniques. This observation leads to a nice testing of the ideas developed in Sec. 3: even if the choice of the energy density in LDA-Argon and in its fitted classical counterpart may be different, the resulting thermal conductivity should not be affected by this choice.

Simulations are performed in a cubic supercell of 108 atoms with an edge of 17.5 Å, corresponding to a density of 1.34 gcm^{-3} . Trajectories are sampled in the NVE ensemble for 100 ps and the classical model fitted with a pair potential of the form $V(r) = P_2(r)e^{-\alpha r}$, $P_2(r)$ being a second order polynomial. In Fig. 8 we show the resulting autocorrelation functions at a representative temperature of 400 K. The DFT autocorrelation function shows a more structured behavior with respect to the classical potential. Nevertheless, when considering the long time limit of the Green-Kubo integral, the thermal conductivities indeed coincide within statistical uncertainty, as predicted by theory.

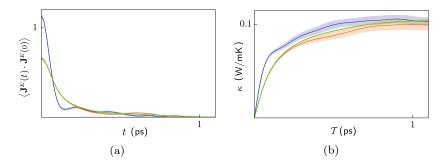


Fig. 8 – Benchmark of LDA-Argon, reproduced from Marcolongo et al (2016). (a) The heat-flux autocorrelation function. (b) The GK integral as a function of the upper limit of integration. Color coding common to the two panels. Blue: *ab initio* molecular dynamics (100 ps). Orange: classical molecular dynamics (100 ps). Green: classical molecular dynamics (1000 ps)

5.2 Heavy water at ambient conditions

Marcolongo et al (2016) compute the thermal conductivity of heavy water at ambient conditions. Simulations are performed exploiting the PBE exchange correlation energy functional (Perdew et al 1996), which is known to replicate qualitatively the self-diffusion coefficient of water at ambient conditions only at a simulation temperature of about 400 K (Sit and Marzari 2005): the latter condition is imposed accordingly. Sampling is performed for 90 ps in the NVE ensemble, in a cubic supercell with an edge of 12.4 Å, containing 64 heavy-water molecules and corresponding to the experimental density of 1.11 gcm⁻³.

Heavy water requires a different kind of analysis with respect to liquid Argon. The reason lies in a fundamental difference between polyatomic and monatomic fluids Marcolongo et al (2018). In ab initio methods, the total energy is often defined with respect to a reference level where all atoms are fully ionized, *i.e.* it is largely determined by formation energy contributions. Nevertheless, this amount of energy silently moves with the associated atom and does not contribute to thermal conductivity. The Green-Kubo formalism handles correctly formation energies. In fact, an atomic formation energy contributes a term $\sum_{A} e_A \sum_{n \in A} \delta(\mathbf{r} - \mathbf{R}_n)$ to the energy density, where we are summing over the atomic species A and the elements of each species, and a term $\sum_{A} e_{A} \sum_{n \in A} \mathbf{V}_{n}$ to the heat current. Such a term, due to conservation of momentum, vanishes in monoatomic systems like Argon, but gives rise to a non-diffusive signal of high amplitude in polyatomic systems like water. Even if non-diffusive contributions do not affect the result in the limit of infinite sampling, very long simulation times would be required to obtain converged results, thus making AIMD simulations unaffordable.

A decorrelation technique can nevertheless be applied in order to recover a correct value of the thermal conductivity in polyatomic systems as well. The technique steams from the previous observation that adding any non diffusive signal to a diffusive one does not change the value of the conductivity. This intuitive result can be formally proven using a general inequality, whose proof can be found in Marcolongo et al (2016). Let \mathbf{J}_1 and \mathbf{J}_2 be two macroscopic fluxes and $\mathbf{J}_{1,2} = \mathbf{J}_1 + \mathbf{J}_2$ be their sum. The corresponding conductivities $\kappa_1, \kappa_2, \text{ and } \kappa_{1,2}$ then satisfy $|\kappa_{1,2}-\kappa_1-\kappa_2| \leq 2\sqrt{\kappa_1\kappa_2}$. As an easy consequence, when $\kappa_2 = 0, \kappa_{1,2} = \kappa_1$. Let us suppose that a set of time series $\{\mathbf{Y}_u\}, u = 1, \ldots U$ is known, by physical interpretation or a mathematical argument, to exhibit a non diffusive behavior. By induction, for every choice of constants $\{\lambda_u\}$, the new "heat current" \mathbf{J}' :

$$\mathbf{J}' \equiv \mathbf{J} - \sum_{u} \lambda_u \mathbf{Y}_u,\tag{82}$$

would provide, with infinite sampling, the same thermal conductivity. The decorrelation procedure optimizes the coefficients $\{\lambda_u\}$ imposing that the new time series \mathbf{J}' is decorrelated with respect to the non-diffusive one, by solving the linear system:

$$\langle \mathbf{J}\mathbf{Y}_{u}\rangle - \sum_{w} \lambda_{w} \langle \mathbf{Y}_{w}\mathbf{Y}_{u}\rangle = 0, \quad u = 1, \dots U.$$
 (83)

This procedure is particularly useful when the signals \mathbf{Y}_u are slowly convergent and cannot be easily integrated to zero by any data-analysis protocol. Our analysis suggests the application of the decorrelation technique in combination with the set of non-diffusive number fluxes introduced in Sec. 2.1.

The decorrelation technique has been applied to heavy water considering two non-diffusive time series: $\mathbf{Y}_1 = \mathbf{V}_H + \mathbf{V}_O$, *i.e.* the sum of hydrogen and oxygen total velocities,³ and $\mathbf{Y}_2 = \mathbf{J}_{el}$, the adiabatic electronic current. The latter is defined:

$$\mathbf{J}_{el} = \frac{2}{\Omega} \Re \mathfrak{e} \sum_{v} \langle \bar{\boldsymbol{\phi}}_{v}^{c} | \dot{\boldsymbol{\phi}}_{v}^{c} \rangle, \tag{84}$$

as can be derived from the corresponding conservation equation for the densities: $\nabla \cdot \mathbf{j}^{el}(\mathbf{r},t) = -\dot{n}^{el}(\mathbf{r},t)$. In insulators the only way electrons can diffuse is when bounded to a diffusive ion or molecule. In this case the electronic current behaves like the particle fluxes. In the original article, the slope of the energy displacement $\mathcal{D}(\tau) = \int_0^{\tau} \mathbf{J}(t) dt$ (see Eq. (20)) is used to obtain the thermal conductivity, and a standard block analysis technique applied to estimate the statistical error. The main drawbacks of this method are the lack of an analytical error estimate and the dependence of the result on the window chosen for the linear fitting, leading to an unclear result, as exemplified in Fig. 9a. The same data can be analyzed with the novel cepstral technique presented in Sec. 4. We denote by \mathbf{J}'_1 and $\mathbf{J}'_{1,2}$ the currents decorrelated with respect to Y_1 alone, and with respect to both Y_1 and Y_2 , respectively. The power spectra of the two currents are plotted in Fig. 9b. Only the lowfrequency region of the spectra (up to $\sim 9.0 \,\mathrm{THz}$) was used for the cepstral analysis, containing about 800 frequencies (see Ercole et al (2017) for the technical details). The minimization of Eq. (71) suggests a cutoff $P_1^* = 17$ and $P_2^* = 15$, but a value 1.5 times larger has actually been used to reduce possible bias due to the fast variation of the spectrum at frequency close to zero. The resulting thermal conductivities are $\kappa_1 = (0.80 \pm 0.12) \,\mathrm{W/mK}$ for the \mathbf{J}'_1 flux, and $\kappa_{1,2} = (0.93 \pm 0.14) \,\mathrm{W/mK}$ for $\mathbf{J}'_{1,2}$, compatible with each other. By comparison, experiments measure a value $\approx 0.6 \,\mathrm{W/mK}$ (Matsunaga and Nagashima 1983; Ramires et al 1995). We stress the fact that for this system the decorrelation of the energy flux is crucial to obtain a physically reasonable value of thermal conductivity, which otherwise would result of 2-3 orders of magnitude larger than expected.

Acknowledgements This work was supported in part by the MAX EU Centre of Excellence, grant no 676598. SB, LE, and FG are grateful to Davide Donadio for insightful discussions all over the Summer of 2017 and beyond.

³ Note that the two time series \mathbf{V}_H and \mathbf{V}_O are trivially related, because of momentum conservation. Therefore \mathbf{V}_H , \mathbf{V}_O , or $\mathbf{V}_H + \mathbf{V}_O$ are all equivalent choices.

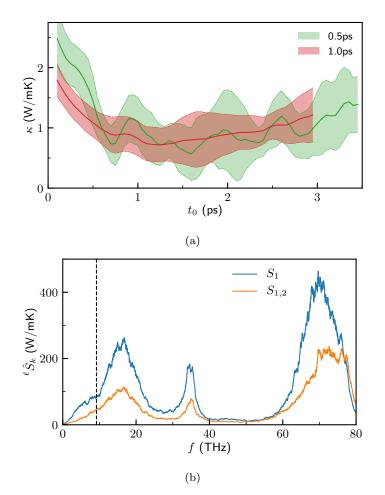


Fig. 9 – (a) Value of thermal conductivity of heavy water obtained from a linear fitting of the energy displacement of $\mathbf{J}_1', \ \mathcal{D}(\tau) = \int_0^\tau \mathbf{J}_1'(t) dt$. The two curves refer to different window widths used for the linear fit, of length 0.5 and 1.0 ps. The abscissa corresponds to the origin of the fitting window. (b) Periodogram of the \mathbf{J}_1' and $\mathbf{J}_{1,2}'$ currents, filtered with a moving average window in order to reveal the prominent features. The vertical dashed line delimits the low-frequency region used for cepstral analysis.

References

- Akaike H (1974) A new look at the statistical model identification. IEEE Trans Autom Control 19:716–723, DOI 10.1109/TAC.1974.1100705
- Anderson TW (1994) The Statistical Analysis of Time Series. Wiley-Interscience
- Baroni S, Giannozzi P, Testa A (1987) Green's-function approach to linear response in solids. Phys Rev Lett 58:1861–1864, DOI 10.1103/PhysRevLett.58.1861
- Baroni S, de Gironcoli S, Dal Corso A, Giannozzi P (2001) Phonons and related crystal properties from density-functional perturbation theory. Rev Mod Phys 73:515– 562, DOI 10.1103/RevModPhys.73.515
- Bertossa R, Ercole L, Baroni S (2018) Thermal conductivity of multi-component fluids: a time-series statistical approach, unpublished
- Bouzid A, Zaoui H, Palla PL, Ori G, Boero M, Massobrio C, Cleri F, Lampin E (2017) Thermal conductivity of glassy GeTe4 by first-principles molecular dynamics. Physical Chemistry Chemical Physics 19:9729–9732, DOI 10.1039/C7CP01063J
- Broido DA, Malorny M, Birner G, Mingo N, Stewart DA (2007) Intrinsic lattice thermal conductivity of semiconductors from first principles. Appl Phys Lett 91:231,922, DOI 10.1063/1.2822891
- Car R, Parrinello M (1985) Unified approach for molecular dynamics and densityfunctional theory. Phys Rev Lett 55:2471–2474, DOI 10.1103/PhysRevLett.55. 2471
- Carbogno C, Ramprasad R, Scheffler M (2017) Ab initio Green-Kubo approach for the thermal conductivity of solids. Phys Rev Lett 118:175,901, DOI 10.1103/ PhysRevLett.118.175901
- Casimir HBG (1945) On Onsager's principle of microscopic reversibility. Rev Mod Phys 17:343–350, DOI 10.1103/RevModPhys.17.343
- Chetty N, Martin R (1992) First-principles energy density and its applications to selected polar surfaces. Phys Rev B 45:6074–6088, DOI 10.1103/PhysRevB.45.6074
- Childers DG, Skinner DP, Kemerait RC (1977) The cepstrum: A guide to processing. Proceedings of the IEEE 65:1428–1443, DOI 10.1109/PROC.1977.10747
- Claeskens G, Hjort NL (2008) Model Selection and Model Averaging. Cambridge University Press
- Debernardi A, Baroni S, Molinari E (1995) Anharmonic phonon lifetimes in semiconductors from density-functional perturbation theory. Phys Rev Lett 75:1819–1822, DOI 10.1103/PhysRevLett.75.1819
- Ercole L, Marcolongo A, Umari P, Baroni S (2016) Gauge invariance of thermal transport coefficients. J Low Temp Phys 185:79–86, DOI 10.1007/s10909-016-1617-6
- Ercole L, Marcolongo A, Baroni S (2017) Accurate thermal conductivities from optimally short molecular dynamics simulations. Sci Rep 7:15,835, DOI 10.1038/ s41598-017-15843-2
- Foster D (1975) Hydrodynamic fluctuations, broken symmetry, and correlation functions. Benjamin
- Giannozzi P, De Gironcoli S, Pavone P, Baroni S (1991) Ab initio calculation of phonon dispersions in semiconductors. Phys Rev B 43:7231–7242, DOI 10.1103/ PhysRevB.43.7231
- Goodman N (1963a) The Distribution of the Determinant of a Complex Wishart Distributed Matrix. Ann Math Stat 34:178–180, DOI 10.1214/aoms/1177704251
- Goodman NR (1963b) Statistical Analysis Based on a Certain Multivariate Complex Gaussian Distribution (an Introduction). Ann Math Stat 34:152–177
- Green M (1954) Markoff random processes and the statistical mechanics of timedependent phenomena. ii. irreversible processes in fluids. J Chem Phys 22:398–413, DOI 10.1063/1.1740082

- Green MS (1952) Markoff random processes and the statistical mechanics of timedependent phenomena. J Chem Phys 20:1281–1295, DOI 10.1063/1.1700722
- Helfand E (1960) Transport coefficients from dissipation in a canonical ensemble. Phys Rev 119:1–9, DOI 10.1103/PhysRev.119.1
- Hohenberg P, Kohn W (1964) Inhomogeneous electron gas. Phys Rev 136:B864–B871, DOI 10.1103/PhysRev.136.B864
- Irving JH, Kirkwood JG (1950) The statistical mechanical theory of transport processes. IV. The equations of hydrodynamics. J Chem Phys 18:817, DOI 10.1063/1.1747782
- Jones RE, Mandadapu KK (2012) Adaptive Green-Kubo estimates of transport coefficients from molecular dynamics based on robust error analysis. J Chem Phys 136:154,102, DOI 10.1063/1.3700344
- Kadanoff LP, Martin PC (1963) Hydrodynamic equations and correlation functions. Ann Phys 24:419–469, DOI 10.1016/0003-4916(63)90078-2
- Kang J, Wang LW (2017) First-principles Green-Kubo method for thermal conductivity calculations. Phys Rev B 96:20,302, DOI 10.1103/PhysRevB.96.020302
- Khintchine A (1934) Korrelationstheorie der stationären stochastischen Prozesse. Math Ann 109:604–615, DOI 10.1007/BF01449156
- Kohn W, Sham LJ (1965) Self-consistent equations including exchange and correlation effects. Phys Rev 140:A1133–A1138, DOI 10.1103/PhysRev.140.A1133
- Kshirsagar AM (1959) Bartlett decomposition and wishart distribution. Ann Math Statist 30:239–241, DOI 10.1214/aoms/1177706379
- Kubo R (1957) Statistical-mechanical theory of irreversible processes. i. General theory and simple applications to magnetic and conduction problems. J Phys Soc Jpn 12:570–586, DOI 10.1143/JPSJ.12.570
- Kubo R, Yokota M, Nakajima S (1957) Statistical-mechanical theory of irreversible processes. ii. response to thermal disturbance. J Phys Soc Jpn 12:1203–1211, DOI 10.1143/JPSJ.12.1203
- Lampin E, Palla PL, Francioso PA, Cleri F (2013) Thermal conductivity from approach-to-equilibrium molecular dynamics. J Appl Phys 114:033,525, DOI 10.1063/1.4815945
- Marcolongo A (2014) Theory and ab initio simulation of atomic heat transport. PhD thesis, Scuola Internazionale Superiore di Studi Avanzati, Trieste, an optional note
- Marcolongo A, Umari P, Baroni S (2016) Microscopic theory and ab initio simulation of atomic heat transport. Nature Phys 12:80–84, DOI 10.1038/nphys3509
- Marcolongo A, Ercole L, Baroni S (2018) Formation and self-energy contributions in thermal conductivity simulations, unpublished
- Martin RM (2008) Electronic Structure: Basic Theory and Practical Methods. Cambridge University Press
- Marx D, Hutter J (2009) Ab Initio Molecular Dynamics: Basic Theory and Advanced Methods. Cambridge University Press
- Matsunaga N, Nagashima A (1983) Transport properties of liquid and gaseous D2O over a wide range of temperature and pressure. Journal of Physical and Chemical Reference Data 12:933–966, DOI 10.1063/1.555694
- Mller-Plathe F (1997) A simple nonequilibrium molecular dynamics method for calculating the thermal conductivity. The Journal of Chemical Physics 106:6082–6085, DOI 10.1063/1.473271
- Nagar DK, Gupta AK (2011) Expectations of functions of complex wishart matrix. Acta Applicandae Mathematicae 113:265–288, DOI 10.1007/s10440-010-9599-x
- Oliveira LdS, Greaney PA (2017) Method to manage integration error in the Green-Kubo method. Phys Rev E 95:023,308, DOI 10.1103/PhysRevE.95.023308
- Onsager L (1931a) Reciprocal relations in irreversible processes. i. Phys Rev 37:405–426, DOI 10.1103/PhysRev.37.405

- Onsager L (1931b) Reciprocal relations in irreversible processes. ii. Phys Rev 38:2265, DOI 10.1103/PhysRev.38.2265
- Peierls R (1929) Zur kinetischen theorie der wrmeleitung in kristallen. Ann Phys (Berlin) 395:1055–1101, DOI 10.1002/andp.19293950803
- Peligrad M, Wu WB (2010) Central limit theorem for Fourier transforms of stationary processes. Ann Prob 38:2009–2022, DOI 10.1214/10-AOP530
- Perdew JP, Burke K, Ernzerhof M (1996) Generalized gradient approximation made simple. Phys Rev Lett 77:3865–3868, DOI 10.1103/PhysRevLett.77.3865
- Puligheddu M, Gygi F, Galli G (2017) First-principles simulations of heat transport. Phys Rev Materials 1:060,802, DOI 10.1103/PhysRevMaterials.1.060802
- Ramires MLV, de Castro CAN, Nagasaka Y, Nagashima A, Assael MJ, Wakeham WA (1995) Standard reference data for the thermal conductivity of water. Journal of Physical and Chemical Reference Data 24:1377–1381, DOI 10.1063/1.555963
- Schelling PK, Phillpot SR, Keblinski P (2002) Comparison of atomic-level simulation methods for computing thermal conductivity. Phys Rev B 65:144,306, DOI 10. 1103/PhysRevB.65.144306
- Sindzingre P, Gillan MJ (1990) A computer simulation study of transport coefficients in alkali halides. Journal of Physics: Condensed Matter 2:7033
- Sit PHL, Marzari N (2005) Static and dynamical properties of heavy water at ambient conditions from first-principles molecular dynamics. The Journal of Chemical Physics 122:204,510, DOI 10.1063/1.1908913
- Stackhouse S, Stixrude L, Karki BB (2010) Thermal conductivity of periclase (MgO) from first principles. Phys Rev Lett 104:208,501, DOI 10.1103/PhysRevLett.104. 208501
- Turney JE, Landry ES, McGaughey AJH, Amon CH (2009) Predicting phonon properties and thermal conductivity from anharmonic lattice dynamics calculations and molecular dynamics simulations. Phys Rev B 79:064,301, DOI 10.1103/PhysRevB.79.064301
- Volz SG, Chen G (2000) Molecular-dynamics simulation of thermal conductivity of silicon crystals. Phys Rev B 61:2651–2656, DOI 10.1103/PhysRevB.61.2651
- Wang Z, Safarkhani S, Lin G, Ruan X (2017) Uncertainty quantification of thermal conductivities from equilibrium molecular dynamics simulations. International Journal of Heat and Mass Transfer 112:267 – 278, DOI 10.1016/j. ijheatmasstransfer.2017.04.077
- Weisstein EW (Moving Average) From MathWorld a Wolfram Web Resource
- Weisstein EW (PolyGamma) Polygamma functions. From MathWorld–A Wolfram Web Resource
- Wiener N (1930) Generalized harmonic analysis. Acta Math 55:117–258, DOI 10. 1007/BF02546511
- Zhang Y, Otani A, Maginn EJ (2015) Reliable viscosity calculation from equilibrium molecular dynamics simulations: A time decomposition method. J Chem Theory Comput 11:3537–3546, DOI 10.1021/acs.jctc.5b00351
- Zhou J, Liao B, Chen G (2016) First-principles calculations of thermal, electrical, and thermoelectric transport properties of semiconductors. Semicond Sci Technol 31:043,001, DOI 10.1088/0268-1242/31/4/043001