Nanyang Technological University

School of Communication and Information



ADOPTION OF THE E-GOVERNMENT IN THE REPUBLIC OF KAZAKHSTAN

Report on Critical Inquiry

Yerlan Amanbek, Ilyas Balgayev, Kanat Batyrkhanov, Margaret Tan

May 2009

ADOPTION OF E-GOVERNMENT IN THE REPUBLIC OF KAZAKHSTAN

Yerlan Amanbek, Ilyas Balgayev, Kanat Batyrkhanov, Margaret Tan Nanyang Technological University Singapore 637718 Email : {w070057; yerl0001; baty0001}@ntu.edu.sg

ABSTRACT

This paper identifies factors that influence Kazakhstan's e-Government portal usage. It determines challenges encountered by citizens while using the portal. Targeted respondents for the web-based questionnaire survey were the citizens of Kazakhstan. The technology acceptance model was used as a methodology to measure attitude towards portal usage. In addition, this paper discusses the barriers which were experienced by the respondents and can prevent the successful adoption of e-Government initiative. The results of the analysis demonstrate that awareness among citizens is high, i.e. the majority of people have visited it at least once and they perceive the portal to be useful, but only a limited percentage of citizens' use it on the regular basis. Further, paper can be used to help IT managers of the portal to improve management of informational content and maintain a more effective adoption among citizens.

Author Keywords

The Republic of Kazakhstan, Technology Acceptance Model (TAM), e-Government. egov

INTRODUCTION

The governments and public organizations over the world have taken advantages of the Internet and information and communication technologies (ICT). It can be seen from the fact that governments of industrialized and developing countries utilized and made investments into e-services and e-Government (Choudrie, Ghinea, & Weerakkody, 2004).

There are many definitions of the e-Government concept. According to the European Information Society "e-Government is the use of information and communication technology in public administrations combined with organizational change and new skills in order to improve public services, democratic processes and strengthen support to the public policies" ("European Information Society," 2009). Carter and Belanger (2005) explained e-Government as an information technology that enables and improves the efficiency with which government services are provided to citizens, employees, businesses and agencies. With the help of e-Government, state organizations get many benefits in terms of time and cost reduction as well as general growth of effectiveness of civil agencies while offering services to citizens.

Many industrialized countries, such as the USA, Singapore, Australia, and Netherlands have succeeded in development and implementation of the e-Government concept. Singapore developed a consistent and integrated way to computerize the government sector. In 1980 it realized the

significance of IT in establishing its economy (Tan, 1998), and today Singapore's e-Government program stands among the most developed in the world. Clear vision and strong leadership have become the main factors, which underlie the success of e-Government in Singapore. The government of Australia understood the importance of one-stop portal e-Government either. It devised an integrated approach to deliver e-services in what is widely known as a "single window" (Reffat, 2006). The Single Window approach is used, when all the required documents completed together, and supposed to be shared among different departments with high level of transparency, with difficulty for someone to hide unjust behavior (Apostolov, 2008).

While industrialized countries introduced the use of e-Government, developing countries also started to undertake e-Government initiatives adapting existing previously created models within their own context. Many countries are trying to introduce e-Government concepts with high enthusiasm, but they do not always consider prerequisites and concurrent management issues (Hakikur, 2007).

According to Heeks (2004), 35 percent of e-Government initiatives failed, 50 percent partially failed and only 15 percent were successful. However, several developing countries, such as Brazil, India and Chile have prospered in their implementation of e-Government initiatives (Ndou, 2004). These examples show that governments of developing nations can effectively use and appropriately employ the advantages of ICT. It is recognized that there is significant gap between advanced and developing countries in e-Government development but it is believed that developing countries can learn from industrialized countries (Song, 2006).

E-Government of the Republic of Kazakhstan

The Republic of Kazakhstan, which is a developing country, is also trying to build an informational society based on using ICT. According to the Nation Address of President of the Republic of Kazakhstan (*Toward a Competitive Kazakhstan, a Competitive Economy, and a Competitive Nation*, 2004), the Agency of Information and Communication has developed National Program for Developing e-Government in the Republic of Kazakhstan for Year 2005-2007. This is one of the serious steps in building the highly technologically developed government.

The main objective of introducing e-Government is to increase the quality and effectiveness of public administration and public services. E-Government aims to automate the state agencies' activities. This could allow citizens to use highly demanded e-services.

Currently Kazakhstan's government is struggling with challenges such as a bureaucratic pattern in governance, complication of redundancies in public sectors, shortage in coordination and proper information dissemination among governmental sectors. Most of these problems are planned to be eliminated with the help of effective use of ICT through establishing one centralized database where all relevant information regarding a particular citizen will be electronically accessible to authorized parties whenever it is needed.

The creation of e-Government in Kazakhstan is a long-term process, which is planned to be implemented through three sequential stages:

The initial, informative (from 2005 to 2006) stage included single assess point to all information resources of the state bodies. During this stage, initiators conducted orientation towards citizens, provided information regarding organizations' needs, proceeding from the life and business events. Within the framework of the stage, information about services of all state bodies had been placed in the portal to the end of 2006. Generally, it provided citizens with government related information.

The second, interactive (from 2007) stage has been implementing mechanisms of identification and authorization of the users, citizens reception services, and mobile version of the portal. After completion of this stage, citizens will be able to send applications and inquiries in order to get specific information or complete wide range of procedures through the Internet.

The third, transactional (from 2008) stage, fulfils mechanisms of citizens' access to payment of public services, through the portal. It will make possible financial transactions by means of the integration of payment gateway and banking system. After completion of this stage, people will be able to make payments for the public services through the Internet.

In order to make the realization of e-Government to be feasible, only developing and introducing of web-based applications is insufficient. There is also need in so called "informational society", i.e. people who possess sufficient computer literacy and inexpensive affordable access to ICT, who are able to interact with the government through the Internet regardless of their geographical location. In order to do this, the Agency of Information and Communication has developed a program on "Reducing informational inequality program for years 2007-2009". This program, which totally costs around US\$1 million, aims to increase the number of active Internet users by 20 percent of Kazakhstan's population by the end of 2009. The main objectives of the program are to reduce the cost of Internet connections, provide social computers at an affordable prices, form interest in ICT among Kazakhstani citizens (AIC, 2006). The Agency distributed numerous booklets among population, organized "round tables" about e-Government, offered free training for citizens.

Nevertheless, awareness among citizens of this initiative is low. As it was stated in the article ("Colossal amount of money was spent on e-government realization," 2008), most of money was spent on technical aspects of the project and the Agency's efforts were not enough first hand. There are many reasons of unpopularity of the e-Government portal. One of the issues may be a level of trust of the population with respect to government electronic resource. It is striking that people tried to search for Kazakhstan e-Government portal and could not even register there. Even some city dwellers are not fully aware of what is going on in the portal. However, according to initiators of the project, even small villages are planned to be provided with special terminals with access to e-Government.

Problem statement

According UN every country has the e-Government readiness index ("Government readiness," 2008). The e-Government readiness index is a composite index comprising the web measure index, the telecommunication infrastructure index and the human capital index. In 2005, the survey showed that Kazakhstan was ranked in the 65th place with e-Government readiness index 0.4813, but in 2008, its rank dropped down to 81 and e-Government readiness index became 0.4743.

However, the government has allocated a colossal amount of money (about US\$120 million) for the implementation of e-Government program (*National Program for Developing e-Government in the Republic of Kazakhstan for Year 2008-2010*, 2007), and US\$100 million have already spent in 2008 ("Colossal amount of money was spent on e-government realization," 2008). A lot of money was spent, despite of this fact a little progress has been made in implementation of e-Government.

Scope

Since Kazakhstan e-Government portal is considered as a main gateway to all state departments, units and their electronic services we will focus on and investigate challenges in its usage. E-Government is completed partially and exists only in the first informative stage; therefore, we focused only on informative functionalities and features of the portal.

Objective

This paper investigates readiness and citizens' motivation to the portal. The main goal is to identify challenges and influencing factors encountered by citizens in using e-Government through the Internet technology.

LITERATURE REVIEW

To understand the factors encountered by citizens, we chose the Technology Acceptance Model (TAM), which is used as a model to measure attitude toward technology adoption in multiple domains. Subsequent researches confirmed usefulness of TAM and its various extensions and revisions as a tool for investigating and predicting user information technology acceptance (Al-khateeb, 2007; Lin & Sheng, 2002; Liu, Chen, & Zhou, 2006; M. G. Morris & Dillon, 1997; van der Heijden, 2003).

AlAwadhi and Morris (2008) showed that the factors, which determine the adoption of e-Government services, identified in particular developed countries, could be transferable in the context of developing countries.

Original TAM, developed by Davis, describes a person's acceptance of a technology by his (or her) voluntary intentions toward using the technology (Davis, Bagozzi, & Warshaw, 1989). TAM predicts user acceptance based on the influence of two factors: perceived usefulness (PU) and perceived ease of use (PEOU). Figure 1 shows the original TAM, which states that user's perception of usefulness

and ease of use determines attitude toward using (AT) the system, and further behavioral intention to use (BI) is determined by this attitude. According to the TAM, behavioral intention determines actual system use (AU). TAM proposes a direct relationship between perceived usefulness and behavioral intention to use.

TAM offers a relatively simple and cost-effective way to predict whether a system is actually used (Money & Turner, 2004).

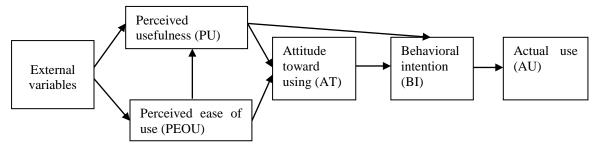


Figure 1. Original TAM.

Perceived usefulness is defined as the "subjective probability that using a specific application system will increase his or her job performance within an organizational context". Perceived ease of use stands for "the degree to which the user expects the target system to be free of efforts" (Davis et al., 1989). Attitude toward using is described as a personal feeling about performing the target behavior (Fishbein & Ajzen, 1975). Attitudes towards using is an object that influences intentions which, in turn, influence behavior with respect to the object (Ajzen & Fishbein, 1980). Behavioral intention could be explained as strengths on one's intentions to use the technology in the future.

For the context of technological acceptance, it is essential to measure attitude towards using and perceptions regarding the use of technology rather than attitude and perceptions directed towards the technology itself, because people could have a positive view about a technology without positive feeling towards its use (Yousafzai, Foxall, & Pallister, 2007).

Davis et al., (1989) proposed to revise the original TAM, which they claim as a more powerful model in prediction and explanation of user behavior. It based only on such constructs as PU, PEOU and BI. AT construct was removed, because of the partial mediation of the impact of perceptions on intention by attitude. Later research on the TAM tried to indicate that attitude may play a central mediating role for determining mandatory usage, but its direct relationship to behavioral intention was not supported (Adams, Nelson, & Todd, 1992; Jackson, Chow, & Robert, 1997). Performance is a key, intention forms on performance considerations rather than person's feelings, with respect to performing behavior (Taylor & Todd, 1995).

The revised TAM, shown in the Figure 2, has a strong relationship between perceptions and intention. It has been shown that attitude may exist to correlate itself with usage behavior (Yousafzai et al., 2007). Freedom of choice has a significant impact on person's acceptance of the innovation (ArdBarton, 1988). For example, if some employees do not want to accept an innovation, they may even sabotage implementation. Brown, Massey, Montoya-weiss, and Burkman (2002) explained this reaction as a personal attitude, which drives employees in their form of hostility towards the technology.

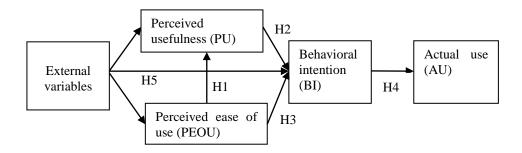


Figure 2. Revised TAM.

Hypotheses

According to Davis, perceived ease of use has a direct influence on perceived usefulness. Morris and Dillon (1997) mentioned that between two systems with similar features and functionalities, a user should find the one that is easier to use to be more useful. Davis states that if a user works more productively because of enhancement of ease of use, then he or she should work more productively overall.

H1: Perceived ease of use has a positive influence on perceived usefulness

TAM states that both PU and PEOU constructs have a significant impact on user's acceptance. Since the beginning, many studies have described PU to be more important than PEOU and that PEOU has no direct relationship to AU (Venkatesh, 1999). Davis found that in the early stages, PEOU has a stronger impact on intentions, but with time and experience, it was found that the effect is indirect, operating through PU (Davis et al., 1989). However, it would be fair to say that no amount of PEOU would compensate for low usefulness (Keil, Beranek, & Konsynski, 1995). The role of PEOU in TAM, has an equal or even stronger effect than role of PU on technology adoption (Igbaria, Zinatelli, Cragg, & Cavaye, 1997). For example, people intend to use the technology if they perceive it usefulness, but if the technology would not be easy to use, it could lead to avoidance of usage.

H2: Perceived usefulness has a positive influence on behavioral intentions to use

H3: Perceived ease of use has a positive influence on behavioral intentions to use

There is a direct and positive effect between behavioral intention to use the portal and actual use of the portal. Research on TAM has consistently demonstrated a strong empirical support for this relationship: intentions can accurately explain and predict actual behavior.

H4: A behavioral intention to use has a positive influence on actual use

Many studies have tested the effects of external variables on PEOU and PU (Hong, Thong, Wong, & Tam, 2002; Igbaria et al., 1997). Compeau, Higgins, and Huff (1999) and Morris and Venkatesh (2000) discussed independency of PEOU and PU from the effects of external variables. However, Agarwal and Prasad (1999) found that PEOU and PU totally mediated the impact of external variables on user' attitude and intention to use it. Theory of Reasoned Action (TRA) Fishbein and Ajzen (1975) states that external variables influence attitude only through user perceptions about the technology.

In our study, we used an academic level and occupation as the external variables that have an influence on behavioral intention to the use of the e-Government portal.

H5: External factors (academic level and occupation) have a significant impact on behavioral intentions to use

METHODOLOGY

We conducted quantitative research through the web-based survey to get the perception towards the portal.

Pitkow and Recker (1995) noted the advantages of web based surveys such as structured responses, possibility to point-and-click responses, transfer of electronic medium for data and its comparison, visual representation of the questions, flexible time constraints and constructing questions in advance manner to reduce the number and complexity of questions presented to users.

We used *"SurveyMonkey.com"* web site to create and publish the questionnaire. This web site offers transformation of URLs into direct links to the web site, as it was suggested by van Selm and Jankowski (2006), would lead to minimization of additional actions on behalf of the respondents.

Questionnaire design

The questionnaire consists of three sections and has 23 questions. The first section captures questions concerning the external factors that are associated with e-Government portal usage. The second section examines factors on perception of the e-Government portal through the prism of TAM. These factors consist of perceived ease of use, perceived usefulness, behavioral intention and actual use. The third section set out to capture general profile of respondents. Please see Appendix A for detailed information.

A seven point Likert scale was used, ranging from "1" - strongly agree to "7" - strongly disagree.

The survey lasted for 1 week from 12 to 19 March 2009. The questionnaire originally constructed in English, it was necessary to translate it into Kazakh and Russian, the local spoken languages. The questionnaire was designed to be short, unambiguous and easy for the respondents to complete. Constructs and statements relevant to the study were adopted from the a variety of sources mainly, past researches (Morris & Dillon, 1997; van der Heijden, 2003) and research papers with similar

interests (Al-khateeb, 2007; Choudrie & Dwivedi, 2005; Lee & Lei, 2007; Lin & Sheng, 2002; Soury, Ziaee, & Shenassa, 2008) and modified to suit the research context.

Sample

The target respondents for the survey were Kazakhstan citizens. Invitations for participation in the survey were distributed among our ex-colleagues, friends, and friends of friends, family members.

Data analysis

The statistical package for the social services (SPSS) was used to analyze data and to determine an existence of relationships. We used the statistical techniques known as correlation and regression. The correlation coefficient measures strength and direction of the relationship. The closer the value of the correlation coefficient is to +1 or -1, the stronger the linear relationship is between two variables (Bluman, 2006).

Since the number of items for PU, PEOU and BI constructs was more than one, shown in the Table 1 and the Appendix B, Table B1, the principle components factor analysis was performed. Details are in the Appendix C, Tables C2, C3 and C4. Principle components factor analysis is a method for reexpressing multivariate data. It allows reorienting the data so that the first few dimensions account for as much of available information as possible. If there is substantial redundancy present in the data set, then it may be possible to account for most of the information in the original data set with a relatively small number of dimensions (Tabachnick & Fidell, 2000). In addition, we used a Kaiser's Varimax rotation, to achieve simple structure by focusing on the columns of the factor loadings matrix.

Construct	Number of items	Question number
PU	23	Q9, 11 and 12
PEOU	24	Q10, 13 and 14
BI	6	Q15-16
AU	1	Q8

Table 1. Number of questions allocated for TAM constructs.

Since the nature of key variables in hypotheses was different, two approaches – Linear regression and Independent Sample T-test were conducted to test existence of correlation. Details of variables for hypotheses are presented in the Table C1 of the Appendix C.

As the first approach, hypothesized relationships were tested by using regression analysis to maintain consistency with earlier studies. For our research, a stepwise multiple regression analysis technique is recommended to examine the influence of each predictor variables to the regression model (Hair, Anderson, Tatham, & Black, 1995). As one of the multiple regression types, linear regression was applied to facilitate the analysis. Particularly, linear regression analysis is a tool with several important applications. It is a way of testing hypotheses concerning the relationship between

numerical variables and estimating the specific nature of such relationships (Carver & Nash, 2006). Linear regression investigates the relationship of predictor variables (independent variable) to outcome variables (dependent variable). The main difference between independent variable and dependent variable is that independent variable can be controlled or manipulated (Bluman, 2006).

Another approach was the T-test, which identifies the significance of difference between two means. One of the most commonly used T-tests is the Independent Samples T-test. We can use this test when we need to compare the mean of two independent samples on a given variable. Urdan (2005) suggested conducting the Independent Samples T-test, when one variable is categorical and another, dependent one is numeric.

FINDINGS

Respondents' overview

We sent out 300 emails and the response rate was 73 percent. 60 percent of respondents were males and 40 percent were females. Two age groups were represented by almost all respondents, the majority of respondents were from the first age category, 16 - 25 (71 percent), and second category was people of 26 - 35 years old (16 percent). This could be mostly explained by the method of the survey distribution which was non-random. In terms of education, 53 percent of respondents held a bachelor degree and whereas a master's degree was held by 50 percent of respondents. The number of PhDs who participated in the survey was low (2 percent). Results of demographic profile are presented in the Table 2.

(Category				
Gender	Candon Male				
Genuer	Female	40.4			
	16-25	71.3			
A go	26-35	16.4			
Age	36-55	7.6			
	56 and above	4.7			
	High school	15.2			
Academic	University bachelor	52.6			
level	University master	29.8			
	University PhD	2.3			

Table 2. Demographic profile.

People from a finance (19 percent) and IT (15 percent) background were involved actively but the percentage of students was the highest (32 percent). A salary range of 75001–150000 tenge (US\$501–1000) had led the list with 31 percent; the second place was given for salary range of 150001–300000 tenge (US\$1001–2000) with portion of 23 percent. Almost two third of respondents claimed Almaty (50 percent) and Astana (22 percent) as cities where they stay.

The result showed that the majority of respondents (51 percent) used the Internet more than ten hours per week and 22 percent used it from one to four hours accordingly. 52 percent of respondents accessed the internet from home, and 38 percent did from work. However, we had cases where both access points were stated (6 percent). Broadband connection type was the common answer (65 percent), while a dial-up connection was the second common answer with 30 percents. Most usual price for the internet connection was in range 0–4500 tenge (US\$0–30) for 74 percent.

Respondent's awareness of e-government portal

It was found that 81 percent of participants were aware of the e-Government portal. From this set of people 69 percent visited the portal at least once. From those who answered for question "How many times do you visit the e-Government portal per week?", only 20 percent indicated that they used the portal on a regular basis, one or more times per week (Table 3 and Table 4). The top three informational sources that promoted the portal were web sites, TV and information from friends and family members. Figure 3 presents sources of how people knew about the portal.

Question	Yes	No
Have you ever heard about e-government portal ?	80.82%	19.18%
Have you ever visited the Kazakhstan's e-Government portal?	68.97%	31.03%

Table 3.	Awareness	of the	portal
----------	-----------	--------	--------

Question	more than 1 times per week	less than 1 times per week
How many times do you visit the e-Government portal per week?	20%	80%

Table 4. Actual use.

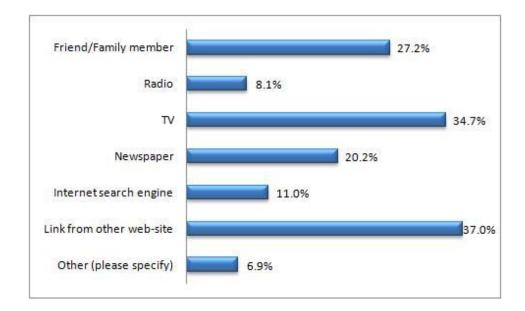


Figure 3. Summary of the answers for question: "How did you know about Kazakhstan e-Government portal?"

Since our respondents were young people who used Internet frequently, the web-sites became the most popular source (37 percent). In addition, the government pays attention to common mass media channels such as TV, radio and newspaper which were ranked highly (35 percent for TV). Viral marketing effect took place in promotion of e-Government portal when a person disseminate information among friends, friend's friends and family members (27 percent).

Actual users

An actual user group is respondents who used the e-Government portal regularly (more than 1 time per week) comprising 20 percent. They are indicated in table 4.

There was no significant difference between genders. Males held 53 percent and females comprised 47 percent. Both males and females were almost equally involved in the portal use. Most frequent people who used the portal were in range of 16-25 years old (47 percent), followed by age group of 26-35 with 29 percents. A number of respondents that used portal reduced with age increasing. In the context of Kazakhstan, elder people do not use the Internet and even computers as frequently as youth do. Citizens with a master degree comprised 42 percent and those who have_bachelor degree set up 35 percent of the respondents. None of the PhDs used e-Government portal on a regular basis. The majority of actual users are academic degrees. It can be explained that content is interesting and useful for educated people but not much dedicated for others. People with bachelor and master degrees more widely use the internet and there is a higher level of awareness of e-Government among these groups of people. Historically Kazakhstani education system was derived from the USSR system, where scholars at the age of around 40-50 usually earned PhD degree. Assuming that majority of Kazakhstani PhD degree holders are elder than the age of 50, they may not be using the Internet

expertly and prefer traditional methods of searching for information and interacting with government. Table 5 presents demographical profile of actual users.

C	Category			
Gender	Male			
Gender	Female	47		
	16-25	47		
Age	26-35	29		
	36-55	23		
	High school	23		
Academic level	University bachelor	35		
	University master	41		

Table 5. Demographic profile of actual users.

The majority of respondents who used the portal on a regular basis had broadband connection (65 percent). Prices for the access have become relatively lower comparing to the year 2007, when_an unlimited dial-up plan was US\$111 and 1.5 Mbps connection was US\$3.355 (Anderson, 2007). It is clear that the availability of the internet became more affordable. Because, today Kazakhtelecom state owned telco offers broadband connection at the monthly price 1930 tenge (US\$ 12.8).

The top three categories of occupation were government workers (35 percent), students (29 percent) and IT specialists (18 percent). None of the surveyed unemployed and sales people used the e-Governmental portal. Government workers might use the portal because it was directly related to their work. While using the portal, IT workers might find it useful and generally could be interested in e-Government initiative. Students were the major group of respondents of the survey and they could be interested in the education sector.

It was found that citizens of Astana used the e-Government portal more often than citizens of Almaty and other regions did. Astana is the capital city of the Republic of Kazakhstan and many Astana's citizens work in the government sector. Naturally, citizens of Astana are much closer to the government and more involved in governmental programs and initiatives.

Actual users were people mostly with income level of 75001-150000 tenge (US\$501–1000) with 47 percent followed by the second group with income level of 15001-75000 tenge (US\$100–500) comprising 35 percent. Together these two groups contained 82 percent and dominated over other groups. These groups determine the middle class of Kazakhstan citizens.

Barriers in not using e-Government portal

For those respondents, who had not used the portal (31%), we asked them for reasons why they were not using the portal. Please refer to Figure 4.

The majority of respondents (72 percent) stated that they did not think that they need to use the e-Government portal. The initiative might be new for the population and citizens have not got accustomed well to this concept. It could be explained from the point that it is much easier for people to get information through phone calls, mail request or face-to-face communication. Therefore, the government should encourage people to use it, through well-managed and well-promoted plans for breaking the line of resistance.

Another important aspect was absence of useful information (about 17 percent). It means that provided information was too generic and might not satisfy user needs. The portal provides external web links for details of particular matter, but they also could be insufficient, because participants said that they were not useful enough.

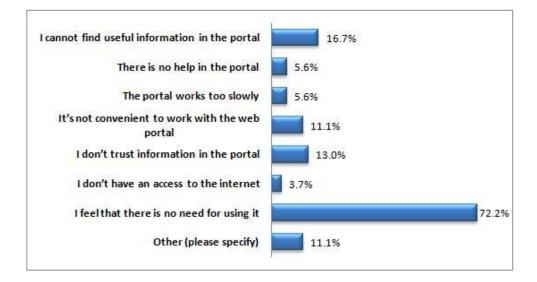


Figure 4. Barriers for not using e-Government portal.

It was interesting to note that 13 percent did not trust the information in the portal. It could be particularly explained by the fact that citizens are required to provide personal information (ID) in order to register as legal user. Recently, number of websites of different governmental departments was attacked by hackers. Therefore people might feel that their identity could be stolen and used in criminal actions. ("Kazakhstan: Five political parties report about the information terrorists to the public prosecution office," 2009)

Content of e-Government portal

We also investigated the most useful information sectors and information about services, their relevance and potential. Table 6 and 7 present a list of the top three informational sectors and information about services respectively. Full ranking tables are available in the Appendix E, in Tables E1, E2, E3 and E4.

Sectors	PU				
Sectors	Mean	Std. Deviation			
Education	2.6	1.321			
Employment	2.68	1.371			
Health	2.73	1.394			

In terms of sectors, education, health and employment were seen to be the three top most useful information sectors. The majority of respondents were students who felt that education and

Table 6. Ranking of information sectors.

Commission	PU				
Services	Mean	Std. Deviation			
Airports	2.98	1.537			
Municipal reference services	2.98	1.705			
Railroad stations	3.03	1.553			

Table 7. Ranking for information aboutservices.

employment information sectors are important for them. However, health is the common aspect for any group of people.

The top three results based on usefulness for information about services were airports, municipal reference services and railroad stations. All these information about services implied transportation aspect which was interesting for citizens due to Kazakhstan large territory.

In addition, participants felt that portal was not convenient to work with. Many of functionalities were still under implementation, the content and structure of the portal could be changed over short period. It may confuse people and distract from further usage.

In fact, mostly respondents had a positive perception regarding the usefulness of the e-Government portal (PU mean value was 3.07 out of 7). However, the majority felt that the information did not fully satisfy their needs. Generally, respondents claimed that the portal was easy to use and they did not feel that they needed help while using it (PEOU mean value was 3.47 out of 7).

It was interesting to note that an overall intention of participants concerning e-Government portal usage was positive (BI mean value was 3.19 out of 7). Particularly participants indicated that they would use the portal to reduce time spent and get latest information and news. We face a contradiction in situation where majority intends to use e-Government portal, but in reality, they do not use it.

Hypotheses

Hypothesis 1 examined the link between perceived usefulness and perceived ease of use of e-Government portal. The respondents' value of usability was directly related to the value of usefulness of the portal. This hypothesis was accepted (p<0.01).

Even though the web portal provides useful information, if users would not be able to obtain it because of poor ease of use, eventually it might fail to satisfy their needs and users will not visit portal

again. This empirical finding indicates that ease of use is the significant determinant for the portal usefulness.

Hypothesis 2 examined the link between perceived usefulness and behavioral intention; generally, participants intend to use e-Government portal in case if it satisfies their needs. Results of analysis demonstrated that participants had a positive perception on usefulness and their intention to use the portal was positive as well. This hypothesis was accepted (p<0.01).

Hypothesis 3 examined whether there is a positive influence on behavioral intention if user perceive portal to be easy to use. Hypothesis was rejected (p=0.08, is greater than the acceptable level of 0.05). Although an overall intention was optimistic (mean value was 3.19 out of 7), perceived ease of use towards behavioral intention was not significantly correlated. Although, the e-Governmental portal is easy to use from users' point of view, it does not provide enough useful information. It appeared that troubles in finding needed information would lead to a resistance in the intention to use.

Hypothesis 4 examined the link between people's behavioral intention and actual use. The hypothesis was rejected (p < 0.139). People have a positive intention to use e-Government portal, but actual use is still remains low.

Hypothesis 5 examined whether there is an existence of significant correlation between behavior intention and external factors (occupation and academic level). BI variable was dependent on PU, PEOU, occupation, academic level variables. As a result, the Academic level variable and PEOU variable were excluded. The hypothesis was rejected. However, significant (5%) correlation between behavior intention and occupation, PU was found (p<0.01 for PU and p<0.05 for Occupation).

Tables D1 and D2 of the Appendix D provide detailed results of hypotheses calculations. The hypotheses tests were summarized in Table 8.

	Hypotheses	Result
H1	Perceived ease of use has a positive influence on perceived usefulness of e-Government portal	Accepted
H2	Perceived usefulness has a positive influence on behavioral intentions to use e-Government portal	Accepted
H3	Perceived ease of use has a positive influence on behavioral intentions to use e-Government portal	Rejected
H4	A behavioral intention to use has a positive influence on actual use of e-Government portal	Rejected
H5	External factors (Academic level and Occupation) have a significant impact on behavioral intentions to use e-Government portal	Rejected

Table 8. Summary of hypotheses testing.

CONCLUSION

The main purpose of the paper is to identify factors that influence the adoption of Kazakhstan e-Government portal using on the technology acceptance model.

Findings of this research present that people know about the e-Government portal, perceive it useful and easy to use, they intend to use it however actual use is low. Barriers affecting the adoption of this portal were identified. The most significant one was that people do not think that they need to use it. We suggest that the government should start promoting the importance of the portal through mass-media channels, especially TV, newspapers and publicizing information about it in reliable web based information sources. The most useful information sectors and information about sectors were identified.

People expect that the portal will solve the problem of bureaucracy and minimize time to process inquiries, which particularly belong to the interactive and transaction stages. However information provided in the portal does not match user's needs. Particularly respondents indicated that they cannot find information in the portal, and do not trust information in the portal which in turn affect intention to use.

The research confirmed that percived usefullness was an important factor in adoption of e-government portal. In order to increase adoption rate, developers of e-government portal should concern ways to provide usefulness in the portal.

Trust is another important factor for effective adoption of e-government. It should be considered for all stages in the further implementation of the portal. Therefore, the matter of trust should be established from the beginning, i.e. possessing up-to-date news and information from complete and trustable sources should be considered by managers of the portal.

Analysis shows that the e-Government portal could be treated as unsuccessful. However, it exists only on its first stage where problems are common. Giving an appropriate and timely response to them will minimize their occurrence in future. We hope that information and data provided in this paper will help in the implementation and maintenance of the e-Government portal.

LIMITATIONS

The survey duration was only one week which is a short period. The survey employed a non-random convenience sample with a constraint of 219 participants. Collecting a significantly larger sample using an alternate survey modality and random sampling methods would be an expensive endeavor.

REFERENCES

- Adams, D. A., Nelson, R. R., & Todd, P. A. (1992). Perceived usefulness, ease of use, and usage of information technology: a replication. *Management Information Systems Quarterly*, 16(2), 227-247.
- Agarwal, R., & Prasad, J. (1999). Are Individual Differences Germane to the Acceptance of New Information Technologies? *Decision Sciences*, *30*(2), 361-391.
- AIC. (2006). Reducing informational inequality program for years 2007-2009. Retrieved on 10.02.2009, from http://www.aic.gov.kz/documents/sin_0001.html#5
- Ajzen, I., & Fishbein, M. (1980). Understanding Attitudes and Predicting Social Behavior. Englewood Cliffs, NJ: Prentice Hall.
- Al-khateeb, F. B. (2007). *Predicting internet usage in two emerging economies using an extended technology acceptance model (TAM)*. Paper presented at the Collaborative Technologies and Systems, 2007.
- AlAwadhi, S., & Morris, A. (2008). The Use of the UTAUT Model in the Adoption of E-Government Services in Kuwait. Paper presented at the Hawaii International Conference on System Sciences, Proceedings of the 41st Annual. from <u>http://ieeexplore.ieee.org/xpl/freeabs_all.jsp?arnumber=4438923</u>
- Anderson, N. (2007). The Internet in Kazakhstan: welcome to the land of \$3,355 per month DSL. from http://arstechnica.com/old/content/2007/07/the-internet-in-kazakhstan-welcome-to-the-land-of-3355-per-month-dsl.ars
- Apostolov, M. (2008). *Good governance and the concept of electronic single window for international trade*. Paper presented at the Proceedings of the 2nd International Conference on Theory and Practice of Electronic Governance.
- Ard-Barton, D. L. (1988). Implementation Characteristics of Organizational Innovations: Limits and Opportunities for Management Strategies. *Communication Research*, 15(5), 603-631.
- Bluman, A. G. (2006). Elementary Statistics. Boston McGraw-Hill.
- Brown, S. A., Massey, A. P., Montoya-weiss, M. M., & Burkman, J. R. (2002). Do I really have to? User acceptance of mandated technology. *European Journal of Information Systems*, 11(4), 283-295.
- Carter, L., & Belanger, F. (2005). The utilization of e-government services: citizen trust, innovation and acceptance factors. *Information Systems Journal*, 15(1), 5.
- Carver, R. H., & Nash, J. G. (2006). Doing data analysis: Brooks/Cole.
- Choudrie, J., & Dwivedi, Y. (2005). A survey of citizens' awareness and adoption of e-government initiatives, the 'government gateway': a united kingdom perspective. Paper presented at the eGovernment Workshop '05 (eGOV05).
- Choudrie, J., Ghinea, G., & Weerakkody, V. (2004). Evaluating Global e-Government Sites: A View using Web Diagnostic Tools. *Electronic Journal of E-Government*, 2 (2): 105-114.
- Colossal amount of money was spent on e-government realization. (2008). Retrieved on 02.03.2009 from http://www.profit.kz/news/004298/
- Compeau, D., Higgins, C. A., & Huff, S. (1999). Social cognitive theory and individual reactions to computing technology: a longitudinal study. *MIS Q.*, 23(2), 145-158.
- Davis, F. D., Bagozzi, R. P., & Warshaw, P. R. (1989). User acceptance of computer technology: a comparison of two theoretical models. *Management Science*, 35(8), 982-1003.
- European Information Society. (2009). from http://europa.eu/scadplus/leg/en/lvb/l24226b.htm
- Fishbein, M., & Ajzen, I. (1975). Belief, Attitude, Intention and Behavior: An Introduction to Theory and Research. MA: Addison-Wesley.
- Government readiness. (2008). from http://www2.unpan.org/egovkb/profilecountry.aspx?ID=87
- Hair, J. F., Anderson, R. E., Tatham, R. L., & Black, W. C. (1995). *Multivariate Data Analysis with Reading* (4 ed.). Englewood Cliffs, NJ: Prentice Hall.

- Hakikur, R. (2007). *E-government readiness: from the design table to the grass roots.* Paper presented at the Proceedings of the 1st international conference on Theory and practice of electronic governance., Macao, China.
- Heeks, R. (2004). e-Government as a Carrier of Context. Journal of Public Policy, 25(01), 51-74.
- Hong, W., Thong, J. Y. L., Wong, W.-M., & Tam, K.-Y. (2002). Determinants of User Acceptance of Digital Libraries: An Empirical Examination of Individual Differences and System Characteristics. *Journal of Management Information Systems*, 18(3), 97-124.
- Igbaria, M., Zinatelli, N., Cragg, P., & Cavaye, A. I. L. M. (1997). Personal computing acceptance factors in small firms: a structural equation model. *MIS Q.*, 21(3), 279-305.
- Jackson, C., Chow, S., & Robert, A. (1997). Towards an understanding of the behavioural intention to use an IS. *Decision Sciences*, 28(2), 357-389.
- Kazakhstan: Five political parties report about the information terrorists to the public prosecution office. (2009). from <u>http://enews.ferghana.ru/news.php?id=1024&mode=snews</u>
- Keil, M., Beranek, P. M., & Konsynski, B. R. (1995). Usefulness and ease of use: field study evidence regarding task considerations. *Decision Support Systems*, 13(1), 75-91.
- Lee, C. B. P., & Lei, U. L. E. (2007). Adoption of e-government services in Macao. Paper presented at the Proceedings of the 1st international conference on Theory and practice of electronic governance.
- Lin, C. S., & Sheng, W. (2002). Exploring the impact of online service quality on portal site usage. Paper presented at the System Sciences, 2002. HICSS. Proceedings of the 35th Annual Hawaii International Conference.
- Liu, Y., Chen, Y., & Zhou, C. (2006). Exploring Success Factors for Web-based E-Government Services: Behavioral Perspective from End Users. Paper presented at the Information and Communication Technologies, 2006. ICTTA '06. 2nd.
- Money, W., & Turner, A. (2004). *Application of the technology acceptance model to a knowledge management system.* Paper presented at the System Sciences, 2004. Proceedings of the 37th Annual Hawaii International Conference on.
- Morris, M. G., & Dillon, A. (1997). How user perceptions influence software use. Software, IEEE, 14(4), 58-65.
- Morris, M. G., & Venkatesh, V. (2000). Age Differences in Technology Adoption Decisions: Implications for a Changing Workforce. *Personnel Psychology*, 53, 375-403.
- National Program for Developing e-Government in the Republic of Kazakhstan for Year 2008-2010. (2007). Retrieved. <u>http://web.worldbank.org/WBSITE/EXTERNAL/TOPICS/EXTINFORMATIONANDCOMMUNICA</u> <u>TIONANDTECHNOLOGIES/EXTEGOVERNMENT/0, contentMDK:21398129~menuPK:702592~p</u> <u>agePK:148956~piPK:216618~theSitePK:702586,00.html</u>.
- Ndou, V. (2004). E government for developing countries:opportunities and challenges. *The Electronic Journal* on Information Systems in Developing Countries, 18(1), 1-24.
- Pitkow, J. E., & Recker, M. M. (1995). Using the Web as a survey tool: results from the second WWW user survey. *Computer Networks and ISDN Systems*, 27(6), 809-822.
- Reffat, R. M. (2006). Developing a Successful e-Government [Electronic Version], from http://publications.ksu.edu.sa/Conferences/eGovernment%20Conference/E16.pdf
- Song, H. J. (2006). *E-government in developing coutries. Lessons from Republic of Korea.* from http://www2.unescobkk.org/elib/publications/083/e-government.pdf
- Soury, M., Ziaee, Z., & Shenassa, M. H. (2008). *The Influential Factors in Employing IRAN E-Government Portal: Survey of Information Quality.* Paper presented at the Information and Communication Technologies: From Theory to Applications, 2008. ICTTA 2008. 3rd International Conference.
- Tabachnick, B. G., & Fidell, L. S. (2000). Using Multivariate Statistics. Boston: Allyn & Bacon.
- Tan, M. (1998). Plugging into the wired world perspectives from Singapore. Information, Communication & Society, 217-245.

Taylor, S., & Todd, P. (1995). Understanding information technology usage: a test of competing models. Information Systems Research, 6(2), 144-176.

Toward a Competitive Kazakhstan, a Competitive Economy, and a Competitive Nation. (2004). Retrieved. from.

- Urdan, T. C. (2005). Statistics in plain English (2 ed.): Psychology Press.
- van der Heijden, H. (2003). Factors influencing the usage of websites: the case of a generic portal in The Netherlands. *Information and Management*, 40, 541-549.

Van Selm, M., & Jankowski, N. (2006). Conducting Online Surveys. Quality and Quantity, 40(3), 435-456.

- Venkatesh, V. (1999). Creation of favorable user perceptions: exploring the role of intrinsic motivation. *MIS Q.*, 23(2), 239-260.
- Yousafzai, S. Y., Foxall, G. R., & Pallister, J. G. (2007). Technology acceptance: a meta-analysis of the TAM: Part 1. *Journal of Modelling in Management*, 2(3), 251 280.

APPENDIX A

Questionnaire in English

We are a group of university students from Nanyang Technological University (Singapore) doing research on user's perception towards the adoption of Kazakhstan's e-Government portal (www.e.gov.kz). The information we collect will be used purely for academic purposes. All individual responses will be kept in strict confidence. Your participation is voluntary and you can withdraw at any time. This is an anonymous survey, which means that your name and contact particulars are collected only for the purpose of obtaining your consent to participate and will not be attached to your survey response.

We appreciate your time and effort in helping us to complete this survey. Please answer the questions openly and we seek your honest opinion.

Thank you,

Ilyas Balgayev, Yerlan Amanbek, Kanat Batyrkhanov

{w070057, yerl0001, baty0001} @ntu.edu.sg

N⁰	Question
	How frequently do you use the internet per week? (Please choose one option)
	□ Less than 1 hour
1	\Box 1 – 4 hours
	\Box 5 – 9 hours
	□ More than 10 hours
	Where do you usually access the internet? (Please choose one option)
2	□ Work
2	□ Home
	□ Internet café
	Other, please indicate
	What is your internet connection type? (Please choose one option)
3	□ Dial-up
	□ Broadband
	How much do you pay for internet connection per month? (Please choose one option)
4	$\Box = 0 - 4500 \text{ tenge (US}30)$
	\Box 4501 tenge (US\$30) – 7500 tenge (US\$50)
	□ 7501 tenge (US\$51) and above
_	Have you ever heard about the Kazakhstan e-Government portal?
5	\Box Yes
	\Box No (Please go to the question 18)
	How did you know about Kazakhstan e-Government portal? (Please select as many as necessary)
	□ Link from other web-site
	□ Internet search engine
6	□ Newspaper
	\Box TV
	□ Radio
	□ Friend/Family member
	□ Other, please indicate

Have you ever visited the Kazakhstan's e-Government portal?								
7	□ Yes							
	 No (Please go to the question 17) How many times do you visit the e-Government portal per week? (Please choose one option) 							
		ortal p	er wee	ek? (Pl	ease ch	100se c	one opt	10n)
8	$\Box \text{ Less than once}$							
	$\begin{array}{ c c }\hline & 1-5 \text{ times} \\ \hline & 6-9 \text{ times} \end{array}$							
	$\Box 0 - 9 \text{ times}$ $\Box 10 \text{ times and above}$							
	following questions require You to answer them in							
	n-point scale for measurement, with anchors of "1" ongly disagree".	indica	ating "	Strong	ly agre	ee" and	1 "/" 1	ndicating
			n)				gree	(h
		ee	ıgre	e		gree	lisag	ıgree
№	Question	agr	ely a	agre		disa	ely (dise
		ıgly	erat	tlly	ral	tly	erat	ıgly
		Strongly agree	Moderately agree	Slightly agree	Neutral	Slightly disagree	Moderately disagree	Strongly disagree
	With reference to the Kazakhstan e-Government p	ortal I	find the	e conte				
	Current							
9	Complete							
9	Accurate							
	Non redundant							
	Useful							
	With reference to the Kazakhstan e-Government pe	ortal I f	find					
	it easy to understand							
	It easy to search for information							
10	It frustrating							
	I need help while using it							
	There are too many links that confuse me							
	It easy to use							
	I find the information in following sectors useful:							
	Education							
	Health							
11	Employment							
	Culture							
	Sport							
	Tourism							

Airlines Image: Constraint of the second		I find the Information on following government an	d priva	ite serv	ices us	seful:			
Airports Image: Constraint on set of the s		Airlines							
Railroad stations I I I I I I 12 Transportation I I I I I I 12 Transportation I I I I I I I 12 Transportation I		Motor transport							
12 Hotels Image: constraint of the sector of the sect		Airports							
12 Transportation Image: constraint of the second sec		Railroad stations							
Post Image: Constraint of the sector of		Hotels							
Internet Internet <td< td=""><td>12</td><td>Transportation</td><td></td><td></td><td></td><td></td><td></td><td></td><td></td></td<>	12	Transportation							
Telecommunications Image: Communications Image: Communications Image: Communications Employment Image: Communications Image: Communications Image: Communications Image: Communications Municipal reference services Image: Communications Image: Communications Image: Communications Image: Communications I can find relevant and appopriate information that I need easily in the following sectors: Image: Communications Image: Communications I can find relevant and appopriate information that I need easily in the following sectors: Image: Communications Image: Communications I can find relevant and appopriate information that I need easily in the following sectors: Image: Communications Image: Communications I can find relevant and appopriate information that I need easily in the following sectors: Image: Communications Image: Communications I and Employment Image: Communications Image: Communications Image: Communications Image: Communications I find using following information on government and private services easy to use: Image: Communications Image: Communications Image: Communications I find using following information on government and private services easy to use: Image: Communications Image: Communications Image: Communications		Post							
Employment I <tdi< td=""><td></td><td>Internet</td><td></td><td></td><td></td><td></td><td></td><td></td><td></td></tdi<>		Internet							
Municipal reference services Image: Constraint of the services Image: Constraint of the services I can find relevant and appopriate information that I need easily in the following sectors: Image: Constraint of the sectors: I can find relevant and appopriate information that I need easily in the following sectors: Image: Constraint of the sectors: I can find relevant and appopriate information that I need easily in the following sectors: Image: Constraint of the sectors: I can find relevant and appopriate information that I need easily in the following sectors: Image: Constraint of the sectors: I find using following information on government and private services easy to use: Image: Constraint of the services of the service		Telecommunications							
Legal services Image: Constraint of the service of		Employment							
I can find relevant and appopriate information that I need easily in the following sectors: Education Health 13 Employment Culture Sport Tourism I find using following information on government and private services easy to use: Airlines Motor transport Airports Railroad stations Hotels Post Internet Telecommunications Employment Internet Telecommunications Employment Internet Telecommunications Employment		Municipal reference services							
Education Image: Constraint of the second secon		Legal services							
Health Image: Constraint of the second s		I can find relevant and appopriate information that	I need	easily	in the	follow	ing sec	tors:	L
13 Employment I <td< td=""><td></td><td>Education</td><td></td><td></td><td></td><td></td><td></td><td></td><td></td></td<>		Education							
Culture Image: Cultu		Health							
Sport Image: Construction of the service of the se	13	Employment							
Tourism Image: Construct to the service of the ser		Culture							
I find using following information on government and private services easy to use: Airlines Image: Construction on government and private services easy to use: Airlines Image: Construction on government and private services easy to use: Airlines Image: Construction on government and private services easy to use: Airlines Image: Construction on government and private services easy to use: Airports Image: Construction on government and private services easy to use: Railroad stations Image: Construction on government and private services easy to use: 14 Transportation Post Image: Construction on government and private services easy to use: Internet Image: Construction on government and private services easy to use: Image: Construction on government and private services easy to use: Image: Construction on government and private services easy to use: Internet Image: Construction on government and private services easy to use: Image: Construction on government and private services easy to use: Image: Construction on government and private services easy to use: Image: Construction on government and private services easy to use: Image: Construction on government and private services easy to use: Image: Construction on government and private services easy to use: Image: Construction on government and private services		Sport							
AirlinesIIIIMotor transportIIIIIAirportsIIIIIIRailroad stationsIIIIIIHotelsIIIIIII14TransportationIIIIIIPostIIIIIIIInternetIIIIIIIEmploymentIIIIII <tdi< td=""></tdi<>		Tourism							
Motor transportIIIIAirportsIIIIIRailroad stationsIIIIIHotelsIIIIIIPostIIIIIIInternetIIIIIIEmploymentIIIIII		I find using following information on government	and pri	vate se	rvices	easy to	o use:		
AirportsImage: Construction of the second stationsImage: Construction of the second station of the		Airlines							
Railroad stationsImage: Constraint of the station of the		Motor transport							
14HotelsImage: Constraint of the second secon		Airports							
14TransportationImage: Constraint of the second seco		Railroad stations							
Post Image: Constraint of the second secon		Hotels							
InternetImage: Constraint of the second	14	Transportation							
Telecommunications Image: Communication state Image: Communication state Employment Image: Communication state Image: Communication state		Post							
Employment Employment		Internet							
		Telecommunications							
		Employment							
Municipal reference services		Municipal reference services							
Legal services		Legal services							

	I would like to use e-Government web portal because it helps me:							
	To reduce my expenses							
	To reduce my time spent							
15	To minimize bureaucracy							
	To get latest information and news							
	To get quick responses for inquiries							
16	I would not use the portal as I am currently using other sources for the information I need (e.g. informal web sites, official resources and mass media channels)							
	What are the reasons for not using/visiting Kazak many as necessary)	hstan e-	Government web p	ortal?	(Please select as			
17	 I cannot find useful information in the po There is no help in the portal The portal works too slowly It's not convenient to work with the web I don't trust information in the portal I don't have an access to the internet I feel that there is no need for using it 							
	 I feel that there is no need for using it Other, please indicate 							
	Demographi	c profil	e					
18	Gender		Male					
19	Agee		16 - 25		26-35			
17			36 - 55		56 and above			
20	Academic level		High school		University Bachelor			
20	Academic level		University		University			
			Master		PhD			
21	Place of staying		Almaty Other, please indi		Astana			
			Government		Finance			
			Engineering		IT			
22	Occupation		Sale		Student			
			Unemployed					
			Other, please indi					
			under 15000 teng					
			15001-75000 teng	-				
23	Salary range		75001-150000 ter	•				
			150001-300000te US\$2000)	nge (U	221001-			
			Above 300000 ter	nge (U	S\$2000)			

Questionnaire in Kazakh

Біз, Наньянг Технологиялық Университетинің студенттері, «Қолданушылардың Қазақстан Республикасының «Электрондық үкімет» (www.e.gov.kz) порталын кабылдауы» атты зерттеу жұмысын жасаудамыз. Осы зерттеу жұмысындағы сауалдамадан алынған мәлеметтер теқ қана академиялық мақсатта қолданылады. Барлық Сіз берген жауаптар қатаң конфеденциалды түрде сақталынады. Осы сауалдамада Сіз еркін турде қатысасыз, және кез-келген уакытта сурактардан бас тарта аласыз. Бұл сауалдама анонимдік болып табылады, яғни сіздің атыңыз және байланыс контакттыңыз (сіз берген жағдайда) сауалнамада қатысу келисіміңізді ғана білідіреді.

Біз сізді болген уақытыңыз үшін жоғары бағалаймыз, сұрақтарға ашық және шын жауап беруіңізді өтінеміз.

Ізгі ықыласпен,

Балгаев Ильяс, Аманбек Ерлан, Батырханов Канат

{w070057, yerl0001, baty0001} @ntu.edu.sg

N⁰	Сұрақ
	Сіз аптасына интернетті қанша уақыт колданасыз? (Бір жауапты таңдаңыз.)
1	🗆 1 сағаттан кем
1	🗆 1-4 сағат
	□ 5-9 caғaт
	🗆 10 сағат және жоғары
	Сіз Интернетті әдетте қай жерде қолданасыз? (Бір жауапты таңдаңыз.)
	🗆 Жұмыста
2	□ Үйде
	□ Интернет кафеде
	🗆 Басқасы, нұскаңыз
	Сіз қандай интернет байланыс түрін қолданасыз? (Бір жауапты таңдаңыз.)
3	Коммутацияланған телефон желілері бойынша қатынау (Dial-Up)
	🗆 Жылдам желі
	🗆 Спутниқалық
	Интернет байланысы үшін айына қанша төлейсіз? (Бір жауапты таңдаңыз.)
4	□ 0 – 4500 теңге (US\$30)
	□ 4501 теңге (US\$30) – 7500 теңге (US\$50)
	7501 теңге (US\$51) және жоғары
	Қазақстан «Электрондық үкімет» порталы туралы естідіңіз бе?
5	εN □
	Жоқ (18-ші сұраққа барыңыз)

	Қазақстан «Электрондық Үкімет» порталы туралы қа бірнеше жауап белгілесеңіз болады.)	ай жерд	ден (білді	ңіз? (҉Қаж	ет ж	агдайда
6	 Басқа интернет сайттағы сілтемесі арқылы Іздеу жуйесін колдану арқылы 							
Ũ	 □ Газет □ Телевизия 							
	Пелевизия							
	 Достар/Жанұя мүшелері Басқасы, нұскаңыз 							
	🗆 Басқасы, нұскаңыз	_						
7	Қазақстан «Электрондық үкімет» порталында болдың	ыз ба?						
7	□ Иә							
	 Жоқ (17-ші сұраққа барыңыз) Сіз аптасына Қазақстан «Электрондық үкімет» портал 			¥	inina	ou 6	0.70.01	102 (Fin
	Сіз аптасына қазақстан «электрондық үкімет» портал жауапты таңдаңыз.)	іында к	анда	ижи	IJIIKII	ено	onaci	ыз: (ыр
8								
0	\square 1 – 5 per							
	□ 6 – 9 pet							
	□ 10 рет немесе одан да көп			<u> </u>				
Келе	есі тұжырымдарга байланысты ойыңызды мынандай үлг	пде бер	1H13.	Әрбі	р жау	/ап н	ұска	да жеті
Nº	Сұрақ	семін	псемін	семін		спеймін	ііспеймін	ліспеймін
		Толық келісемін	Орташа келісемін	Аздап келісемін	Бейтарап	Аздап келіспеймін	Орташа келіспеймін	Мулдем келіспеймін
	Қазақстан «Электрондық үкімет» порталының мазмұн	ын		де	еп таб	бамы	н.	
	жаңартылған							
	толық							
9	нақты/сенімді							
	баянсыз							
	пайдалы							
	Мен деп табамын.							
	порталды түсінуге оңай							
	порталды ақпаратты іздеуде оңай							
	порталды түршіктіретін							
10	порталды пайдаланған кезде, маған қосымша көмек кажет							
	порталдағы аса көп сілтеме жаңылдыратын							
	* *							
	порталды колдануда оңай							

	Мен келесі сектордағы ақпаратты пайдалы деп табамы	IH						
	Білім							
	Денсаулық							
11	Еңбек							
	Мәдениет							
	Спорт							
	Туризм							
12	Мен төмендегі мемлекеттік және жеке меншік сектор пайдалы деп табамын.	рындағі	ы қы	змет	тер т	урал	ы ақ	паратты
	Әуекомпаниялар							
	Автокөлік							
	Әуежайлар							
	Темір жол вокзалдары							
	Қонақ үйлер каталогы							
	Жүктасымалдау							
	Пошта							
	Интернет							
	Телекоммуникациялар							
	Жұмысқа орналастыру							
	Қалалардағы анықтамалық қызметтер							
	Заңдық қызметтер							
	Мен келесі сектордағы маған кажет ақпаратты жеңіл д	цеп таба	МЫН					
	Білім							
	Денсаулық							
13	Еңбек							
	Мәдениет							
	Спорт							
	Туризм							

	Мен келеси мемлекеттік және жеке меншік сектор ақпаратты қолдануды оңай деп табамын	ындағь	I TƏN	енде	егі қ	ызме	ттер	туралы
	Әуекомпаниялар							
	Автокөлік							
	Әуежайлар							
	Темір жол вокзалдары							
	Қонақ үйлер каталогы							
14	Жүктасымалдау							
	Пошта							
	Интернет							
	Телекоммуникациялар Жұмысқа орналастыру Қалалардағы анықтамалық қызметтер							
	Заңдық қызметтер							
	Мен порталды қолдануды жоспарлап отырмын, себебі	ол		YII	іін ко	- эмек	гесед	(i.
	Шығын азайту			-				
	Кетіретін уақытты азайту							
15	Бюрократияны азайту							
	Соңғы ақпаратты және жаналықтар алу							
	Менім сұрауыма жылдам жылдам жауап алу							
16	Мен басқа деректер көзін қолданғандықтан (ресми емес вэб ресурстары, ресми вэб ресурстары және							
	СМИ) мен порталмен қолданбаймын							
N⁰	Сұрақ							
	Порталды қолданбауыңыздың себебтерін белгілеңі белгілесеңіз болады.)	з. (Қаж	кет 2	кагд	айда	бір	неше	жауап
17	 Мен пайдалы ақпарат таба алмаймын Порталда "Көмек" жоқ Портал өте ақырын жұмыс істейді Порталмен жұмыс жасау ыңғайсыз Мен порталлағы ақпаратқа сеңбеймін 							
	 Мен порталдағы ақпаратқа сенбеймін Менде интернетке (жиі) шығатын мукіншілік жоқ. Мен порталды қолдануды қажет етпеймін Басқасы, нұскаңыз 							

N⁰	Де	мограф	икалық сұрақ		
18	Жыныс		Ep	🗆 Әйел	
			16 - 25	□ 26 – 35	
19	Жас		36 - 55	🗆 56 және	
				жоғары	
20	Білім деңгейі		Орта	🗆 Бакалавр	
			Магистратура	🗆 Докторантура	
21	Тұрғылықты жеріңіз		Алматы 🗆 Астана		
	Ir · · · · ·		Басқасы,нұскаңыз		
			Мемлекет кызметкер	Бизнес/	
				Финанс	
			Инженер	🗆 Ақпарттық	
22	Жұмыс түрі			технологиялар	
			Сауда	🗆 Студент	
			Жұмыссыз		
			Басқасы, нұскаңыз		
			15000 тенгеден (\$100) ке	Μ	
			15001-75000 тенге (\$100-	-\$500)	
23	Жалақы		75001-150000 тенге (\$50	1-\$1000)	
			150001-300000 тенге (\$10	001-\$2000)	
			300000 тенгеден (\$2001)	жоғары	

Questionnaire in Russian

Мы группа студентов университета НТУ, в данное время работаем над дипломом по теме восприятия пользователями единного портала электронного правительства Республики Казахстан. Информация, полученая нами, будет использоваться только в целях академического иследования. Все ответы будут строго конфеденциальны. Ваше участие добровольно, Вы можете отказаться в любое время.

Мы благодарны Вам за Ваше время и терпение, пожалуйста отвечайте на вопросы открыто и честно.

Спасибо, Балгаев Ильяс, Аманбек Ерлан, Батырханов Канат

{w070057, yer10001, baty0001} @ntu.edu.sg

№	Вопрос					
	Как часто Вы пользуетесь интернетом в неделю? (Выберите один вариант)					
1	□ Меньше чем 1 час					
1	□ 1-4 часов					
	□ 5-9 часов					
	П 10 часов и больше					
	Откуда Вы обычно выходите в интернет? (Выберите один вариант)					
	С работы					
2	🗆 Из дома					
	🗆 Из интернет кафе					
	Другое, пожалуйста укажите					
	Какой у Вас тип интернет соединения? (Выберите один вариант)					
3	🗆 Аналоговая линия					
	🗆 Широкополосный					
	🗆 Спутниковый					
	Сколько Вы платите за интернет? (Выберите один вариант)					
4	$\Box = 0 - 4500 \text{ тенге (US}30)$					
	□ 4501 тенге (US\$30) – 7500 тенге (US\$50)					
	□ 7501 тенге (US\$51) и выше					
_	Слышали ли Вы о едином портале элетронного правительства Республики Казахстан?					
5	□ Да					
	Нет (Пожалуйста перейдите к вопросу 18)					
	Как Вы узнали о едином портале элетронного правительства Республики Казахстан?					
	(При необходимости, выберите несколько вариантов)					
	□ Ссылка с интернет ресурса					
-	Использовали поисковую машину					
6	🗆 Газета					
	\Box TB					
	🗆 Радио					
	Друзья/Члены семьи					
	□ Другое, пожалуйста укажите					
7	Посещали ли Вы единый портал элетронного правительства Республики Казахстан?					
/	□ Да					
	Нет (Пожалуйста перейдите к вопросу 17)					

8 След	Как часто Вы посещаете единый портал элетро Казахстан в неделю? (Выберите один вариант) 0 1 – 5 раз 6 – 9 раз 10 раз и чаще дующие вопросы будут заданы в формате, где будет учи						-	блики
Nº	Вопрос	Категорически согласен	Умер	Слегка согласен	Нейтрально	Слегка несогласен	Умеренно несогласен	Категорически есогласен
	Содержимое единного портала элетронного правит нахожу:	гельс	тва	Респ	убли	ки Н	Сазахс	тан я
	свежим/обновленным							
9	законченным/завершенным							
	аккуратным/достоверным							
	неповторяющимся							
	полезным							
	Я нахожу портал легко понятным							
	Я нахожу поиск информации по порталу легким							
	Я нахожу работу с порталом раздражающей							
10	Я считаю, что нуждаюсь в помощи при работе с порталом							
	Я считаю, что существует слишком много ссылок, которые меня смущают							
	Я нахожу портал полезным							
	Я нахожу информацию в секторах, приведенных ниже	е, пол	езно	й	1	1	1	1
	Образование							
	Здоровье							
11	Труд							
	Культура							
	Спорт	<u> </u>						
	Туризм							

	Я нахожу информацию об услугах государственного ниже, полезной	ИЧ	астно	ого с	ектор	оа, пј	ривед	енных
	Авиакомпании							
	Автотранспорт							
	Аэропорты							
	Железнодорожные вокзалы							
	Каталог гостиниц							
12	Грузоперевозки							
	Почта							
	Интернет							
	Телекоммуникации							
	Трудоустройство							
	Справочные службы городов							
	Юридические услуги							
	Я могу легко найти требуемую информацию в данных секторах							
	Образование							
	Здоровье							
13	Труд							
	Культура							
	Спорт							
	Туризм							
	Я нахожу использование информации об услугах гос приведенных ниже, легкой	удар	стве	ного	оича	астно	ого се	ктора,
	Авиакомпании							
	Автотранспорт							
	Аэропорты							
	Железнодорожные вокзалы							
	Каталог гостиниц							
14	Грузоперевозки							
	Почта							
	Интернет							
	Телекоммуникации							
	Трудоустройство							
	Справочные службы городов							
	Юридические услуги							

	Я планирую пользоваться порталом, потому что считаю, что это поможет мне								
	Снизить расходы								
	Снизить затрачиваемое время								
15	Уменьшить бюрократию								
	Получить последнюю информан								
	новости								
	Получить быстрые ответы на мои зап	Получить быстрые ответы на мои запросы							
16	Я не буду пользоваться порталом, т.к. уже пользуюсь другими источниками (неофициальные вэб ресурсы, официальные вэб ресурсы и каналы СМИ)								
№	Вопрос		I I	I		1 1			
	Какие причины заставляют Вас не пользоваться единым порталом электронного правительства Республики Казахстан? (При необходимости, выберите несколько вариантов) Я не могу найти полезную информацию 								
17	 На портале нету "Помощи" Портал работает слишком медленно 								
	 Портал работает слишком медленно С порталом неудобно работать 								
	 Я не доверяю информации на портале 	:							
	□ У меня нет доступа к интернету (част								
	□ Я не чувствую необходимость в испол	іьзовани	и портала						
	Другое, пожалуйста укажите								
	Демографически	й профа	йл						
N⁰	Вопрос								
18	Пол		Муж			Жен			
19	Возраст		16 – 25			26 – 3			
			<u>36 - 55</u>			56 и в			
20	Образование		Среднее			Бакал	-		
			Магистр Алматы			Докто Астан			
21	Место жительства		Другое, п	ожапу	⊔ йста	Астан	a		
			укажите_	lomaily	nora				
			2 –	_		Глана	c		
			Гос служ	ба		Бизне			
			Гос служ Инженер			Бизне ИТ			
22	Вид деятельности		-				HT		
22	Вид деятельности		Инженер Торговля Безработ	ный		ИТ	HT		
22	Вид деятельности		Инженер Торговля Безработ Другое, п	ный		ИТ	нт		
22	Вид деятельности		Инженер Торговля Безработ Другое, п укажите_	ный южалу	— — — —	ИТ Студе	HT		
22	Вид деятельности		Инженер Торговля Безработ Другое, п укажите меньше 1	ный южалу 5000 т	 йста енге (\$	ИТ Студе 100)			
			Инженер Торговля Безработ Другое, п укажите_ меньше 1 15001-750	ный южалу 5000 т 000 тен	 йста нге (\$10	ИТ Студе 100) 00-\$500))		
22	Вид деятельности Заработная плата		Инженер Торговля Безработ Другое, п укажите_ меньше 1 15001-750 75001-150	ный южалу 5000 т 000 тен 0000 те	йста енге (\$10 енге (\$5	ИТ Студе 100) 00-\$500 501-\$10))		
			Инженер Торговля Безработ Другое, п укажите_ меньше 1 15001-750	ный южалу 5000 т 000 тен 0000 те	йста енге (\$10 енге (\$5	ИТ Студе 100) 00-\$500 501-\$10))		

APPENDIX B

No.	Variable	Description of variable	Valid value
Q1	MFRQINT	How frequently do you use the internet per week?	 1: Less than 1 hour 2: 1 – 4 hours 3: 5 – 9 hours 4: More than 10 hours
Q2	MACCINT	Where do you usually access the internet?	1:Work 2: Home 3: Internet cafe 0: other
Q3	MCONTYP	What is your internet connection type?	1: Dial-up 2: Broadband 3: Satellite
Q4	MINTCOST	How much do you pay for internet connection?	1: 0 – 4500 tenge (US\$30) 2: 4501 tenge (US\$30) – 7500 tenge (US\$50) 3: 7501 tenge (US\$51) and above
Q5	MHEARD	Have you ever heard about the Kazakhstan e-Government portal?	1: Yes 2: No
Q6	ASOREGOV	How did you know about Kazakhstan e-Government portal?	 Link from other web-site Internet search engine Newspaper TV Radio Friend/Family member other
Q7	AVISEGOV	Have you ever visited the Kazakhstan's e-Government portal?	1: Yes 2: No
Q8	AFRQEGOV	How many times do you visit the e-Government portal per week?	1: Less than once 2: 1 – 5 times 3: 6 – 9 times 4: 10 times and above
Q9	TPUCNTCUR	Current	 Strongly agree Moderately agree Slightly agree Neutral Slightly disagree Moderately disagree

			7: Strongly disagree
	TPUCNTCOM	Complete	Same as above
	TPUCNTACC	Accurate	Same as above
	TPUCNTNORED	Non redundant	Same as above
	TPUCNTU	Useful	Same as above
	TPEU	WithreferencetotheKazakhstane-Governmentportal I find	
Q10	TPEUEUN	it easy to understand	Same as above
-	TPEUESI	it easy to search for information	Same as above
	TPEUIF	it frustrating	Same as above
·	TPEUHLP	I need help while using it	Same as above
	TPEUCONF	there are too many links that confuse me	Same as above
	TPEUEU	it easy to use	Same as above
Q11	TPU	I find the information in following sectors useful:	
V ¹¹	TPUEDUC	Education	Same as above
	TPUHLTH	Health	Same as above
	TPUEMPL	Employment	Same as above
	TPUCULT	Culture	Same as above
	TPUSPT	Sport	Same as above
	TPUTORS	Tourism	Same as above
	TPU	I find the Information on following government and private services useful:	
Q12	TPUAIRL	Airlines	Same as above
	TPUMTRAN	Motor transport	Same as above
	TPUAIRP	Airports	Same as above
	TPURAIL	Railroad stations	Same as above
	TPUHOT	Hotels	Same as above
	TPUTRAN	Transportation	Same as above
	TPUPOS	Post	Same as above
	TPUINT	Internet	Same as above
•	TPUTEL	Telecommunications	Same as above
	TPUEMP	Employment	Same as above
	TPUMRS	Municipal reference services	Same as above
	TPULS	Legal services	Same as above
Q13	TPEU	I can find relevant and appopriate information that I need easily in the following sectors:	
	TPEUEDUC	Education	Same as above
	TPEUHLTH	Health	Same as above
	TPEUEMPL	Employment	Same as above
	TPEUCULT	Culture	Same as above

	TPEUSPT	Sport	Same as above	
	TPEUTORS	Tourism	Same as above	
	TPEU	I find using following information on government and private services easy to use:		
Q14	TPEUAIRL	Airlines	Same as above	
	TPEUMTRAN	Motor transport	Same as above	
	TPEUAIRP	Airports	Same as above	
	TPEURAIL	Railroad stations	Same as above	
	TPEUHOT	Hotels	Same as above	
	TPEUTRAN	Transportation	Same as above	
	TPEUPOS	Post	Same as above	
	TPEUINT	Internet	Same as above	
	TPEUTEL	Telecommunications	Same as above	
	TPEUEMP	Employment	Same as above	
	TPEUMRS	Municipal reference services	Same as above	
	TPEULS	Legal services	Same as above	
015	TBI	I would like to use e- Government web portal because it helps me:		
Q15	TBIREDXP	To reduce my expenses	Same as above	
	TBIREDTM	To reduce my time spent	Same as above	
	TBIMINBUR	To minimize bureaucracy	Same as above	
	TBILTSINF	To get latest information and news	Same as above	
	TBUQRES	To get quick responses for inquiries	Same as above	
Q16	TBIALT	As I am currently using other sources for the information I need (e.g. informal web sites, official resources and mass media channels)	Same as above	
Q17	ABARRIER	What are the reasons for not using/visiting Kazakhstan e- Government web portal?	Same as above	
Q18	DGEN	Gender	1: Male 2: Female	
Q19	DAGE	Age	2: Female 1: 16 - 25 2: 26 - 35 3: 36 - 55 4: 56 and above	
Q20	DACCLVL	Academic level	 1: High school 2: University Bachelor 3: University Master 4: University PhD 	
Q21	DPLA	Place of staying	1: Almaty 2: Astana 0: other	

Q22	DOCCP	Occupation	1: Government 2: Finance 3: Engineering 4: IT 5: Sale 6: Student 7: Unemployed 0: other
Q23	DINCM	Salary range	1: under 15000 tenge (\$100) 2: 15001-75000 tenge (\$100-\$500) 3: 75001-150000 tenge(\$501-\$1000) 4: 150001-300000tenge (\$1001- \$2000) 5: Above 300000 tenge (\$2000)

Table B1. Data coding.

APPENDIX C

Hypothesis	Variable	Type of variable	Approach	
H1	PU	Numeric	Linear regression	
111	PEOU	Numeric	Linear regression	
H2	PU	Numeric	Linear regression	
112	BI	Numeric	Linear regression	
НЗ	PU	Numeric	Linear regression	
115	BI	Numeric		
H4	BI	Numeric	Independent Sample T-test	
114	AU	Categorical	independent bampie 1-test	
	BI	Numeric		
Н5	External factors:	Categorical	Linear regression	
	Occupation, Academic level	Culogonoui		

Table C1. Summary of approaches for hypotheses testing.

Variables description	Component
	1
With reference to the Kazakhstan e-Government portal I find the content: current	0.393
With reference to the Kazakhstan e-Government portal I find the content: complete	0.371
With reference to the Kazakhstan e-Government portal I find the content: accurate	0.298
With reference to the Kazakhstan e-Government portal I find the content: non redundant	0.502
With reference to the Kazakhstan e-Government portal I find the content: useful	0.565
I find the information in following sectors useful: Education	0.814
I find the information in following sectors useful: Health	0.822
I find the information in following sectors useful: Employment	0.779
I find the information in following sectors useful: Culture	0.828
I find the information in following sectors useful: Sport	0.702
I find the information in following sectors useful: Tourism	0.694
I find the Information on following government and private services useful: Airlines	0.913
I find the Information on following government and private services useful: Motor transport	0.88
I find the Information on following government and private services useful: Airports	0.921
I find the Information on following government and private services useful: Railroad stations	0.906
I find the Information on following government and private services useful: Hotels	0.897
I find the Information on following government and private services useful: Transportation	0.835
I find the Information on following government and private services useful: Post	0.9
I find the Information on following government and private services useful: Internet	0.919
I find the Information on following government and private services useful: Telecommunications	0.934
I find the Information on following government and private services useful: Employment	0.862
I find the Information on following government and private services useful: Municipal reference services	0.912
I find the Information on following government and private services useful: Legal services	0.894

Table C2. Component r	matrix of PU constructs.
-----------------------	--------------------------

	Component
Variables description	1
With reference to the Kazakhstan e-Government portal I findit easy to understand	0.587
With reference to the Kazakhstan e-Government portal I findit easy to search for information	0.644
With reference to the Kazakhstan e-Government portal I findit frustrating	0.084
With reference to the Kazakhstan e-Government portal I findI need help while using it	0
With reference to the Kazakhstan e-Government portal I findthere are too many links that confuse me	-0.06
With reference to the Kazakhstan e-Government portal I findit easy to use	0.572
I can find relevant and appopriate information that I need easily in the following sectors: Education	0.791
I can find relevant and appopriate information that I need easily in the following sectors: Health	0.75
I can find relevant and appopriate information that I need easily in the following sectors: Employment	0.737
I can find relevant and appopriate information that I need easily in the following sectors: Culture	0.789
I can find relevant and appopriate information that I need easily in the following sectors: Sport	0.766
I can find relevant and appopriate information that I need easily in the following sectors: Tourism	0.785
I find using following information on government and private services easy to use: Airlines	0.909
I find using following information on government and private services easy to use: Motor transport	0.917
I find using following information on government and private services easy to use: Airports	0.911
I find using following information on government and private services easy to use: Railroad stations	0.918
I find using following information on government and private services easy to use: Hotels	0.935
I find using following information on government and private services easy to use: Transportation	0.9
I find using following information on government and private services easy to use: Post	0.903

I find using following information on government and private services easy to use: Internet	0.922
I find using following information on government and private services easy to use: Telecommunications	0.929
I find using following information on government and private services easy to use: Employment	0.892
I find using following information on government and private services easy to use: Municipal reference services	0.896
I find using following information on government and private services easy to use: Legal services	0.925

Table C3. Component matrix of PEOU constructs.

	Component 1
I would like to use e-Government web portal because it helps me: To reduce my expenses	0.862
I would like to use e-Government web portal because it helps me: To reduce my time spent	0.847
I would like to use e-Government web portal because it helps me: To minimize bureaucracy	0.904
I would like to use e-Government web portal because it helps me: To get latest information and news	0.871
I would like to use e-Government web portal because it helps me: To get quick responses for inquiries	0.887
Although I am currently using other sources for the information I need (e.g. informal web sites, official resources and mass media channels) I would use the portal	0.166

Table C4. Component matrix of BI constructs.

APPENDIX D

No.	Model	R-square	В	Sig.	Result
H1	PU = PEOU + error	0.542			
	PEOU		0.685	p < 0.01	Accepted
H2	BI = PU + error	0.199			
	PU		0.475	p < 0.01	Accepted
H3	BI = PEOU + error	0.048			
	PEOU		0.228	p < 0.165	Rejected
H5	BI = PU + PEOU + Ocupation + Academic level + error				
		0.477			
	PU		0.477	p < 0.01	
	PEOU		0	p < 0.36	
	Ocupation		-0.155	p < 0.05	
	Academic level		0	p < 0.862	Rejected

Table D1. Results of hypotheses testing (H1, H2, H3, H5).

		Levene's Test for Equality of Variances			
No.	Model			Sig.	Result
		F	Sig.		
H4	AU = BI + error	1.32	0.25	p < 0.139	Rejected

 Table D2. Result of Hypothesis 4 (Independent Sample T-test).

APPENDIX E

	PU			
Sectors	Mean	Std. Deviation		
Education	2.6	1.321		
Employment	2.68	1.371		
Health	2.73	1.394		
Culture	2.98	1.374		
Sport	3.15	1.377		
Tourism	3.21	1.392		

Table E1. Ranking of information sectors by mean score of PU.

	PU		
Services	Mean	Std. Deviation	
Airports	2.98	1.537	
Municipal reference services	2.98	1.705	
Railroad stations	3.03	1.553	
Airlines	3.05	1.49	
Motor transport	3.08	1.535	
Telecommunications	3.09	1.654	
Post	3.1	1.528	
Internet	3.1	1.626	
Legal services	3.12	1.68	
Hotels	3.21	1.472	
Employment	3.28	1.641	
Transportation	3.33	1.538	

Table E2. Ranking for information about services by mean score of PU.

	PEOU		
Sectors	Mean	Std. Deviation	
Education	2.95	1.301	
Health	3.16	1.554	
Employment	3.24	1.401	
Culture	3.36	1.257	
Sport	3.39	1.317	
Tourism	3.39	1.386	

Table E3. Ranking of information sectors by mean score of PEOU.

	PEOU		
Services	Mean	Std. Deviation	
Airlines	3.4	1.334	
Motor transport	3.41	1.332	
Airports	3.37	1.358	
Railroad stations	3.37	1.397	
Hotels	3.52	1.348	
Transportation	3.59	1.247	
Post	3.45	1.361	
Internet	3.43	1.386	
Telecommunications	3.44	1.376	
Employment	3.6	1.314	
Municipal reference services	3.49	1.526	
Legal services	3.46	1.414	

Table E4. Ranking for information about services by mean score of PEOU.