Calculating the similarity between words and sentences using a lexical database and corpus statistics

Atish Pawar, Vijay Mago

Abstract—Calculating the semantic similarity between sentences is a long dealt problem in the area of natural language processing. The semantic analysis field has a crucial role to play in the research related to the text analytics. The semantic similarity differs as the domain of operation differs. In this paper, we present a methodology which deals with this issue by incorporating semantic similarity and corpus statistics. To calculate the semantic similarity between words and sentences, the proposed method follows an edge-based approach using a lexical database. The methodology can be applied in a variety of domains. The methodology has been tested on both benchmark standards and mean human similarity dataset. When tested on these two datasets, it gives highest correlation value for both word and sentence similarity outperforming other similar models. For word similarity, we obtained Pearson correlation coefficient of 0.8753 and for sentence similarity, the correlation obtained is 0.8794.

Index Terms—Natural Language Processing, Semantic Analysis, Word Similarity, Sentence Similarity, lexical database, Corpus

1 INTRODUCTION

T HE problem of calculating the semantic similarity between two concepts, words or sentences is a long dealt problem in the area of natural language processing. In general, semantic similarity is a measure of conceptual distance between two objects, based on the correspondence of their meanings [1].

Determination of semantic similarity in natural language processing has a wide range of applications. In internetrelated applications, the uses of semantic similarity include estimating relatedness between search engine queries [2] and generating keywords for search engine advertising [3]. In biomedical applications, semantic similarity has become a valuable tool for analyzing the results in gene clustering, gene expression and disease gene prioritization [4] [5] [6]. In addition to this, semantic similarity is also beneficial in information retrieval on web [7], text summarization [8] and text categorization [9]. Hence, such applications need to have a robust algorithm to estimate the semantic similarity which can be used across variety of domains.

All the applications mentioned above are domain specific and require different algorithms to serve the purpose though the basic idea of calculating the semantic similarity remains the same. To determine the closeness of implications of the objects under comparison, we need some predefined standard measure which readily describes such relatedness of the meanings. The absence of predefined measure makes the problem of comparing definitions, a recursive problem. Lexical databases come into the picture at this point of processing. Lexical databases have connections between words which can be utilized to determine the semantic similarity of the words [10]. Many approaches have been developed over past few years and proved to be very useful in the area of semantic analysis [11] [12] [13] [14] [5] [15].

This paper aims to improve existing algorithms and make it robust by integrating it with an corpus of a specific domain. The main contribution of this research is the robust semantic similarity algorithm which outperforms the existing algorithms with respect to the Rubenstein and Goodenough benchmark standard [16]. The application domain of this research is calculating semantic similarity between two *Learning Outcomes* from course description documents. The approach taken to solve this problem is first treating the course objectives as natural language sentences and then introducing domain specific statistics to calculate the simialrity. A separate article will be dedicated to analyze Learning Objectives extracted from different Course Descriptions.

The next section reviews some related work. Section 3 elaborates the whole methodology step by step. Section 4 explains the idea of traversal in a lexical database along with an illustrative example in detail. Section 5 contains the result of the algorithm for the 65 noun word pairs from R&G [16] and the results of the proposed algorithm sentence similarity for the sentence pairs in pilot data set [26]. Section 6 discusses the results obtained and compares it with previous methodologies. It also explains the performance of the algorithm. Finally, section 7 presents the outcomes in brief and draws the conclusion.

2 RELATED WORK

The recent work in the area of natural language processing has contributed valuable solutions to calculate the semantic

A. Pawar and V. Mago are with the Department of Computer Science, Lakehead University, Thunder Bay, ON, P7B 5E1.
 E-mail: {apawar1,7mago}@lakeheadu.ca

^{1.} This work has been submitted to the IEEE for possible publication. Copyright may be transferred without notice, after which this version may no longer be accessible.

IEEE TRANSACTIONS ON KNOWLEDGE AND DATA ENGINEERING

similarity between words and sentences. This section reviews some related work to investigate the strengths and limitations of previous methods and to identify the particular difficulties in computing semantic similarity. Related works can roughly be classified into following major categories:

- Word co-occurrence methods
- Similarity based on a lexical database
- Method based on web search engine results

Word co-occurrence methods are commonly used in Information Retrieval (IR) systems [17]. This method has word list of meaningful words and every query is considered as a document. A vector is formed for the query and for documents. The relevant documents are retrieved based on the similarity between query vector and document vector [9]. This method has obvious drawbacks such as:

- It ignores the word order of the sentence.
- It does not take into account the meaning of the word in the context of the sentence.

But it has following advantages:

- It matches documents regardless the size of documents
- It successfully extracts keywords from documents [18]

Using the lexical database methodology, the similarity is computed by using a predefined word hierarchy which has words, meaning, and relationship with other words which are stored in a tree-like structure [14]. While comparing two words, it takes into account the path distance between the words as well as the depth of the *subsumer* in the hierarchy. The subsumer refers to the relative root node concerning the two words in comparison. It also uses a word corpus to calculate the 'information content'of the word which influences the final similarity. This methodology has the following limitations:

- The appropriate meaning of the word is not considered while calculating the similarity, rather it takes the best matching pair even if the meaning of the word is totally different in two distinct sentence.
- The information content of the word form a corpus, differs from corpus to corpus. Hence, final result differs for every corpus.

The third methodology computes *relatedness* based on web search engine results, utilizes the number of search results [19]. This technique doesn't necessarily give the similarity between words as words with opposite meaning frequently occur together on the web pages, hence influencing the final similarity index. We have implemented the methodology to calcuate the Google Similarity Distance [20]. The search engines that we used for this study are Google and Bing. The results obtained from this method are not encouraging for both the search engines.

Overall, above-mentioned methods compute the semantic similarity without considering the context of the word according to the sentence. The proposed algorithm addresses aforementioned issues by disambiguating the words in sentences and forming semantic vectors dynamically for the compared sentences and words.

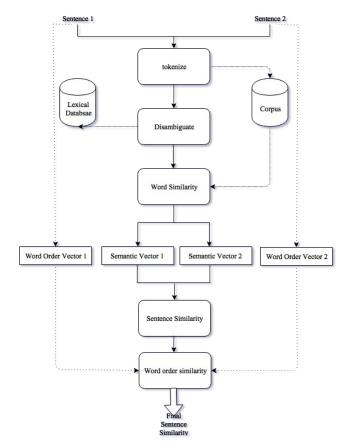


Fig. 1. Proposed sentence similarity methodology

3 THE PROPOSED METHODOLOGY

The proposed methodology considers the text as a sequence of words and deals with all the words in sentences separately according to their semantic and syntactic structure. The information content of the word is related to the frequency of the meaning of the word in a lexical database or a corpus. The method to calculate the semantic similarity between two sentences is divided into four parts:

- Word similarity
- Sentence similarity
- Word order similarity

Fig. 1 depicts the procedure to calculate the similarity between two sentences. Unlike other existing methods that use the fixed structure of vocabulary, the proposed method uses a lexical database to compare the appropriate meaning of the word. A semantic vector is formed for each sentence which contains the weight assigned to each word for every other word from the second sentence in comparison. This step also takes into account the information content of the word, for instance, word frequency from a standard corpus. Semantic similarity is calculated based on two semantic vectors. An order vector is formed for each sentence which considers the syntactic similarity between the sentences. Finally, semantic similarity is calculated based on semantic vectors and order vectors. The following section further describes each of the steps in more details. >>> for syn in wordnet.synsets('bank'): ... print syn,syn.definition() ... Synset('bank.n.01') sloping land (especially the slope beside a body of water) Synset('bank.n.01') a long ridge or pile Synset('bank.n.03') a long ridge or pile Synset('bank.n.04') an arrangement of similar objects in a row or in tiers Synset('bank.n.04') an arrangement of similar objects in a row or in tiers Synset('bank.n.05') a supply or stock held in reserve for future use (especially in emergencies) Synset('bank.n.06') the funds held by a gambling house or the dealer in some gambling games Synset('bank.n.06') a slope in the turn of a road or track; the outside is higher than the inside in order to reduce the effects of centrifugal force Synset('bank.n.02') a container (usually with a slot in the top) for keeping money at home Synset('bank.n.02') a building in which the business of banking transacted Synset('bank.n.09') a building in which the business of banking transacted Synset('bank.n.09') a building in which the business of banking transacted Synset('bank.v.01') tip laterally Synset('bank.v.02') enclose with a bank Synset('bank.v.03') do business with a bank or keep an account at a bank Synset('bank.v.03') do business with a bank or keep an account at a bank Synset('bank.v.05') be in the banking business Synset('bank.v.05') be in the bank or count at a bank Synset('bank.v.05') be in the bank or count Synset('bank.v.05') be in the bank account Synset('bank.v.07') cover with ashes so to control the rate of burning Synset('bank.v.01') have confidence or faith in

Fig. 2. Synsets for the word: bank

3.1 Word Similarity

The proposed method uses the sizeable lexical database for the English language, WordNet [21], from the Princeton University. Following are the steps involved in computing word similarity:

3.1.1 Identifying words for comparison

Before calculating the semantic similarity between words, it is essential to determine the words for comparison. We use word tokenizer and 'parts of speech tagging technique'as implemented in natural language processing toolkit, NLTK [22]. This step filters the input sentence and tags the words into their 'part of speech'(POS) and labels them accordingly. As discussed in section 2, WordNet has path relationships between noun-noun and verb-verb only. Such relationships are absent in WordNet for the other parts of speeches. Hence, it is not possible to get a numerical value that represents the link between other parts of speeches except nouns and verbs. Therefore, to reduce the time and space complexity of the algorithm, we only consider nouns and verbs to calculate the similarity.

Example: 'A voyage is a long journey on a ship or in a spacecraft'

Table 1 represents the words and corresponding parts of speeches. The parts of speeches are as per the Penn Treebank [23].

3.1.2 Associating word with a sense

The primary structure of the WordNet is based on *synonymy*. Every word has some synsets according to the meaning of the word in the context of a statement. For example, word: 'bank.' Fig. 2 represents all the synsets for the word 'bank'. The distance between *synsets* in comparison varies as we change the meaning of the word.

Consider an example where we calculate the shortest path distance between words 'river' and 'bank.' WordNet has only one synset for the word 'river'. We will calculate the path distance between synset of 'river' and three synsets of word 'bank'. Table 2 represents the synsets and corresponding definitions for the words 'bank' and 'river'.

Shortert distances for synset pairs are represented in Table 3. When comparing two sentences, we have many such word pairs which have multiple synsets. Therefore,

TABLE 1 Parts of speeches

Word	Part of Speech
A	DT - Determiner
voyage	NN - Noun
is	VBZ - Verb
a	DT - Determiner
long	JJ - Adjective
journey	NN - Noun
on	IN - Preposition
a	DT - Determiner
ship	NN - Noun
or	CC - Coordinating conjunction
in	IN - Prepostion
a	DT - Determiner
spacecraft	NN - Noun

TABLE 2 Synsets and corresponding definitions from WordNet

Synset	Definition
Synset('river.n.01')	a large natural stream of water (larger than a creek)
Synset('bank.n.01')	sloping land (especially the slope beside a body of water)
Synset('bank.n.09')	a building in which the business of banking transacted
Synset('bank.n.06')	the funds held by a gam- bling house or the dealer in some gambling games

TABLE 3 Synsets and corresponding shortest path distances from WordNet

Synset Pair	Shortest Path Distance
Synset('river.n.01') - Synset('bank.n.01')	8
Synset('river.n.01') - Synset('bank.n.09')	10
Synset('river.n.01') - Synset('bank.n.06')	11

not considering the proper synset in context of the sentence, could introduce errors at the early stage of similarity calculation. Hence, sense of the word affects significantly on the overall similarity measure. Identifying sense of the word is part of the 'word sense disambiguation' research area. We use 'max similarity' algorithm, Eq. (1), to perform word sense disambiguation [24] as implemented in Pywsd, an NLTK based Python library [25].

$$argmax_{synset(a)}(\sum_{i}^{n}max_{synset(i)}(sim(i,a))$$
 (1)

3.1.3 Shortest path distance between synsets

The following example explains in detail the methodolgy used to calculate the shortest path distance.

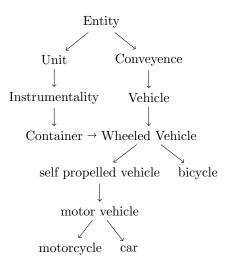


Fig. 3. Hierarchical structure from WordNet

Referring to Fig. 3, consider words:

w1 = motorcycle and w2 = car

We are referring to *Synset('motorcycle.n.01')* for 'motorcycle' and ('*car.n.01'*) for 'car'.

The traversal path is : motorcycle \rightarrow motor vehicle \rightarrow car. Hence, the shortest path distance between motorcycle and car is 2. In WordNet, the gap between words increases as similarity decreases. We use the previously established monotonically decreasing function [14]:

$$f(l) = e^{-\alpha l} \tag{2}$$

where *l* is the shortest path distance and α is a constant. The selection of exponential function is to ensure that the value of *f*(*l*) lies between 0 to 1.

3.1.4 Hierarchical distribution of words

In WordNet, the primary relationship between the synsets is the super-subordinate relation, also called *hyperonymy*, *hyponymy* or *ISA* relation [21]. This relationship connects the general concept synsets to the synsets having specific characteristics. For example, Table 4 represents vehicle and its *hyponyms*.

The hyponyms of 'vehicle' have more specific properties and represent the particular set, whereas 'vehicle' has general properties. Hence, words at the upper layer of the

TABLE 4 Synset and corresponding hyponyms from WordNet

Synset	Hyponyms	
Synset('vehicle.n.01')	Synset('bumper_car.n.01')	
	Synset('craft.n.02')	
	Synset('military_vehicle.n.01')	
	Synset('rocket.n.01')	
	Synset('skibob.n.01')	
	Synset('sled.n.01')	
	Synset('steamroller.n.02')	
	Synset('wheeled_vehicle.n.01')	

hierarchy have more general features and less semantic information, as compared to words at the lower layer of hierarchy [14].

Hierarchical distance plays an important role when the path distances between word pairs are same. For instance, referring to Fig. 3, consider following word pairs:

car - motorcycle and *bicycle - self_propelled_vehicle*.

The shortest path distance between both the pairs is 2, but the pair *car* - *motorcycle* has more semantic information and specific properties than *bicycle* - *self_propelled_vehicle*. Hence, we need to scale up the similarity measure if the word pair *subsume* words at the lower level of the hierarchy and scale down if they subsume words at the upper level of the hierarchy. To include this behavior, we use previously established function [14]:

$$g(h) = \frac{e^{\beta h} - e^{-\beta h}}{e^{\beta h} + e^{-\beta h}}$$
(3)

For WordNet, the optimal values of α and β are 0.2 and 0.45 respectively as reported previously [8].

3.2 Information content of the word

The meaning of the word differs as we change the domain of operation. We can use this behavior of natural language to make the similarity measure domain-specific. Aforementioned is an optional part of the algorithm. It is used to influence the similarity measure if the domain operation is predetermined. To illustrate the *Information Content* of the word in action, consider the word: *bank*. The most frequent meaning of the word *bank* in the context of Potamology (the study of rivers) is *sloping land (especially the slope beside a body of water)*. The most frequent meaning of the word *bank* in the context of Economics would be *a financial institution that accepts deposits and channels the money into lending activities*.

Used along with the *Word Disambiguation Approach* described in section 3.1.2, the final similarity of the word would be different for every corpus. The corpus belonging to particular domain works as supervised learning data for the algorithm. We first disambiguate the whole corpus to get the sense of the word and further calculate the frequency of the particular sense. These statistics for the corpus work as the *knowledge base* for the algorithm. Fig. 4 represents the steps involved in the analysis of corpus statistics.

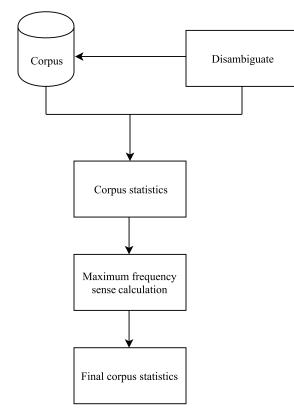


Fig. 4. Corpus statistics calculation diagram

3.3 Sentences' semantic similarity

As Li [14] states, the meaning of the sentence is reflected by the words in the sentence. Hence, we can use the semantic information from section 3.1 and section 3.2 to calculate the final similarity measure. Previously established methods to estimate the semantic similarity between sentences, use the static approaches like using a precompiled list of words and phrases. The problem with this technique is the precompiled list of words and phrases doesn't necessarily reflect the correct semantic information in the context of compared sentences.

The dynamic approach includes the formation of joint word vector which compiles words from sentences and use it as a baseline to form individual vectors. This method introduces inaccuracy for the long sentences and the paragraphs containing multiple sentences.

Unlike these methods, our method forms the semantic value vectors for the sentences and aims to keep the size of the semantic value vector minimum. Formation of semantic vector begins after the section 3.1.2. This approach avoids overhead involved to form semantic vectors separately unlike done in previously discussed methods. Also, we eliminate prepositions, conjunctions and interjections in this stage. Hence, these connectives are automatically eliminated from the semantic vector. We determine the size of the vector, based on the number of tokens from section 3.1.2. Every unit of the semantic vector is initialized to null to void the foundational effect. Initializing semantic vector to a unit positive value discards the negative/null effects, and overall semantic similarity will be a reflection of most similar words in the sentences. Let's see an example.

S1= "A jewel is a precious stone used to decorate valuable things that you wear, such as rings or necklaces." *S2*= "A gem is a jewel or stone that is used in jewellery."

List of tagged words for S1: [('jewel', Synset('jewel.n.01')), Synset('jewel.n.02')], [('stone', Synset('stone.n.02')), Synset('stone.n.13')], [('used', Synset('use.v.03')), Synset('use.v.06')], [('decorate', Synset('decorate.v.01')), Synset('dress.v.09')], [('valuable', Synset('valuable.a.01')), Synset('dress.v.09')], [('things', Synset('thing.n.04')), Synset('thing.n.12')], [('wear', Synset('thing.n.04')), Synset('wear.v.09')], [('rings', Synset('ring.n.08')), Synset('band.n.12')], [('necklaces', Synset('necklace.n.01')), Synset('necklace.n.01')]

Length of list of tagged words for S1:9

List of tagged words for *S2*:

[('gem', Synset('jewel.n.01')), Synset('jewel.n.01')], [('jewel', Synset('jewel.n.01')), Synset('jewel.n.02')], [('stone', Synset('gem.n.02')), Synset('stone.n.13')], [('used', Synset('use.v.03')), Synset('use.v.06')] [('jewellery', Synset('jewelry.n.01')), Synset('jewelry.n.01')]

Length of list of tagged words for S2: 5

We eliminate words like *a*, *is*, *to*, *that*, *you*, *such*, *as*, *or*; hence further reducing the computing overhead. The formed semantic vectors contain semantic information concerning all the words from both the sentences. For example, the semantic vector for *S1* is:

V1 = [0.99742103, 0.90118787, 0.42189901, 0.0, 0.0, 0.40630945, 0.0, 0.59202, 0.81750916]

Vector *V1* has semantic information from *S1* as well as from *S2*. Similarly, vector *V2* also has semantic information from *S1* and *S2*. To establish a similarity value using two vectors, we use the magnitude of the normalized vectors.

$$S = ||V1||.||V2|| \tag{4}$$

We make this method adaptable to longer sentences by introducing a variable(ζ) which will be dynamically calculated at runtime. With the utilization of ζ this method can also be used to compare paragraphs with multiple sentences.

3.3.1 Determination of ζ

The words with maximum similarity have more impact on the magnitude of the vector. Using this property, we establish ζ for the sentences in comparison. According to Rubinstein 1965, the benchmark synonymy value of two words is 0.8025 [16]. Using this as a determination standard, we calculate all the cells from *V1* and *V2* with the value greater than 0.8025. ζ is given by:

$$\zeta = sum(C1, C2)/\gamma \tag{5}$$

where C1 is count of valid elements in V1 and C2 is count of valid cells in V2. γ is set to 1.8 to limit the value of

similarity in the range of 0 to 1. Now, using Eq. 4 and Eq. 5, we establish similarity as:

$$Sim = S/\zeta$$
 (6)

Algorithm 1 Semantic similarity between sentences

1:	procedure SENTENCE_SIMILARITY	
2:	S1 - list of tagged tokens \leftarrow disambiguate	
3:	S2 - list of tagged tokens \leftarrow disambiguate	
4:	vector_length \leftarrow max(length(S1),length(S2))	
5:	$V1, V2 \leftarrow vector_length(null)$	
6:	$V1, V2 \leftarrow vector_length(word_similarity(S1,S2))$	
7:	$\zeta=0$	
8:	while S1_list_of_tagged_tokens do	
9:	if word_similarity_value	>
	benchmark_similarity_value then	
10:	$C1 \leftarrow C1 + 1$	
11:	<pre>while S2_list_of_tagged_tokens do</pre>	
12:	if word_similarity_value	>
	benchmark_similarity_value then	
13:	$C2 \leftarrow C2 + 1$	
14:	$\zeta \leftarrow sum(C1, C2)/\gamma$	
15:	$S \leftarrow V1 . V2 $	
16:	if $sum(C1, C2) = 0$ then	
17:	$\zeta \leftarrow vector_length/2$	
18:	$Sim \leftarrow S/\zeta$	

3.4 Word Order Similarity

Along with semantic nature of the sentences, we need to consider the syntactic structure of the sentences too. The word order similarity, simply put, is the aggregation of comparisons of word indices in two sentences. The semantic similarity approach based on words and the lexical database doesn't take into account the grammar of the sentence. Li [14] assigns a number to each word in the sentence and forms a word order vector according to their occurrence and similarity. They also consider the semantic similarity value of words to decide the word order vector. If a word from sentence 1 is not present in sentence 2, the number assigned to the index of this word in word order vector corresponds to the word with maximum similarity. This case is not valid always and introduces errors in the final semantic similarity index. For the methods which calculate the similarity by chunking the sentence into words, it is not always necessary to decide the word order similarity. For such techniques, the word order similarity actually matters when two sentences contain same words in different order. Otherwise, if the sentences contain different words, the word order similarity should be an optional construct. In the entirely different sentences, word order similarity doesn't impact on the large scale. For such sentences, the impact of word order similarity is negligible as compared to the semantic similarity. Hence, in our approach, we implement word order similarity as an optional feature. Consider following classical example:

• *S1*: A quick brown dog jumps over the lazy fox.

S2: A quick brown fox jumps over the lazy dog.

The edge-based approach using lexical database will produce a result showing both *S1* and *S2* are same, but since the words appear in a different order we should scale down the overall similarity as they represent different meaning. We start with the formation of vectors *V1* and *V2* dynamically for sentences *S1* and *S2* respectively. Initialization of vectors is performed as explained in section 3.3. Instead of forming joint word set, we treat sentences relatively to keep the size of vector minimum.

The process starts with the sentence having maximum length. Vector V1 is formed with respect to sentence 1 and cells in V1 are initialized to index values of words in S1 beginning with 1. Hence V1 for S1 is:

$$V1 = [1, 2, 3, 4, 5, 6, 7, 8, 9]$$

Now, we form V2 concerning S1 and S2. To form V2, every word from S2 is compared with S1. If the word from S2 is absent in S1, then the cell in V2 is filled with the index value of the word in sentence S2. If the word from S2 matches with a word from S1, then the index of the word from S1 is filled in V2.

In the above example, consider words 'fox' and 'dog' from sentence 2. The word 'fox' from S2 is present in S1 at the index 9. Hence, entry for 'fox' in V2 would be 9. Similarly, the word 'dog' form S2 is present in the S1 at the index 4. Hence, entry for 'dog' in V2 would be 9. Following the same procedure for all the words, we get V2 as:

$$V2 = [1, 2, 3, 9, 5, 6, 7, 8, 4]$$

Finally, word order similarity is given by:

$$W_s = ||V1 - V2|| / ||V1 * V2|| \tag{7}$$

In this case, W_s is 0.067091.

4 IMPLEMENTATION USING SEMANTIC NETS

The database used to implement the proposed methodology is WordNet and statistical information from WordNet is used calculate the information content of the word. To test the behavior with an external corpus, a small compiled corpus is used. The corpus contained ten sentences belonging to 'Chemistry' domain. This section describes the prerequisites to implement the method.

4.1 The Database - WordNet

WordNet is a lexical semantic dictionary available for online and offline use, developed and hosted at Princeton. The version used in this study is WordNet 3.0 which has 117,000 synonymous sets, *Synsets*. Synsets for a word represent the possible meanings of the word when used in a sentence. WordNet currently has synset structure for nouns, verbs, adjectives and adverbs. These lexicons are grouped separately and do not have interconnections; for instance, nouns and verbs are not interlinked.

The main relationship connecting the synsets is the supersubordinate(ISA-HASA) relationship. The relation becomes more general as we move up the hierarchy. The root node of all the noun hierarchies is 'Entity'. Like nouns, verbs are arranged into hierarchies as well.

4.1.1 Shortest path distance and hierarchical distances from WordNet

The WordNet relations connect the same parts of speeches. Thus, it consists of four subnets of nouns, verbs, adjectives and adverbs respectively. Hence, determining the similarity between cross-domains is not possible.

The shortest path distance is calculated by using the treelike hierarchical structure. To figure the shortest path, we climb up the hierarchy from both the synsets and determine the meeting point which is also a synset. This synset is called *subsumer* of the respective synsets. The shortest path distance equals the hops from one synset to another.

We consider the position of subsumer of two synsets to determine the hierarchical distance. Subsumer is found by using the *hyperonymy* (ISA) relation for both the synsets. The algorithm moves up the hierarchy until a common synset is found. This common synset is the subsumer for the synsets in comparison. A set of hypernyms is formed individually for each synset and the intersection of sets contains the subsumer. If the intersection of these sets contain more than one synset, then the synset with the shortest path distance is considered as a subsumer.

4.1.2 The Information content of the word

For general purposes, we use the statistical information from WordNet for the information content of the word. WordNet provides the frequency of each synset in the WordNet corpus. This frequency distribution is used in the implementation of section 3.2.

4.1.3 Illustrative example

This section explains in detail the steps involved in the calculation of semantic similarity between two sentences.

- *S1*: A gem is a jewel or stone that is used in jewellery.
- *S2*: A jewel is a precious stone used to decorate valuable things that you wear, such as rings or necklaces.

Following segment contains the parts of speeches and corresponding synsets used to determine the similarity. For *S1* the tagged words are:

Synset('jewel.n.01') : a precious or semiprecious stone incorporated into a piece of jewelry

Synset('jewel.n.01') : a precious or semiprecious stone incorporated into a piece of jewelry

Synset('gem.n.02') : a crystalline rock that can be cut and polished for jewelry

Synset('use.v.03') : use up, consume fully

Synset('jewelry.n.01') : an adornment (as a bracelet or ring or necklace) made of precious metals and set with gems (or imitation gems)

For S2 the tagged words are:

Synset('jewel.n.01') : a precious or semiprecious stone incorporated into a piece of jewelry

Synset('stone.n.02') : building material consisting of a piece of rock hewn in a definite shape for a special purpose Synset('use.v.03') : use up, consume fully

TABLE 5 L1 compared with L2

Words	Similarity
gem - jewel	0.908008550956
gem - stone	0.180732071642
gem - used	0.0
gem - decorate	0.0
gem - valuable	0.0
gem - things	0.284462910289
gem - wear	0.0
gem - rings	0.485032351325
gem - necklaces	0.669319889871
jewel - jewel	0.997421032224
jewel - stone	0.217431543606
jewel - used	0.0
jewel - decorate	0.0
jewel - valuable	0.0
jewel - things	0.406309448212
jewel - wear	0.0
jewel - rings	0.456849659596
jewel - necklaces	0.41718607131
stone - jewel	0.475813717007
stone - stone	0.901187866267
stone - used	0.0
stone - decorate	0.0
stone - valuable	0.0
stone - things	0.198770510639
stone - wear	0.0
stone - rings	0.100270000776
stone - necklaces	0.0856785820827
used - jewel	0.0
used - stone	0.0
used - used	0.42189900525
used - decorate	0.0
used - valuable	0.0
used - things	0.0
used - wear	0.0
used - rings	0.0
used - necklaces	0.0
jewellery - jewel	0.509332774797
jewellery - stone	0.220266070205
jewellery - used	0.0
jewellery - decorate	0.0
jewellery - valuable	0.0
jewellery - things jewellery - wear	0.346687374295
jewellery - wear	0.0
jewellery - rings	0.592019999822
jewellery - necklaces	0.81750915958

Synset('decorate.v.01') : make more attractive by adding ornament, colour, etc.

Synset('valuable.a.01') : having great material or monetary value especially for use or exchange

Synset('thing.n.04') : an artifact

Synset('wear.v.01') : be dressed in

Synset('ring.n.08') : jewelry consisting of a circlet of precious metal (often set with jewels) worn on the finger

Synset('necklace.n.01') : jewelry consisting of a cord or chain (often bearing gems) worn about the neck as an ornament (especially by women)

After identifying the synsets for comparison, we find the shortest path distances between all the synsets and take the best matching result to form the semantic vector. The intermediate list is formed which contains the words and the identified synsets. L1 and L2 below represent the intermediate lists.

TABLE 6 L2 compared with L1

Words	Similarity
jewel - gem	0.908008550956
jewel - jewel jewel - stone	0.997421032224
jewel - stone	0.475813717007
jewel - used	0.0
jewel - jewellery	0.509332774797
stone - gem	0.180732071642
stone - jewel	0.217431543606
stone - stone	0.901187866267
stone - used	0.0
stone - jewellery	0.220266070205
used - gem	0.0
used - jewel	0.0
used - stone	0.0
used - used	0.42189900525
used - jewellery	0.0
decorate - gem	0.0
decorate - jewel	0.0
decorate - stone	0.0
decorate - used	0.0
decorate - jewellery	0.0
valuable - gem	0.0
valuable - jewel	0.0
valuable - stone	0.0
valuable - used	0.0
valuable - jewellery	0.0
things - gem	0.284462910289
things - jewel	0.406309448212
things - stone	0.198770510639
things - used	0.0
things - jewellery	0.346687374295
wear - gem	0.0
wear - gem wear - jewel	0.0
wear - stone	0.0
wear - used	0.0
wear - jewellery	0.0
rings - gem	0.485032351325
rings - jewel	0.456849659596
rings - stone	0.100270000776
rings - used	0.0
rings - jewellery	0.592019999822
necklaces - gem	0.669319889871
necklaces - gem necklaces - jewel	0.41718607131
necklaces - stone	0.0856785820827
necklaces - used	0.0
necklaces - jewellery	0.81750915958
,	

L1: [('gem', Synset('jewel.n.01'))], [('jewel', Synset('jewel.n.01'))], [('stone', Synset('gem.n.02'))], [('used', Synset('use.v.03'))], [('jewellery', Synset('jewelry.n.01'))]

L2: [('jewel', Synset('jewel.n.01'))], [('stone', Synset('stone.n.02'))], [('used', Synset('use.v.03'))], [('decorate', Synset('decorate.v.01'))], [('valuable', Synset('valuable.a.01'))], [('things', Synset('thing.n.04'))], [('wear', Synset('wear.v.01'))], [('rings', Synset('ring.n.08'))], [('necklaces', Synset('necklace.n.01'))]

Now we begin to form the semantic vectors for S1 and S2 by comparing every synset from L1 with every synset from L2. The intermediate step here is to determine the size of semantic vector and initialize it to null. In this example, the size of the semantic vector is 9 by referring to the method explained in section 3.3. The following part

TABLE 7 Linear regression parameter values for proposed methodology

0.017742354112473213
0.87536955005374539
1.4816200698817255e-21
0.058665976202757132

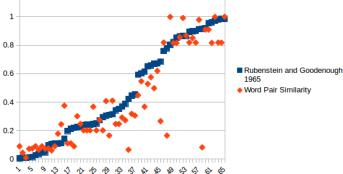


Fig. 5. Perfomance of word similarity method vs Standard by Rubenstein and Goodenough

contains the cross comparison of *L*1 and *L*2.

Cross-comparison with all the words from *S1* and *S2* is essential because if a word from statement *S1* best matches with a word from *S2*, does not necessarily mean that it would be true if the case is reversed. This scenario can be observed with the words *jewel* from Table 5 and *things* from Table 6. *things* best matches with *jewel* with index of 0.4063 whereas *jewel* from Table 5 best matches with *jewel* from Table 6.

After getting the similarity values for all the word pairs, we need to determine an index entry for the semantic vector. The entry in the semantic vector for a word is the highest similarity value from the comparison with the words from other sentence. For instance, for the word *gem*, from Table 5, the corresponding semantic vector entry is 0.90800855 as it is the maximum of all the compared similarity values. Hence, we get *V1* and *V2* as following:

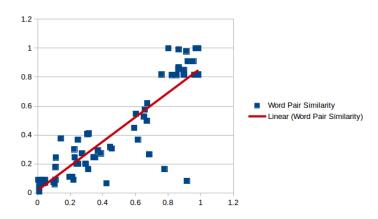


Fig. 6. Linear Regression model word similarity method against Standard by Rubenstein and Goodenough

TABLE 8 Rubenstein and Goodenough Vs Lee2014 Vs Proposed Algorithm Similarity

R&GNo	R&Gpair	R&G Similarity	Lee2014	Proposed Algorithm Simi- larity
1	cord smile	0.005	0.01	0.0899021679
2	noon string	0.003	0.005	0.0440401486
3	rooster voyage	0.01	0.0125	0.010051669
4	fruit furnace	0.0125	0.0475	0.0720444643
5	autograph shore	0.0125	0.005	0.0742552483
6	automobile wizard	0.0275	0.003	0.0906955651
7	mound stove	0.035	0.005	0.0656419906
8	grin implement	0.045	0.005	0.0899021679
9	asylum fruit	0.0475	0.005	0.0720444643
10	asylum monk	0.0975	0.0375	0.0757289762
10	graveyard madhouse	0.105	0.0225	0.0607950554
11 12	boy rooster	0.105	0.0225	0.0907164485
12	glass magician	0.11	0.1075	0.1782144411
13	cushion jewel	0.1125	0.0525	0.2443794293
15	monk slave	0.1425	0.045	0.3750880747
16	asylum cemetery	0.1975	0.045	0.1106378337
17	coast forest	0.2125	0.0475	0.1106378337
17 18	grin lad	0.2125	0.0475	0.0899021679
18	shore woodland	0.225	0.0825	0.3011198804
20	monk oracle	0.225	0.0825	0.2464473057
20 21		0.2275	0.0425	0.2464473057
21 22	boy sage	0.2425	0.0425	0.2017/39882
22 23	automobile cushion mound shore	0.2425	0.02	0.2018466921
23	lad wizard	0.2425	0.0325	0.3673305438
24 25		0.2475	0.0325	0.36/3305438
25	forest graveyard food rooster	0.2725	0.065	0.2013952767
27 28	cemetery woodland	0.295 0.305	0.0375 0.02	0.2015952767 0.4075214431
28	shore voyage bird woodland	0.31	0.0125	
	coast hill	0.315		0.1651985693
30		0.315	0.1 0.05	0.4103617321
31	furnace implement			0.2464473057
32	crane rooster	0.3525	0.02	0.2465928735
33	hill woodland	0.37	0.145	0.2918421392
34	car journey	0.3875	0.0725	0.2730713984
35	cemetery mound	0.4225	0.0575	0.0656419906
36	glass jewel	0.445	0.1075	0.3176716099
37	magician oracle	0.455	0.13	0.3057403627
38	crane implement	0.5925	0.185	0.4486585394
39	brother lad	0.6025	0.1275	0.5462290271
40	sage wizard	0.615	0.1525	0.3675115617
41	oracle sage	0.6525	0.2825	0.5279307332
42	bird cock	0.6575	0.035	0.5750838807
43	bird crane	0.67	0.1625	0.4978503715
44	food fruit	0.6725	0.2425	0.6196075053
45	brother monk	0.685	0.045	0.2664571358
46	asylum madhouse	0.76	0.215	0.8185286992
47	furnace stove	0.7775	0.3475	0.1651985693
48	magician wizard	0.8025	0.355	0.9985079423
49	hill mound	0.8225	0.2925	0.8148010746
50	cord string	0.8525	0.47	0.8148010746
51	glass tumbler	0.8625	0.1375	0.8561402541
52	grin smile	0.865	0.485	0.9910074537
53	serf slave	0.865	0.4825	0.8673305438
54	journey voyage	0.895	0.36	0.8185286992
55	autograph signature	0.8975	0.405	0.8499457067
56	coast shore	0.9	0.5875	0.8179120223
57	forest woodland	0.9125	0.6275	0.9780261147
58	implement tool	0.915	0.59	0.0822919486
59	cock rooster	0.92	0.8625	0.9093502924
60	boy lad	0.955	0.58	0.9093502924
61	cushion pillow	0.96	0.5225	0.8157293861
62	cemetery graveyard	0.97	0.7725	0.9985079423
63	automobile car	0.98	0.5575	0.8185286992
64	gem jewel	0.985	0.955	0.8175091596
65	midday noon	0.985	0.6525	0.9993931059

TABLE 9 Proposed Algorithm Similarity Vs Islam2008 Vs Li2006

R&G No	R&G pair	Proposed Algorithm Simi- larity	A.Islam2008	Lietal.2006
1	cord smile	0.0899021679	0.06	0.33
5	autograph shore	0.0742552483	0.11	0.29
9	asylum fruit	0.0720444643	0.07	0.21
12	boy rooster	0.0907164485	0.16	0.53
17	coast forest	0.1106378337	0.26	0.36
21	boy sage	0.2017739882	0.16	0.51
25	forest graveyard	0.2015952767	0.33	0.55
29	bird woodland	0.1651985693	0.12	0.33
33	hill woodland	0.2918421392	0.29	0.59
37	magician oracle	0.3057403627	0.2	0.44
41	oracle sage	0.5279307332	0.09	0.43
47	furnace stove	0.1651985693	0.3	0.72
48	magician wizard	0.9985079423	0.34	0.65
49	hill mound	0.8148010746	0.15	0.74
50	cord string	0.8148010746	0.49	0.68
51	glass tumbler	0.8561402541	0.28	0.65
52	grin smile	0.9910074537	0.32	0.49
53	serf slave	0.8673305438	0.44	0.39
54	journey voyage	0.8185286992	0.41	0.52
55	autograph signature	0.8499457067	0.19	0.55
56	coast shore	0.8179120223	0.47	0.76
57	forest woodland	0.9780261147	0.26	0.7
58	implement tool	0.0822919486	0.51	0.75
59	cock rooster	0.9093502924	0.94	1
60	boy lad	0.9093502924	0.6	0.66
61	cushion pillow	0.8157293861	0.29	0.66
62	cemetery graveyard	0.9985079423	0.51	0.73
63	automobile car	0.8185286992	0.52	0.64
64	gem jewel	0.8175091596	0.65	0.83
65	midday noon	0.9993931059	0.93	1

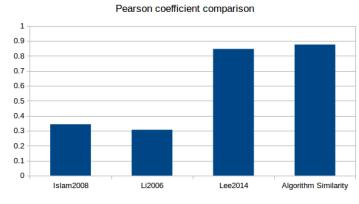


Fig. 7. Comparison of linear regressions from various algorithms with $\mathsf{R\&G1965}$

Linear regression model - Mean Human Similarity against Algorithm Sentence Similarity

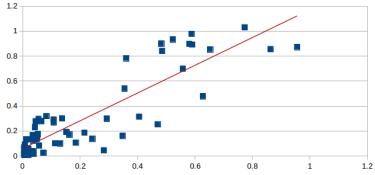


Fig. 8. Linear regression model- Mean Human Similarity against Algorithm Sentence Similarity

- V1= [0.90800855, 0.99742103, 0.90118787, 0.42189901, 0.81750916, 0.0, 0.0, 0.0, 0.0]
- V2= [0.99742103, 0.90118787, 0.42189901, 0.0, 0.0, 0.40630945, 0.0, 0.59202, 0.81750916]

The intermediate step here is to calculate the dot product of the magnitude of normalized vectors: *V1* and *V2* as explained in section 3.3.

S = 3.31974454153

The following segment explains the determination of ζ with reference to section 3.3.1.

C1 for V1 is 4. C2 for V2 is 3. Hence, ζ is (4+3)/1.8 = 3.89.

Now, the final similarity is *Similarity* = S/ζ = 3.31974454153/3.89 = 0.8534.

5 EXPERIMENTAL RESULTS

To evaluate the algorithm, we used a standard dataset which has 65 noun pairs originally measure by Rubenstein and Goodenough [16]. The data has been used in many investigations over the years and has been established as a stable source of the semantic similarity measure. The word similarity obtained in this experiment is assisted by the standard sentences in Pilot Short Text Semantic Similarity Benchmark Data Set by James O'Shea [26]. The aim of TABLE 10 Sentence Similarity from proposed methodology compared with human mean similarity from Li2006

R&G number	Sentence 1	Sentence 2	Mean Human Similarity	Proposed Algorithm Sentence Similarity
1	Cord is strong, thick string.	A smile is the expression that you have on your face when you are pleased or amused, or when you are being friendly.	0.01	0.0225
2	A rooster is an adult male chicken.	A voyage is a long journey on a ship or in a spacecraft.	0.005	0.2593
3	Noon is 12 o'clock in the middle of the day.	String is thin rope made of twisted threads, used for tying things together or tying up parcels.	0.0125	0.03455
4	Fruit or a fruit is something which grows on a tree or bush and which contains seeds or a stone covered by a substance that you can eat.	A furnace is a container or enclosed space in which a very hot fire is made, for example to melt metal, burn rubbish or produce steam.	0.0475	0.1388
5	An autograph is the signature of someone famous which is specially written for a fan to keep.	The shores or shore of a sea, lake, or wide river is the land along the edge of it.	0.0050	0.0701
6	An automobile is a car.	In legends and fairy stories, a wizard is a man who has magic powers.	0.0200	0.0088
7	A mound of something is a large rounded pile of it.	A stove is a piece of equipment which provides heat, either for cooking or for heating a room.	0.0050	0.4968
8	A grin is a broad smile.	An implement is a tool or other pieces of equipment.	0.0050	0.0099
9	An asylum is a psychiatric hospital.	Fruit or a fruit is something which grows on a tree or bush and which contains seeds or a stone covered by a substance that you can eat.	0.0050	0.01456
10	An asylum is a psychiatric hospital.	A monk is a member of a male religious community that is usually separated from the outside world.	0.0375	0.0175
11	A graveyard is an area of land, sometimes near a church, where dead people are buried.	If you describe a place or situation as a madhouse,you mean that it is full of confusion and noise.	0.0225	0.1339
12	Glass is a hard transparent substance that is used to make things such as windows and bottles.	A magician is a person who entertains people by doing magic tricks.	0.0075	0.0911
13	A boy is a child who will grow up to be a man.	A rooster is an adult male chicken.	0.1075	0.2921
14	A cushion is a fabric case filled with soft material, which you put on a seat to make it more comfortable.	A jewel is a precious stone used to decorate valuable things that you wear, such as rings or necklaces.	0.0525	0.1745
15	A monk is a member of a male religious community that is usually separated from the outside world.	A slave is someone who is the property of another person and has to work for that person.	0.0450	0.1394
16	An asylum is a psychiatric hospital.	A cemetery is a place where dead peoples bodies or their ashes are buried.	0.375	0.03398
17	The coast is an area of land that is next to the sea.	A forest is a large area where trees grow close together.	0.0475	0.3658
18	A grin is a broad smile.	A lad is a young man or boy.	0.0125	0.0281
19 20	The shores or shore of a sea, lake, or wide river is the land along the edge of it. A monk is a member of a male religious	Woodland is land with a lot of trees.	0.0825	0.3192
20	community that is usually separated from the outside world.	In ancient times, an oracle was a priest or priestess who made statements about future events or about the truth.	0.1125	0.1011
21	A boy is a child who will grow up to be a man.	A sage is a person who is regarded as being very wise.	0.0425	0.2305
22	An automobile is a car.	A cushion is a fabric case filled with soft material, which you put on a seat to make it more comfortable.	0.0200	0.0330
23	A mound of something is a large rounded pile of it.	The shores or shore of a sea, lake, or wide river is the land along the edge of it.	0.0350	0.0386
24	A lad is a young man or boy.	In legends and fairy stories, a wizard is a man who has magic powers.	0.0325	0.3939
25	A forest is a large area where trees grow close together.	A graveyard is an area of land, sometimes near a church, where dead people are buried.	0.0650	0.2787
26	Food is what people and animals eat.	A rooster is an adult male chicken.	0.0550	0.2972
27	A cemetery is a place where dead peoples bodies or their ashes are buried.	Woodland is land with a lot of trees.	0.0375	0.1240
28 29	The shores or shore of a sea, lake, or wide river is the land along the edge of it. A bird is a creature with feathers and wings,	A voyage is a long journey on a ship or in a spacecraft. Woodland is land with a lot of trees.	0.0200	0.0304
30	females lay eggs, and most birds can fly. The coast is an area of land that is next to the sea.	A hill is an area of land that is higher than the	0.1000	0.8032
30		land that surrounds it.	0.1000	0.8032
51	A furnace is a container or enclosed space in which a very hot fire is made, for example to melt metal, burn rubbish or produce steam.	An implement is a tool or other piece of equipment.	0.0500	0.1408
32	A crane is a large machine that moves heavy things by lifting them in the air.	A rooster is an adult male chicken.	0.0200	0.0564
33	A hill is an area of land that is higher than the land that surrounds it.	Woodland is land with a lot of trees.	0.1450	0.7619

 TABLE 11

 Sentence Similarity from proposed methodology compared with human mean similarity from Li2006 (Continued from previous page)

R&G Num- ber	Sentence 1	Sentence 2	Mean Human Similarity	Proposed Algorithm Sentence Similarity
34	A car is a motor vehicle with room for a small number of passengers.	When you make a journey, you travel from one place to another.	0.0725	0.02610
35	A cemetery is a place where dead peoples bodies or their ashes are buried.	A mound of something is a large rounded pile of it.	0.0575	0.0842
36	Glass is a hard transparent substance that is used to make things such as windows and bottles.	A jewel is a precious stone used to decorate valuable things that you wear, such as rings or necklaces.	0.1075	0.2692
37	A magician is a person who entertains people by doing magic tricks.	In ancient times, an oracle was a priest or priestess who made statements about future events or about the truth.	0.1300	0.1000
38	A crane is a large machine that moves heavy things by lifting them in the air.	An implement is a tool or other piece of equipment.	0.1850	0.1060
39	Your brother is a boy or a man who has the same parents as you.	A lad is a young man or boy.	0.1275	0.9615
40	A sage is a person who is regarded as being very wise.	In legends and fairy stories, a wizard is a man who has magic powers.	0.1525	0.1920
41	In ancient times, an oracle was a priest or priestess who made statements about future events or about the truth.	A sage is a person who is regarded as being very wise.	0.2825	0.0452
42	A bird is a creature with feathers and wings, females lay eggs, and most birds can fly.	A crane is a large machine that moves heavy things by lifting them in the air.	0.0350	0.1660
43	A bird is a creature with feathers and wings, females lay eggs, and most birds can fly.	A cock is an adult male chicken.	0.1625	0.1704
44	Food is what people and animals eat.	Fruit or a fruit is something which grows on a tree or bush and which contains seeds or a stone covered by a substance that you can eat.	0.2425	0.1379
45	Your brother is a boy or a man who has the same parents as you.	A monk is a member of a male religious community that is usually separated from the outside world.	0.0450	0.2780
46	An asylum is a psychiatric hospital.	If you describe a place or situation as a madhouse, you mean that it is full of confusion and noise.	0.2150	0.1860
47	A furnace is a container or enclosed space in which a very hot fire is made, for example, to melt metal, burn rubbish, or produce steam.	A stove is a piece of equipment which provides heat, either for cooking or for heating a room.	0.3475	0.1613
48	A magician is a person who entertains people by doing magic tricks.	In legends and fairy stories, a wizard is a man who has magic powers.	0.3550	0.5399
49	A hill is an area of land that is higher than the land that surrounds it.	A mound of something is a large rounded pile of it.	0.2925	0.2986
50	Cord is strong, thick string.	String is thin rope made of twisted threads, used for tying things together or tying up parcels.	0.4700	0.2530
51	Glass is a hard transparent substance that is used to make things such as windows and bottles.	A tumbler is a drinking glass with straight sides.	0.1375	0.3016
52	A grin is a broad smile.	A smile is the expression that you have on your face when you are pleased or amused, or when you are being friendly.	0.4850	0.8419
53	In former times, serfs were a class of people who had to work on a particular persons land and could not leave without that persons permission.	A slave is someone who is the property of another person and has to work for that person.	0.4825	0.8896
54	When you make a journey, you travel from one place to another.	A voyage is a long journey on a ship or in a spacecraft.	0.3600	0.7826
55	An autograph is the signature of someone famous which is specially written for a fan to keep.	Your signature is your name, written in your own characteristic way, often at the end of a document to indicate that you wrote the document or that you agree with what it says.	0.4050	0.3146
56	The coast is an area of land that is next to the sea.	The shores or shore of a sea, lake, or wide river is the land along the edge of it.	0.5875	0.9773
57	A forest is a large area where trees grow close together.	Woodland is land with a lot of trees.	0.6275	0.4770
58	An implement is a tool or other pieces of equipment.	A tool is any instrument or simple piece of equipment that you hold in your hands and use to do a particular kind of work.	0.5900	0.8919
59	A cock is an adult male chicken.	A rooster is an adult male chicken.	0.8625	0.8560
60 61	A boy is a child who will grow up to be a man. A cushion is a fabric case filled with soft material, which you put on a seat to make it more comfortable.	A lad is a young man or boy. A pillow is a rectangular cushion which you rest your head on when you are in bed.	0.5800 0.5225	0.8980 0.9340
62	A cemetery is a place where dead peoples bodies or their ashes are buried.	A graveyard is an area of land, sometimes near a church, where dead people are buried.	0.7725	1.0
63	An automobile is a car.	A car is a motor vehicle with room for a small number of passengers.	0.5575	0.7001
64	Midday is 12 oclock in the middle of the day.	Noon is 12 oclock in the middle of the day.	0.9550	0.8726

TABLE 12

Sentence Similarity from proposed methodology compared with human mean similarity from Li2006 (Continued from previous page)

R&G	Sentence 1	Sentence 2	Mean Human	Proposed
Num-			Similarity	Algorithm
ber				Sentence
				Similarity
65	A gem is a jewel or stone that is used in jewellery.	A jewel is a precious stone used to decorate	0.6525	0.8536
		valuable things that you wear, such as rings or		
		necklaces.		

this methodology is to achieve results as close as to the benchmark standard by Rubenstein and Goodenough [16]. The definitions of the words are obtained from the Collins Cobuild dictionary. Our algorithm achieved good Pearson correlation coefficient of 0.8753695501 for word similarity which is cosiderably higher than the existing algorithms.

Fig. 5 represents the results for 65 pairs against the R&G benchmark standard. Fig. 6 represents the linear regression against the standard. The linear regression shows that this algorithm outperforms other similar algorithms. Table 7 shows the values of parameters for linear regression.

5.1 Sentence similarity

Tables 10, 11 and 12 contain the mean human sentence similarity values from Pilot Short Text Semantic Similarity Benchmark Data Set by James O'Shea [26]. As Li [14] explains, when a survey was conducted by 32 participants to establish a measure for semantic similarity, they were asked to mark the sentences, not the words. Hence, word similarity is compared with the R&G [16] whereas sentence similarity is compared with mean human similarity. Our algorithm's sentence similarity achieved good Pearson correlation coefficient of 0.8794 with mean human similarity outperforming previous methods. Li [14] obtained correlation coefficient of 0.816 and Islam [29] obtained correlation coefficient of 0.853. Out of 65 sentence pairs, 5 pairs were eliminated because of their definitions from Collins Cobuild dictionary [27]. The reasons and results are discussed in next section.

6 DISCUSSION

Our algorithm's similarity measure achieved a good Pearson correlation coefficient of 0.8753 with R&G word pairs [16]. This performance outperforms all the previous methods. Table 8 represents the comparison of similarity from proposed method and Lee [28] with the R&G. Table 9 depicts the comparison of algorithm similarity against Islam [29] and Li [14] for the 30 noun pairs and performs better.

For sentence similarity, the pairs 17: coast-forest, 24: ladwizard, 30: coast-hill, 33: hill-woodland and 39: brother-lad are not considered. The reason for this is, the definition of these word pairs have more than one common or synonymous words. Hence, the overall sentence similarity does not reflect the true sense of these word pairs as they are rated with low similarity in mean human ratings. For example, the definition of 'lad' is given as: 'A lad is a young man or boy.' and the definition of 'wizard' is: 'In legends and fairy stories, a wizard is a man who has magic powers.' Both sentences have similar or closely related words such as: 'man-man', 'boy-man' and 'lad-man'. Hence, these pairs affect overall similarity measure more than the actual words compared 'lad-wizard'.

7 CONCLUSIONS

This paper presented an approach to calculate the semantic similarity between two words, sentences or paragraphs. The algorithm initially disambiguates both the sentences and tags them in their parts of speeches. The disambiguation approach ensures the right meaning of the word for comparison. The similarity between words is calculated based on a previously established edge-based approach. The information content from a corpus can be used to influence the similarity in particular domain. Semantic vectors containing similarities between words are formed for sentences and further used for sentence similarity calculation. Word order vectors are also formed to calculate the impact of the syntactic structure of the sentences. Since word order affects less on the overall similarity than that of semantic similarity, word order similarity is weighted to a smaller extent. The methodology has been tested on previously established data sets which contain standard results as well as mean human results. Our algorithm achieved good Pearson correlation coefficient of 0.8753 for word similarity concerning the bechmark standard and 0.8794 for sentence similarity with respect to mean human similarity.

Future work includes extending the domain of algorithm to analyze Learning Objectives from Course Descriptions, incorporating the algorithm with Bloom's taxonomy will also be considered. Analyzing Learning Objectives requires ontologies and relationship between words belonging to the particular field.

ACKNOWLEDGMENTS

We would like to acknowledge the financial support provided by ONCAT(Ontario Council on Articulation and Transfer)through Project Number- 2017-17-LU,without their support this research would have not been possible. We are also grateful to Salimur Choudhury for his insight on different aspects of this project; datalab.science team for reviewing and proofreading the paper.

REFERENCES

- [1] D. Lin *et al.*, "An information-theoretic definition of similarity." in *Icml*, vol. 98, no. 1998, 1998, pp. 296–304.
- [2] A. Freitas, J. Oliveira, S. ORiain, E. Curry, and J. Pereira da Silva, "Querying linked data using semantic relatedness: a vocabulary independent approach," *Natural Language Processing and Information Systems*, pp. 40–51, 2011.

- [3] V. Abhishek and K. Hosanagar, "Keyword generation for search engine advertising using semantic similarity between terms," in *Proceedings of the ninth international conference on Electronic commerce.* ACM, 2007, pp. 89–94.
- [4] C. Pesquita, D. Faria, A. O. Falcao, P. Lord, and F. M. Couto, "Semantic similarity in biomedical ontologies," *PLoS computational biology*, vol. 5, no. 7, p. e1000443, 2009.
- [5] P. W. Lord, R. D. Stevens, A. Brass, and C. A. Goble, "Investigating semantic similarity measures across the gene ontology: the relationship between sequence and annotation," *Bioinformatics*, vol. 19, no. 10, pp. 1275–1283, 2003.
- [6] T. Pedersen, S. V. Pakhomov, S. Patwardhan, and C. G. Chute, "Measures of semantic similarity and relatedness in the biomedical domain," *Journal of biomedical informatics*, vol. 40, no. 3, pp. 288–299, 2007.
- [7] G. Varelas, E. Voutsakis, P. Raftopoulou, E. G. Petrakis, and E. E. Milios, "Semantic similarity methods in wordnet and their application to information retrieval on the web," in *Proceedings of the* 7th annual ACM international workshop on Web information and data management. ACM, 2005, pp. 10–16.
- [8] G. Erkan and D. R. Radev, "Lexrank: Graph-based lexical centrality as salience in text summarization," *Journal of Artificial Intelligence Research*, vol. 22, pp. 457–479, 2004.
- Intelligence Research, vol. 22, pp. 457–479, 2004.
 [9] Y. Ko, J. Park, and J. Seo, "Improving text categorization using the importance of sentences," *Information processing & management*, vol. 40, no. 1, pp. 65–79, 2004.
- [10] C. Fellbaum, WordNet. Wiley Online Library, 1998.
- [11] A. D. Baddeley, "Short-term memory for word sequences as a function of acoustic, semantic and formal similarity," *The Quarterly Journal of Experimental Psychology*, vol. 18, no. 4, pp. 362–365, 1966.
- [12] P. Resnik *et al.*, "Semantic similarity in a taxonomy: An information-based measure and its application to problems of ambiguity in natural language," J. Artif. Intell. Res.(JAIR), vol. 11, pp. 95–130, 1999.
- [13] G. A. Miller and W. G. Charles, "Contextual correlates of semantic similarity," *Language and cognitive processes*, vol. 6, no. 1, pp. 1–28, 1991.
- [14] Y. Li, D. McLean, Z. A. Bandar, J. D. O'shea, and K. Crockett, "Sentence similarity based on semantic nets and corpus statistics," *IEEE transactions on knowledge and data engineering*, vol. 18, no. 8, pp. 1138–1150, 2006.
- [15] J. Jiang and D. W. Conrath, "Semantic similarity based on corpus statistics and lexical taxonomy," arXiv preprint cmp-lg/9709008, 1997.
- [16] H. Rubenstein and J. B. Goodenough, "Contextual correlates of synonymy," *Communications of the ACM*, vol. 8, no. 10, pp. 627– 633, 1965.
- [17] C. T. Meadow, Text information retrieval systems. Academic Press, Inc., 1992.
- [18] Y. Matsuo and M. Ishizuka, "Keyword extraction from a single document using word co-occurrence statistical information," *International Journal on Artificial Intelligence Tools*, vol. 13, no. 01, pp. 157–169, 2004.
- [19] D. Bollegala, Y. Matsuo, and M. Ishizuka, "Measuring semantic similarity between words using web search engines." www, vol. 7, pp. 757–766, 2007.
- [20] R. L. Cilibrasi and P. M. Vitanyi, "The google similarity distance," IEEE Transactions on knowledge and data engineering, vol. 19, no. 3, 2007.
- [21] G. A. Miller, "Wordnet: a lexical database for english," Communications of the ACM, vol. 38, no. 11, pp. 39–41, 1995.
- [22] S. Bird, "Nltk: the natural language toolkit," in *Proceedings of the COLING/ACL on Interactive presentation sessions*. Association for Computational Linguistics, 2006, pp. 69–72.
- [23] M. P. Marcus, M. A. Marcinkiewicz, and B. Santorini, "Building a large annotated corpus of english: The penn treebank," *Computational linguistics*, vol. 19, no. 2, pp. 313–330, 1993.
- [24] T. Pedersen, S. Banerjee, and S. Patwardhan, "Maximizing semantic relatedness to perform word sense disambiguation," University of Minnesota supercomputing institute research report UMSI, vol. 25, p. 2005, 2005.
- [25] L. Tan, "Pywsd: Python implementations of word sense disambiguation (wsd) technologies [software]," https://github.com/alvations/pywsd, 2014.
- [26] J. O'Shea, Z. Bandar, K. Crockett, and D. McLean, "Pilot short text semantic similarity benchmark data set: Full listing and description," *Computing*, 2008.

- [27] J. M. Sinclair, Looking up: An account of the COBUILD project in lexical computing and the development of the Collins COBUILD English language dictionary. Collins Elt, 1987.
- [28] M. C. Lee, J. W. Chang, and T. C. Hsieh, "A grammar-based semantic similarity algorithm for natural language sentences," *The Scientific World Journal*, vol. 2014, 2014.
- [29] A. Islam and D. Inkpen, "Semantic text similarity using corpusbased word similarity and string similarity," ACM Transactions on Knowledge Discovery from Data (TKDD), vol. 2, no. 2, p. 10, 2008.



Atish Pawar Atish received B.E. degree in computer science and engineering with distinction from Walchand Institute of Technology, India in 2014. He worked for Infosys Technologies from 2014 to 2016. He is currently a graduate student at Lakehead University, Canada. His research interests include machine learning, natural language processing, and artificial intelligence. He is a research assistant at DataScience lab at Lakehead University.



Vijay Mago Dr. Vijay. Mago is an Assistant Professor in the Department of Computer Science at Lakehead University in Ontario, where he teaches and conducts research in areas including decision making in multi-agent environments, probabilistic networks, neural networks, and fuzzy logic-based expert systems. Recently, he has diversified his research to include natural Language Processing, big data and cloud computing. Dr. Mago received his Ph.D. in Computer Science from Panjab University, India in 2010.

In 2011 he joined the Modelling of Complex Social Systems program at the IRMACS Centre of Simon Fraser University before moving on to stints at Fairleigh Dickinson University, University of Memphis and Troy University. He has served on the program committees of many international conferences and workshops. Dr. Mago has published extensively on new methodologies based on soft computing and artificial intelligent techniques to tackle complex systemic problems such as homelessness, obesity, and crime. He currently serves as an associate editor for BMC Medical Informatics and Decision Making and as coeditor for the Journal of Intelligent Systems.