

Geometrodynamics of electrons in a crystal under position and time dependent deformation

Liang Dong^{1,2} and Qian Niu^{2,1,*}

¹*International Center for Quantum Materials, Peking University, Beijing 100871, China*

²*Department of Physics, The University of Texas at Austin, Austin, Texas 78712, USA*

Semiclassical dynamics of Bloch electrons in a crystal under slowly varying deformation is developed in the geometric language of a lattice bundle. Berry curvatures and gradients of energy are introduced in terms of lattice covariant derivatives, with the corresponding connections given by the gradient and rate of strain. A number of physical effects are discussed: an effective post-Newtonian gravity at band bottom, polarization induced by spatial gradient of strain, orbital magnetization induced by strain rate, and electron energy stress tensor.

I. INTRODUCTION

Semiclassical dynamics of Bloch electrons was developed in the early days of solid state physics to give an intuitive picture of electron motion in ionic background in a crystal. Combined with the Boltzmann equation, many equilibrium and transport phenomena are well described [1]. The theory can also be quantized [2] to describe quantum energy levels, such as Wannier-Stark ladder in a constant electric field and Landau levels in a constant magnetic field [1]. Much later, Berry phases [3] were found to play an important role in the semiclassical equations of motion in the form of Berry curvatures [4]. It accounts for quite a few phenomena such as the quantum Hall effect [5], the intrinsic anomalous Hall effect [6] and charge pumping [7]. The description of electric polarization [8] and orbital magnetization [9] in crystals are also closely related to the notion of Berry phase.

The wave-packet method developed by Sundaram and Niu provides a systematic way to derive the semiclassical dynamics in perturbed crystals [10] with various types of Berry curvatures appearing in the equations of motion. In their work, besides the effect of electromagnetic field, they studied the crystal deformation. Some interesting results are found such as dragging effect due to lattice motion and real space Berry phase associated with a dislocation. Their theory is based on the displacement field of ions, and the wave-packet method can easily account for the effects to first order in spatial and time derivatives of the displacement field, i.e the strain and lattice velocity. However, it is very difficult to extend to the next order of derivatives, such as strain gradient, lattice acceleration and strain rate in this formalism, which are related to phenomena such as flexoelectricity [11, 12] and viscosity [13].

In this paper, we advocate another picture by viewing the whole crystal under deformation as a lattice bundle. For a given time and about each spatial point, a locally periodic lattice can be identified, which well describes the distribution of ions in a region smaller than the length

scale of the variation of periodicity. The local lattice also moves rigidly at the average velocity of ions around the position point. By identifying the local lattice at each space and time point, we have a bundle of locally periodic lattices on spacetime manifold. Each local lattice contains information to the arbitrary order of strain (defined relative to some reference lattice). Strain gradient, strain rate and lattice acceleration is manifested in the difference between local lattices. In this sense, periodic crystal can be viewed as a special case where all local lattices are identical.

Based on lattice bundle picture, we have two geometrical structures, which are extended phase space and Hilbert bundle [14]. Noticing each local lattice gives rise to a Brillouin zone, all the Brillouin zones together with the spacetime make up the extended phase space $(\mathbf{k}; \mathbf{x}, t)$, where crystal momentum \mathbf{k} denote points in the Brillouin zone of the local lattice at spacetime point (\mathbf{x}, t) . However, in a crystal under deformation, the sizes of local Brillouin zones are different in general. This is in contrast to an ideal crystal where all local Brillouin zones are the same and can be viewed as a single one. This special geometry brings up the question about how to express the electron equations of motion in phase space. Particularly, we are faced with the difficulty of defining the change rate of crystal momentum \mathbf{k} since at different time slices crystal momentums belong to different Brillouin zones.

Moreover, the definition of Berry connections in terms of spacetime parameter is also problematic. The naive idea from previous experience is to define, for example, $A_t = i\langle u | \partial_t u \rangle$ using the eigenstates of the \mathbf{k} dependent Hamiltonian $\hat{H}(\mathbf{k}; \mathbf{x}, t)$ given by the local lattice. However, $|\partial_t u\rangle$ involves the difference between two Bloch functions of different periodicities which is not a periodic function in general and gives rise to ill defined results. In fact, this problem involves the second geometrical structure we mentioned earlier called lattice Hilbert bundle. Noticing all the eigenstates of Hamiltonian $\hat{H}(\mathbf{k}; \mathbf{x}, t)$ form a complete basis for periodic functions thus give rise to a local Hilbert space defined at a particular extended phase space point $(\mathbf{k}; \mathbf{x}, t)$, the lattice Hilbert bundle appears as the collection of all local Hilbert spaces together with the extended phase space. Similarly, local Hilbert

*Electronic address: niuphysics@utexas.edu

spaces at different spacetime points are distinct in periodicities inherited from the corresponding local lattices. So the definition of Berry connection actually involves comparison between states in different Hilbert spaces.

To resolve the aforementioned problem, with the same spirit in differential geometry [15], we introduce the concept of lattice covariant derivative to take the place of partial derivatives in comparing local quantities such as crystal momentum, Bloch functions and band energy. It gives mathematically and physically reasonable results as shown later in this paper. With lattice covariant derivative, we achieve our main result in this paper: the equations of motion of electrons accurate to the first order of strain gradient, strain rate and lattice acceleration. The results are expressed in terms of the Bloch functions given by the local periodic lattice, which are solvable numerically. A few interesting effects are discussed based our lattice covariant formalism. First neglecting the Berry phase effects, we show the similarity between the electron dynamics at band bottom to that of a test particle in post-Newtonian gravity. A equivalent metric tensor is identified in terms of the band structure and lattice deformation. Then we focus on the Berry phase related effects. For a band insulator at zero temperature, we calculate the current induced by deformation. Particularly, we identify the polarization contribution and give a explicit expression for the proper piezoelectric constant [16] in terms of Berry curvatures expressed with lattice covariant derivative. Then we discuss the Chern-Simons part of the strain gradient induced polarization and strain rate induced orbital magnetization. Finally, for spatial homogeneous case we discuss the electron stress energy tensor and its responses to ionic velocity gradient and acceleration.

This paper is organized as follows. Section II introduces the basic idea of lattice bundle picture and clears the mathematical notion. In Section III, we discuss the special geometry of phase space. The equations of motion without Berry phase effect are discussed in comparison to the gravitational effect. In Section IV, we discuss the lattice covariant Berry curvatures and their related effects. Subsection IV C concludes the paper with aforementioned applications.

II. LATTICE BUNDLE PICTURE

A. Local lattice

In this paper, our main results are expressed in lab frame (\mathbf{x}, t) , which is a Cartesian coordinate representing Minkovski spacetime. \mathbf{x} is the position coordinate which has three components denoted by $\{i, j, k\}$ running at 1, 2, 3. t is the time coordinate. Compound notion like $x^{u, \nu, \xi}$ is also used in this paper where $u, \nu, \xi = 0, 1, 2, 3$ to include the time component represented by 0.

The description of an ideal crystal in lab frame is given by its Bravais lattice, which is a set of lattice points pe-

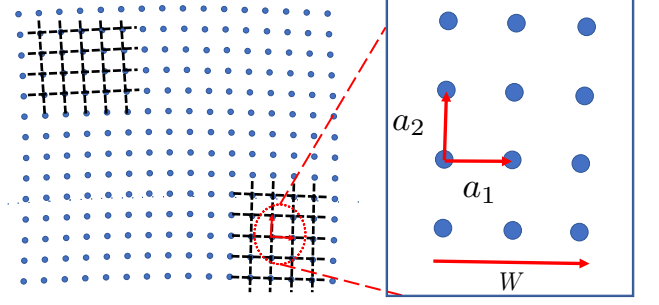


Figure 1: A schematic picture of how to identify the local lattices in a deforming crystal. Blue circle represents the lattice points of a deforming crystal. Dashed lines represents the crystalline lines of the fictitious periodic local lattice. As can be seen, the local distribution of lattice points are well described by the local lattice only with deviation far away from local point. The right panel is the zooming in picture. The lattice vector of a local lattice is given by the relative displacement between lattice points and located in the middle denoted by the black dots on the arrows. And a local lattice moves rigidly at velocity \mathbf{W} .

riodically aligned in space. Each lattice point may represent several ions and has a integer label $\{\mathbf{l}\}$. Its displacement vector from the lab frame origin is denoted as $\{\mathbf{R}_l = l^\alpha \mathbf{a}_\alpha + \mathbf{u}\}$. Here we use $\{\alpha, \beta, \gamma\}$ running at 1, 2, 3 to denote crystalline directions. \mathbf{l} is short for $\{l^\alpha\}$ which has three components. $\{\mathbf{a}_\alpha\}$ are the three primitive lattice vectors and \mathbf{u} is the position of the zeroth lattice point. Einstein summation rule is applied through out this paper.

In the lattice bundle picture, local lattices are expressed in the same way as ideal lattices only with $\{\mathbf{a}_\alpha(\mathbf{x}, t), \mathbf{u}(\mathbf{x}, t)\}$ becoming position and time dependent vector fields denoting the property at a particular spacetime point (\mathbf{x}, t) . Reciprocal lattice vector fields $\{\mathbf{b}^\alpha(\mathbf{x}, t)\}$ are defined through the relation $\mathbf{b}^\alpha \cdot \mathbf{a}_\beta = \delta_\beta^\alpha$, where the “crystallographer’s definition” is used and δ_β^α is the Kronecker delta function. We use bold symbol to denote tensors. Normal symbol with the same letter denotes their components. For example, lattice vectors are written as $\mathbf{a}_\alpha = (a_\alpha^1, a_\alpha^2, a_\alpha^3)$ and reciprocal lattice vectors as $\mathbf{b}_i^\alpha = (b_1^\alpha, b_2^\alpha, b_3^\alpha)$. Vectors and covectors are indicated by their upper and lower indices of their components respectively. Thus the orthogonal relation written in components reads $b_i^\alpha a_\beta^i = \delta_\beta^\alpha$. If we only consider the three-dimensional space, $\{\mathbf{a}_\alpha(\mathbf{x}, t)\}$ provides a basis for real space vector fields e.g. electron velocity and $\{\mathbf{b}^\alpha(\mathbf{x}, t)\}$ provides a basis for covector fields e.g. electron momentum. The completeness relation for this basis reads $b_j^\alpha a_\alpha^i = \delta_j^i$.

On the other hand, we know a crystal under deformation is described by the position of its lattice points $\{\mathbf{R}_l(t)\}$. Thus we need to establish the relation between $\{\mathbf{a}_\alpha(\mathbf{x}, t), \mathbf{u}(\mathbf{x}, t)\}$ and $\{\mathbf{R}_l(t)\}$. This relation is schemat-

ically shown in figure (1) and is given by the following formula

$$\mathbf{a}_\alpha(\frac{\mathbf{R}_l + \mathbf{R}_{l+1_\alpha}}{2}, t) = \mathbf{R}_{l+1_\alpha} - \mathbf{R}_l, \quad (1)$$

where 1_α means one increment in the α th crystalline direction. To achieve the continuous lattice vector fields $\{\mathbf{a}_\alpha(\mathbf{x}, t)\}$, some interpolation procedure should be applied. A detailed discussion is given in Appendix A. We should notice that once the lattice vector fields are given, they can determine the total crystal up to a rigid body displacement since given the position of a particular lattice point, Eq. (1) can be applied repeatedly to recover all the lattice points. The rigid body center position is described by the field $\mathbf{u}(\mathbf{x}, t)$ however is insignificant due to the translational invariance of the Minkowski space-time. Thus $\mathbf{u}(\mathbf{x}, t)$ will not be discussed.

However, due to the time-dependence of the problem, it is convenient to introduce a velocity field $\mathbf{W}(\mathbf{x}, t)$ to describe the motion of local lattices. It is determined by the property that

$$\mathbf{W}(\mathbf{R}_l, t) = \dot{\mathbf{R}}_l(t), \quad (2)$$

where again interpolation procedure should be applied to achieve a continuous field. Then the four fields $\{\mathbf{a}_\alpha(\mathbf{x}, t), \mathbf{W}(\mathbf{x}, t)\}$ with $\alpha = 1, 2, 3$ define at each spacetime point (\mathbf{x}, t) a periodic lattice of periodicity $\{\mathbf{a}_\alpha(\mathbf{x}, t)\}$ moving rigidly at velocity $\mathbf{W}(\mathbf{x}, t)$ as observed in lab frame. Thus we have a lattice bundle over the spacetime.

It is worth to point out that the above argument is always applicable to cases where the primitive unit cell only contains one ion. For multi-ion cases, we need to check whether there exists a one-to-one correspondence between the ionic positions in a unit cell and the instantaneous positions of Bravais lattice points i.e all degrees of freedom is contained in lattice points. Examples where such correspondence exists are deformation caused by a particular acoustic phonon branch, adiabatic case where ions are always relaxed to their minimal energy position at each time slice or crystals satisfying clamped-ion approximation where at each time the distribution of ions within a unit-cell follows the instantaneous strain of the unit-cell (although there can be internal strain contribution [17]). Exceptions are cases where deformation is caused by optical phonon or there is internal strain.

Each local lattice automatically gives rise to a local “static” Hamiltonian as

$$\hat{H}(\mathbf{k}; \mathbf{x}, t) = \frac{1}{2m_e} \left(\frac{1}{i} \frac{\partial}{\partial \mathbf{r}} + \mathbf{k} \right)^2 + V(\{l^\alpha \mathbf{a}_\alpha(\mathbf{x}, t) - \mathbf{r}\}). \quad (3)$$

\mathbf{r} is the real space representation. \mathbf{k} is the crystal momentum. Both \mathbf{r} and \mathbf{k} should be viewed as local quantity as well. The domain of \mathbf{r} is chosen to be the first Wigner-Seitz cell of the local lattice. And the domain

of \mathbf{k} is chosen to be the first Brillouin zone. The detailed derivation to achieve this Hamiltonian is given in Appendix A to D and the relation between \mathbf{r} and (\mathbf{x}, t) is given by Eq. (D9).

The above Hamiltonian has translational symmetry and is solvable in principle. Its eigenstates are the periodic part of the Bloch functions denoted by $u_n(\mathbf{r}, \mathbf{k}; \mathbf{x}, t)$, where n is the band index. We will call $u_n(\mathbf{r}, \mathbf{k}; \mathbf{x}, t)$ Bloch functions in this paper just for simplicity. The corresponding eigenvalue are band energy denoted by $\varepsilon_n(\mathbf{r}, \mathbf{k}; \mathbf{x}, t)$. In the following discussion, we assume those eigensolutions are given from first principle calculations and all our results will be given based on them.

Here are a few comments about this local Hamiltonian. In the crystal potential term, information about the center position of local lattice is discarded as the zeroth ion is always located at $\mathbf{r} = 0$. However, as pointed out earlier, this won’t cause trouble since the lattice vector fields contain the structure information up to a rigid body displacement. Also the local lattice velocity $\mathbf{W}(\mathbf{x}, t)$ is absent. This is because the rigid body motion of local lattice merely change the physical meaning of crystal momentum and band energy to those relative to ions. Rather than being discussed in the Hamiltonian level, we will introduce the effect of velocity directly in the semiclassical equations of motion in IIIB. Again, this procedure can be rigorously proved in Appendix D.

Also to make sure the above local Hamiltonian gives a good approximation to the real lattice Hamiltonian, we must assume the crystal potential at a given position is mainly determined by ions within some spatial length scale and the change of lattice vectors is negligible within this spatial scale. Also, because we have applied adiabatic approximation, where the instantaneous Bloch function and band energy are used, the variation time scale should also be small compared to the local energy band gap. However, for polar materials, there does exist a non-local contribution to the crystal potential due to polarization. Although this part of contribution is not the focus of this paper, we expect the polarization contribution to crystal potential can be accounted for by combining the static Poisson equation self-consistently with our formula of polarization given in Subsec. IV C. Then our theory takes care of the local potential part in this complete approach.

B. Lattice connection as strain rate and gradient

The major motivation of this work is to study the effect of inhomogeneity i.e lattice acceleration, strain gradient and strain rate on electron semiclassical dynamics, which are described by the spacetime derivative of the fields $\{\mathbf{a}_\alpha(\mathbf{x}, t), \mathbf{W}(\mathbf{x}, t)\}$. In formulating the theory, we find it is more convenient to define a quantity that is directly related to inhomogeneity called lattice connection.

Consider the lattice vectors change $\delta \mathbf{a}_\alpha = \partial_\mu \mathbf{a}_\alpha(\mathbf{x}, t) dx^\mu$ given by a small increment in posi-

tion and time dx^μ , we can define the lattice connection to encode this variation as

$$\delta \mathbf{a}_\alpha(\mathbf{x}, t) = \mathbf{\Gamma}_\mu(\mathbf{x}, t) \cdot \mathbf{a}_\alpha(\mathbf{x}, t) dx^\mu, \quad (4)$$

where $\mathbf{\Gamma}_\mu(\mathbf{x}, t)$ is the lattice connection and can be viewed as second rank tensor with its element denoted by $\{\Gamma_{j\mu}^i\}$. In components, the above equation reads $\delta a_\alpha^i = \Gamma_{j\mu}^i a_\alpha^j dx^\mu$. If we define the infinitesimal strain as $\delta \mathbf{s} = dx^\mu \mathbf{\Gamma}_\mu$, it simply reads $\delta \mathbf{a}_\alpha = \delta \mathbf{s} \cdot \mathbf{a}_\alpha$, which is the strain induced lattice vector change. Thus the physical meaning of lattice connection $\mathbf{\Gamma}_\mu$ is just the gradient $\mu = 1, 2, 3$ and rate $\mu = 0$ of the unsymmetrized strain tensor. The antisymmetric part between the upper and first lower index is the relative rotation between local lattices and the symmetric part is the relative symmetrized strain. Particularly, the unit-cell volume change is described by $\Gamma_{i\mu}^i$. Since we choose local lattice as reference, strain is no longer present in our theory instead strain gradient denoted by lattice connection gives the leading order correction. Multiplying \mathbf{b}^α on both sides of Eq. (4) and summing over α , we can have a explicit expression of lattice connection as

$$\Gamma_{j\mu}^i = b_j^\alpha \partial_\mu a_\alpha^i. \quad (5)$$

Lattice connection represents how local lattices are connected together to form the total lattice structure. If in a local region the deformation is elastic i.e can be continuously deformed to an periodic crystal, the gradient of the fields $\{\mathbf{a}_\alpha(\mathbf{x}, t), \mathbf{W}(\mathbf{x}, t)\}$ are not independent, which is directly manifested on the property of lattice connection. As seen from Figure 2, the four adjacent local lattice vectors forming a closed quadrilateral leads to the conclusion that

$$(\mathbf{a}_\alpha \cdot \partial) \mathbf{a}_\beta - (\mathbf{a}_\beta \cdot \partial) \mathbf{a}_\alpha = 0, \quad (6)$$

where the second order derivatives of $\{\mathbf{a}_\alpha(\mathbf{x}, t)\}$ are ignored. On the other hand, if we consider the relative velocity between two adjacent lattice points, it can be expressed either as the total time derivative of the lattice vector fields from Eq. (1) or as the gradient of velocity field from Eq. (2). Equating both expressions leads to the relation that

$$\partial_t|_x \mathbf{a}_\alpha + (\mathbf{W} \cdot \partial) \mathbf{a}_\alpha = (\mathbf{a}_\alpha \cdot \partial) \mathbf{W}, \quad (7)$$

where again second order derivatives of $\mathbf{W}(\mathbf{x}, t)$ are neglected. Both Eq. (6) and (7) can be reformulated in terms of lattice connection as

$$\begin{aligned} \Gamma_{ij}^k - \Gamma_{ji}^k &= 0, \\ \Gamma_{i0}^k + \Gamma_{ji}^k W^j &= \partial_i W^k. \end{aligned} \quad (8)$$

The first relation is the torsion free condition for a connection form in a coordinate basis, which tells that the two lower indexes of lattice connection are symmetric.

Eq. (9) shows that the strain rate experienced by ions the left hand side equals the gradient of velocity field the right hand side, where the first term on the left hand side is the strain rate observed at a fixed position. From the above expression, we see that the angular velocity field given by $\boldsymbol{\omega} = \partial \times \mathbf{W}$ is also related to lattice connection as $\omega^k = \varepsilon^{ijk} (\Gamma_{i0}^j + \Gamma_{li}^j W^l)$ with ε^{ijk} the Levi-Civita symbol. Thus angular velocity is just the antisymmetric part of the strain rate experienced by ions. However, we should notice that the lattice acceleration field \mathbf{a} is not directly related to lattice connection, which is given by $\mathbf{a} = (\mathbf{W} \cdot \partial) \mathbf{W} + \partial_t \mathbf{W}$.

Besides its geometrical meaning, lattice connection also gives rise to a important gradient correction to local Hamiltonian (3). This gradient correction term is for the electron wave-packet, which is localized in real space with center position \mathbf{x} and expressed as the superposition of the local Bloch states of local Hamiltonian (3) [10]. For such a wave-packet state, the gradient correction reads:

$$\Delta H(\mathbf{r}; \mathbf{x}, t) = \frac{1}{2} \Gamma_{ni}^m \hat{O}_m^{ni} + \frac{1}{2} \Gamma_{ni}^m [(r - r_c)^i \hat{D}_m^n + C.C]. \quad (10)$$

where \mathbf{r}_c is the expectation value of operator \mathbf{r} under wave-packet state. The derivation is given in Appendix B and Appendix C. The first term comes from the difference between local lattice and real lattice away from the particular point where local lattice resides. The second term comes from the difference between local lattices. Because wave-packet states have finite sizes usually as large as several unit-cells, electrons can feel the influence from adjacent local lattices as well. Both terms are proportional to the spatial part of lattice connection.

$\hat{O}_m^{ni} = \sum_l \frac{\partial V(\{\tilde{\mathbf{R}}_l - \mathbf{r}\})}{\partial \tilde{R}_l^n} (\tilde{R}_l - r)^n (\tilde{R}_l - r)^i$ is a periodic operator respect to \mathbf{r} , where $\{\tilde{R}_l^i(\mathbf{x}, t) = l^\alpha a_\alpha^i(\mathbf{x}, t)\}$ are the local lattice points. The second term breaks the translational symmetry due to the factor $\{\mathbf{r} - \mathbf{r}_c\}$. However, it still has a well-defined expectation value under wave-packet state due to localization in real space. $\hat{D}_m^n = \mathcal{V}_m^n - \frac{1}{m_e} (\frac{1}{i} \frac{\partial}{\partial r^m} + k_m) (\frac{1}{i} \frac{\partial}{\partial r^n} + k_n)$ is the deformation potential operator [18] with $\mathcal{V}_m^n = \sum_l \frac{\partial V(\{r - \tilde{R}_l(\mathbf{x}, t)\})}{\partial \tilde{R}_l^m} (r - \tilde{R}_l)^n$. \mathcal{V}_m^n has the same form as assumed in the rigid ion model [19] and automatically vanishes in the deformable ion model. Actually, follow the argument in this paper IV B, we believe this form of \mathcal{V}_m^n is rather general as long as there is a one to one correspondence between all lattice points and the crystal potential. Deformation potential operator is a second rank symmetric tensor operator with respect to lattice symmetries. Its expression in momentum space is discussed in Appendix G, which might be more useful in first principle calculations.

Local Hamiltonian (3) together with gradient correction (10) give the total Hamiltonian of electron wave-packet in the first order of strain gradient or lattice connection. Although in principle gradient correction also modifies local Bloch states, the eigenstates of local

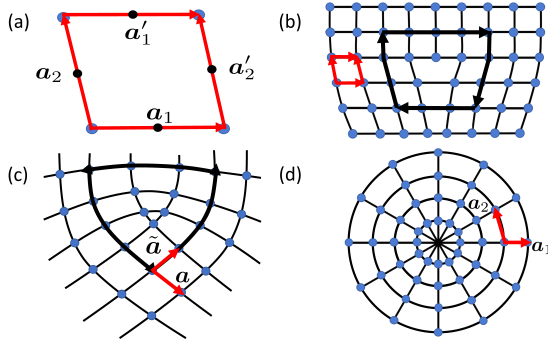


Figure 2: (a) Elastic condition of lattice vectors. The dots on the four corners represent lattice points, which determine the local lattice vectors denoted by the four edges of the quadrilateral. The dot in the middle of each edge denotes where these lattice vectors resides. According to Eq. (1), it is straight forward to derive the condition for the four lattice vectors to form a closed quadrilateral. (b) Schematics of dislocation in a square lattice. Along the closed trajectory denoted by bold line, if we count the change of lattice label, we always find a unit mismatch in the crystalline direction. (c) Schematics of a disclination in square lattice. Along the closed trajectory denoted by bold line, we find the lattice vector continuously change from a to \tilde{a} as shown in the picture (d) A special case of disclination in a rectangular lattice, which is characterized by the 2π rotation of lattice vector along the defect center. In the region far enough from the center, locally we have a rectangular lattice, whose two lattice vectors $\mathbf{a}_1 = c_1 \boldsymbol{\theta}$, $\mathbf{a}_2 = c_2 \mathbf{r}$ are along the angle direction and radius direction respectively in a polar coordinate. The disclination located at the origin is characterized by the rotation of lattice vectors by 2π along the complete circle.

Hamiltonian (3) are enough to achieve the equations of motion up to first order.

C. Characterizing line defects in the lattice bundle picture

In this subsection, we discuss how to describe line defects within lattice bundle picture. Although our theory is limited in regions where locally deformation is slowly varying and elastic, the topology of line defects can still be described by the loops enclosing the defect line [20]. Here we consider the cases of dislocation and disclination.

These two kinds of defect correspond to the redundant freedom to describe a Bravais lattice. For an ideal crystal described by $\{\mathbf{a}_\alpha, \mathbf{u}\}$, we can change the lattice labels by some integer $\mathbf{Z} = \{Z^\alpha\}$ with \mathbf{u} fixed, which gives the same lattice. This is associated with dislocation. If we travel along the loop enclosing dislocation line, after going back to the initial point, we find the lattice labels are changed by some integer. Also, we may choose other crystalline directions $\tilde{\mathbf{a}}_\alpha = U_\alpha^\beta \mathbf{a}_\beta$, such that $\{\tilde{\mathbf{a}}_\alpha, \mathbf{u}\}$ gives the same lattice. This degree of freedom is related to disclination. In the lattice bundle picture, if we keep track of

the local lattice vectors change along the loop enclosing disclination, after returning to the starting point, we end up with another set of equivalent local lattice vectors. Dislocation and disclination are topological in the sense that \mathbf{Z} is a integer vector and \mathbf{U} is a integer matrix.

The above argument is schematically shown in figure 2(b) and (c). Here, we show how they can be described mathematically. First, for dislocation, Eq. (6) tells us that that primitive lattice vectors equals to the position change of lattice points per integer label increment. This can be written in a discrete form as

$$\delta x^i = a_\alpha^i \left(\mathbf{x} + \frac{\delta \mathbf{x}}{2}, t \right) \delta l^\alpha. \quad (11)$$

The above expression relates the change in \mathbf{x} space and \mathbf{l} space. With it, we can calculate the change of \mathbf{x} or \mathbf{l} along some trajectory. If the trajectory is a loop in \mathbf{l} space, the displacement in \mathbf{x} space gives the Burgers vector. On the other hand, if the trajectory forms a loop in \mathbf{x} space, the total change of \mathbf{l} gives the mismatch of lattice label \mathbf{Z} mentioned before. Here we adopt the latter perspective. Considering a loop in \mathbf{x} space far away from and enclosing dislocation line, the change of lattice label can be written as a integral as

$$\oint_C b_i^\alpha(\mathbf{x}) dx^i = Z^\alpha, \quad (12)$$

where the integer on the right hand side describes the topological “charge” of the dislocation. According to whether the crystalline direction \mathbf{Z} is perpendicular or parallel to the plane of the loop, we can characterize the dislocation either as screw dislocation, edge dislocation or mixed type. For example, in figure 2b, we have a edge dislocation in a square lattice with $\mathbf{Z} = (1, 0, 0)$ denoting one associated with dislocation line.

Next we discuss disclination. Eq. (4) gives a formal description of how local lattice vectors change in position and time. Given lattice connection and the initial value of lattice vectors $\{\mathbf{a}_\alpha\}$, this equation determines the final value $\{\tilde{\mathbf{a}}_\alpha\}$ along some trajectory. For a loop enclosing disclination line, in general the initial and final value of lattice vectors are different. They are related to each other as $\tilde{\mathbf{a}}_\alpha = \mathbf{U} \cdot \mathbf{a}_\alpha$ and the matrix \mathbf{U} can be formally expressed as

$$\mathbf{U} = \mathcal{T} \exp \left(\oint dx^i \boldsymbol{\Gamma}_i \right), \quad (13)$$

where \mathcal{T} is the path ordering operator which is necessary when the matrixes $\boldsymbol{\Gamma}_i(\mathbf{x}, t)$ at different points along the loop do not commute. Given lattice connection expressed in lab frame basis $\{\Gamma_{ni}^m\}$, \mathbf{U} will have the form of $\{U_n^m\}$. However, to see its topological property, we express it in lattice vector basis as $U_\alpha^\beta = a_\alpha^n U_n^m b_m^\beta$. Then the final and initial value of lattice vectors are related as $\tilde{\mathbf{a}}_\alpha = U_\alpha^\beta \mathbf{a}_\beta$. Because $\{\tilde{\mathbf{a}}_\alpha\}$ and $\{\mathbf{a}_\alpha\}$ represent the same local lattice, the matrix \mathbf{U} and its inverse are both integer matrix with determinant ± 1 .

It is important to realize that in the presence of disinclination, lattice vector fields are not globally well-defined. This restricts our previous discussion only to a local region. To study the global effect of disinclination, at least two sets of lattice vector fields are needed. However, lattice connection is still a good quantity globally. As seen from its expression (5), the summation over all crystalline directions makes lattice connection single-valued even in the presence of disinclination. It is also worth to point out that because of elastic condition (8,9), locally lattice connection is trivial in the sense it can be made zero by a particular coordinate transformation. However, in the presence of topological defect, lattice connection is no longer trivial globally.

Here, we give an demonstration calculation for disclination shown by figure 2(d). In polar coordinates $\mathbf{a}_1 = c_1 \boldsymbol{\theta}$, $\mathbf{a}_2 = c_2 \mathbf{r}$, where c_1, c_2 are constant representing the magnitude of lattice vector. Then according to Eq. (4), we have $\Gamma_{x\theta}^x = \Gamma_{y\theta}^y = 0$ and $\Gamma_{x\theta}^y = -\Gamma_{y\theta}^x = \frac{1}{R}$, where R is the radius of the circle we are considering enclosing the disclination. The lattice connection can be treated as a matrix

$$\Gamma_\theta = \begin{pmatrix} 0 & -\frac{1}{R} \\ \frac{1}{R} & 0 \end{pmatrix}, \quad (14)$$

which is just the generator of the SO(2) group multiplied by $\frac{1}{R}$. Because lattice connection is constant along the path, the ordering operator can be omitted and we have

$$U = \exp \begin{pmatrix} 0 & -2\pi \\ 2\pi & 0 \end{pmatrix} = \begin{pmatrix} \cos(2\pi) & -\sin(2\pi) \\ \sin(2\pi) & \cos(2\pi) \end{pmatrix}, \quad (15)$$

which is the expected 2π rotation of the lattice vectors.

III. LATTICE COVARIANT PHASE SPACE

A. Phase space geometry

At a given time t , the electron wave-packet state with center position \mathbf{x} and center wave-vector \mathbf{k} locates at the point $(\mathbf{k}; \mathbf{x})$ in phase space. Phase space is the base manifold for the semiclassical electron motion. However, for the case of deforming crystals it takes a unusual geometry comparing to periodic lattices as shown in figure 3, which is the one-dimensional case. In the lattice bundle picture, at given time t , at each position \mathbf{x} the local lattice gives rise to a local Brillouin zone according to its own periodicity. All the Brillouin zones together with the position space \mathbf{x} constitute the phase space. However, the shapes of local Brillouin zones are different. Noticing the topology of Brillouin zone, we have a bundle of smoothly varying toruses as the phase space. As shown in the one-dimensional case, the phase space is a irregular tube.

Mathematically, each point in a local Brillouin zone is labeled by \mathbf{k} and we choose the domain of \mathbf{k} as

$[-\pi\mathbf{b}(\mathbf{x}, t), \pi\mathbf{b}(\mathbf{x}, t)]$, with $-\pi\mathbf{b}$ and $\pi\mathbf{b}$ denoting the same point. The position and time dependence of $\mathbf{b}(\mathbf{x}, t)$ shows how the local Brillouin zones vary under deformation. Due to this geometry, unlike periodic crystals, the meaning of wave-vector \mathbf{k} is incomplete without pointing out which local Brillouin zone it belongs to. This property brings up the question about how to compare wave-vectors in different local Brillouin zones. To answer this question, a correspondence between local Brillouin zones is needed. Thus we introduce the concept of correspondence curves in phase space. Given a wave-vector \mathbf{k} at some initial position point \mathbf{x} , we move the wave-vector in real space while at the same time deform the wave-vector with local Brillouin zones. The infinitesimal changes of wave-vector by a small shift in position is given by $\delta k_m = -\Gamma_{mi}^n k_n dx^i$.

Wave-vectors on the same correspondence line are treated equivalently. Thus it is useful to introduce a derivative operation ∇_{x^μ} to encode this equivalence, which we call lattice covariant derivative. Lattice covariant derivative is also crucial for the semiclassical dynamics. For example, the band energy $\varepsilon(\mathbf{k}, \mathbf{x}, t)$ given by Hamiltonian (3) is a time-dependent phase space function and its derivative in position gives the “force” term responsible for the acceleration of electrons. An important property of ε is that it is periodic in \mathbf{k} which makes it compatible with the torus topology of Brillouin zone. Thus it is natural to require that their lattice covariant derivatives are also periodic:

$$\nabla_{x^\mu} f|_{(\mathbf{k}+2\pi\mathbf{b}, \mathbf{x}, t)} \equiv \nabla_{x^\mu} f|_{(\mathbf{k}; \mathbf{x}, t)}, \quad (16)$$

where f is an arbitrary periodic function, ∇_{x^μ} is the lattice covariant derivative and $\mu = 0$ accounts for the time derivative. It is easy to see that partial derivative with \mathbf{k} fixed doesn't satisfy the above relation. To find the right derivative operation, we consider the total differential change of an arbitrary phase space $f(\mathbf{k}, \mathbf{x}, t)$:

$$df(\mathbf{k}; \mathbf{x}, t) = [dx^\mu \nabla_{x^\mu} + Dk_i \partial_{k_i}] f, \quad (17)$$

with

$$\nabla_{x^\mu} f = (\partial_{x^\mu} - k_l \Gamma_{j\mu}^l \partial_{k_j}) f, \quad (18)$$

$$Dk_i = dk_i + k_j \Gamma_{i\mu}^j dx^\mu, \quad (19)$$

where instead of using partial derivatives to express the total differential, we rearrange the terms to write it in a lattice covariant form. $dx^\mu \nabla_{x^\mu} f$ is the differential change along the correspondence line and $Dk_i \partial_{k_i}$ is the change along \mathbf{k} , which is schematically shown in figure 3.

Eq. (18) gives the desired lattice covariant derivative operation. It is easy to check that the lattice covariant derivative of f is still periodic. As a bonus, we get another quantity $D\mathbf{k}$. Noticing that $-\Gamma_{\mu}^k dx^\mu$ is the geometrical change of wave-vector due to deformation, $D\mathbf{k}$ is the total change subtracting the geometrical change. So we call $D\mathbf{k}$ the mechanical change of wave-vectors.

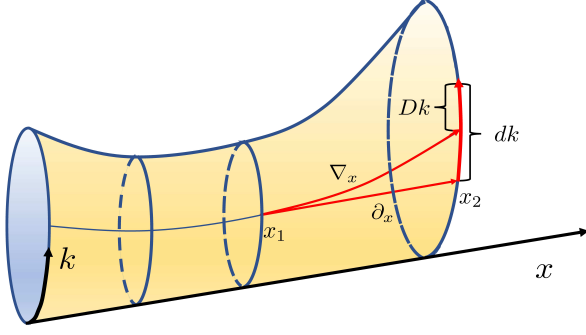


Figure 3: The phase space of electrons in one-dimensional case. The straight line at the bottom denotes the position space \mathbf{x} . Local Brillouin zones are denoted by circles at each position. The intersection between each circle and the straight line is the $\mathbf{k} = 0$ point. The phase space is a “tube” with varying radius. To compare two points in phase space, we show two alternatives. One is along the path denoted by $\partial_{\mathbf{x}}$ where the value of \mathbf{k} is fixed then go along the circle by total change of wave-vector $d\mathbf{k}$. Another path is go along the correspondence line denoted by $\nabla_{\mathbf{x}}$ then go along the circle by the mechanical change of wave-vector $D\mathbf{k}$.

It is worth to point out that the mechanical change of wave-vector defined this way is also periodic in \mathbf{k} .

When $f(\mathbf{k}, \mathbf{x}, t) = \varepsilon(\mathbf{k}, \mathbf{x}, t)$, its lattice covariant derivative is related to the deformation potential as

$$\nabla_{x^\mu} \varepsilon(\mathbf{k}; \mathbf{x}, t) = D_m^n(\mathbf{k}; \mathbf{x}, t) \Gamma_{n\mu}^m, \quad (20)$$

where $D_m^n \equiv (a_\alpha^n \partial_{a_\alpha^m} - k_m \partial_{k_n}) \varepsilon$ is the deformation potential defined in the entire Brillouin zone[21]. Here a trick has been used that when the position and time dependence is through the lattice vectors, partial derivatives can be written as $\partial_{x^\mu} = \Gamma_{n\mu}^m a_\alpha^n \partial_{a_\alpha^m} |_k$. Usually the deformation potential is defined relative to a particular reference crystal. Here we have a deformation potential tensor field from all local lattices.

B. Electron equations of motion

Next, we show how the equations of motion of electrons can be written in a covariant form with the help of lattice covariant derivatives. In this subsection, we neglect the Berry phase effect first. Without Berry phase, the electron position \mathbf{x} and wave-vector \mathbf{k} are a pair of canonical variables. Under single band approximation, for a static deformed crystal, it is straight forward to write down the equations of motion:

$$\dot{\mathbf{x}} = \partial_{\mathbf{k}} \varepsilon, \quad (21)$$

$$\dot{\mathbf{k}} = -\partial_{\mathbf{x}} \varepsilon, \quad (22)$$

where ε and \mathbf{k} are the eigen energy and eigenstate of the local Hamiltonian (3). Although this form is mathematically correct, the equations of motion are not compatible

with the phase space geometry mentioned before since $\partial_{\mathbf{x}} \varepsilon$ is not a periodic function in \mathbf{k} and breaks the torus topology of Brillouin zones. We can then rewrite the above equations with lattice covariant derivatives as

$$\dot{\mathbf{x}} = \partial_{\mathbf{k}} \varepsilon, \quad (23)$$

$$D_t \mathbf{k} = -\nabla_{\mathbf{x}} \varepsilon, \quad (24)$$

where not only every term in the above equations can be interpreted as a quantity in phase space but also Eq. (24) acquires new geometrical meaning that the mechanical change of wave-vector is induced by the deformation potential force noticing Eq. (20).

For the time-dependent case, the above equations of motion need to be further modified. As pointed out earlier that the Hamiltonian is written in the comoving frame of ions, thus ε and \mathbf{k} denotes the energy and crystal momentum relative to ions respectively. Keeping this in mind, the equations of motion need to be revised in two aspects. First, the energy dispersion represent the relative velocity of electrons to ions thus the LHS of (23) should be replaced by $\dot{\mathbf{x}} - \mathbf{W}$ instead. Second, due to non-inertial motion of ions, inertial force should also contribute to the change of the relative crystal momentum \mathbf{k} in Eq. (24).

By adding those corrections, we achieve the equations of motion in the most general case as

$$D_t \mathbf{x} = \partial_{\mathbf{k}} \varepsilon, \quad (25)$$

$$D_t \mathbf{k} = -\nabla_{\mathbf{x}} \varepsilon + m_e D_t \mathbf{x} \times 2\boldsymbol{\omega} - m_e \mathbf{a}, \quad (26)$$

where $D_t \mathbf{x} \equiv \dot{\mathbf{x}} - \mathbf{W}$ is the relative velocity to ions. $m_e D_t \mathbf{x} \times 2\boldsymbol{\omega}$, $-m_e \mathbf{a}$ are the inertial forces due to lattice rotation and acceleration respectively, where $\boldsymbol{\omega} = \frac{1}{2} \boldsymbol{\partial} \times \mathbf{W}$ is the angular velocity field and $\mathbf{a} = (\mathbf{W} \cdot \boldsymbol{\partial}) \mathbf{W} + \partial_t \mathbf{W}$ is the acceleration field. The mechanical change rate of the wave-vector is defined as $D_t \mathbf{k} \equiv \frac{D\mathbf{k}}{dt}$ and in components it reads:

$$D_t k_i \equiv (\dot{k}_i + \Gamma_{it}^n k_n + \dot{x}^j \Gamma_{ij}^n k_n). \quad (27)$$

The geometrical meaning of the above equations of motion becomes explicit with the help of lattice covariant derivative. In fact if we compare the equations of motion to those of a test particle moving in real gravitational field [22], we can see they share a lot of similarities. Eq. (25) is just the expression of the covariant velocity if \mathbf{W} is treated as G^{oi} component of a metric with only the free particle energy dispersion on the right hand side replaced by the band energy dispersion. $D_t \mathbf{k}$ has the form of the covariant derivative of the crystal momentum along the electron trajectory in spacetime, which is the same as test particle case. However, in real gravity the right hand side of Eq. (26) vanishes for spinless particles. One of the reasons for this distinction is that our lattice connection is only for the spatial part of tangent space of spacetime manifold while the Levi-Civita connection is for the total tangent space. We expect a more complete analogy to gravity can be made by considering the deformation of a Bloch-Floquet crystal[23]. Another reason is

that the deformation potential is not completely geometrical in the sense different crystals have different form of deformation potential. It is also worth to point out that the equations of motion has the covariant property under Newtonian coordinate transformation. Particularly, each term in Eq. (25) transforms like vector and each term in Eq. (26) transforms as covector. This property allows us to get the equations of motion in other coordinates related by Newtonian coordinate transformation with time universal in all coordinate choices.

Chronologically, we derived the above equations of motion from the following zeroth order Lagrangian:

$$L_e^0 = -(\varepsilon(\mathbf{k}; \mathbf{x}, t) + \mathbf{W} \cdot \mathbf{k} + \frac{1}{2}m_e \mathbf{W}^2) + (\mathbf{k} + m_e \mathbf{W}) \cdot \dot{\mathbf{x}}, \quad (28)$$

where the first order terms such as Berry connections and gradient energy are discarded. This Lagrangian can be understood in terms of its free electron limit, where $\varepsilon = \frac{k^2}{2m_e}$ and by defining the lab frame canonical momentum $\mathbf{p} \equiv \mathbf{k} + m_e \mathbf{W}$, we have the expected free electron Lagrangian $L_e^0 = p\dot{x} - \frac{p^2}{2m_e}$. Direct variation of the Lagrangian (28) gives the following equations of motion expressed in terms of partial derivatives

$$\dot{\mathbf{x}} = \partial_{\mathbf{k}} \varepsilon + \mathbf{W}, \quad (29)$$

$$\dot{\mathbf{k}} = -\partial_{\mathbf{x}} \varepsilon - \partial_{\mathbf{x}} \mathbf{W} \cdot \mathbf{k} + m_e(\dot{\mathbf{x}} - \mathbf{W}) \times 2\boldsymbol{\omega} - m_e \mathbf{a}. \quad (30)$$

However, as mentioned earlier the geometrical meaning of this form is less obvious and cannot be interpreted as the equations of motion in phase space. By using lattice covariant derivative and the local elastic relation $\Gamma_{j0}^k + \Gamma_{ji}^k W^j = \partial_i W^k$, they can be rewritten in the covariant form (25) and (26).

C. Post-Newtonian gravity at band bottom

Motivated by the similarity to gravitational effect, we study the low energy dynamics around band extrema and find that the electron dynamics is described by an effective post Newtonian gravity. Since we only consider the deformation of crystals with spatial periodicity and adopt the Newtonian point of view about time passing uniformly regardless the deformation, it is unlikely to get a full analogy to the four-dimensional gravity. However, it is reasonable to compare to post-Newtonian gravity, which is the low energy and speed limit of the complete gravitational theory. At band minimal, expanding local energy to the second order of \mathbf{k} and expressing the electron wave-vector \mathbf{k} in terms of $\dot{\mathbf{x}}$, we have the Lagrangian (28) as

$$\begin{aligned} \tilde{L}_e = & \frac{1}{2}m_{ij}^*(\mathbf{x}, t)\dot{x}^i\dot{x}^j - (m_{ij}^* - m_e\delta_{ij})W^j(\mathbf{x}, t)\dot{x}^i \\ & + \frac{1}{2}(m_{ij}^* - m_e\delta_{ij})W^iW^j - \Phi(\mathbf{x}, t), \end{aligned} \quad (31)$$

where m_{ij}^* is the effective mass, $\Phi(\mathbf{x}, t)$ is the energy at band extremals. It reduces to the Lagrangian of Newtonian free particle when electron and lattice are decoupled. We compare it with the Lagrangian of a electron in post Newtonian gravity. By assuming both the velocities of the massive object generating gravity and the test particle are small compared to the velocity of light and keeping to the second order of velocity, the test particle's Lagrangian reads

$$\tilde{L}_g \approx \frac{1}{2}m_e g_{ij} \dot{x}^i \dot{x}^j + m_e g_{0i} \dot{x}^i + m_e \phi, \quad (32)$$

where $g_{00} = -c^2 + 2\phi$ and ϕ is the Newton's gravitational potential. The rest energy of electron is discarded. Direct comparison of both Lagrangians leads to the equivalent metric tensor in lattice as

$$\begin{aligned} \frac{m_{ij}^*}{m_e} & \sim g_{ij}, \\ -(\frac{m_{ij}^*}{m_e} - \delta_{ij})W^j & \sim g_{0i}, \\ \frac{1}{2}(\frac{m_{ij}^*}{m_e} - \delta_{ij})W^iW^j - \frac{\Phi}{m_e} & \sim \phi. \end{aligned} \quad (33)$$

We emphasize that these effective metric is expressed in the lab frame. The motion of electrons follows the geodesic equation given by the above equivalent metric. The first relation between effective mass tensor and the spatial part of the metric tensor is well known in general solid state physics [24]. The energy at band bottom as a static potential serves as the Newton's gravitational potential is also expectable. The new discovery here is the contribution from ionic motion. Particularly the g_{0i} component comes directly from the ionic velocity. It acts as the vector potential of the gravitational electro-magnetic field thus can be coupled to the energy magnetization in the system. It also gives a dynamical contribution to the gravitational potential. The factor $\frac{m_{ij}^*}{m_e} - \delta_{ij}$ which is proportional to the difference between effective mass and bare mass is a manifestation of the dragging effect. For free electrons whose effective mass is just the bare mass this effect vanishes. For effective mass larger and smaller than the bare mass, g_{0i} just have opposite effects. It is also interesting to study the inverse effect of electrons on lattice dynamics in crystals which corresponds to the effect of massive objects on the dynamics of gravitational field.

IV. LATTICE COVARIANT FORMULATION OF BERRY PHASE EFFECTS

In this section, we focus on the Berry phase effects. From previous discussion, we know that evolution of a electron is described by its trajectory in phase space with a special geometry. Under adiabatic approximation, the electron Bloch functions will change adiabatically along

the trajectory. If the trajectory forms a loop, the initial and final state of Bloch functions only differ by a phase term called Berry phase. The corresponding Berry connection and Berry curvature will modify the previous equations of motion (25, 26).

A. Lattice covariant Berry connections and Berry curvatures

The mathematical expressions of the Berry connections involve derivatives of the local Bloch states $u(\mathbf{r}, \mathbf{k}; \mathbf{x}, t)$ with respect to the extended phase space parameters $(\mathbf{k}; \mathbf{x}, t)$. However, this is non-trivial in the deforming crystal system. On top of the special geometry of extended phase space mentioned before, there is another difficulty due to Bloch states at different positions and times have different periodicities in \mathbf{r} . A complete understanding of this problem calls for the concept of Hilbert bundle [14]. Noticing that all the eigenstates of the local Hamiltonian (3) form a complete basis for the Hilbert space of complex periodic functions with the same periodicity as the local lattice, we can assign such a local Hilbert space to each position \mathbf{x} , time t and wave-vector \mathbf{k} . Then we have a Hilbert bundle with its fibre the local Hilbert space denoted by $\mathcal{F}(\mathbf{k}; \mathbf{x}, t)$ and the base manifold the extended phase space. $\mathcal{F}(\mathbf{k}; \mathbf{x}, t)$ is characterized by the local periodicity given by $\{\mathbf{a}_\alpha(\mathbf{x}, t)\}$. Local Hamiltonian $\hat{H}(\mathbf{k}; \mathbf{x}, t)$ and local Bloch states $u(\mathbf{r}, \mathbf{k}; \mathbf{x}, t)$ are operator and states in $\mathcal{F}(\mathbf{k}; \mathbf{x}, t)$. Thus the problem arises from comparing states in different Hilbert spaces.

Next, we discuss how to resolve this problem. Since Bloch functions of all bands form a complete basis, for convenience we use them to discuss the properties of states in the Hilbert bundle. Under a particular choice of smooth gauge, the Bloch functions satisfy the following boundary conditions:

$$u(\mathbf{r} + \mathbf{a}_\alpha(\mathbf{x}, t), \mathbf{k}; \mathbf{x}, t) = u(\mathbf{r}, \mathbf{k}; \mathbf{x}, t), \quad (34)$$

$$u(\mathbf{r}, \mathbf{k} + 2\pi\mathbf{b}^\alpha(\mathbf{x}, t); \mathbf{x}, t) = e^{i\phi^\alpha(\mathbf{k}; \mathbf{x}, t)} e^{i2\pi\mathbf{r} \cdot \mathbf{b}^\alpha} u(\mathbf{r}, \mathbf{k}; \mathbf{x}, t). \quad (35)$$

The first condition identifies the periodicity of the local Hilbert space $\mathcal{F}(\mathbf{k}; \mathbf{x}, t)$, to which the Bloch function belongs. The second condition shows that Bloch functions are quasi-periodic functions in \mathbf{k} where “quasi” is due to the Berry phase term $e^{i\phi^\alpha(\mathbf{k}; \mathbf{x}, t)}$. The factor $e^{i2\pi\mathbf{r} \cdot \mathbf{b}^\alpha}$ is completely artificial because we denote the Brillouin zone torus with a single domain $\mathbf{k} \in [0, 2\pi\mathbf{b}(\mathbf{x}, t)]$. The Berry phase term cannot be eliminated by single-valued gauge transformation. For example, in two-dimensional case, the Berry phase accumulated along the Brillouin zone boundary equals the Chern number.

We view (34, 35) as the boundary conditions characterizing a Hilbert bundle state. Then it is natural to require the correct derivative operation of quantum states is still a quantity in this Hilbert bundle and satisfies the above

boundary conditions. It can be verified easily the gauge invariant derivative of \mathbf{k} $\partial_{\mathbf{k}} + iA_{\mathbf{k}}$ satisfies this requirement, where $A_{\mathbf{k}}$ is defined with $\partial_{\mathbf{k}}$ as $A_{\mathbf{k}} = \langle u | i\partial_{\mathbf{k}} u \rangle$. However, the gauge invariant partial derivative of position \mathbf{x} and time t does not satisfy our requirement. Thus we introduce the lattice covariant derivative in the Hilbert bundle denoted by ∇_{x^μ} , whose property is given in Table I and corresponding gauge invariant derivative $\nabla_{x^\mu} + iA_{x^\mu}$ satisfies the boundary conditions. Our discussion in last section is the case where lattice covariant derivative acting on phase space functions and is given in the first row. The last row in Table I shows how lattice covariant derivative acting on Bloch functions. Comparing the first row and the last row, we see that when lattice covariant derivative acting on Bloch functions, in addition to the first two terms which treat Bloch functions in the same way as phase space functions, the third term resolves the issue the periodicity difference of Bloch functions at different position and time in the same manner.

With lattice covariant derivative, the definition of Berry connection is straight forward:

$$A_{x^\mu}(\mathbf{k}; \mathbf{x}, t) \equiv i \langle u(\mathbf{k}; \mathbf{x}, t) | \nabla_{x^\mu} u(\mathbf{k}; \mathbf{x}, t) \rangle, \quad (36)$$

$$A_{\mathbf{k}}(\mathbf{k}; \mathbf{x}, t) \equiv i \langle u(\mathbf{k}; \mathbf{x}, t) | \partial_{\mathbf{k}} u(\mathbf{k}; \mathbf{x}, t) \rangle, \quad (37)$$

where the Bloch functions are normalized with the inner product:

$$\langle u_1 | u_2 \rangle = \frac{1}{v(\mathbf{x}, t)} \int_v d^3r u_1^*(\mathbf{r}, \mathbf{k}; \mathbf{x}, t) u_2(\mathbf{r}, \mathbf{k}; \mathbf{x}, t), \quad (38)$$

where $u_1(\mathbf{r}, \mathbf{k}; \mathbf{x}, t)$ and $u_2(\mathbf{r}, \mathbf{k}; \mathbf{x}, t)$ are two local Bloch functions of different bands. Here because $\nabla_{x^\mu} u(\mathbf{r}, \mathbf{k}; \mathbf{x}, t)$ is periodic in \mathbf{r} , the integral in a unit-cell becomes reasonable. The factor $\frac{1}{v(\mathbf{x}, t)}$ in Eq. (38) can be viewed as the volume measure and is position and time dependence, which is another indication that lab frame is “curved” for electrons. This factor is also necessary for lattice covariant derivative to satisfy the Leibniz rule: $\nabla_{x^\mu} \langle u' | u \rangle = \langle \nabla_{x^\mu} u' | u \rangle + \langle u' | \nabla_{x^\mu} u \rangle$, where the total inner product on the left hand is treated as a phase space function.

The corresponding Berry curvature is defined with lattice covariant derivative as

$$\Omega_{k_i k_j} \equiv i [\langle \partial_{k_i} u | \partial_{k_j} u \rangle - \langle \partial_{k_j} u | \partial_{k_i} u \rangle], \quad (39)$$

$$\Omega_{k_i x^\mu} \equiv i [\langle \partial_{k_i} u | \nabla_{x^\mu} u \rangle - \langle \nabla_{x^\mu} u | \partial_{k_i} u \rangle], \quad (40)$$

$\Omega_{\mathbf{x}\mathbf{x}}$ is a second order quantity, which will not be discussed here. However, from the above definition the relation between Berry curvatures $\Omega_{\mathbf{k}\mathbf{x}}$ and Berry connections is not so trivial. It turns out that the relation $\Omega_{k_i x^\mu} = \partial_{k_i} A_{x^\mu} - \nabla_{x^\mu} A_{k_i}$ is valid only if the lattice covariant derivative of Berry connection $A_{\mathbf{k}}$ is defined as

$$\nabla_{x^\mu} A_{k_i} \equiv \partial_{x^\mu} A_{k_i} - \Gamma_{m\mu}^n k_n \partial_{k_m} A_{k_i} - \Gamma_{j\mu}^i A_{k_j}, \quad (41)$$

where the first two terms treat the Berry connection as a normal phase space function. However, we have an additional term. If looking at the form of Eq. (27) which

phase space quantities	examples	lattice covariant derivatives
scalar functions	$\varepsilon(\mathbf{k}; \mathbf{x}, t)$	$\nabla_{x^\mu} \varepsilon \equiv \partial_{x^\mu} \varepsilon - \Gamma_{m\mu}^n k_n \frac{\partial \varepsilon}{\partial k_m}$
vectors	$A_k(\mathbf{k}; \mathbf{x}, t)$	$\nabla_{x^\mu} A_{k_i} \equiv \partial_{x^\mu} A_{k_i} - \Gamma_{m\mu}^n k_n \frac{\partial A_{k_i}}{\partial k_m} - \Gamma_{j\mu}^i A_{k_j}$
Bloch functions	$u(\mathbf{r}, \mathbf{k}; \mathbf{x}, t)$	$\nabla_{x^\mu} u \equiv \partial_{x^\mu} u - \Gamma_{m\mu}^n k_n \frac{\partial u}{\partial k_m} + \Gamma_{n\mu}^m r^n \frac{\partial u}{\partial r^m}$

Table I: lattice covariant derivative of different phase space subjects

is the covariant derivative of a covector form \mathbf{k} , we can see that the last term in Eq. (41) is a manifestation of the vector property of Berry connection $A_{\mathbf{k}}$. We summarize this property in the second row of Table I. It can be easily checked that in deed $A_{\mathbf{k}}$ transforms in the same way as the coefficient of a three-dimensional vector under Newtonian coordinate transformation. Mathematically, this additional term is due to the commutation relation $[\nabla_{x^\mu}, \frac{\partial}{\partial k_i}]u = \Gamma_{m\mu}^i \frac{\partial}{\partial k_{cm}} u$, where u is the local Bloch function. It is necessary for the gauge invariance of Berry curvatures. And Berry curvatures $\Omega_{k_i k_j}$, $\Omega_{k_i x^j}$ can be viewed as second rank tensors.

B. Energy correction and complete equations of motion

We have discussed the lattice covariant derivative of Bloch functions and the corresponding Berry connections. A complete discussion should also includes the property of lattice covariant derivative acting on quantum operators such as the local Hamiltonian. This can be achieved by imposing Leibniz rule such that

$$\nabla_{x^\mu} [\hat{S}u](\mathbf{k}; \mathbf{x}, t) \equiv (\nabla_{x^\mu} \hat{S})u(\mathbf{k}; \mathbf{x}, t) + \hat{S}(\mathbf{k}; \mathbf{x}, t) \nabla_{x^\mu} u, \quad (42)$$

where $\hat{S}(\mathbf{k}; \mathbf{x}, t)$ is some operator in Hilbert bundle which keeps the periodicity of Bloch functions. With the above requirement, we can directly define the deformation potential operator \hat{D}_m^n in arbitrary crystal system as

$$\nabla_{x^\mu} \hat{H}(\mathbf{k}; \mathbf{x}, t) \equiv \Gamma_{n\mu}^m(x, t) \hat{D}_m^n. \quad (43)$$

We find that for a generic lattice Hamiltonian as shown in Eq. (3), $\hat{D}_m^n = \mathcal{V}_m^n - \frac{1}{m_e} (\frac{1}{i} \frac{\partial}{\partial r^m} + k_m) (\frac{1}{i} \frac{\partial}{\partial r^n} + k_n)$, which is exactly the one appearing in Eq. (10). Historically, deformation potential operator is first derived using Lagrangian coordinate [18]. Here we show that it is simply the lattice covariant derivative of local Hamiltonian. This conclusion only relies on the existence of one to one correspondence between ionic distribution and local Bravais lattice.

With lattice covariant derivative, most well known results have the same analytical form only with partial derivatives replace by lattice covariant derivatives. For example the Hellmann–Feynman theorem in the deformation crystal case can be written as:

$$\nabla_{x^\mu} \varepsilon(\mathbf{k}; \mathbf{x}, t) = \langle u(\mathbf{k}; \mathbf{x}, t) | \hat{D}_n^m | u(\mathbf{k}; \mathbf{x}, t) \rangle \Gamma_{m\mu}^n, \quad (44)$$

where the left hand side is to treat the local band energy as a phase space function and the right hand side comes from the lattice covariant derivative of the expectation values of local Hamiltonian in Bloch states. Comparing to Eq. (20), it is obvious that deformation potential D_n^m is just the expectation value of the deformation potential operator.

Next we discuss the first order correction to energy. It contains static part and dynamical part. The static contribution comes from the expectation value of the gradient correction Eq. (10) in the wave-packet states, which has two terms: the potential correction $\Gamma_{jk}^i(\mathbf{x}, t) \langle u | \hat{O}_i^{jk} | u \rangle$ and the gradient correction $\Gamma_{ni}^m \mathbf{I} \mathbf{m}[\langle u | D_{mn} - \hat{D}_{mn} | \partial_{k_i} u \rangle]$. The dynamical part comes from the coupling between lattice rotation and self-rotation of wave-packet: $2\boldsymbol{\omega} \cdot \mathbf{J}$, which is a Zeeman type coupling with $\mathbf{J} = m_e \frac{i}{2\hbar} \langle \partial_{\mathbf{k}} u | \times (\varepsilon - \hat{H}) | \partial_{\mathbf{k}} u \rangle$ the angular momentum of wave-packet. This can be understood from the similarity between the form of Coriolis force in Eq. (26) to Lorentz force. The detailed derivation of these correction terms is given in Appendix D. In summary, the total energy up to first order reads:

$$\varepsilon_{tot} = \varepsilon + \Gamma_i \text{Im} \langle u | D - \hat{D} | \partial_{k_i} u \rangle + \Gamma \langle \hat{O} \rangle + 2\boldsymbol{\omega} \cdot \mathbf{J}. \quad (45)$$

Up till now, we have all the ingredients to write down the equations of motion up to first order. They are achieved by adding Berry curvatures to the Eq. (25), (26) and using the total energy instead of local band energy. The results are

$$D_t \mathbf{x} = \partial_{\mathbf{k}} \varepsilon_{tot} - D_t \mathbf{k} \times \Omega_{\mathbf{k}} - \Omega_{\mathbf{k}T}, \quad (46)$$

$$D_t \mathbf{k} = -\nabla_{\mathbf{x}} \varepsilon_{tot} + m_e D_t \mathbf{x} \times 2\boldsymbol{\omega} - m_e \mathbf{a}, \quad (47)$$

which have the similar analytical form as the result in [10]. However, partial derivatives are replace by lattice covariant derivative and the geometrical meaning of each term is much clearer. Eq. (46) is the relative velocity of electron to ions and each term can be viewed as a spatial vector while Eq. (47) is the mechanical change of crystal momentum and each term can be viewed as a spatial covector. This geometrical property guarantees the covariant form of the equations of motion and allows us to directly write down the equations of motion in other coordinates related by Newtonian coordinate transformation. $\Omega_{\mathbf{k}}$ is the pseudo vector constructed from $\Omega_{\mathbf{k}\mathbf{k}}$. $\Omega_{\mathbf{k}T} = \Omega_{\mathbf{k}\mathbf{x}} \cdot \dot{\mathbf{x}} + \Omega_{\mathbf{k}t}$ will gives rise to the adiabatic current induced by strain rate and strain gradient. And the above equations of motion can be derived from

the complete first order Lagrangian:

$$L_e = -(\varepsilon_{tot} + \mathbf{W} \cdot \mathbf{k} + \frac{1}{2}m_e \mathbf{W}^2) + (\mathbf{k} + m_e \mathbf{W}) \cdot \dot{\mathbf{x}} \\ + (A_t + \dot{\mathbf{x}} \cdot \mathbf{A}_x) + D_t \mathbf{k} \cdot \mathbf{A}_k. \quad (48)$$

C. Applications

In this section, we discuss the piezoelectricity, flexoelectricity, strain rate induced orbital magnetization and electron stress tensor as well as their responses to deformation. Frequently, we need to extract a factor which is related to deformation e.g. strain, strain gradient and velocity gradient to get the corresponding response coefficient. This is achieved by defining the covariant strain derivative ∇_n^m , which has the physical meaning as the differentiation to the unsymmetrized strain tensor and is related to lattice covariant derivative as $\nabla_{x^\mu} = \Gamma_{n\mu}^m \nabla_n^m$. However, we should notice that this is true only when the position and time dependence of the system comes from the lattice vectors $\{\mathbf{a}_\alpha(\mathbf{x}, t)\}$ such that $\partial_{x^\mu} = \Gamma_{n\mu}^m a_\alpha^n \partial_{a_\alpha^m}$ in Table I. Similarly, we summarize its action on various phase space quantities in Table II.

1. deformation induced adiabatic charge current

For simplicity, in the discussion of deformation induced adiabatic charge current, we only consider band insulators at zero temperature such that the distribution function is simply a step function. First we study the total current of both ions and electrons under clamped-ion approximation. This approximation states that at each time the distribution of ions within a unit-cell follows the instantaneous strain of the unit-cell (although there can be internal strain contribution [17]). The first point to notice that in general a deformed band insulator is not locally charge neutral due to inhomogeneous electric polarization. Particularly, the electron charge density is given by the integration of density of state $-e \sum \int d^3k [1 + \text{tr}(\Omega_{kx}) - m_e 2\omega \cdot \Omega_k]$ [9], where the summation is over all occupied bands. Under periodic gauge of A_x in \mathbf{k} , it reads $-\frac{en_e}{v} - \partial_i P^i + em_e 2\omega \cdot \Omega$, where $\Omega = \frac{1}{(2\pi)^3} \int d^3k \Omega_k$ is quantized and $\mathbf{P} = -\frac{e}{(2\pi)^3} \sum \int d^3k A_k$ is the Vanderbilt polarization [8] and n_e the number of itinerate electrons per unit-cell. The first term is cancelled by the ionic charge density. Next we show that for band insulators at zero temperature, the total current is adiabatic and can be categorized as either electric polarization current or electric magnetization current besides the anomalous current. Particularly, the magnetization due to the motion of polarization dipole modifies charge pumping picture and leads to the concept of proper piezoelectricity [16, 25].

Using the equations of motion, it is straight forward to write down the total current density up to first order (Appendix E):

$$\mathbf{j}_{tot} = -em_e \mathbf{a} \times \Omega + \partial \times \mathbf{M} + \partial_t \mathbf{P} + \partial \times (\mathbf{P} \times \mathbf{W}) \quad (49)$$

where e is the absolute value of electron charge and the integral is in local \mathbf{k} space. And the periodic gauge for the real space Berry connections: $A_{x^\mu}(\mathbf{k}) = A_{x^\mu}(\mathbf{k} + 2\pi\mathbf{b})$ is used. The first term is the well known anomalous current density [26], with $\Omega = \frac{1}{(2\pi)^3} \int d^3k \Omega_k$. However, the anomalous current density is driven by the inertial force due to ionic acceleration. The second term is the magnetization current density, where $\mathbf{M} = -\frac{1}{(2\pi)^3} \frac{e}{2\hbar} \sum_n \int i \langle \partial_{\mathbf{k}} u_n | \times (\varepsilon_n + \hat{H} - 2\mu) | \partial_{\mathbf{k}} u_n \rangle$ is the orbital magnetization at zero temperature [27]. The third term is the polarization current density. Attention should be paid to the last term. It is the curl of $\mathbf{P} \times \mathbf{W}$, which indicates that $\mathbf{P} \times \mathbf{W}$ should be interpreted as the magnetization density. This term comes from the motion of a polarized material, which is actually a well known phenomenon in classical electro-magnetism. As magnetization and polarization form an 3+1 dimensional anti-symmetric tensor, they transform into each other under material motion. The picture is as follows: consider an initially stationary dipole moment \mathbf{P} composed by a pair of spatially separated positive and negative charge, if it begins to move at velocity \mathbf{W} , the two charges give rise to currents of opposite directions thus an effective current circuit is formed which gives rise to the orbital magnetization density $\mathbf{P} \times \mathbf{W}$. This effect shows the consistency between the classical electro-magnetism and the modern quantum theory of polarization and magnetization in solids.

We then consider the case where the lattice vectors are constant in space and only changes slowly with time and further assume that at each fixed time t , the lattice has time-reversal symmetry. Then the first term and second term in Eq. (49) vanish and using the elastic condition (8, 9) the remaining terms can be written in an intriguing form as

$$j_{tot}^i = \partial_t P^i - \Gamma_{m0}^i P^m + \Gamma_{m0}^m P^i. \quad (50)$$

The first term is the absolute change of polarization density under deformation. The second term is the directional change due to the deformation of crystalline directions. The last term is the magnitude change due to the deformation of unit-cell volume. Eq. (50) shows that the last two geometrical changes of polarization density should be subtracted to give the experimentally observed current density. This confirms the argument by Nelson and Vanderbilt [16, 28] that only the proper change of polarization can be observed experimentally. Substituting $\mathbf{P} = -\frac{e}{(2\pi)^3} \int d^3k A_k$ and $\partial_t = \Gamma_{n0}^m a_\alpha^n \partial_{a_\alpha^m}$, within our lattice covariant formula, Eq. (50) can be conveniently written as

	examples	lattice covariant derivatives
phase space functions	$\varepsilon(\mathbf{k}; \mathbf{x}, t)$	$\nabla_n^m \varepsilon \equiv a_\alpha^m \frac{\partial \varepsilon}{\partial a_\alpha^n} - \Gamma_{m\mu}^n k_n \frac{\partial \varepsilon}{\partial k_\mu}$
phase space vectors	$A_k(\mathbf{k}; \mathbf{x}, t)$	$\nabla_n^m A_{k_i} \equiv a_\alpha^m \frac{\partial A_{k_i}}{\partial a_\alpha^n} - k_n \partial_{k_m} A_{k_i} - \delta_n^i A_{k_m}$
Bloch functions	$u(\mathbf{r}, \mathbf{k}; \mathbf{x}, t)$	$\nabla_n^m u \equiv a_\alpha^m \frac{\partial u}{\partial a_\alpha^n} - k_n \frac{\partial u}{\partial k_m} + r^n \frac{\partial u}{\partial r^m}$

Table II: covariant strain derivative of different phase space subjects

$$j^i = -e\Gamma_{m0}^n \int \frac{d^3k}{(2\pi)^3} [\nabla_n^m A_{k_i} - \partial_{k_i} A_n^m], \quad (51)$$

where the periodic gauge condition for $A_t = \Gamma_{m0}^n A_n^m$ is used again to retain this gauge invariant form and $A_n^m = i\langle u | \nabla_n^m u \rangle$. Noticing Γ_0 denotes the strain rate and by defining the proper piezoelectric constant as $e_n^{mi} = \frac{\partial j^i}{\partial \Gamma_{m0}^n}$, we have an explicit expression for e_n^{mi} as

$$e_n^{mi} = -e \int \frac{d^3k}{(2\pi)^3} [i\langle \partial_{k_i} u | \nabla_n^m u \rangle - i\langle \nabla_n^m u | \partial_{k_i} u \rangle], \quad (52)$$

which is nothing but the integral of Berry curvature involving \mathbf{k} and strain. And lattice covariant strain derivative gives an explicit meaning for the strain derivative. Its expression in terms of deformation potential operator is discussed in Appendix G.

Another consequence of Eq. (50) is that the charge pumping picture should be revised in deforming crystal case. The usual picture states that when the system varies slowly and periodically in time, the charge pumped through a fixed plane in lab frame during one cycle is quantized [7]. However, due to the last two terms in Eq. (50), this picture is changed due to that the right hand side is not a total time derivative. To see this, by multiplying a factor $v\mathbf{b}^\alpha$ on both sides, Eq. (50) reads:

$$j_{tot}^i v b_i^\alpha = -\partial_t (v b_i^\alpha P^i), \quad (53)$$

where $v(t)$ is the unit-cell volume and $\mathbf{b}^\alpha(t)$ is the reciprocal lattice vectors. Now the right hand side becomes a total time derivative and the left hand side is the current passing through a lattice plane unit-cell, where \mathbf{b}^α is the normal direction. After integration in time, the left hand side gives the total charge pumped through a lattice plane unit-cell and the right hand side is the difference of $v b_i^\alpha P^i$ between initial and final state. Suppose the initial and final states are the same, from the uncertainty of P^i , the charge pumped is quantized to some integer. However, noticing that the lattice plane unit-cell is constantly changing during the time cycle, the pumped charge through a fixed surface plane in lab frame is not necessarily quantized.

2. Strain gradient induced polarization and strain rate induced magnetization

The first order current density comes from the variation of the zeroth order polarization/magnetization. To

study the polarization/magnetization induced by strain gradient/rate, current density accurate to second order is needed. As pointed in the work [29], polarization/magnetization due to inhomogeneity can be divided into two parts: (1) the zeroth order polarization/magnetization formula expressed with inhomogeneity modified Bloch functions; (2) the Chern-Simons contribution expressed with zeroth order local Bloch function. The former will be deferred to future study. Here we concentrate on the Chern-Simons contribution to polarization/magnetization from electrons.

Two results are discussed here: the polarization induced by the strain gradient denoted by lattice connection and orbital magnetization induced by strain rate denoted by the gradient of velocity field. The former phenomenon is well known as flexoelectricity[12] while the latter phenomenon we call dynamical magnetization. We find that the Chern-Simons contribution to both effects share the same response tensor coefficient given by

$$\mu_n^{mij} = \int [A_{k_i} \nabla_n^m A_{k_j} + A_{k_j} \partial_{k_i} A_n^m + A_n^m \partial_{k_j} A_{k_i}], \quad (54)$$

which is just the \mathbf{k} space integral of a Chern-Simons form involving one strain parameter and two \mathbf{k} parameter. A_n^m is the Berry connection in terms of strain.

The tensor coefficient μ_n^{mij} is anti-symmetric respect to the indices ij and symmetric to mn . The former property is inherited from Chern-Simons form and the latter is due to the vanishing of lattice covariant derivative of Bloch functions under local rotation. In terms of this coefficient, the Chern-Simons polarization and magnetization induced by strain gradient and strain rate respectively can be written as

$$P_{cs}^i = e\Gamma_{mj}^n \mu_n^{mij}, \quad (55)$$

$$M_{cs}^{ij} = -e\partial_m W^n \mu_n^{mij} + (P_{cs}^i W^j - P_{cs}^j W^i). \quad (56)$$

Eq. (55) is the Chern-Simons contribution to flexoelectricity, where the strain gradient is denoted by lattice connection $\{\Gamma_{mj}^n\}$. The well known picture to understand flexoelectricity is introduced by Tagantsev, where flexoelectricity is described by the ionic effective Born charge multiplied by the displacement induced by strain gradient [17]. The major challenge is the calculation of the effective charge. The longitudinal polarization can be calculated from the local charge density response to ionic position [25, 30]. However, the transverse part involves the current response to strain gradient[30]. As

	polarization	orbital magnetization
intrinsic contribution	$\mathbf{P}_{in} = e \int A_{\mathbf{k}}$	$\mathbf{M}_{in} = \mathbf{M} + \mathbf{P} \times \mathbf{W}$
Chern-Simons contribution	$\mathbf{P}_{cs}^i = e \Gamma_{mj}^n \mu_n^{mij}$	$M_{cs}^{ij} = -e \partial_m W^n \mu_n^{mij} + (P_{cs}^i W^j - P_{cs}^j W^i)$

Table III: electric polarization and orbital magnetization

can be seen from Appendix E, in deed we achieve the above formula by considering the response of current to strain gradient and strain rate. The key point is to calculate the Abelian Chern-Simons form (54), which is a tractable problem.

Eq. (56) is the dynamical magnetization as clearly indicated by the appearance of velocity field. The first term is induced by the gradient of velocity field, which is the strain rate experienced by ions. It couples to the same tensor coefficient of Chern-Simons flexoelectricity. This indicates that materials with large bulk flexoelectricity effect may also demonstrate observable dynamical magnetization. The second term is the transformation from polarization to magnetization due to ionic motion as discussed before.

We conclude by summarizing the different parts of polarization/magnetization in Table III, which includes the zeroth order contributions intrinsic to local lattices and

the Chern-Simons contribution due to inhomogeneity.

3. Stress tensor and its responses

The electron stress tensor response to geometrical background is a very interesting problem. Particularly, the response to velocity gradient is known as viscosity term and is a manifestation of the rigidity of the electron system. Electron viscosity has been studied in different cases such as the integer Hall system [31, 32], fractional quantum Hall [33–35], topological insulators [36], superfluid [37] and in the time dependent DFT theory [38]. Here we give a general formula of electron energy stress tensor in a spatially homogeneous band insulator at zero temperature. Its response to lattice deformation is explicitly shown in the following form:

$$\mathcal{T}_j^i = D_j^i + 2\omega \cdot \nabla_j^i \mathcal{J} + \Gamma_{m0}^n \eta_{nj}^{mi} + a \cdot \nabla_j^i P_{m_e} + \frac{m_e}{v} W^i W^j - [W^j j_{m_e}^i + i \leftrightarrow j]. \quad (57)$$

where the left hand side is the stress energy tensor. The derivation is given in Appendix F. First we would like to point out that the indices i and j are symmetric on both sides of the equation. This is because energy stress tensor can be viewed as the unsymmetrized strain derivative of electron energy. And this covariant strain derivative vanishes when strain is antisymmetric i.e crystal under rigid body rotation.

The above expression is for a particular filled band while the total energy stress tensor is the sum of all occupied bands. $\mathcal{D}_j^i = \int \frac{d^3 k}{(2\pi)^3} D_j^i$ is the contribution from deformation potential. It gives the leading order contribution to stress tensor. The second term is the response of stress tensor to the rotation of lattices in time, which is the anti-symmetric part of ionic velocity gradient. \mathcal{J} is the angular momentum for a filled band.

$$\nabla_i^j \mathcal{J}^{mn} = a_\alpha^j \frac{\partial \mathcal{J}^{mn}}{\partial a_\alpha^i} - \delta_i^m \mathcal{J}^{jn} - \delta_i^n \mathcal{J}^{mj} + \delta_i^j \mathcal{J}^{mn}, \quad (58)$$

where $\mathcal{J}^{mn} = m_e \int \frac{d^3 k}{(2\pi)^3} \text{Im} \langle \partial_{k_m} u | (\varepsilon + \hat{H}) | \partial_{k_n} u \rangle$. The first three terms in Eq. (C6) are the strain derivative of a second rank tensor in retrospect to the first rank vector case exemplified by Berry connection term

in Table II. The last term comes from the strain derivative of the volume element in \mathbf{k} space, which reads $\nabla_n^m(d^3 k) = -\delta_n^m d^3 \mathbf{k}$. If we are to put strain derivative outside of the integral $\int d^3 \mathbf{k}$, this term always appears. Equivalently, we can view a phase space quantity after integration in \mathbf{k} space as a real space density quantity. The last term is a manifestation of this density property.

The fourth term in Eq. (57) is the response to strain rate, which is often referred to as the viscosity term. The viscosity tensor has the following explicit form as:

$$\eta_{nj}^{mi} = \int d^3 k [i \langle \nabla_n^m u | \nabla_j^i u \rangle - i \langle \nabla_j^i u | \nabla_n^m u \rangle], \quad (59)$$

where is simply the integral of Berry curvature in terms of strain parameter in \mathbf{k} space. Again the meaning of strain derivative is only clear within our theory as given in Table II. This term is automatically antisymmetric between the two groups of indices mn and ij , thus is dissipationless. And both mn and ij are symmetric within their own groups. This symmetric property is inherited from the fact that $|\nabla_n^m u\rangle = 0$ when m, n are anti-symmetric i.e rigid body rotation. Its expression in terms of deformation potential operator is given in Appendix G.

The third term in Eq. (57) is the response to acceleration. $P_{m_e} = m_e \int d^3k A_k$ is the mass polarization of electron and

$$\nabla_i^j P_{m_e}^n = a_\alpha^j \frac{\partial P_{m_e}^n}{\partial a_\alpha^i} - \delta_i^n P_{m_e}^j + \delta_i^j P_{m_e}^n. \quad (60)$$

Comparing to Eq. (58), it is easily to see this is the strain derivative of a vector density. Noticing the periodic gauge condition for A_n^m , actually $\nabla_i^j P_{m_e}^n = \frac{m_e}{e} e_j^{in}$ is just the proper piezoelectric constant multiplied by a factor $\frac{m_e}{e}$.

The last two terms Eq. (57) has the signature of a perfect fluid with energy density and energy current density $(\frac{m_e}{v}, -j_{m_e})$ in coordinates relative to ions. After transforming back to lab frame with relative velocity $-\mathbf{W}$, we have those terms as part of the energy stress tensor. And \mathbf{j}_{m_e} is the mass current density with expression $j_{m_e}^i = \frac{m_e}{e} \Gamma_{n0}^m e_m^{ni} + \frac{m_e W^i}{v} - m_e^2 (\mathbf{a} \times \boldsymbol{\Omega})^i + (\partial \times \mathcal{J})^i$ in the spatial homogeneous case.

Here we only discussed the spatial homogeneous case for band insulators. The physical meaning of the above stress energy tensor is to provide a force effect on the dynamics of ions as shown in the derivation Appendix F. It is also interesting to study the hydrodynamics of electrons in a metal under deformation to see the effect of energy stress tensor on the equations of motion. And in that case we need to solve the Boltzman equation in combination with the equations of motion Eq. (46, 47). And we didn't include the strain gradient contribution to the energy stress tensor, which will be referred to our next paper.

V. CONCLUSION

In summary, we have developed a theory describing the semiclassical dynamics of electrons in deforming crystals up to the first order of strain gradient, strain rate and lattice acceleration. Our theory is based on lattice bundle picture, where local lattices are introduced to account for the local property of deforming crystals. To compare quantities associated with local lattices with different periodicities, a derivative operation called lattice covariant derivative is introduced. It takes the place of partial derivative in expressing the equations of motion including Berry phase effect. In general, lattice covariant derivative allows our results expressed in a familiar and covariant form under Newtonian coordinate transformation. The geometrical effect of lattice deformation is made explicit in terms of our lattice covariant formalism. Many deformation effects resemble the effects in a curved spacetime even if expressed in the Euclidean lab frame coordinates.

Our formula considers the deformation of an original periodic Hamiltonian and makes no other particular assumption about the property of the Hamiltonian. Thus we expect the results can be easily applied to other periodic systems such as the photonic crystal or cold atom

systems. Moreover, our approach provides a way to generate non-trivial geometry for particles coupled to a deformed background. In other systems of different order parameter (in our case the lattice vectors), we expect other types of geometry can be achieved. As the focus of this paper is to set up the frame work of our lattice covariant formula, a lot of discussions in the application part is far from complete. The most obvious direction to pursue is to include the strain gradient contribution to Bloch functions and the electron energy stress tensor.

Acknowledgments

The authors thank Junren Shi, Ji Feng, Michael Stone for insightful discussions, Cong Xiao and Xiao Li for revising this paper. This work was supported by China 973 Program (2013CB921900 and 2012CB921300).

Appendix A: Lattice frame

In the main text, the results are expressed in lab frame. This has the advantage that the physical picture is more transparent. However, it is more convenient to derive the results in another curvilinear frame called lattice frame. This is similar to the relation between Euclidean and Lagrangian description in fluid dynamics. This coordinate transformation method in dealing with deforming crystal problem is introduced by Whitfield [18].

Here we introduce the lattice frame and discuss its relation with the lattice bundle picture. Lattice frame coordinates are denoted as $\{x'^\alpha, t'\}$, with $\alpha = 1, 2, 3$ representing three crystalline directions. Given the positions of all lattice points in lab frame $\{\mathbf{R}_l(t)\}$, we define a smooth lattice field $\mathbf{R}(\mathbf{x}', t')$ in terms of lattice frame coordinates, which satisfies:

$$\mathbf{R}_l(t) \equiv \mathbf{R}(\mathbf{l}, t')|_{t=t'}. \quad (A1)$$

Then lab frame coordinates is related to lattice frame coordinates as

$$\mathbf{x} = \mathbf{R}(\mathbf{x}', t'), \quad (A2)$$

$$t = t'. \quad (A3)$$

From (A1), we see that lattice frame coordinates can be viewed as the continuity of the lattice points label. Any deforming crystal is mapped to a unit cubic lattice in lattice frame. We require that in a local region deformation is elastic which means the relation (A2) is reversible and \mathbf{x}' is also a function of \mathbf{x} and t . In later discussion, we will frequently use this reversibility and change the independent variables of the same fields from (\mathbf{x}', t') to (\mathbf{x}, t) or vice versa.

To connect to the lattice bundle picture introduced in the main body of this paper, we can define the lattice vector fields and velocity field as

$$\mathbf{a}_\alpha(\mathbf{x}', t') \equiv \partial_{x'^\alpha} \mathbf{R}(\mathbf{x}', t'), \quad (\text{A4})$$

$$\mathbf{W}(\mathbf{x}', t') \equiv \partial_{t'} \mathbf{R}(\mathbf{x}', t'). \quad (\text{A5})$$

The physical property of lattice vector fields and velocity field comes naturally from (A1) that

$$\mathbf{a}_\alpha\left(\frac{\mathbf{l} + (\mathbf{l} + 1^\alpha)}{2}, t'\right) = \mathbf{R}_{\mathbf{l}+1^\alpha}(t') - \mathbf{R}_{\mathbf{l}}(t'), \quad (\text{A6})$$

$$\mathbf{W}(\mathbf{l}, t') = \dot{\mathbf{R}}_{\mathbf{l}}(t'). \quad (\text{A7})$$

However, from the definition (A1), Eq. (A6) does not necessarily holds exactly. Here we impose the second requirement for lattice field such that the LHS and RHS of Eq. (A6) equal. This is to keep our theory accurate in the first order gradient of lattice fields at least in the case of constant strain gradient. In the constant strain gradient case, we have the following form of lattice field $\mathbf{R}(\mathbf{x}', t')$:

$$\mathbf{R}(\mathbf{x}', t') = \mathbf{C}_\alpha^1(t')x'^\alpha + \frac{1}{2}\mathbf{C}_{\alpha\beta}^2(t')x'^\alpha x'^\beta + \mathbf{C}^0(t'), \quad (\text{A8})$$

where $\mathbf{C}_{\alpha\beta}^2$ describes a constant strain gradient in space. After substituting Eq. (A8) into Eq. (A6), we can see that Eq. (A6) holds exactly.

From the above definition of lattice vector fields and velocity fields, it is straightforward to show that

$$(\mathbf{a}_\alpha \cdot \partial)\mathbf{a}_\beta - (\mathbf{a}_\beta \cdot \partial)\mathbf{a}_\alpha = 0, \quad (\text{A9})$$

$$(\mathbf{a}_\alpha \cdot \partial)\mathbf{W} - (\mathbf{W} \cdot \partial)\mathbf{a}_\alpha = \partial_t \mathbf{a}_\alpha, \quad (\text{A10})$$

which is the elastic relation addressed by Eq. (67). This shows the consistency between the definition here and the discussion in the main body of this paper. Actually elastic condition is the necessary condition for the existence of a local lattice fields $\mathbf{R}(\mathbf{x}', t)$.

Next we discuss the metrics in lattice frame. In lattice frame, lattice points always have unit cubic lattice coordinates and the deformation is described by the metric tensor in this curvilinear coordinate system. This is contrast to lab frame description where coordinate of lattice points are crucial. The four-dimensional metric tensor in lattice frame is

$$G_{\alpha\beta} = \frac{\partial x^i}{\partial x'^\alpha} \frac{\partial x^i}{\partial x'^\beta} = a_\alpha^i a_\beta^i, \quad (\text{A11})$$

$$G_{0\alpha} = \frac{\partial x^i}{\partial t'} \frac{\partial x^i}{\partial x'^\alpha} = W^i a_\alpha^i, \quad (\text{A12})$$

where we choose $(-1, 1, 1, 1)$ for the Minkovski metric signature. We see that from the above expression the spatial part of metric is just the contraction between two lattice

vectors and the time-space component of metric is just the velocity field projected to lattice frame coordinate directions. This is consistent with the geometric method of describing deformation effect [39, 40] where metric tensor is introduced to account for strain effect. Next, we discuss how the metric fields couple to the first principle Hamiltonian of electrons written in lattice frame.

Appendix B: Gradient expansion to crystal potential

Viewed in lab frame, the total crystal potential which depends on deformed lattice points is responsible for all the deformation effects. However, this potential is not easy to dealt with since it has no periodicity. So it is crucial to write the potential in a tractable form. In the case of slowly varying deformation, this is done by expanding the total potential in the first order of strain gradient. Here we show how this process can be conducted with the help of lattice frame defined previously.

In general, the crystal potential is a function of the relative position between electron and all ions

$$\bar{V}(\{\mathbf{R}_{\mathbf{l}\tau} - \mathbf{x}\}), \quad (\text{B1})$$

where \mathbf{x} is the position of electrons expressed in lab frame. \mathbf{l} is lattice point label and τ is the label of ions inside a unit-cell. Here we assume the position of ions inside a unit-cell is completely determined by the lattice points positions while there are exceptions as mentioned earlier in this paper. Thus $\mathbf{R}_{\mathbf{l}\tau}(\{\mathbf{R}_{\mathbf{l}'}\})$ can be written as a function of all the lattice points. Due to translational invariance of the whole crystal, when we displace all lattice points by the same amount, all ions in a unit-cell will be translated by the same value as well. This property is described by the formula: $\mathbf{R}_{\mathbf{l}\tau}(\{\mathbf{R}_{\mathbf{l}'}\}) - \mathbf{C} = \mathbf{R}_{\mathbf{l}\tau}(\{\mathbf{R}_{\mathbf{l}'} - \mathbf{C}\})$ with \mathbf{C} some constant displacement. Thus we can absorb the overall constant translation of $\mathbf{R}_{\mathbf{l}\tau}$ into its $\{\mathbf{R}_{\mathbf{l}'}\}$ dependence. Thus when $\mathbf{C} = \mathbf{x}$, the total crystal potential can be written as a function of the position difference between electron and lattice points:

$$\bar{V}(\{\mathbf{R}_{\mathbf{l}\tau} - \mathbf{x}\}) = \bar{V}(\{\mathbf{R}_{\mathbf{l}\tau}(\{\mathbf{R}_{\mathbf{l}'} - \mathbf{x}\})\}) \equiv V(\{\mathbf{R}_{\mathbf{l}} - \mathbf{x}\}), \quad (\text{B2})$$

where by defining the crystal potential as $V(\{\mathbf{R}_{\mathbf{l}} - \mathbf{x}\})$ we eliminate the label of ions within a unit-cell.

The distribution of $\{\mathbf{R}_{\mathbf{l}}\}$ is not periodic in general for a deforming crystal. However, for slowly varying deformation, we can apply local approximation to transform it into a more tractable form. It is based on the assumption that only ions within some length scale that is much smaller than the length scale of strain variation contributes to the above crystal potential. This is true for metals and non-polar insulators. For polar materials,

the macroscopic electric field caused by polarization need to be attended to the potential and the argument here applies the local part. With the lattice field defined in (A1), we have $\mathbf{R}_l(t) = \mathbf{R}(\mathbf{l}, t)$. Expanding \mathbf{l} respect to the electron position in lattice frame \mathbf{x}' , we have:

$$\begin{aligned} \mathbf{R}_l(t) - \mathbf{x} &= \mathbf{R}(\mathbf{l}, t) - \mathbf{R}(\mathbf{x}', t) \\ &\approx (l - x')^\alpha \mathbf{a}_\alpha(x, t) + \frac{1}{2}(l - x')^\alpha (l - x')^\beta (\mathbf{a}_\beta \cdot \boldsymbol{\partial}) \mathbf{a}_\alpha(x, t), \end{aligned} \quad (\text{B3})$$

where the last term is a first order small quantity proportional to the spatial gradient of lattice vector fields. Substituting back into (B2) and utilizing the property of lattice connection Eq. (5), the Taylor expansion of potential with respect to the second term in Eq. (B3) gives the potential as

$$V(\{\mathbf{R}_l - \mathbf{x}\}) \approx V(\{(l^\alpha - x'^\alpha) \mathbf{a}_\alpha(x, t)\}) + \frac{1}{2} \Gamma_{jk}^i \hat{O}_i^{jk}, \quad (\text{B4})$$

where $\{\Gamma_k\}$ is the lattice connection introduced in Eq. (4). We call the above procedure the gradient expansion to crystal potential.

The first term is the potential given by the local lattice at the electron \mathbf{x} . It is still not periodic due to the position dependence of $\mathbf{a}_\alpha(\mathbf{x}, t)$. This can be expected in the lattice bundle picture as electron moves it experiences different local lattices with potentials of different periodicities. However, the advantage here is that if we transform to the lattice frame and apply local approximation, the first term becomes periodic and tractable. Actually, due to the invariance of crystal potential under rigid body rotation of all ions and electron at the same time, we can rotate three lattice vectors freely without changing the crystal potential i.e $V(\{(l^\alpha - x'^\alpha) \mathbf{a}_\alpha^i\}) = V(\{(l^\alpha - x'^\alpha) O_j^i \mathbf{a}_\alpha^j\})$ with $O_j^i O_k^j = \delta_{jk}$. This property means that the first term actually only depends on the lattice frame metric $\{G_{\alpha\beta} = \mathbf{a}_\alpha^i \mathbf{a}_\beta^i\}$.

The second term is the gradient correction to potential, where $\hat{O}_i^{jk} = \sum_l \frac{\partial V(\{\tilde{\mathbf{R}}_l - x'^\alpha \mathbf{a}_\alpha\})}{\partial \tilde{R}_l^i} (\tilde{R}_l - x'^\alpha a_\alpha)^k (\tilde{R}_l - x'^\alpha a_\alpha)^j$ with $\tilde{\mathbf{R}}_l(\mathbf{x}, t) = l^\alpha \mathbf{a}_\alpha(\mathbf{x}, t)$. It can be understood as the response of crystal potential operator to strain gradient denoted by $\{\Gamma_k\}$ and \hat{O}_i^{jk} is the response coefficient.

Appendix C: Schrodinger equation in lattice frame

Given the expression of total crystal potential (B4) up to first order of strain gradient, the Schrodinger equation in lab frame reads

$$i\partial_t \psi = \left[-\frac{1}{2m_e} \Delta + V_{tot}(\{(l^\alpha - x'^\alpha) \mathbf{a}_\alpha\}) \right] \psi, \quad (\text{C1})$$

where $\Delta = \partial_x^2$ is the Laplace operator in lab frame and

$$V_{tot} = V(\{(l^\alpha - x'^\alpha) \mathbf{a}_\alpha\}) + \frac{1}{2} \Gamma_{jk}^i \hat{O}_i^{jk} \quad (\text{C2})$$

comes from Eq. (B4). It is very attempting to express the Schrodinger equation lattice frame (\mathbf{x}', t') due to the fact that the potential only depends on $\{l^\alpha - x'^\alpha\}$ and lattice frame metric.

During the transformation to lattice frame, if we require that wave-function invariant under coordinate transformation, then the Schrodinger equation in lattice frame simply reads

$$i\partial_{t'} \psi = \left\{ -\frac{1}{2m} \Delta' - iW'^\alpha \partial'_\alpha + V_{tot}(\{(l^\alpha - x'^\alpha) \mathbf{a}_\alpha\}) \right\} \psi', \quad (\text{C3})$$

where $\Delta' = \frac{1}{\sqrt{G'}} \partial'^\alpha (\sqrt{G'} \partial'_\alpha)$ is the Laplacian in lattice frame with $\partial'^\alpha = G'^{\alpha\beta} \partial'_\beta$, $\partial'_\beta = \frac{\partial}{\partial x'^\beta}$ and $G' = \det(G_{\alpha\beta})$. $\{G^{\alpha\beta}\}$ is the inverse matrix of $\{G_{\alpha\beta}\}$ and satisfies $G^{\alpha\beta} G_{\beta\gamma} = \delta_\gamma^\alpha$, with repeated indices summed. It has the explicit expression as

$$G^{\alpha\beta} = \frac{\partial x'^\alpha}{\partial x^i} \frac{\partial x'^\beta}{\partial x^i} = b_i^\alpha b_i^\beta, \quad (\text{C4})$$

where $\{b^\alpha\}$ is the reciprocal lattice vector. In order to be more transparent about the meaning of $G_{0\alpha}$, we use the symbol $W'_\alpha = G_{0\alpha}$ to denote this component of metric tensor. Then we only have spatial indices and the spatial part of metric tensor $\{G'^{\alpha\beta}, G'_{\alpha\beta}\}$ can be used to raise and lower indices. For example, we have

$$W'^\alpha = G^{\alpha\beta} W'_\beta = b_i^\alpha W^i. \quad (\text{C5})$$

However, there is a problem about the Schrodinger equation (C3) that the Hamiltonian on the right hand side is not Hermitian with respect to the inner product $\int dx' \sqrt{G}$. This inner product is inherited from the definition in lab frame. Since during the transformation the wave-function is kept invariant, to ensure the probability of finding a electron in a given volume is the same expressed in both coordinates i.e $\Delta\rho = |\psi|^2 d^3x = |\psi|^2 \sqrt{G} d^3x'$, we have to define the inner product in lattice frame as $\int dx' \sqrt{G}$. So to resolve the non-Hermiticity problem, instead of keeping the wave-function invariant, we require the wave-function in lattice frame ψ' satisfies the following relation

$$|\psi|^2 d^3x = |\psi'|^2 d^3x', \quad (\text{C6})$$

as a result of which the physical meaning of wave-function is still kept while the inner product in lattice frame becomes $\int dx'$. Then we can choose the transformation

of wave-function and define the inner product in lattice frame as

$$\psi' \equiv (G)^{\frac{1}{4}} \psi, \quad (\text{C7})$$

$$\langle \varphi' | \psi' \rangle' \equiv \int \varphi'^* \psi' d^3 x'. \quad (\text{C8})$$

As can be seen later, this choice restores the Hermiticity of the Hamiltonian in lattice frame.

To complete the argument, the transformation relation for operators should also be specified. This can be done by requiring that physical observables have the same value calculated in both frames:

$$\int \varphi^* \hat{S} \psi d^3 x = \int \varphi'^* \hat{S}' \psi' d^3 x', \quad (\text{C9})$$

where \hat{S} and \hat{S}' are operators in lab frame and lattice frame respectively. Thus we see that operators transform as

$$\hat{S}' = \left| \frac{\partial x}{\partial x'} \right| \hat{S} \left| \frac{\partial x}{\partial x'} \right|^{-1}. \quad (\text{C10})$$

Equipped with this transformation relation, after some long but tedious algebra, we finally have the Schrodinger equation for ψ' in lattice frame as

$$i \partial_{t'} \psi' = \left[-\frac{1}{2m_e} (\partial'_\alpha - im_e W'_\alpha) (G'^{\alpha\beta} (\partial'_\beta - im_e W'_\beta)) + V_{tot}(\{(l^\alpha - x'^\alpha) a_\alpha(\mathbf{x}', t')\}) - \frac{1}{2} m_e W'_\alpha W'^\alpha + V_g \right] \psi', \quad (\text{C11})$$

where $V_g = \frac{1}{8m_e} \partial'_\alpha \partial'^\alpha \ln G + \frac{1}{32m_e} G^{\alpha\beta} (\partial'_\alpha \ln G) (\partial'_\beta \ln G)$ is a pure geometrical quantity. It is second order in strain gradient thus will be discarded in our first order theory. It can be checked that the Hamiltonian in the above Schrodinger equation is Hermitian with respect to the inner product (C8).

Appendix D: Lagrangian of wave-packet

The Schrodinger equation in lattice frame is still hard to solve. The Hamiltonian in Eq. (C11) is neither periodic nor static. However, it is easily seen that both the aperiodicity and time-dependence come from the fields

$\{W'^\alpha(\mathbf{x}', t'), G^{\alpha\beta}(\mathbf{x}', t')\}$. So if deformation varies slowly in position and time, local approximation and adiabatic approximation can be applied to solve this problem. This can be done systematically with wave-packet method. We refer to the paper by Sundaram and Niu [10] for a more complete discussion of this method. The basic idea is that if we have a wave-packet state of electron that is localized both in real space and reciprocal space, with its center position in lattice frame as \mathbf{x}'_c and \mathbf{q}'_c respectively, the effective Hamiltonian is given by the Taylor expansion of position operator in metric fields relative to the center position of wave-packet. The zeroth order and first order Hamiltonians for the wave-packet state thus read

$$\hat{H}'_c = -\frac{1}{2m} G_c^{\alpha\beta} (\partial'_\alpha - im_e W'_{c\alpha}) (\partial'_\beta - im_e W'_{c\beta}) + V(\{(l^\alpha - x'^\alpha) a_{c\alpha}\}) - \frac{1}{2} m_e W'_{c\alpha} W'^\alpha_c, \quad (\text{D1})$$

$$\Delta \hat{H}'_c = \frac{1}{2} [(x'^\alpha - x'^\alpha_c) \frac{\partial \hat{H}'_c}{\partial x'^\alpha_c} + \frac{\partial \hat{H}'_c}{\partial x'^\alpha_c} (x'^\alpha - x'^\alpha_c)] + \frac{1}{2} \Gamma^i_{jk}(x'_c, t') \hat{O}^{jk}_i \{(l^\alpha - x'^\alpha) a_{c\alpha}\}, \quad (\text{D2})$$

where $\{G_c^{\alpha\beta}, W'_{c\alpha}\}$ are fields evaluated at position (\mathbf{x}'_c, t') .

The Hamiltonian (D1) seems complicated but is actually easy to solve since it is periodic and the metric tensor and velocity field are just parameters. To solve this eigen problem, first we define the gauge invariant wave-vector

\mathbf{k}'_c as

$$\mathbf{k}'_c = \mathbf{q}'_c - m_e \mathbf{W}'_c. \quad (\text{D3})$$

Then the eigenstate and eigen value of Hamiltonian (D1) reads

$$\tilde{\psi}'_c(\mathbf{x}'; \mathbf{q}'_c, \mathbf{x}'_c, t') = e^{i\mathbf{q}'_c \cdot \mathbf{x}'} u'(\mathbf{x}'; \mathbf{k}'_c, \mathbf{x}'_c, t'), \quad (\text{D4})$$

$$\tilde{\varepsilon}'_c(\mathbf{q}'_c, \mathbf{x}'_c, t') = \varepsilon'_c(\mathbf{k}'_c, \mathbf{x}'_c, t') - \frac{1}{2} m_e W'_c{}^\alpha W'_{c\alpha}, \quad (\text{D5})$$

where $u'(\mathbf{x}'; \mathbf{k}'_c, \mathbf{x}'_c, t')$ and $\varepsilon'_c(\mathbf{k}'_c, \mathbf{x}'_c, t')$ are eigen-states and eigen-energy of the Hamiltonian without velocity field

$$\begin{aligned} \hat{H}'_c(\mathbf{k}'_c, \mathbf{x}'_c, t') = & -\frac{1}{2m} G_c^{\alpha\beta} (\partial'_\alpha + i k'_{c\alpha}) (\partial'_\beta + i k'_{c\beta}) \\ & + V(\{(l^\alpha - x'^\alpha) \mathbf{a}_{c\alpha}\}). \end{aligned} \quad (\text{D6})$$

As a first order theory in inhomogeneity, we do not need to consider the correction to the wave-function from the first order Hamiltonian (D2). But we do need to consider its correction to energy. To calculate this gradient correction, we first superpose the eigenstates (D4) to construct a electron wave-packet state. Then calculate the

expectation value of the first order Hamiltonian (D2) in this wave-packet state. Again this process is quite standard in wave-packet method [10], we just list the result here

$$\begin{aligned} \Delta \tilde{\varepsilon}'_c(\mathbf{q}'_c, \mathbf{x}'_c, t') = & -\text{Im} \langle \partial_{\mathbf{x}'_c} | \mathbf{q}'_c u' | \cdot (\varepsilon'_c - \hat{H}'_c) | \partial_{\mathbf{q}'_c} u' \rangle' \\ & + \frac{1}{2} \Gamma_{cjk}^i \langle u' | \hat{O}_i^{jk} | u' \rangle', \end{aligned} \quad (\text{D7})$$

where the first and second terms come from the two terms in (D2) respectively. After expressing $(\partial_{\mathbf{q}'_c}, \partial_{\mathbf{x}'_c})$ in terms of $(\partial_{\mathbf{k}'_c}, \partial_{\mathbf{x}'_c})$, the first term gives rise to two terms: $2\boldsymbol{\omega}'_c \cdot \mathbf{J}'$ and $\mathbf{Im} \langle \partial_{\mathbf{x}'_c} | \mathbf{k}'_c u' | \cdot (\varepsilon'_c - \hat{H}'_c) | \partial_{\mathbf{k}'_c} u' \rangle'$. $\boldsymbol{\omega}'_c$ defined as $\boldsymbol{\omega}'_c = \frac{1}{2} \partial_{\mathbf{x}'_c} \times \mathbf{W}'_c$ is the angular velocity of lattice and $\mathbf{J}' = \frac{m_e}{2} \text{Im} \langle \partial_{\mathbf{k}'_c} u' | \times (\varepsilon'_c - \hat{H}'_c) | \partial_{\mathbf{k}'_c} u' \rangle'$ is the angular momentum of electron.

Then the Lagrangian for wave-packet in lattice frame reads

$$L'_e = -(\varepsilon'_{tot} - \frac{1}{2} m_e W'_c{}^\alpha W'_{c\alpha}) + (\mathbf{k}'_c + m_e \mathbf{W}'_c) \cdot \dot{\mathbf{x}}'_c + \langle \tilde{u}' | i \partial_{\mathbf{x}'_c} \tilde{u}' \rangle' \cdot \dot{\mathbf{x}}'_c + \langle u' | i \partial_{\mathbf{k}'_c} u' \rangle' \cdot \dot{\mathbf{k}}'_c + \langle u' | i \partial_t u' \rangle', \quad (\text{D8})$$

with $\varepsilon'_{tot} = \varepsilon'_c - \frac{1}{2} m_e W'_c{}^\alpha W'_{c\alpha} + 2\boldsymbol{\omega}'_c \cdot \mathbf{J}' + \frac{1}{2} \Gamma_c \langle \mathbf{O} \rangle' + \text{Im} \langle \partial_{\mathbf{x}'_c} u' | \cdot (\varepsilon'_c - \hat{H}'_c) | \partial_{\mathbf{k}'_c} u' \rangle'$ is the energy depending on the Bloch functions.

The Lagrangian of wave-packet in lattice frame (D8) is very useful in deriving results but its physical meaning is usually less clear since we are more accustomed to understand a physical problem in lab frame. Also we are left with the question how to calculate the eigen problem of Hamiltonian (D6) with Ab initial calculations. Furthermore, lattice frame is not globally well-defined in the presence of defects so we are unable to consider the topological effect associated with defects in lattice frame. Based on the above reasons, it is more desirable to express the results in lab frame.

First, we rewrite the Hamiltonian (D6) in an orthonormal coordinates defined as

$$r^i = x'^\alpha a_{c\alpha}^i. \quad (\text{D9})$$

Then the Hamiltonian written in this orthonormal coordinates denoted by \hat{H}_c reads

$$\hat{H}_c(k_c; x_c, t) = \frac{1}{2m_e} \left(\frac{1}{i} \frac{\partial}{\partial \mathbf{r}} + \mathbf{k}_c \right)^2 + V(\{l^\alpha \mathbf{a}_{c\alpha}(\mathbf{x}_c, t) - \mathbf{r}\}), \quad (\text{D10})$$

which is exactly the Hamiltonian (3) evaluated at \mathbf{x}_c with $k_{ci} \equiv k'_{c\alpha} b_{ic}^\alpha$. Thus we automatically get the transformation rule for wave-vector from lattice frame to lab frame

$$k_{ci} = k'_{c\alpha} b_{ic}^\alpha(\mathbf{x}_c, t), \quad (\text{D11})$$

which denotes points in the Brillouin zone of the local lattice at (\mathbf{x}_c, t) .

Then the eigen solution of (D6) is related to the eigen solution of (D10) as

$$u'(\mathbf{x}'; \mathbf{k}'_c, \mathbf{x}'_c, t') = u(x'^\alpha \mathbf{a}_{c\alpha}; k'_{c\alpha} b_{ic}^\alpha, \mathbf{x}_c(\mathbf{x}'_c, t), t), \quad (\text{D12})$$

$$\varepsilon'_c(\mathbf{k}'_c, \mathbf{x}'_c, t') = \varepsilon_c(k'_{c\alpha} b_{ic}^\alpha, \mathbf{x}_c(\mathbf{x}'_c, t), t), \quad (\text{D13})$$

where $u(\mathbf{r}; \mathbf{k}_c, \mathbf{x}_c, t)$ and $\varepsilon_c(\mathbf{k}_c, \mathbf{x}_c, t)$ are the eigen states and eigen energy of Hamiltonian (D10). Then the Berry connection in the Lagrangian (D8) take the form

$$\langle u' | i \partial_{\mathbf{x}'_c} u' \rangle' = \frac{\partial x_c^\nu}{\partial x'^\mu} \left[\frac{(2\pi)^3}{v_c(\mathbf{x}_c, t)} \int d^3 r u^* i \nabla_{x_c^\nu} u \right], \quad (\text{D14})$$

where $v_c(\mathbf{x}_c, t)$ is the unit-cell volume at point (\mathbf{x}_c, t) and the lattice covariant derivative $\nabla_{x_c^\nu}$ arises naturally. Thus through this line of derivation, we have proved the validity of lattice covariant derivative.

Thus if we define the Berry connection in lab frame as

$$A_{x_c^\nu} \equiv i \langle u | \nabla_{x_c^\nu} | u \rangle \equiv \frac{(2\pi)^3}{v} \int d^3 r u^* \nabla_{x_c^\nu} u, \quad (\text{D15})$$

$$A_{k_{ci}} \equiv i \langle u | \partial_{k_{ci}} | u \rangle \equiv \frac{(2\pi)^3}{v} \int d^3 r u^* \partial_{k_{ci}} u, \quad (\text{D16})$$

then the relation between Berry connections in lattice frame and lab frame reads $A_{x_c'^\mu} = \frac{\partial x_c^\nu}{\partial x_c'^\mu} A_{x_c^\nu}$ and $A_{k_c'\alpha} = \frac{\partial x_c'^\alpha}{\partial x_c^\beta} A_{k_c\beta}$.

The next step is to transform the Lagrangian back to lab frame. Since time is the same for both coordinates, their Lagrangians can also be chosen to be equal for a particular gauge. Then we can write down the Lagrangian in lab frame as

$$L_e = -(\varepsilon_{tot} - \frac{1}{2}m_e \mathbf{W}_c^2) + (\mathbf{k}_c + m_e \mathbf{W}_c)(\dot{x}_c - \mathbf{W}_c) + (A_t + \dot{\mathbf{x}}_c \cdot \mathbf{A}_{x_c}) + D_t \mathbf{k}_c \cdot \mathbf{A}_{\mathbf{k}_c}, \quad (\text{D17})$$

where

$$\varepsilon_{tot} = \varepsilon_c + \Gamma_c \text{Im}\langle u | \mathbf{D} - \hat{\mathbf{D}} | \partial_k u \rangle + \Gamma_c \langle \hat{\mathbf{O}} \rangle + 2\boldsymbol{\omega}_c \cdot \mathbf{J}. \quad (\text{D18})$$

The first term is the eigen energy of local Hamiltonian (3) evaluated at \mathbf{x}_c . The second and third term come from the gradient correction to local Hamiltonian Eq. (10). The last term is due to lattice motion rotation with time and \mathbf{J} is the angular momentum of electrons. After omitting the indices c we have the Lagrangian appearing in the main text (48).

Appendix E: Orbital magnetization and polarization

Here, we deduce the result in Eq. (49). For an insulator, the total current density up to first order is given by two contributions

$$j_a^i = \int \dot{x}^i D d^3k, \quad (\text{E1})$$

$$j_b^i = \partial_j \int \frac{dk}{(2\pi)^3} \text{Im}[\langle \frac{\partial u_{nk}}{\partial k_i} | H - \varepsilon | \frac{\partial u_{nk}}{\partial k_j} \rangle], \quad (\text{E2})$$

where $D = 1 + \text{tr}(\Omega_{\mathbf{k}\mathbf{x}}) - m_e 2\boldsymbol{\omega} \cdot \Omega_{\mathbf{k}}$ is the density of state. j_b comes from the dipole moments of velocity operator [4]. We can combine Eq. (46) and (47) to solve for $\hat{\mathbf{x}}$.

Especially the last two terms in Eq. (49) come from the following terms in j_a :

$$e \int d^3k [-\Omega_{\mathbf{k}\mathbf{x}} \cdot \mathbf{W} + \Omega_{\mathbf{k}t} + \mathbf{W} \cdot \text{tr}(\Omega_{\mathbf{k}\mathbf{x}})]. \quad (\text{E3})$$

To get the same form in Eq. (49), we will frequently use the following identity

$$\partial_{x^\mu} \int dk f(k, x, t) = -\Gamma_{i\mu}^i \int dk f + \int dk \nabla_{x^\mu} f, \quad (\text{E4})$$

where f is any phase space function. Choosing the periodic gauge $A_{x^\mu}(k + 2\pi b; x, t) = A_{x^\mu}(k; x, t)$ and noticing that $\nabla_{x^j} A_{k_j} = \partial_{x^j} A_{k_j} - \Gamma_{mj}^n k_n \partial_{k_m} A_{k_j} - \Gamma_{ij}^j A_{k_i}$, we have

$$\int -\Omega_{k_i x^j} W^j = W^j (\partial_j P^i - \Gamma_{lj}^i P^l + \Gamma_{lj}^l P^i), \quad (\text{E5})$$

$$\int \Omega_{k_i t} = \partial_t P^i - \Gamma_{t0}^i P^l + \Gamma_{t0}^l P^i, \quad (\text{E6})$$

$$\int W^i \text{tr}(\Omega_{kx}) = -W^i (\partial_j P^j - \Gamma_{lj}^j P^l + \Gamma_{lj}^l P^j), \quad (\text{E7})$$

where $\mathbf{P} = -\frac{e}{(2\pi)^3} \int \mathbf{A}_{\mathbf{k}}$. Substituting back to Eq. (E3) and utilizing the elastic condition $\Gamma_{i0}^k + \Gamma_{ji}^k W^j = \partial_i W^k$, we have the last two terms in Eq. (49):

$$\partial_t \mathbf{P} - \boldsymbol{\partial} \times (\mathbf{W} \times \mathbf{P}). \quad (\text{E8})$$

Next, we deduce the Chern-Simons contribution to flexoelectricity and dynamical magnetization. We start from the expressions in lattice frame then transform back to lab frame. Because lattice connection vanishes in lattice frame, the results in [29] can be applied directly in lattice frame. We can directly write down the Chern-Simons contribution to current density as

$$\begin{aligned} j_{cs}^i &= -e \int dk' [\Omega_{k'_i k'_j} \Omega_{x'_j t'} + \Omega_{k'_j x'_j} \Omega_{k'_i t'} + \Omega_{x'_j k'_i} \Omega_{k'_j t'}] \\ &= e \partial_{t'} \int dk' \partial_{k'_i} A_{k'_j} A_{x'_j} + \partial_{k'_j} A_{x'_j} A_{k'_i} + \partial_{x'_j} A_{k'_i} A_{k'_j} \\ &\quad - e \partial_{x'_j} \int dk' \partial_{k'_i} A_{k'_j} A_t + \partial_{k'_j} A_t A_{k'_i} + \partial_t A_{k'_i} A_{k'_j}. \end{aligned} \quad (\text{E9})$$

where the periodic gauge condition for real space Berry connections has been used:

$$\begin{aligned} A_{t'}(\mathbf{k}') - A_{t'}(\mathbf{k}' + 2\pi \mathbf{b}') &= 0, \\ A_{x'}(\mathbf{k}') - A_{x'}(\mathbf{k}' + 2\pi \mathbf{b}') &= 0, \end{aligned}$$

where \mathbf{b}' is the reciprocal lattice vector in lattice frame. From (E9), we can easily identify the polarization and magnetization term as

$$P^i = e \int dk' A_{k'_i} \partial_{x'^j} A_{k'_j} + A_{k'_j} \partial_{k'_i} A_{x'^j} + A_{x'^j} \partial_{k'_j} A_{k'_i}, \quad (\text{E10})$$

$$M^{ij} = -e \int dk' \partial_{k'_i} A_{k'_j} A_{t'} + \partial_{k'_j} A_{t'} A_{k'_i} + \partial_{t'} A_{k'_i} A_{k'_j}. \quad (\text{E11})$$

Then using the transformation rule of polarization-magnetization tensor under coordinate transformation, which we have verified in zeroth order, we can get the results given by Eq. (55) and (56).

Appendix F: Energy stress tensor of electron

Here we will demonstrate how the concept of energy stress tensor appears naturally by considering the role electrons play in the dynamics of ions. From Appendix A, we can see the fundamental field describing the ionic degrees of freedom is contained in the lattice field $\mathbf{R}(\mathbf{x}', t')$ given by Eq. (A1). If we are to consider the dynamics of ions in the least action principle, we need to variate both electron and ion action with respect to this lattice field. Here, we focus the electron part and see how the

electron energy stress tensor emerges.

The electron Lagrangian written in lattice frame depends on the lattice frame metric field, which are related to lattice field as

$$G_{\alpha\beta} = \partial_\alpha R^i \partial_\beta R^i = a_\alpha^i a_\beta^i, \quad (\text{F1})$$

$$G_{0\alpha} = \partial_\alpha R^i \partial_{t'} R^i = a_\alpha^i W^i. \quad (\text{F2})$$

We then write the action of electron wave-packet in the following form:

$$A = \int_{V_0} d\mathbf{x}' dt' \delta(\mathbf{x}' - \mathbf{y}'(t')) L'_e(W'(\mathbf{y}', t'), \{G'_{\alpha\beta}(\mathbf{y}', t')\}; (\mathbf{k}'(t'), \dot{\mathbf{y}}'(t'), \dot{\mathbf{k}}'(t'))), \quad (\text{F3})$$

where L'_e is given by Eq. (D8). Here we use variables $(\mathbf{k}'(t'), \dot{\mathbf{y}}'(t'), \mathbf{y}'(t'), t')$ to denote the degrees of freedom of electron as a point particle, all of which are functions of time t' . And we add a factor $\delta(\mathbf{x}' - \mathbf{y}'(t'))$ to express the action in a field form so that we can apply the variation

principle in field theories directly.

Then we variate the above action with respect to the lattice field $\mathbf{R}(\mathbf{x}', t')$. After some long and tedious calculation, we have

$$\begin{aligned} F^i = \frac{\delta S_e}{\delta R^i}(\mathbf{x}', t') &= \frac{\partial L_e}{\partial G_{\alpha\beta}} [\partial_{y'^\alpha} \delta(\mathbf{x}' - \mathbf{y}') \partial_{y'^\beta} R^i + \alpha \leftrightarrow \beta]_{|t'} + \frac{\partial L_e}{\partial (\partial_\gamma G_{\alpha\beta})} \partial_{y'^\gamma} [\partial_{y'^\alpha} \delta(\mathbf{x}' - \mathbf{y}') \partial_{y'^\beta} R^i + \alpha \leftrightarrow \beta] \\ &\quad - \{ \tilde{\partial}_{t'} [\frac{\partial L_e}{\partial (\partial_{t'} G_{\alpha\beta})}] \partial_{y'^\beta} R^i \partial_{y'^\alpha} \delta(\mathbf{x}' - \mathbf{y}') + \alpha \leftrightarrow \beta \} \\ &\quad + [\frac{\partial L_e}{\partial G_{0\alpha}} \partial_{y'^\alpha} \delta(\mathbf{x}' - \mathbf{y}') \partial_{t'} R^i - \delta(\mathbf{x}' - \mathbf{y}') \tilde{\partial}_{t'} (\frac{\partial L_e}{\partial G_{0\alpha}} \partial_{y'^\alpha} R^i)] \\ &\quad + \frac{\partial L_e}{\partial (\partial_\gamma G_{0\alpha})} \partial_{y'^\gamma} [\partial_{y'^\alpha} \delta(\mathbf{x}' - \mathbf{y}') \partial_{t'} R^i] - \tilde{\partial}_{t'} \{ \frac{\partial L_e}{\partial (\partial_\gamma G_{0\alpha})} \partial_{y'^\gamma} [\delta(\mathbf{x}' - \mathbf{y}') \partial_{y'^\alpha} R^i] \} \end{aligned} \quad (\text{F4})$$

where the derivative operator $\tilde{\partial}_{t'}$ only acts the explicit time dependence not on those variables $(\mathbf{k}'(t'), \dot{\mathbf{y}}'(t'), \mathbf{y}'(t'))$. Here we still haven't used the expressions of $(\dot{\mathbf{k}}', \dot{\mathbf{y}}')$. $\frac{\delta S_e}{\delta R^i}$ describes the force density electron exerting on ions. We see from the delta function $\delta(\mathbf{x}' - \mathbf{y}')$ that the effective interaction between electron and ion is local, which is inherited from the local approximation and adiabatic approximation we used.

Eq. (F4) is the contribution from a single electron. In reality, we have multiple electrons filling in the band structure. For simplicity, here we only consider a particular band in an insulator at zero temperature. Then we need to sum over all electrons in a filled band with the integration of density of state and substitute the expression for $(\dot{\mathbf{k}}', \dot{\mathbf{y}}')$ given by the equations of motion. Then the total force from all electron contributions reads

$$\mathcal{F}^i(\mathbf{x}', t') = \int dy' dk' D' \frac{\delta A_e}{\delta R^i}(\mathbf{x}', t'), \quad (\text{F5})$$

where we adopt the convention to use mathematical form of a symbol to denote all electron contributions such as \mathcal{F} here.

Then substituting Eq. (F4) into the above expression, we have

$$\mathcal{F}^i(\mathbf{x}', t') = \sqrt{G} [\partial_j \mathcal{T}^{ij} + \partial_t \mathcal{T}^{0i}], \quad (\text{F6})$$

where

$$\mathcal{T}^{ij} = \frac{\partial x^i}{\partial x'^\alpha} \frac{\partial x^j}{\partial x'^\beta} \mathcal{T}^{\alpha\beta} + \mathcal{T}^{0i} W^j + W^i \mathcal{T}^{0j}, \quad (\text{F7})$$

$$\mathcal{T}^{0i} = \frac{\partial x^i}{\partial x'^\beta} \mathcal{T}^{0\beta} \quad (\text{F8})$$

and $\mathcal{T}^{\alpha\beta}, \mathcal{T}^{0\beta}$ are the four-dimensional energy stress tensor of electrons in lattice frame defined as:

$$\mathcal{T}^{\alpha\beta}(\mathbf{x}', t') = - \int dk' D' \frac{2}{\sqrt{G}} \left\{ \frac{\tilde{\partial} L}{\tilde{\partial} G_{\alpha\beta}} - \partial_\sigma \frac{\tilde{\partial} L_e}{\tilde{\partial}(\partial_\sigma G_{\alpha\beta})} - \tilde{\partial}_{t'} \frac{\tilde{\partial} L_e}{\tilde{\partial}(\partial_{t'} G_{\gamma\delta})} \right\}, \quad (\text{F9})$$

$$\mathcal{T}^{0\alpha}(\mathbf{x}', t') = - \int dk' D' \frac{1}{\sqrt{G}} \left\{ \frac{\tilde{\partial} L_e}{\tilde{\partial} G_{0\alpha}} - \partial_\sigma \frac{\tilde{\partial} L_e}{\tilde{\partial}(\partial_\sigma G_{0\alpha})} \right\}, \quad (\text{F10})$$

where $\frac{\tilde{\partial}}{\tilde{\partial} G_{\alpha\beta}}, \frac{\tilde{\partial}}{\tilde{\partial}(\partial_\sigma G_{\alpha\beta})}, \frac{\tilde{\partial}}{\tilde{\partial}(\partial_{t'} G_{\gamma\delta})}, \frac{\tilde{\partial}}{\tilde{\partial} G_{0\alpha}}, \frac{\tilde{\partial}}{\tilde{\partial}(\partial_\sigma G_{0\alpha})}$ do not act on the metric dependence of $(\mathbf{k}', \mathbf{y}')$ whose expression is given by the equations of motion and $D' = (1 + \text{tr}(\Omega'_{k'x'}) - 2m_e \boldsymbol{\omega}' \cdot \boldsymbol{\Omega}')$

Here we come up with the expression (F9, F10) to ensure the physical meaning of energy stress tensor i.e the form of Eq. (F6). Equivalently, we can define the energy stress tensor directly in lattice frame following the variation to metric as

$$T^{\alpha\beta} \equiv -2 \frac{1}{\sqrt{G}} \frac{\delta A}{\delta G_{\alpha\beta}}, \quad (\text{F11})$$

$$T^{0\alpha} \equiv -\frac{1}{\sqrt{G}} \frac{\delta A}{\delta G_{0\alpha}}, \quad (\text{F12})$$

where the definitions of $T^{\alpha\beta}$ and $T^{0\alpha}$ differ by a factor of two besides their variations to different components of metric, which is a feature of non-relativistic theory [41]. Then following the same procedure in calculating \mathcal{F}^i from F^i , we can achieve the expressions (F9, F10).

To calculate the specific form of energy stress tensor, we need to substitute the expression of electron Lagrangian Eq. (D8) into Eq. (F9, F10). For simplicity, here we consider the special case where strain is homogeneous in space but varies with time such that the metric tensor is only time dependent then $D' = (1 - 2m_e \boldsymbol{\omega}' \cdot \boldsymbol{\Omega}')$. Then we have $L'_e = -(\varepsilon' - \frac{1}{2} m_e G^{0\gamma} G_{0\gamma} + 2\boldsymbol{\omega}' \cdot \mathbf{J}') + (\mathbf{k}' + m_e \mathbf{W}') \cdot \mathbf{y}' + A'_{\mathbf{k}'} \cdot \mathbf{k}' + \partial_{t'} G_{\sigma\gamma} \langle u' | i \tilde{\partial}_{G_{\sigma\gamma}} u' \rangle'$. Then following the definition (F9), variation to $G_{\alpha\beta}$ while keeping $G_{0\alpha} = W'_\alpha$ fixed gives

$$\begin{aligned} T^{\alpha\beta} &= \frac{2}{\sqrt{G}} \int dk' D' \left\{ \frac{\tilde{\partial} \varepsilon'}{\tilde{\partial} G_{\alpha\beta}} + \frac{1}{2} m_e G^{0\alpha} G^{0\beta} \right. \\ &\quad \left. + m_e \partial_\sigma G_{0\gamma} \text{Im} \tilde{\partial}_{G_{\alpha\beta}} \langle \partial_{k'_\gamma} u' | (\varepsilon' - \hat{H}') | \partial_{k'_\sigma} u' \rangle' - \mathbf{k}' \cdot \frac{\tilde{\partial} A'_{\mathbf{k}'}}{\tilde{\partial} G_{\alpha\beta}} - \partial_{t'} G_{\sigma\gamma} \Omega_{G_{\alpha\beta} G_{\sigma\gamma}} \right\} \\ &= 2 \int \frac{dk'}{\sqrt{G}} \left\{ \tilde{\partial}_{G_{\alpha\beta}} \varepsilon' + \frac{1}{2} m_e G^{0\alpha} G^{0\beta} \right. \\ &\quad \left. + m_e \partial_\sigma G_{0\gamma} \text{Im} \tilde{\partial}_{G_{\alpha\beta}} \langle \partial_{k'_\sigma} u' | (\varepsilon' + \hat{H}') | \partial_{k'_\gamma} u' \rangle' + m_e a_\gamma^l \partial_{t'} W^l \tilde{\partial}_{G_{\alpha\beta}} A'_{k'_\gamma} - \partial_{t'} G_{\sigma\gamma} \Omega_{G_{\alpha\beta} G_{\sigma\gamma}} \right\}, \end{aligned}$$

where from the second line to third line, we substitute the expression of \mathbf{k}' and use the periodic gauge condition for $\langle u' | i \partial_{G_{\alpha\beta}} u' \rangle' \cdot \Omega_{G_{\alpha\beta} G_{\sigma\gamma}} = i [\partial_{G_{\alpha\beta}} \langle u' | \partial_{G_{\sigma\gamma}} u' \rangle' - \partial_{G_{\sigma\gamma}} \langle u' | \partial_{G_{\alpha\beta}} u' \rangle']$ is the Berry curvature with respect to lattice metric. On the other hand,

$$\begin{aligned} T^{0\alpha} &= - \int dk' D' \frac{1}{\sqrt{G}} \left\{ \frac{\tilde{\partial} L_e}{\tilde{\partial} G_{0\alpha}} \right\} \\ &= - \int \frac{dk'}{\sqrt{G}} D' \{ m_e W'^\alpha + m_e \dot{x}'^\alpha \} \end{aligned}$$

Then following Eq. (F7, F8) and using the identity $2 \frac{\partial}{\partial G_{\alpha\beta}} = b_i^\beta \frac{\partial}{\partial a_i^\alpha}$, we have the energy stress tensor in lab

frame as

$$\begin{aligned} \mathcal{T}_j^i = & D_j^i - 2\boldsymbol{\omega} \cdot \nabla_j^i \mathcal{J} + \nabla_j^i P_{m_e} \cdot \mathbf{a} - \Gamma_{l0}^m \int dk \Omega_{im}^{jl} \\ & + \frac{m_e}{v} W^i W^j - [W^j j_{m_e}^i + i \leftrightarrow j] \end{aligned} \quad (\text{F13})$$

We will illustrate the physical meaning of each term in the main body of this paper.

Appendix G: Expressions in momentum representation

Although we introduce the concept of lattice covariant in the position representation in order to contrast with the normal partial derivatives, often it is more convenient to calculate in momentum space. So it is worth to discuss the expression in momentum space. Since the local Hamiltonians and Bloch states all have the same periodicity as local lattices, their expression in momentum space only involves discrete momentum basis $|\mathbf{l}\rangle = \exp(2\pi i \mathbf{l}_\alpha \mathbf{b}^\alpha(\mathbf{x}, t) \cdot \mathbf{r})$, where \mathbf{l} is some integer and $\mathbf{b}(\mathbf{x}, t)$ the reciprocal lattice vector at (\mathbf{x}, t) . If we calculate the lattice covariant derivative of Bloch states expressed on the momentum basis, we have

$$\nabla_{x^\mu} u(\mathbf{r}, \mathbf{k}; \mathbf{x}, t) = \sum_{\mathbf{l}} [\partial_{x^\mu} u_{\mathbf{l}} + \Gamma_{m\mu}^n k_n \partial_{k_m} u_{\mathbf{l}}] \exp(i \mathbf{l}_\alpha \mathbf{b}^\alpha \cdot \mathbf{r}), \quad (\text{G1})$$

where $u_{\mathbf{l}}(\mathbf{k}; \mathbf{x}, t) = \int d\mathbf{r} u(\mathbf{r}, \mathbf{k}; \mathbf{x}, t) \exp(-2\pi i \mathbf{l}_\alpha \mathbf{b}^\alpha(\mathbf{x}, t) \cdot \mathbf{r})$ is the Fourier component of Bloch functions. An important property is that the basis $|\mathbf{l}\rangle$ vanishes under lattice covariant derivative while not under partial derivative. Thus in the momentum representation lattice covariant derivative takes a simpler form as

$$\nabla_{x^\mu} = \partial_{x^\mu} + \Gamma_{m\mu}^n k_n \partial_{k_m}, \quad (\text{G2})$$

which acting on the Fourier components. Then the real space Berry connection can be conveniently expressed as

$$A_{x^\mu} = i \Gamma_{m\mu}^n \sum_{\mathbf{l}} u_{\mathbf{l}}^* (a_\alpha^m \partial_{a_\alpha^n} + k_n \partial_{k_m}) u_{\mathbf{l}}. \quad (\text{G3})$$

where the relation $\partial_{x^\mu} = \Gamma_{m\mu}^n a_\alpha^m \partial_{a_\alpha^n}$ is used. The normalization condition for Bloch function is $\sum_{\mathbf{l}} u_{\mathbf{l}}^* u_{\mathbf{l}} = 1$ from Eq. (38).

For the local Hamiltonian, its matrix element expressed in momentum representation is

$$H_{\mathbf{l}, \mathbf{l}'} = \frac{(\mathbf{G}_{\mathbf{l}} + \mathbf{k})^2}{2m} \delta_{\mathbf{l}, \mathbf{l}'} + V(\mathbf{G}_{\mathbf{l}-\mathbf{l}'}(\mathbf{x}, t)), \quad (\text{G4})$$

where $\mathbf{G}_{\mathbf{l}} = 2\pi \mathbf{l}_\alpha \mathbf{b}^\alpha$, $\mathbf{G}_{\mathbf{l}-\mathbf{l}'} = 2\pi(\mathbf{l} - \mathbf{l}')_\alpha \mathbf{b}^\alpha$ and $V(\mathbf{G}) = \frac{1}{v} \int d\mathbf{r} V(\{\hat{R}_{\mathbf{l}} - \mathbf{r}\}) \exp(i\mathbf{G} \cdot \mathbf{r})$ is the Fourier component of the local crystal potential. Directly applying (G2), we have the lattice covariant derivative of local Hamiltonian as

$$\nabla_{x^\mu} \hat{H}_{\mathbf{l}, \mathbf{l}'} = \hat{D}_{n; \mathbf{l}, \mathbf{l}'}^m \Gamma_{m\mu}^n, \quad (\text{G5})$$

where $\{\hat{D}_{n; \mathbf{l}, \mathbf{l}'}^m\}$ is the deformation potential operator in momentum representation, which reads

$$\hat{D}_{n; \mathbf{l}, \mathbf{l}'}^m = - \left[\frac{(\mathbf{G}_{\mathbf{l}} + \mathbf{k})_m (\mathbf{G}_{\mathbf{l}} + \mathbf{k})_n}{2m} \delta_{\mathbf{l}, \mathbf{l}'} + \nabla_n^m V(\mathbf{G}_{\mathbf{l}-\mathbf{l}'} \right]. \quad (\text{G6})$$

$\nabla_n^m V(\mathbf{G}) = \lim_{\delta \mathbf{G}_l \rightarrow 0} \frac{V(\mathbf{G} + \delta \mathbf{G}) - V(\mathbf{G})}{\delta G_n^\alpha} G_n^\alpha$ is the derivative of crystal potential to strain expressed in reciprocal space. $V(\mathbf{G} + \delta \mathbf{G})$ and $V(\mathbf{G})$ correspond to two crystals with different periodicities. The deformation potential expressed in reciprocal space has been discussed in [21]. However, in that paper the term given by (2.14b) shouldn't appear. Because during Fourier transformation, the fact that the integral domain also changes after deformation is not considered. Also, we prove here that the result is valid in general case not limited to the rigid ion model.

The energy effect of deformation operator has been discussed thoroughly [42], which is the diagonal part in the Bloch basis. Its off-diagonal part also plays an important role in electron dynamics through Berry curvatures. This can be seen through the expression of Berry curvatures as a sum over all bands contributions. For example, $\Omega_{nk_i}^m$ can be written as

$$\Omega_{nk_i}^m = i \sum_{l \neq 0} \frac{\langle u_0 | \hat{D}_n^m | u_l \rangle \langle u_l | \hat{v}_i | u_0 \rangle - \langle u_0 | \hat{v}_i | u_l \rangle \langle u_l | \hat{D}_n^m | u_0 \rangle}{(\varepsilon_0 - \varepsilon_l)^2}, \quad (\text{G7})$$

where 0 is the band we are interested and l labels all the other bands. The role of deformation potential operator is explicit in this expression. Integration in Brillouin zone $-e \int d^3 k i \sum_{l \neq 0} \frac{\langle 0 | \hat{O}_{mn} | l \rangle \langle l | \hat{v}_i | 0 \rangle - \langle 0 | \hat{v}_i | l \rangle \langle l | \hat{O}_{mn} | 0 \rangle}{(\varepsilon_0 - \varepsilon_l)^2}$ just gives the proper piezoelectric constant.

And viscosity term comes from the Berry curvature Ω_{nq}^{mp} involving strain and can be written as

$$\Omega_{nq}^{mp} = i \sum_{l \neq 0} \frac{\langle u_0 | \hat{D}_n^m | u_l \rangle \langle u_l | \hat{D}_q^p | u_0 \rangle - \langle u_0 | \hat{D}_q^p | u_l \rangle \langle u_l | \hat{D}_n^m | u_0 \rangle}{(\varepsilon_0 - \varepsilon_l)^2}. \quad (\text{G8})$$

-
- [1] N. W. Ashcroft and N. D. Mermin. Solid state physics. Saunders, Philadelphia, 1976.
- [2] R. Peierls. *Z. Phys.*, 80:763, 1933.
- [3] M. V. Berry. Quantal phase factors accompanying adiabatic changes. *Proceedings of the Royal Society of London A: Mathematical, Physical and Engineering Sciences*, 392(1802):45–57, 1984.
- [4] Di Xiao, Ming-Che Chang, and Qian Niu. Berry phase effects on electronic properties. *Reviews of modern physics*, 82(3):1959, 2010.
- [5] D. J. Thouless, M. Kohmoto, M. P. Nightingale, and M. den Nijs. Quantized hall conductance in a two-dimensional periodic potential. *Phys. Rev. Lett.*, 49:405–408, Aug 1982.
- [6] T. Jungwirth, Qian Niu, and A. H. MacDonald. Anomalous hall effect in ferromagnetic semiconductors. *Phys. Rev. Lett.*, 88:207208, May 2002.
- [7] D. J. Thouless. Quantization of particle transport. *Phys. Rev. B*, 27:6083–6087, May 1983.
- [8] R. D. King-Smith and David Vanderbilt. Theory of polarization of crystalline solids. *Phys. Rev. B*, 47:1651–1654, Jan 1993.
- [9] Di Xiao, Junren Shi, and Qian Niu. Berry phase correction to electron density of states in solids. *Phys. Rev. Lett.*, 95:137204, Sep 2005.
- [10] Ganesh Sundaram and Qian Niu. Wave-packet dynamics in slowly perturbed crystals: Gradient corrections and berry-phase effects. *Phys. Rev. B*, 59:14915–14925, Jun 1999.
- [11] A K Tagantsev. Theory of flexoelectric effect in crystals. 2122(June):1246–1254, 1985.
- [12] Gustau Catalan Pavlo Zubko and Alexander K. Tagantsev. Flexoelectric effect in solids. *Annu. Rev. Mater. Res.*, 43:387–421, 2013.
- [13] E. M. Lifshitz L D Landau. *Fluid Mechanics*, volume 6. second edition edition.
- [14] Bozhidar Z Iliev. Fibre bundle formulation of nonrelativistic quantum mechanics: I. introduction. the evolution transport. *Journal of Physics A: Mathematical and General*, 34(23):4887, 2001.
- [15] Marián Fecko. *Differential geometry and Lie groups for physicists*. Cambridge University Press, 2006.
- [16] David Vanderbilt. Berry-phase theory of proper piezoelectric response. *Journal of Physics and Chemistry of Solids*, 61(2):147–151, 2000.
- [17] AK Tagantsev. Piezoelectricity and flexoelectricity in crystalline dielectrics. *Physical Review B*, 34(8):5883, 1986.
- [18] G. D. Whitfield. Theory of electron-phonon interactions. *Phys. Rev.*, 121:720–734, Feb 1961.
- [19] W. V. Houston. The temperature dependence of electrical resistance. *Phys. Rev.*, 88:1321–1323, Dec 1952.
- [20] N. D. Mermin. The topological theory of defects in ordered media. *Rev. Mod. Phys.*, 51:591–648, Jul 1979.
- [21] F. S. Khan and P. B. Allen. *Phys. Rev. B*, 29:3341–3349, Mar 1984.
- [22] Michael Stone, Vatsal Dwivedi, and Tianci Zhou. Berry phase, lorentz covariance, and anomalous velocity for dirac and weyl particles. *Physical Review D*, 91(2):025004, 2015.
- [23] Alvaro Gómez-León and Gloria Platero. Floquet-bloch theory and topology in periodically driven lattices. *Physical review letters*, 110(20):200403, 2013.
- [24] J. L. Synge. On the geometry of dynamics. *Philosophical Transactions of the Royal Society of London. Series A*, 226, 1927.
- [25] Richard M. Martin. Piezoelectricity. *Phys. Rev. B*, 5:1607–1613, Feb 1972.
- [26] Robert Karplus and JM Luttinger. Hall effect in ferromagnetics. *Physical Review*, 95(5):1154, 1954.
- [27] Junren Shi, G. Vignale, Di Xiao, and Qian Niu. Quantum theory of orbital magnetization and its generalization to interacting systems. *Phys. Rev. Lett.*, 99:197202, Nov 2007.
- [28] D. F. Nelson and M. Lax. Linear elasticity and piezoelectricity in pyroelectrics. *Phys. Rev. B*, 13:1785–1796, Feb 1976.
- [29] Di Xiao, Junren Shi, Dennis P. Clougherty, and Qian Niu. Polarization and adiabatic pumping in inhomogeneous crystals. *Phys. Rev. Lett.*, 102:087602, Feb 2009.
- [30] Jiawang Hong, G Catalan, J F Scott, and E Artacho. The flexoelectricity of barium and strontium titanates from first principles. *Journal of Physics: Condensed Matter*, 22(11):112201, 2010.
- [31] R. Seiler J. E. Avron and P. G. Zograf. *Phys. Rev. Lett.*, 75(697), 1995.
- [32] Péter Lévy. Berry phases for landau hamiltonians on deformed tori. *Journal of Mathematical Physics*, 36(6):2792–2802, 1995.
- [33] N. Read. Non-abelian adiabatic statistics and hall viscosity in quantum hall states and $p_x + ip_y$ paired superfluids. *Phys. Rev. B*, 79:045308, Jan 2009.
- [34] I. V. Tokatly and G. Vignale. Lorentz shear modulus of a two-dimensional electron gas at high magnetic field. *Phys. Rev. B*, 76:161305, Oct 2007.
- [35] I V Tokatly and G Vignale. Lorentz shear modulus of fractional quantum hall states. *Journal of Physics: Condensed Matter*, 21(27):275603, 2009.
- [36] Taylor L. Hughes, Robert G. Leigh, and Eduardo Fradkin. Torsional response and dissipationless viscosity in topological insulators. *Phys. Rev. Lett.*, 107:075502, Aug 2011.
- [37] Barry Bradlyn, Moshe Goldstein, and N. Read. Kubo formulas for viscosity: Hall viscosity, ward identities, and the relation with conductivity. *Phys. Rev. B*, 86:245309, Dec 2012.

- [38] G. Vignale, C. A. Ullrich, and S. Conti. Time-dependent density functional theory beyond the adiabatic local density approximation. *Phys. Rev. Lett.*, 79:4878–4881, Dec 1997.
- [39] M.O Katanaev and I.V Volovich. Theory of defects in solids and three-dimensional gravity. *Annals of Physics*, 216(1):1 – 28, 1992.
- [40] B. A. Bilby, R. Bullough, and E. Smith. Continuous distributions of dislocations: A new application of the methods of non-riemannian geometry. *Proceedings of the Royal Society of London A: Mathematical, Physical and Engineering Sciences*, 231(1185):263–273, 1955.
- [41] Andrey Gromov and Alexander G. Abanov. Thermal hall effect and geometry with torsion. *Phys. Rev. Lett.*, 114:016802, Jan 2015.
- [42] Conyers Herring and Erich Vogt. Transport and deformation-potential theory for many-valley semiconductors with anisotropic scattering. *Physical Review*, 101(3):944, 1956.