Neutrino Astronomy with Supernova Neutrinos

Vedran Brdar,^a Manfred Lindner,^b and Xun-Jie Xu^c

Max-Planck-Institut für Kernphysik, 69117 Heidelberg, Germany

Modern neutrino facilities will be able to detect a large number of neutrinos from the next Galactic supernova. We investigate the viability of the triangulation method to locate a corecollapse supernova by employing the neutrino arrival time differences at various detectors. We perform detailed numerical fits in order to determine the uncertainties of these time differences for the cases when the core collapses into a neutron star or a black hole. We provide a global picture by combining all the relevant current and future neutrino detectors. Our findings indicate that in the scenario of a neutron star formation, supernova can be located with precision of 1.5 and 3.5 degrees in declination and right ascension, respectively. For the black hole scenario, sub-degree precision can be reached.

I. INTRODUCTION

Core-collapse supernovae (SNe) are among the most energetic astrophysical events in the Universe and thus of great interest in astronomy, astrophysics as well as in particle physics. The recent SN1987A [1] event was observed in both optical and neutrino channels, which may be regarded as the dawn of multi-messenger astronomy. In the near future, more optical telescopes and neutrino detectors will be upgraded or constructed, leading to potentially very robust observations of Galactic SNe¹. Observation of Galactic SNe would be especially important for the field of neutrino physics as it could resolve the long standing problem of neutrino mass ordering [5–7], unravel collective neutrino oscillation [8, 9], severely constrain electromagnetic properties of neutrinos [10], reveal possible non-standard neutrino interactions [11–15], or provide a crucial information for the identification of dark matter (DM) and its interactions with visible matter [16–18].

Neutrinos emitted from a Galactic SN are expected to reach Earth about several hours ahead of the corresponding photons to which the SN interior is opaque. From a statistical point of view, the next Galactic SN explosion will most likely happen in the Galactic plane where the stellar density peaks [19]. This information, by far, does not allow us to pinpoint the location of the SN. Moreover, SN detection via photon signals may fail due to the small field of view of satellites operating in the keV–MeV energy range, or due to the absence of photon emission. The latter could happen if the SN core collapses into a black hole [20, 21]. The black hole produced in this process would yield a cut-off in the neutrino flux that corresponds to the moment of the black hole formation. In this scenario, the SN observation would heavily rely on the neutrino signal [22, 23].

In view of the above aspects, a natural question emerges—"Can SN location be robustly determined by using neutrinos?" This approach, if possible, would have essential contributions to the Supernova Early Warning System [24], which has been established to provide a timely indication of the next Galactic SN occurrence for astronomical observations. Even in the presence of a strong optical signal, the potential complementary determination of SN location in neutrino detectors would be very valuable.

The idea of locating SN using neutrino signal was introduced in Ref. [25] where two distinct options were presented. One option is to use the angular dependence of several neutrino interaction

^a vbrdar@mpi-hd.mpg.de

^b lindner@mpi-hd.mpg.de

^c xunjie.xu@mpi-hd.mpg.de

¹ Recent simulations [2] indicate that SN explosions are likely to be highly asymmetric. SNe might, therefore, also be detected via gravitational waves (GW) by laser interferometers such as LIGO [3] and VIRGO [4].

channels. Such an idea was also studied in [26] and further explored in recent simulations performed by the Super-Kamiokande collaboration [27]. The alternative option proposed in [25] was based on a multi-detector analysis via the triangulation method. The concept is that, based on the neutrino arrival time differences at three or more detectors, one can infer the direction of the incoming neutrino flux. Such a method was originally regarded to be relatively imprecise and not competitive with respect to the former option. However, with the significant development of neutrino detectors in the last decade, the triangulation method deserves reconsideration. Recently Ref. [28] revisited this option and showed that the triangulation method can be robust to locate Galactic SNe assuming the detectors reaching the sensitivity of 2 ms in the time differences. However, the triangulation approach still lacks more detailed studies regarding the method to determine time differences as well as an up-to-date global analysis. The main purpose of this paper is to provide a full picture regarding the capabilities of all relevant current and near future neutrino detectors in order to determine SN location via the triangulation method. To this end, we numerically evaluate four different SN models provided by the Garching group [29] and perform numerical fits in order to determine the uncertainties of the neutrino arrival times in all considered detectors. In our analysis, water Cherenkov, liquid scintillator as well as DM detectors are included. Therefore, in this global picture, the flavor complementarity is also present as we consider both charged current and neutral current processes.

The remainder of this paper is organized as follows. In section II we introduce the SN neutrino flux employed in our analysis and present the method to construct SN event rates in different experiments. Section III is dedicated to the numerical fits which are necessary for the precise determination of the uncertainties of the neutrino arrival times. These uncertainties are essential in order to obtain our main result, given in section IV, where we show the robustness of the triangulation method by demonstrating how precise a Galactic SN can be located. Finally, we conclude in section V.

II. SUPERNOVA MODELS AND EVENT RATES

In this section we introduce SN models to be used in our analysis and construct neutrino fluxes at Earth. We discuss the most relevant detection channels for SN neutrinos and describe the procedure to calculate the event rates in different experiments, which sets the stage for the subsequent analyses.

A. SN Fluxes

We make use of machine-readable data underlying four different SN simulations performed by the Garching group [30, 31]. Two of them are for 11 M_{\odot} (SN1) and 27 M_{\odot} (SN2) progenitor stars whose cores form neutron stars after the collapse, whereas the remaining two correspond to $40M_{\odot}$ progenitor stars yielding black holes subsequent to the explosion (SN3 and SN4). Here, in brackets, for each of these scenarios we provide a corresponding abbreviation which will be used in the remainder of the paper. Note that the crucial difference between SN3 and SN4 is in the duration of neutrino signal, i.e. in the cut-off time coinciding with the black hole formation. This abrupt attenuation of neutrino fluxes is roughly at 2.1 and 0.57 seconds for SN3 and SN4, respectively, determined with respect to the SN core bounce. In all these SN simulations, *LS220* nuclear equation of state was employed. In fig. 1, the neutrino fluxes and mean energies are shown as a function of time for all given scenarios at a distance of 500 km from the center of the star. As there is virtually no difference in the spectral properties between neutrinos and antineutrinos of muon and tau flavors produced in SN (commonly denoted as ν_x), we consider three different sets

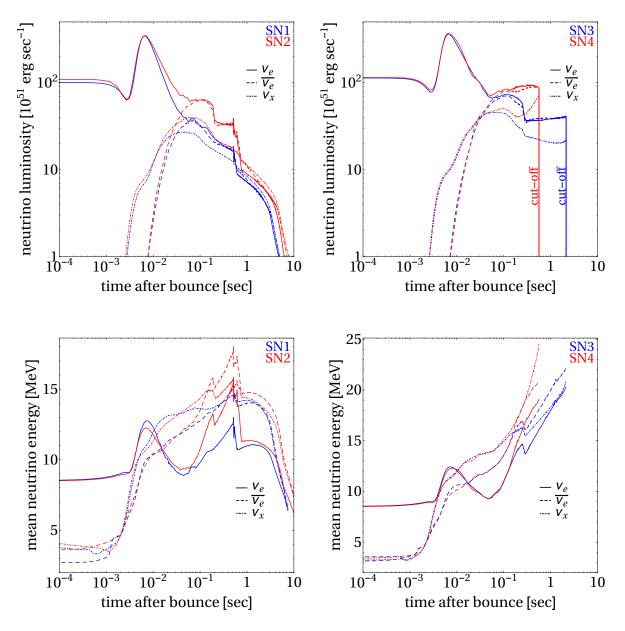


FIG. 1. Luminosities (upper panels) and mean energies (lower panels) for all neutrino flavors (ν_e , $\bar{\nu}_e$ and ν_x) produced in SNe. Figures on the left (right) are for SN1 and SN2 (SN3 and SN4) models. The prominent peak in the upper panels corresponds to the neutronization burst [32], followed by the accretion and cooling phase when the vast majority of neutrinos is emitted. The total duration of these stages for the case of a neutron star formation after a core-collapse (SN1, SN2) is roughly 10 seconds [33]. In a scenario where a black hole is formed (SN3, SN4), this time is significantly shorter and there is the rapid drop in the luminosity caused by a black hole formation.

of fluxes and energies corresponding to electron neutrinos (ν_e), electron antineutrinos ($\bar{\nu}_e$) and ν_x .

The flux of (anti)neutrino flavor α at a distance D from the center of the star is [34]

$$\phi_{\nu_{\alpha}}^{0}(t,E) = \frac{\left[1+\chi(t)\right]^{1+\chi(t)}}{\left\langle E_{\nu_{\alpha}}(t)\right\rangle \Gamma\left[1+\chi(t)\right]} \frac{L_{\nu_{\alpha}}(t)}{4\pi D^{2} \left\langle E_{\nu_{\alpha}}(t)\right\rangle} \left(\frac{E}{\left\langle E_{\nu_{\alpha}}(t)\right\rangle}\right)^{\chi(t)} \exp\left[-\frac{(1+\chi(t))E}{\left\langle E_{\nu_{\alpha}}(t)\right\rangle}\right], \quad (1)$$

where $L_{\nu_{\alpha}}$ and $\langle E_{\nu_{\alpha}} \rangle$ are the luminosity and the mean energy of a given neutrino species α , Γ is

the Gamma function and χ is the so called "pinching" parameter which quantifies the deviation of the neutrino distribution function with respect to the Maxwell-Boltzmann one. It is obtained via the following relation [34]

$$\frac{\langle E_{\nu_{\alpha}}^{2}(t)\rangle}{\langle E_{\nu_{\alpha}}(t)\rangle^{2}} = \frac{2+\chi(t)}{1+\chi(t)}.$$
(2)

The expression in eq. (1) holds if the following condition for the density is satisfied

$$\rho(D) \gtrsim 10^4 \,\mathrm{g} \,\mathrm{cm}^{-3}.$$
(3)

Around the radius where the density of the star is $10^3 - 10^4 \text{ g cm}^{-3}$, the Mikheev-Smirnov-Wolfenstein (MSW) resonance [35, 36] corresponding to the atmospheric neutrino mass squared difference $(|\Delta m_{13}^2| \approx 2.5 \cdot 10^{-3} \text{ eV}^2)$ occurs. Another resonance which alters the flavor structure, associated with the solar mass squared difference $(\Delta m_{12}^2 \approx 7 \cdot 10^{-5} \text{ eV}^2)$, is at densities of around 10 g cm⁻³ [37]. By using the established property of a practically fully adiabatic evolution of neutrinos through these resonances [37], one finds the following fluxes at a distance $d \ (d \gg D)$ from the SN [37, 38]

$$\phi_{\nu_{e}} = \phi_{\nu_{x}}^{0} \left(\frac{D}{d}\right)^{2},$$

$$\phi_{\bar{\nu}_{e}} = \left(\phi_{\bar{\nu}_{e}}^{0} \cos^{2}\theta_{12} + \phi_{\nu_{x}}^{0} \sin^{2}\theta_{12}\right) \left(\frac{D}{d}\right)^{2},$$

$$\phi_{\nu_{x}} = \left(\frac{1}{4} \left(2 + \cos^{2}\theta_{12}\right) \phi_{\nu_{x}}^{0} + \frac{1}{4} \phi_{\nu_{e}}^{0} + \frac{1}{4} \phi_{\bar{\nu}_{e}}^{0} \sin^{2}\theta_{12}\right) \left(\frac{D}{d}\right)^{2},$$
(4)

for the normal ordering of neutrino masses and

$$\phi_{\nu_{e}} = \left(\phi_{\nu_{e}}^{0} \sin^{2}\theta_{12} + \phi_{\nu_{x}}^{0} \cos^{2}\theta_{12}\right) \left(\frac{D}{d}\right)^{2},$$

$$\phi_{\bar{\nu}_{e}} = \phi_{\nu_{x}}^{0} \left(\frac{D}{d}\right)^{2},$$

$$\phi_{\nu_{x}} = \left(\frac{1}{4} \left(2 + \sin^{2}\theta_{12}\right) \phi_{\nu_{x}}^{0} + \frac{1}{4} \phi_{\bar{\nu}_{e}}^{0} + \frac{1}{4} \phi_{\nu_{e}}^{0} \cos^{2}\theta_{12}\right) \left(\frac{D}{d}\right)^{2},$$
(5)

for the inverted one. In these equations, ϕ_{ν_x} represents each individual (anti)neutrino flux of muon or tau flavor and $\theta_{12} \approx 33^{\circ}$ [39]. What is explicitly taken into account in the derivation of eqs. (4) and (5) is the absence of vacuum neutrino oscillations outside of the star due to the wave packet decoherence effects. Throughout the paper we assume $d \approx 10$ kpc which is an approximate distance between the Galactic center and Earth. Finally, let us note that we ignore the possible flavor transitions coming from the collective effects [8] in the SN interior.

B. Event Rates in Neutrino Detectors

With neutrino fluxes given in eqs. (4) and (5), one can straightforwardly compute the expected number of SN (anti)neutrino events for a specific interaction channel. For neutrinos of flavor α , the number of events in the *i*-th time bin is

$$N_{\alpha}^{i}(A, t_{0}) = A \int dE \int_{t_{i}}^{t_{i}+\Delta t} dt \,\sigma(E) \,\phi_{\nu_{\alpha}}(t-t_{0}, E),$$
(6)

where A is the total number of target particles, σ is the cross section for a given detection process, $\phi_{\nu_{\alpha}}$ represents (anti)neutrino flux of flavor α and E is the neutrino energy that is integrated over. We divide the total time interval into a vast number of bins where the *i*-th bin lies in the interval $[t_i, t_i + \Delta t]$. In eq. (6), we have also inserted a time shift, t_0 , which is defined as the time delay with respect to a certain reference point that can be set arbitrarily. For example, one can define t_0 as the time delay of neutrino arrival to the detector with respect to the time when the neutrino flux crosses the center of Earth. Since for our analysis only the time differences in SN neutrino detection in worldwide distributed detectors (see fig. 4) are relevant, a global t_0 shift has no observable effect.

The most efficient channel for the detection of SN neutrinos is the inverse beta decay (IBD)[40]

$$\overline{\nu}_e + p \to e^+ + n, \tag{7}$$

which has a threshold at much lower energy (1.8 MeV) with respect to the typical SN neutrino energies. The successful background suppression stems from a correlation in timing between prompt γ from e^+e^- pair annihilation and a delayed γ from neutron capture.

IBD is the dominant process to detect SN neutrinos in water Cherenkov detectors (current Super-Kamionande [27, 41] and future Hyper-Kamiokande [42]), as well as in liquid scintillators. In the latter, neutrino scattering on protons may be relevant, depending on the proton recoil energy threshold of a given experiment. For instance, when compared to the expected IBD event rate, neutrino–proton scattering in JUNO [38, 43, 44] yields 33 %, in Borexino [45] 23%, and in Kamland [45] 11% of the total IBD event numbers, whereas in NOvA [46] it is negligibly small. Despite being clearly subdominant with respect to IBD, this channel has the advantage of being flavor independent since it is a neutral current process. This may be very relevant for the studies dedicated to SN neutrino flavor compositions. As for our purpose, we have checked that the estimates for the uncertainties of the neutrino arrival times, discussed in the following section, are basically insensitive to this channel. Therefore, for liquid scintillator detectors, we take IBD as the only relevant channel. Let us note here that IBD is the main detection channel also for the neutrino telescopes such as IceCube [47] and Antares [48] as well as future KM3NeT [49].

The detectors which would virtually only probe SN electron neutrinos (ν_e) are those containing liquid argon (LAr). The relevant process is the charged-current quasi-elastic process (CCQE) on 40 Ar:

$$\nu_e + {}^{40}\text{Ar} \to e^- + {}^{40}\text{K}^*.$$
 (8)

Currently, there is MicroBooNE [50] which is not designed to capture SN neutrinos efficiently and would detect only ~ 20 events from 10 kpc distant SN. However, a future project—DUNE [51] will consist of 40 tonnes of LAr and will be able to robustly probe SN [52]. The expected number of ν_e events from SN in the Galactic center is ~ 3000. We include DUNE far detector, but omit MicroBooNE from our analysis due to its insufficient sensitivity to SN.

Current DM detectors have reached both technology and size to guarantee detection of neutrinos from Galactic SN [53, 54] via coherent neutrino–nucleus scattering.

We compute the number of neutrino events at DM experiments by employing eq. (6), where A is now the number of Xenon atoms present in the detector and the cross section $\sigma_{\rm coh}$ can be written as

$$\sigma_{\rm coh}(E) = \int_{E_{\rm th}} dE_{\rm recoil} \frac{d\sigma}{dE_{\rm recoil}},\tag{9}$$

where the integral in the recoil energy E_{recoil} runs from its threshold value E_{th} . The differential cross section is [53]

$$\frac{d\sigma}{dE_{\text{recoil}}} = \frac{G_F^2 m_{\text{Xe}}}{4\pi} \left[N_n - (1 - 4\sin^2\theta_W) N_p \right]^2 \left(1 - \frac{m_{\text{Xe}} E_{\text{recoil}}}{2E^2} \right) F^2(E_{\text{recoil}}), \tag{10}$$

where G_F is the Fermi constant, θ_W is the weak mixing angle, N_n , N_p and m_{Xe} are neutron number, proton number and the mass of a xenon atom, respectively, and $F(E_{\text{recoil}})$ is the nuclear form factor for which we adopt the expression from Refs. [53, 55]. Note that the most general formula for the event number would include the detector response in the form of two scintillation signals [53]. For SN1 and SN2 models, our approximation in eq. (6) accurately reproduces results given in Ref. [53], for $E_{\text{th}} = 1$ keV. In order to provide simulated event numbers we again use Poissonian statistics. At XENON1T [56] experiment $\mathcal{O}(10)$ events are obtained (see table I). We consider XENON1T in our triangulation analysis. Due to the non-competitive event numbers with respect to the larger neutrino detectors, it yields a rather marginal impact. However, its future 40-tonne successor DARWIN [57] has better prospects. Analogously to the previously discussed neutrino-proton scattering in liquid scintillators, in DM detectors all flavors have identical cross section for coherent scattering on nuclei. Hence, the effective difference in the number of events across different neutrino species stems exclusively from the flux.

In order to illustrate the calculation, let us first take Super-Kamiokande detector as an example. As already discussed, the main SN detection channel in Super-Kamionande is IBD and we focus on that channel only. The fiducial mass of the detector is 32 kt of H₂O containing

$$A = 32 \,\mathrm{kt} \frac{2N_A}{18.015 \,\mathrm{g/mol}} = 2.14 \times 10^{33} \tag{11}$$

hydrogen nuclei (i.e. free protons). In the expression, $N_A = 6.02 \times 10^{23} \text{ mol}^{-1}$ is the Avogadro constant. We set $t_0 = 2.0$ sec at the point when SN neutrinos arrive at the detector and compute the event distributions in the following two time windows

- $0 \,\mathrm{s} < t < 10 \,\mathrm{s}, \ \Delta t = 200 \,\mathrm{ms},$
- $1.9 \,\mathrm{s} < t < 2.6 \,\mathrm{s}, \ \Delta t = 20 \,\mathrm{ms}.$

One should keep in mind that these values are only for illustration while in the actual evaluation of the time uncertainties (in Sec. III) we need to use wider time windows and much smaller Δt , which are not suitable for proper visualization in Figs. 2 and 3.

We adopt the IBD cross section from Ref. [58] and the $\overline{\nu}_e$ flux at Earth for the assumed case of normal neutrino mass ordering. The results for the case of a neutron star (SN2) and a black hole (SN4) formation are shown in fig. 2 where the blue histograms indicate the event rates computed by using eq. (6). The other two models, SN1 and SN3, do not provide a qualitative distinction in the obtained event rates as well as in the spectral shape and are therefore not shown.

In order to simulate the observed integer number of events per bin, we also show purple points in fig. 2, generated by the Poisson distribution

$$P = \frac{\mu^n}{n!} e^{-\mu},\tag{12}$$

which gives the probability of detecting n events in a bin with an expectation value $\mu = N_{\alpha}^{i}$ computed via eq. (6).

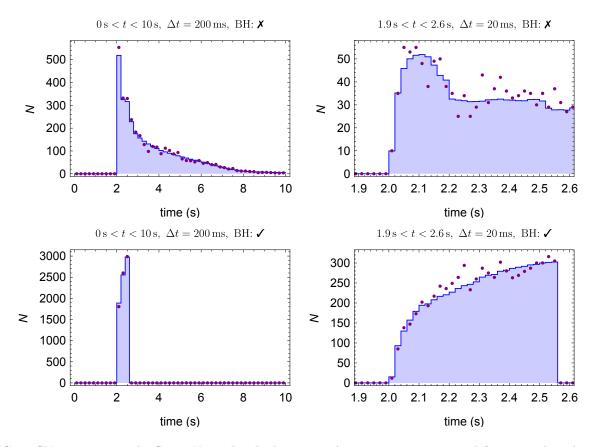


FIG. 2. SN $\bar{\nu}_e$ events at the Super-Kamiokande detector. The neutrinos are emitted from a 10 kpc distant SN. In the upper (lower) panels SN2 (SN4) model is considered. In addition, the labels "BH: \checkmark " and "BH: \bigstar " refer to whether a black hole is formed (SN4) or not (SN2). Parameter t_0 is fixed to 2.0 sec. Expected event distributions are computed in two time windows: $0 \le t < 10 \le (\text{left})$; $1.9 \le t < 2.6 \le (\text{right})$. The time windows and Δt used in the figure are only for illustration. For actual data fitting, we use much wider time windows and much smaller Δt as explained in Sec. III. The blue histograms indicate the event rates computed by using eq. (6), whereas the purple points are generated according to eq. (12) in order to realistically simulate the observed events.

The procedure for DUNE follows in a similar fashion, with the difference in the cross section. For the process given in eq. (8) we adopt the cross section values from [59]. The SN neutrino events for DUNE are shown in fig. 3 in an analogous way as for the Super-Kamiokande (see fig. 2).

III. UNCERTAINTIES OF SUPERNOVA NEUTRINO ARRIVAL TIME

In this section we introduce the chi-square goodness of fit method in order to determine the time delay t_0 for all relevant current and near-future detectors, and present the corresponding statistical uncertainties (δt). The full list of experiments is given in table I.

Here we would like to further clarify the meaning of t_0 and δt . One should note that we do not tag any special time point such as the peak of the flux, the arrival time of the first neutrino, or the onset of SN explosion, etc. We only define t_0 as the time delay of the arrival of a neutrino (any single neutrino amidst the neutrino flux) at the detector with respect to the time when the neutrino has passed through a reference point that can be set arbitrarily at a certain place, for instance the center of Earth. Even in the case when the neutrino flux varies very slowly in time, its

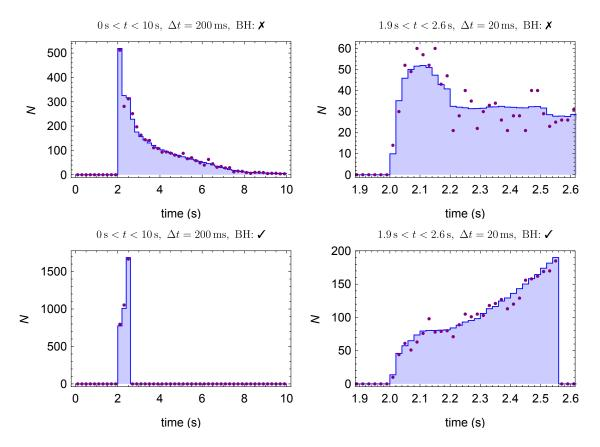


FIG. 3. SN ν_e event rates at DUNE considered for the scenarios identical to those in fig. 2.

Experiments	major process	target	$N_{\rm total}$	δt	$N_{\rm total}$ (BH)	δt (BH)
Super-Kamiokande [27]	$\overline{\nu}_e + p \rightarrow e^+ + n$	$32 \text{ kt } H_2O$	7625	$0.9 \mathrm{\ ms}$	6666	$0.14 \mathrm{\ ms}$
JUNO [43]	$\overline{\nu}_e + p \to e^+ + n$	$20 \mathrm{kt} \ \mathrm{C}_n \mathrm{H}_m$	4766	$1.2~{\rm ms}$	4166	$0.19~\mathrm{ms}$
RENO50 [60]	$\overline{\nu}_e + p \rightarrow e^+ + n$	18kt C_nH_m	4289	$1.3~{\rm ms}$	3749	$0.21~\mathrm{ms}$
DUNE [61]	$\nu_e + {}^{40}\mathrm{Ar} \to e^- + {}^{40}\mathrm{K}^*$	$40~{\rm kt}~{\rm LAr}$	3297	$1.5~{\rm ms}$	3084	$0.18 \ \mathrm{ms}$
$NO\nu A$ [62]	$\overline{\nu}_e + p \rightarrow e^+ + n$	15 kt C_nH_m	3574	$1.4~\mathrm{ms}$	3125	$0.24~\mathrm{ms}$
CJPL [63]	$\overline{\nu}_e + p \rightarrow e^+ + n$	$3 \mathrm{kt} \mathrm{H}_2\mathrm{O}$	715	$3.8~\mathrm{ms}$	625	$0.97~\mathrm{ms}$
IceCube [64]	noise excess	H_2O	$O(10^6)[65]$	$1 \mathrm{ms}$	$O(10^6)[65]$	$0.16~\mathrm{ms}$
ANTARES [66]	noise excess	H_2O	$\mathcal{O}(10^3)[67]$	$100 \mathrm{ms}$	$O(10^3)[67]$	$32 \mathrm{~ms}$
Borexino [68]	$\overline{\nu}_e + p \rightarrow e^+ + n$	$0.3~{\rm kt}~{\rm C}_n{\rm H}_m$	71.5	$16~{\rm ms}$	62.5	$5.5 \mathrm{~ms}$
LVD [69]	$\overline{\nu}_e + p \to e^+ + n$	$1 \text{ kt } \mathbf{C}_n \mathbf{H}_m$	238	$7.5~\mathrm{ms}$	208	$2.4 \mathrm{~ms}$
XENON1T [70]	coherent scattering	$2t X_e$	31	$27~\mathrm{ms}$	29	$10 \mathrm{~ms}$
DARWIN [57]	coherent scattering	40 t $\rm X_e$	622	$1.3~{\rm ms}$	588	$0.7~\mathrm{ms}$

TABLE I. Global picture for SN neutrino event rates and arrival time uncertainties (δt). In the second and third columns, the dominant detection channel as well as the target are indicated for each of the experiments shown in the first column. The next (last) two columns show total event numbers N_{total} and δt values for the core collapsing into a neutron star (black hole). The values are computed based on Eq. (6) and Eq. (14), except for IceCube and ANTARES for which we refer the reader to the discussion in the text.

total events	SN1 (11 M_{\odot})	SN2 (27 M_{\odot})	SN3 (BH)	SN4 (BH)
10^{5}	$0.2 \mathrm{\ ms}$	$0.2 \mathrm{\ ms}$	$0.06 \mathrm{\ ms}$	$0.02 \mathrm{\ ms}$
10^{4}	$0.8 \mathrm{\ ms}$	$0.8 \mathrm{\ ms}$	$0.3 \mathrm{\ ms}$	$0.1 \mathrm{~ms}$
10^{3}	$2.9 \mathrm{\ ms}$	$3.1 \mathrm{ms}$	$1.9 \mathrm{\ ms}$	$0.6 \mathrm{ms}$
10^{2}	$11 \mathrm{ms}$	$13 \mathrm{ms}$	$7.3 \mathrm{ms}$	4 ms

TABLE II. δt for IBD detectors of different sizes. This table can also be used to approximately evaluate δt for LAr detectors and DM detectors provided the total even numbers, but it is not applicable to IceCube and ANTARES which detect SN neutrinos via noise excess.

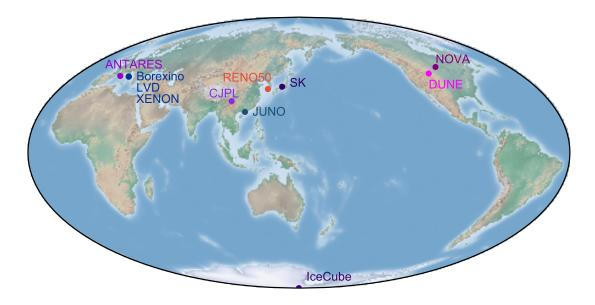


FIG. 4. The locations of the neutrino detectors considered in this paper shown on a world map.

time shift with respect to the reference point is still unambiguously defined as long as there is no spectral distortion in the last few fractions of a second. The statistical uncertainty of measuring t_0 is defined as δt , which then becomes independent of the choice of the reference point.

As pointed out in Ref. [25], the minimal statistical uncertainties on the neutrino arrival time can be estimated by employing the Cramer-Rao theorem [71]

$$\frac{1}{(\delta t)^2} = N \int dt \, \frac{[f'(t)]^2}{f(t)},\tag{13}$$

where f(t) is the normalized event rate distribution function, f'(t) is its time derivative and N represents the total number of detected events. This method can not be applied to cases when f(t)experiences an instant growth or a drop, such as in the black hole formation scenario. Moreover, the impact of the background can not be included in such an approach. Therefore, we adopt a generally applicable χ^2 fit in order to compute δt . We have checked that, for the case of a neutron star formation after the core-collapse (models SN1 and SN2), our results agree with the values obtained from eq. (13) in the limit of low background and high statistics. In what follows, we discuss the details of the fit.

For a large number of SN events, one can perform binning of the data in time frames (see for

instance fig. 2). The χ^2 value can be computed via

$$\chi^{2}(t_{0}) = 2 \sum_{i=1}^{i_{\max}} \left(\mu_{i} - n_{i} + n_{i} \ln \frac{n_{i}}{\mu_{i}} \right), \qquad (14)$$

where n_i (μ_i) are the observed (expected) event numbers computed by using eqs. (6) and (12) and i_{max} is the number of time bins considered in the χ^2 -fit. Note that the parameter t_0 implicitly enters into χ^2 . This is because when t_0 shifts, μ_i varies correspondingly according to eq. (6).

After data binning, depending on the bin width Δt , there may be a certain loss of the timing information. Therefore, for the sake of the precision, Δt must be much smaller than the statistical uncertainty δt , i.e.

$$\Delta t \ll \delta t. \tag{15}$$

For a very small Δt , the event numbers in each bin (both μ_i and n_i) are correspondingly small. We determined that generally in order to reach the requirement given in eq. (15), μ_i are in most cases smaller than $\mathcal{O}(1)$ and n_i , being integer numbers, are mostly zero or one, though lager values may appear. Note that eq. (14) is still valid for such small values of μ_i and n_i since it is derived based on the Poisson distribution which is particularly applicable for low statistics. Actually, in the $\Delta t \to 0$ limit, one recovers the case of fitting to the original unbinned data, i.e. a series of events with a sequence in time. Despite $\Delta t \to 0$ limit being very difficult to probe, due to the extremely large number of bins, we have found the width of Δt for which χ^2 value is stable, in a sense that further reduction in Δt does not lead to the observable difference in χ^2 . Needless to say, for such Δt eq. (15) is satisfied.

In order to perform a more realistic study, we include a background $\mu_{\rm bkg}$ in the χ^2 -fit by adding $\mu_{\rm bkg}$ to eq. (6). For Super-Kamiokande, we take $\mu_{\rm bkg} = 0.01\Delta t/s$, i.e. 0.01 events per second, adopted from Ref. [27]. For other experiments, the background is simply rescaled according to the fiducial mass of a detector.

It should be noted that one of the experiments in our analysis, NO ν A [62], is not underground and suffers from a larger cosmic background. Therefore, the background for NO ν A in our analysis is underestimated. A dedicated analysis to NO ν A is beyond the scope of this paper and we refer to Ref. [46] for more details.

When using eq. (14), in principle, one should include the total SN neutrino signal in the time interval in which the fitting is performed. Namely, the first bin should correspond to the time window before the burst and the last bin should be set to the time after the end of neutrino signal. In the neutron star formation scenario, the neutrino emission typically leaves a long tail. So technically $i_{\rm max}$ corresponds to a cut at a certain value. We have checked that the χ^2 fit is practically insensitive to the cut. For example, if i_{max} is set at earlier times when only 90% events are collected, we find the negligible shift in χ^2 . This is because the main impact on the determination of t_0 comes from the drastic variation of the number of events between the neighboring bins. Therefore, for the neutron star formation case, t_0 is almost exclusively determined by the first few percent of the events. If the core collapses to a black hole, the flux has a very sharp cutoff as we already shown in fig. 1. According to Ref. [20], the duration of the cutoff could be around 0.5 ms. To study how this uncertainty affects our results, we added a 0.5 ms linear tail in SN3 and SN4 models and found a slight increase in δt by ~ 0.04 ms. Therefore, the tail does not pose a significant effect on δt . To be conservative, we include such tail in all calculations when the black hole is formed. Let us note that for the black hole case δt is almost exclusively determined by the last couple of percent of events. In other words, the cut-off yields a more significant statistical effect in comparison to the rise of flux at the signal onset.

We obtain δt from the χ^2 function by calculating the 1σ upper and lower deviations from its minimal value. When these two ranges are unequal, we conservatively associate the larger one with δt . For the black hole case, we find that the χ^2 function is highly non-Gaussian. Hence, we adopt a different definition of δt which is closer to the notion of Gaussian uncertainties. We first compute the uncertainty at 3σ ($\Delta\chi^2 = 9$) and divide it by 3 in order to reach δt . In Gaussian cases, this is identical to the 1σ bound. For non Gaussian cases, by applying this procedure, we conservatively avoid an overoptimistic estimation of δt .

As already mentioned, the event numbers n_i are randomly generated with the Poisson distribution and the χ^2 fit is obtained by using eq. (14). In this approach, δt has random fluctuations. To avoid them, one can take the average value of δt after many repetitive simulations. We find that this value is approximately the same as the one computed by replacing n_i with the corresponding expected number of events $\mu_i = \langle n_i \rangle$. Therefore, the δt values presented in this section are all computed by using the average values of n_i , instead of averaging over many simulations.

The calculated values of δt are summarized in table I for all considered experiments. We select SN2 and SN4 as representatives for the core collapsing into neutron stars and black holes respectively, as for SN1 and SN3 models we did not find qualitative differences. We assume normal ordering of neutrino masses and a 10 kpc distant SN. Larger or shorter distances would certainly lead to different results. Since δt mainly depends on the event numbers rather than the interaction channels for the detection, we also present δt for several selected total event numbers (assuming IBD process) in table II. For SN distances different than the one assumed, and, in addition, for detectors not listed in table I, one can roughly estimate δt by using table II.

In this work, we do not compute event rates, and consequently δt , for IceCube and ANTARES which detect SN neutrinos via noise excess. However, robust analyses, in particular for IceCube have been performed by the experiment collaborations. We infer from [65, 67, 72, 73] that $\delta t \sim 1$ ms for IceCube and $\delta t \sim 100$ ms for ANTARES, assuming the core collapsing into a neutron star. For the black hole case, we multiply these values by 0.16 and 0.32, respectively which are the ratios between δt values for SN4 and SN2 models calculated for other experiments.

Finally, let us comment that the Hyper-Kamiokande [74] experiment, a future successor of Super-Kamiokande will have a world leading δt precision which may be read off from table II for the total event number of around $\mathcal{O}(10^5)$. Despite such high precision, it has only little advantage in our analysis with respect to Super-Kamiokande since in the triangulation method (see section IV) only the larger δt between each pair of detectors is relevant.

IV. TRIANGULATION RESULTS

The time difference of SN neutrino arrival at two detectors located at \mathbf{r}_i and \mathbf{r}_j is [25, 28]

$$t_{ij} = \frac{(\mathbf{r}_i - \mathbf{r}_j) \cdot \mathbf{n}}{c},\tag{16}$$

where \mathbf{n} denotes the unit vector pointing to the direction of incoming neutrinos and, for definiteness, we choose the coordinate system with the origin in the center of Earth. In this equation, we ignore subleading effects caused by the nonvanishing masses of neutrinos, namely the wave packet separation between the propagating mass eigenstates.

Due to Earth's rotation, the coordinates of the detectors (\mathbf{r}_k) are time dependent. Another time dependent correction stems from the revolution around the Sun. For simplicity, following Ref. [28], we assume SN observation on the vernal equinox at noon. Then, the angular coordinates of the detectors are simply the longitude ϕ_{Lon} and the latitude ϕ_{Lat} in the world geodetic system (WGS) [75] and we have

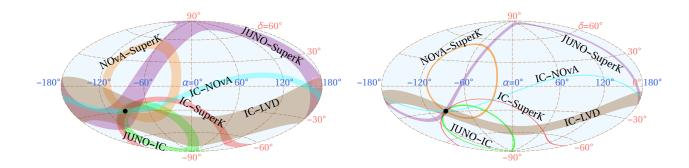


FIG. 5. Regions constrained at 1σ CL by two-detector combinations. "SuperK" and "IC" are the abbreviations for Super-Kamiokande and Icecube detector, respectively. All regions expectedly overlap at the SN location (indicated with a black dot) which we set in the Galactic center. The left and right panels show scenarios of the core collapsing into a neutron star or a black hole respectively.

$$r_k^{\ x} = R_{\oplus} \cos \phi_{\text{Lon}} \cos \phi_{\text{Lat}},$$

$$r_k^{\ y} = R_{\oplus} \sin \phi_{\text{Lon}} \cos \phi_{\text{Lat}},$$

$$r_k^{\ z} = R_{\oplus} \sin \phi_{\text{Lat}},$$
(17)

in the Cartesian coordinate system where $\mathbf{r}_k = (r_k{}^x, r_k{}^y, r_k{}^z)$ and R_{\oplus} is the Earth radius. For consistency, we employ the Earth-centered equatorial coordinate system with right-ascension α and declination δ to measure SN location in the sky. The unit vector \mathbf{n} in this coordinate system is $\mathbf{n} = (-\cos\alpha\cos\delta, -\sin\alpha\cos\delta, -\sin\delta)$, where the minus sign indicates the direction of the incoming neutrinos. The conversion between the more commonly used galactic coordinate system and the equatorial one is straightforward (see Ref. [19]).

Having defined the arrival time difference (t_{ij}) for a pair of detectors *i* and *j*, as well as quantified the SN arrival time uncertainties, δt , for relevant detectors (see table I), we adopt the following χ^2 function [28]

$$\chi_{ij}^2(\alpha,\delta) = \left(\frac{t_{ij}(\alpha',\delta') - t_{ij}(\alpha,\delta)}{\operatorname{Max}(\delta t_i,\delta t_j)}\right)^2,\tag{18}$$

where α' and δ' (α and δ) are true (tested) angular coordinates of SN and Max($\delta t_i, \delta t_j$) indicates that the larger δt value is used.

The value of χ^2 for a given α and δ quantifies the likelihood that these angles coincide with the true ones. If more than two detectors are involved in the analysis, the χ^2 function defined in eq. (18) is summed over all detector pairs

$$\chi^2_{\text{tot}}(\alpha,\delta) = \sum_{i,j}^{i
(19)$$

In figs. 5 to 7, we present the main results of our analysis, shown in the α - δ parameter space with the Hammer projection. We identify the 1, 2 and 3σ regions corresponding to the statistical likelihood for the true SN position, with assumed 10 kpc radial distance from Earth and normal neutrino mass ordering.

In fig. 5, we show 1σ regions for several different combinations of two detectors (indicated in the figure). The true location of SN is set to the Galactic center at $\alpha' = -94.4^{\circ}$ and $\delta' = -28.92^{\circ}$

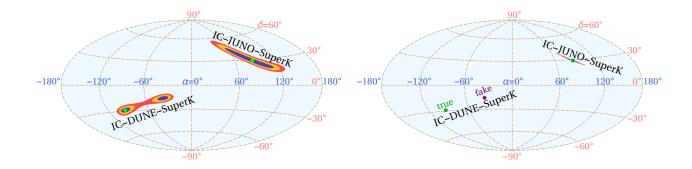


FIG. 6. In the left panel (neutron star) we show the 1, 2 and 3σ regions for three-detector combinations. We indicate the true SN locations with green dots. In the right panel (black hole), for the Icecube-DUNE-SuperK combination, we mark the fake solution with a purple dot. Due to high precision, the 1, 2 and 3σ regions in this case are hardly visible.

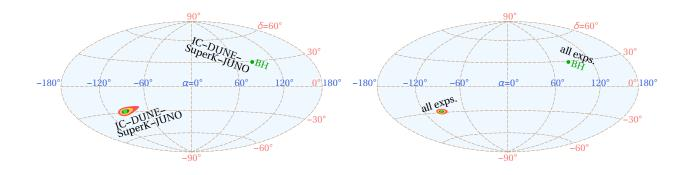


FIG. 7. In the left panel we present a scenario for the indicated combination of four detectors. The true SN location for the neutron star (black hole) scenario is set at $\alpha = -94.4^{\circ}$ and $\delta = -28.9^{\circ}$ ($\alpha = -85.6^{\circ}$ and $\delta = +28.9^{\circ}$). Again, for the black hole scenario, the 1, 2 and 3σ regions for the latter scenario are almost invisible. In the right panel we include all considered detectors from table I.

(labeled with the black dot). In the left (right) panel we consider the scenario of the core collapsing into a neutron star (black hole) and use the appropriate δt values from table I. Due to the heavily improved δt for the black hole case, the regions in the right panel are significantly smaller. Also note that, in both panels, the 1σ regions for JUNO-SuperK and Icecube-LVD combinations are larger with respect to the others. For the former case, despite detecting more than $\mathcal{O}(10^3)$ events in each detector, the short distance between the detectors reduces the strength of the triangulation method by yielding a small numerator in eq. (18). The geographical distance between the Icecube and LVD detectors, on the other hand, leads to a large arrival time difference (~ 20 ms). However, due to the non-competitive number of events that would get detected at LVD (see table I), δt is very large, which enhances the denominator in eq. (18). Hence, as seen in the figure, χ^2 values are hard to surpass the 1σ region in the vast portion of the parameter space.

In fig. 6, the 1, 2 and 3σ regions are shown for the two different combinations of three detectors, namely "Icecube-DUNE-SuperK" and "Icecube-JUNO-SuperK". For the former combination, we assume the same SN location as in fig. 5, whereas for the latter one we take $\alpha' = 85.6^{\circ}$ and $\delta' = 28.92^{\circ}$ (Galactic anticenter). The left (right) panel is for the core collapsing into a neutron star (black hole). As from fig. 5, one may here again easily infer the advantage of locating SN core-collapse into a black hole. Such high precision, for one of the detector combinations, made us



14

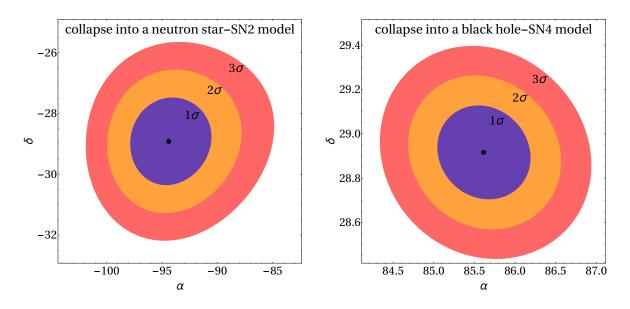


FIG. 8. Zoomed-in view of the two SN locations shown in the right panel of fig. 7. The SN locations (black dots for true values) can be determined with precision of 1.5° in δ and 3.5° in α for the neutron star case, whereas $\mathcal{O}(1^{\circ})$ precision in a black hole scenario is achieved.

indicate the position of hardly visible statistical regions with a larger dot. What is clear from the combination of three experiments, and was already identified in Ref. [28], is the appearance of both true and fake solution. This is because the curves $t_{ij}(\alpha, \delta) = t_{ij}(\alpha', \delta')$ in the α - δ parameter space for all three two-detector combinations intersect at two different coordinates. By construction (see eq. (18)), these two points are then associated with $\chi^2(\alpha, \delta) = 0$ value. The difference in declination and right ascension between the two solutions depends on the location of the detectors. For the "Icecube-JUNO-SuperK" case, the region connecting the true and the fake solution is within 1σ , whereas for "Icecube-DUNE-SuperK" it may reach 3σ CL.

In fig. 7, we show both the neutron star and black hole scenarios, with the true SNe located in the Galactic center and anticenter, respectively. In the left panel, the combination of four indicated experiments is shown. What is readily seen is that the presence of an extra detector breaks the degeneracy of the solutions and the fake one disappears. In the right panel we use the combined power of all considered experiments² (see table I) in order to further narrow down the significance regions. In both panels, for the same reason as in fig. 6, the regions corresponding to the core collapsing into a black hole are indicated with larger dots. The zoomed-in view of the right panel of fig. 7 is shown in fig. 8. For the core collapsing into a neutron star the width of the 1σ region is 3° and 7° degrees in δ and α , respectively. If the information on this relatively narrow range is promptly passed to the optical telescopes, there would be enough time to orient them if a favorable way and perform a complementary optical detection. For the black hole case there would be no optical signal, but the location information of the SN would still be invaluable. One can infer from the figure, that in this case δ and α can be determined with sub-degree precision using the triangulation method.

 $^{^{2}}$ except the DARWIN experiment which has an undetermined location.

V. SUMMARY AND CONCLUSIONS

In this work we studied how precisely the next Galactic supernova may be located via its neutrinos by means of the triangulation method. For two distinct scenarios of supernova corecollapse, namely into a neutron star and a black hole, we determined the location uncertainties in the equatorial coordinate system. In the former scenario, precision of 1.5° in declination and 3.5° in right ascension is obtained. For the case of the core collapsing into a black hole we demonstrated for the first time that sub-degree precision could be reached. We envision that this procedure may be straightforwardly implemented and shared through the Supernova Early Warning System.

ACKNOWLEDGMENTS

The authors would like to thank Evgeny Akhmedov, Stefan Brünner, Marta Colomer, Alec Habig, Joachim Kopp, Lutz Köpke, Vladimir Kulikovskiy, Kai Schmitz, Zhe Wang and Michael Wurm for very useful discussions.

- K. Hirata, T. Kajita, M. Koshiba, M. Nakahata, Y. Oyama, N. Sato, A. Suzuki, M. Takita, Y. Totsuka, T. Kifune, T. Suda, K. Takahashi, T. Tanimori, K. Miyano, M. Yamada, E. W. Beier, L. R. Feldscher, S. B. Kim, A. K. Mann, F. M. Newcomer, R. Van, W. Zhang, and B. G. Cortez, *Observation of a neutrino burst from the supernova sn1987a*, *Phys. Rev. Lett.* 58 (Apr, 1987) 1490–1493.
- [2] H. Andresen, B. Mueller, E. Mueller, and H.-T. Janka, Gravitational Wave Signals from 3D Neutrino Hydrodynamics Simulations of Core-Collapse Supernovae, Mon. Not. Roy. Astron. Soc. 468 (2017), no. 2 2032–2051, [1607.05199].
- [3] Virgo, LIGO Scientific Collaboration, B. Abbott et al., GW170817: Observation of Gravitational Waves from a Binary Neutron Star Inspiral, Phys. Rev. Lett. 119 (2017), no. 16 161101, [1710.05832].
- [4] Virgo, LIGO Scientific Collaboration, B. Abbott et al., GW170817: Observation of Gravitational Waves from a Binary Neutron Star Inspiral, Phys. Rev. Lett. 119 (2017), no. 16 161101, [1710.05832].
- [5] V. Barger, P. Huber, and D. Marfatia, Supernova neutrinos can tell us the neutrino mass hierarchy independently of flux models, Phys. Lett. B617 (2005) 167–173, [hep-ph/0501184].
- [6] K. Scholberg, Supernova Neutrino Detection, Ann. Rev. Nucl. Part. Sci. 62 (2012) 81–103, [1205.6003].
- [7] K. Scholberg, Supernova Signatures of Neutrino Mass Ordering, J. Phys. G45 (2018), no. 1 014002, [1707.06384].
- [8] H. Duan, G. M. Fuller, and Y.-Z. Qian, Collective Neutrino Oscillations, Ann. Rev. Nucl. Part. Sci. 60 (2010) 569–594, [1001.2799].
- [9] E. Akhmedov, J. Kopp, and M. Lindner, *Collective neutrino oscillations and neutrino wave packets*, *JCAP* **1709** (2017), no. 09 017, [1702.08338].
- [10] C. Giunti and A. Studenikin, Neutrino electromagnetic interactions: a window to new physics, Rev. Mod. Phys. 87 (2015) 531, [1403.6344].
- Y. Farzan, Bounds on the coupling of the Majoron to light neutrinos from supernova cooling, Phys. Rev. D67 (2003) 073015, [hep-ph/0211375].
- [12] J. B. Dent, F. Ferrer, and L. M. Krauss, Constraints on Light Hidden Sector Gauge Bosons from Supernova Cooling, 1201.2683.
- [13] R. Harnik, J. Kopp, and P. A. N. Machado, Exploring nu Signals in Dark Matter Detectors, JCAP 1207 (2012) 026, [1202.6073].
- [14] A. Das, A. Dighe, and M. Sen, New effects of non-standard self-interactions of neutrinos in a supernova, JCAP 1705 (2017), no. 05 051, [1705.00468].

- [15] A. Dighe and M. Sen, Non-standard neutrino self-interactions in a supernova and fast flavor conversions, 1709.06858.
- [16] V. Brdar, J. Kopp, and J. Liu, Dark Gamma Ray Bursts, Phys. Rev. D95 (2017), no. 5 055031, [1607.04278].
- [17] G. G. Raffelt and S. Zhou, Supernova bound on keV-mass sterile neutrinos reexamined, Phys. Rev. D83 (2011) 093014, [1102.5124].
- [18] C. A. Argelles, V. Brdar, and J. Kopp, Production of keV Sterile Neutrinos in Supernovae: New Constraints and Gamma Ray Observables, 1605.00654.
- [19] A. Mirizzi, G. G. Raffelt, and P. D. Serpico, Earth matter effects in supernova neutrinos: Optimal detector locations, JCAP 0605 (2006) 012, [astro-ph/0604300].
- [20] J. F. Beacom, R. N. Boyd, and A. Mezzacappa, Black hole formation in core collapse supernovae and time-of-flight measurements of the neutrino masses, Phys. Rev. D63 (2001) 073011, [astro-ph/0010398].
- [21] A. Burrows, Speculations on the fizzled collapse of a massive star, Astrophys. J. 300 (Jan., 1986) 488–491.
- [22] A. Burrows, K. Klein, and R. Gandhi, The future of supernova neutrino detection, Phys. Rev. D 45 (May, 1992) 3361–3385.
- [23] J. Wallace, A. Burrows, and J. C. Dolence, Detecting the Supernova Breakout Burst in Terrestrial Neutrino Detectors, Astrophys. J. 817 (2016), no. 2 182, [1510.01338].
- [24] P. Antonioli et al., SNEWS: The Supernova Early Warning System, New J. Phys. 6 (2004) 114, [astro-ph/0406214].
- [25] J. F. Beacom and P. Vogel, Can a supernova be located by its neutrinos?, Phys. Rev. D60 (1999) 033007, [astro-ph/9811350].
- [26] R. Tomas, D. Semikoz, G. G. Raffelt, M. Kachelriess, and A. S. Dighe, Supernova pointing with low-energy and high-energy neutrino detectors, Phys. Rev. D68 (2003) 093013, [hep-ph/0307050].
- [27] Super-Kamiokande Collaboration, K. Abe et al., Real-Time Supernova Neutrino Burst Monitor at Super-Kamiokande, Astropart. Phys. 81 (2016) 39–48, [1601.04778].
- [28] T. Mhlbeier, H. Nunokawa, and R. Zukanovich Funchal, Revisiting the Triangulation Method for Pointing to Supernova and Failed Supernova with Neutrinos, Phys. Rev. D88 (2013) 085010, [1304.5006].
- [29] http://www.mpa-garching.mpg.de/84411/Core-collapse-supernovae.
- [30] L. Hüdepohl. PhD thesis, Technische Universität München, 2013.
- [31] A. Mirizzi, I. Tamborra, H.-T. Janka, N. Saviano, K. Scholberg, R. Bollig, L. Hudepohl, and S. Chakraborty, *Supernova Neutrinos: Production, Oscillations and Detection, Riv. Nuovo Cim.* **39** (2016), no. 1-2 1–112, [1508.00785].
- [32] M. Kachelriess, R. Tomas, R. Buras, H. T. Janka, A. Marek, and M. Rampp, *Exploiting the neutronization burst of a galactic supernova*, Phys. Rev. D71 (2005) 063003, [astro-ph/0412082].
- [33] A. Burrows and J. M. Lattimer, The birth of neutron stars, Astrophys. J. 307 (Aug., 1986) 178–196.
- [34] M. T. Keil, G. G. Raffelt, and H.-T. Janka, Monte Carlo study of supernova neutrino spectra formation, Astrophys. J. 590 (2003) 971–991, [astro-ph/0208035].
- [35] L. Wolfenstein, Neutrino Oscillations in Matter, Phys. Rev. D17 (1978) 2369–2374.
- [36] S. P. Mikheev and A. Yu. Smirnov, Resonance Amplification of Oscillations in Matter and Spectroscopy of Solar Neutrinos, Sov. J. Nucl. Phys. 42 (1985) 913–917. [Yad. Fiz.42,1441(1985)].
- [37] A. S. Dighe and A. Yu. Smirnov, Identifying the neutrino mass spectrum from the neutrino burst from a supernova, Phys. Rev. D62 (2000) 033007, [hep-ph/9907423].
- [38] J.-S. Lu, Y.-F. Li, and S. Zhou, Getting the most from the detection of Galactic supernova neutrinos in future large liquid-scintillator detectors, Phys. Rev. D94 (2016), no. 2 023006, [1605.07803].
- [39] I. Esteban, M. C. Gonzalez-Garcia, M. Maltoni, I. Martinez-Soler, and T. Schwetz, Updated fit to three neutrino mixing: exploring the accelerator-reactor complementarity, JHEP 01 (2017) 087, [1611.01514].
- [40] P. Vogel and J. F. Beacom, Angular distribution of neutron inverse beta decay, anti-neutrino $\overline{\nu}_e + p \rightarrow e^+ + n$, Phys. Rev. **D60** (1999) 053003, [hep-ph/9903554].
- [41] R. Laha and J. F. Beacom, Gadolinium in water Cherenkov detectors improves detection of supernova ν_e , Phys. Rev. **D89** (2014) 063007, [1311.6407].

- [42] Hyper-Kamiokande Proto Collaboration, M. Yokoyama, The Hyper-Kamiokande Experiment, in Proceedings, Prospects in Neutrino Physics (NuPhys2016): London, UK, December 12-14, 2016, 2017. 1705.00306.
- [43] JUNO Collaboration, F. An et al., Neutrino Physics with JUNO, J. Phys. G43 (2016), no. 3 030401, [1507.05613].
- [44] R. Laha, J. F. Beacom, and S. K. Agarwalla, New Power to Measure Supernova ν_e with Large Liquid Scintillator Detectors, 1412.8425.
- [45] C. Lujan-Peschard, G. Pagliaroli, and F. Vissani, Spectrum of Supernova Neutrinos in Ultra-pure Scintillators, JCAP 1407 (2014) 051, [1402.6953].
- [46] NOvA Collaboration, J. A. Vasel, A. Sheshukov, and A. Habig, Observing the Next Galactic Supernova with the NOvA Detectors, in Meeting of the APS Division of Particles and Fields (DPF 2017) Batavia, Illinois, USA, July 31-August 4, 2017, 2017. 1710.00705.
- [47] IceCube Collaboration, M. G. Aartsen et al., The IceCube Neutrino Observatory: Instrumentation and Online Systems, JINST 12 (2017), no. 03 P03012, [1612.05093].
- [48] ANTARES Collaboration, S. Adrin-Martnez et al., Performance of the First ANTARES Detector Line, Astropart. Phys. 31 (2009) 277–283, [0812.2095].
- [49] KM3Net Collaboration, S. Adrian-Martinez et al., Letter of intent for KM3NeT 2.0, J. Phys. G43 (2016), no. 8 084001, [1601.07459].
- [50] MicroBooNE Collaboration, M. Soderberg, MicroBooNE: A New Liquid Argon Time Projection Chamber Experiment, AIP Conf. Proc. 1189 (2009) 83–87, [0910.3497].
- [51] **DUNE Collaboration**, R. Acciarri *et al.*, Long-Baseline Neutrino Facility (LBNF) and Deep Underground Neutrino Experiment (DUNE), 1601.05471.
- [52] A. Nikrant, R. Laha, and S. Horiuchi, Robust measurement of supernova ν_e spectra with future neutrino detectors, Phys. Rev. D97 (2018), no. 2 023019, [1711.00008].
- [53] R. F. Lang, C. McCabe, S. Reichard, M. Selvi, and I. Tamborra, Supernova neutrino physics with xenon dark matter detectors: A timely perspective, Phys. Rev. D94 (2016), no. 10 103009, [1606.09243].
- [54] S. Chakraborty, P. Bhattacharjee, and K. Kar, Observing supernova neutrino light curve in future dark matter detectors, Phys. Rev. D89 (2014), no. 1 013011, [1309.4492].
- [55] L. Vietze, P. Klos, J. Menndez, W. C. Haxton, and A. Schwenk, Nuclear structure aspects of spin-independent WIMP scattering off xenon, Phys. Rev. D91 (2015), no. 4 043520, [1412.6091].
- [56] XENON Collaboration, E. Aprile *et al.*, *The XENON1T Dark Matter Experiment, Eur. Phys. J.* C77 (2017), no. 12 881, [1708.07051].
- [57] **DARWIN Collaboration**, J. Aalbers *et al.*, *DARWIN: towards the ultimate dark matter detector*, *JCAP* **1611** (2016) 017, [1606.07001].
- [58] A. Strumia and F. Vissani, Precise quasielastic neutrino/nucleon cross-section, Phys. Lett. B564 (2003) 42–54, [astro-ph/0302055].
- [59] I. Gil-Botella, Detection of Supernova Neutrinos, in Proceedings, Prospects in Neutrino Physics (NuPhys2015): London, UK, December 16-18, 2015, 2016. 1605.02204.
- [60] S.-B. Kim, New results from RENO and prospects with RENO-50, Nucl. Part. Phys. Proc. 265-266 (2015) 93–98, [1412.2199].
- [61] **DUNE Collaboration**, R. Acciarri *et al.*, Long-Baseline Neutrino Facility (LBNF) and Deep Underground Neutrino Experiment (DUNE), 1512.06148.
- [62] NOvA Collaboration, R. B. Patterson, The NOvA Experiment: Status and Outlook, 1209.0716. [Nucl. Phys. Proc. Suppl.235-236,151(2013)].
- [63] Jinping Collaboration, J. F. Beacom et al., Physics prospects of the Jinping neutrino experiment, Chin. Phys. C41 (2017), no. 2 023002, [1602.01733].
- [64] F. Halzen and S. R. Klein, IceCube: An Instrument for Neutrino Astronomy, Rev. Sci. Instrum. 81 (2010) 081101, [1007.1247].
- [65] F. Halzen and G. G. Raffelt, Reconstructing the supernova bounce time with neutrinos in IceCube, Phys. Rev. D 80 (Oct., 2009) 087301, [0908.2317].
- [66] ANTARES Collaboration, I. A. Sokalski, The ANTARES experiment: Past, present and future, in INFN Eloisatron Project 44th Workshop on QCD at Cosmic Energies: The Highest Energy Cosmic Rays and QCD Erice, Italy, August 29-September 5, 2004, 2005. hep-ex/0501003.

- [67] ANTARES, KM3NeT Collaboration, V. Kulikovskiy, ANTARES and KM3NeT programs for the supernova neutrino detection, IAU Symp. **324** (2017) 339–344.
- [68] Borexino Collaboration, G. Alimonti et al., Science and technology of BOREXINO: A Real time detector for low-energy solar neutrinos, Astropart. Phys. 16 (2002) 205–234, [hep-ex/0012030].
- [69] LVD Collaboration, M. Aglietta et al., Study of single muons with the large volume detector at Gran Sasso laboratory, Phys. Atom. Nucl. 66 (2003) 123–129, [hep-ex/0202006]. [Yad. Fiz.66,125(2003)].
- [70] XENON Collaboration, E. Aprile et al., First Dark Matter Search Results from the XENON1T Experiment, Phys. Rev. Lett. 119 (2017), no. 18 181301, [1705.06655].
- [71] R.V. Hogg and A.T. Craig, Introduction to Mathematical Statistics, 4th ed. (Macmillan, New York, 1978).
- [72] IceCube Collaboration, L. Köpke, Improved Detection of Supernovae with the IceCube Observatory, in 8th Symposium on Large TPCs for Low Energy Rare Event Detection (TPC2016) Paris, France, December 5-7, 2016, 2017. 1704.03823.
- [73] L. Köpke. Private Communication.
- [74] K. Abe et al., Letter of Intent: The Hyper-Kamiokande Experiment, 1109.3262.
- [75] "Wgs 84." http://earth-info.nga.mil/GandG/wgs84/index.html.