ORIGINAL ARTICLE

Splitting models for multivariate count data

Pierre Fernique^{1*} | Jean Peyhardi^{2*} | Jean-Baptiste Durand³

¹UMR AGAP, Cirad Inra, Univ. Montpellier, Montpellier, 34000, France

²IGF, Univ. Montpellier, CNRS, INSERM, Montpellier, France.

³Univ. Grenoble Alpes, CNRS, Inria, Grenoble INP^{*}, LJK, 38000 Grenoble, France ^{*} Institute of Engineering Univ. Grenoble Alpes

Correspondence

Jean Peyhardi, Université de Montpellier, 34000, France Email: jean.peyhardi@umontpellier.fr

Funding information

Considering discrete models, the univariate framework has been studied in depth compared to the multivariate one. This paper first proposes two criteria to define a *sensu stricto* multivariate discrete distribution. It then introduces the class of splitting distributions that encompasses all usual multivariate discrete distributions (multinomial, negative multinomial, multivariate hypergeometric, multivariate negative hypergeometric, etc ...) and contains several new. Many advantages derive from the compound aspect of splitting distributions. It simplifies the study of their characteristics, inferences, interpretations and extensions to regression models. Moreover, splitting models can be estimated only by combining existing methods, as illustrated on three datasets with reproducible studies.

KEYWORDS

singular distribution, convolution distribution, compound distribution, discrete multivariate regression

1 | INTRODUCTION

The analysis of multivariate count data is a crucial issue in numerous application settings, particularly in the fields of biology (Allen and Liu, 2012), ecology (Digby and Kempton, 2012) and econometrics (Winkelmann, 2013). Multivariate count data are defined as the number of items of different categories issued from sampling within a population, which individuals are grouped. Denoting by *J* this number of categories, multivariate count data analysis relies on modeling the joint distribution of the discrete random vector $\mathbf{Y} = (Y_1, \ldots, Y_J)$. In genomics for instance, the data obtained from sequencing technologies are often summarized by the counts of DNA or RNA fragments within a genomic interval (e.g.,

^{*} Equally contributing authors.

RNA seq data). The most usual models in this situation, are multinomial and Dirichlet multinomial regression to take account of some environmental covariate effects on these counts. In this way, Xia et al. (2013) and Chen and Li (2013) studied the microbiome composition (whose output are *J* bacterial taxa counts) and Zhang et al. (2017) studied the expression count of *J* exon sets.

However, the multinomial and Dirichlet multinomial distributions are not appropriate for multivariate count data because of their support: the discrete simplex $\Delta_n = \left\{ y \in \mathbb{N}^J : \sum_{j=1}^J y_j = n \right\}$. This kind of distributions are said to be singular and will be denoted by $S_{\Delta_n}(\theta)$. The parameter *n* being related to the support, is intentionally noted as an index of the distribution, distinguishing it from other parameters θ used to described the probability mass function (pmf). In this case, any component Y_j is deterministic when the J - 1 other components are known. Note that initially, singular versions of some multivariate distributions have been defined by Patil (1968) and Janardan and Patil (1972). But these distinctions were unheeded until now, leading to misuse of these distributions (Zhang et al., 2017). Therefore, a distribution will be considered as a *J*-multivariate distribution if

1. the dimension of its support is equal to the number of variables (i.e., dim {Supp(Y)} = J).

If no confusion could arise, *J* will be omitted in the former notations. Another problem that occurs when defining multivariate distributions is the independence relationships between components Y_1, \ldots, Y_J . For instance, the multiple Poisson distribution described by Patil and Bildikar (1967), involves *J* mutually independent variables. Therefore, a multivariate distribution will be considered as a *sensu stricto* multivariate distribution if:

2. its probabilistic graphical model is connected (i.e., there is a path between every pair of variables).

Additionally, such a distribution is considered as an extension of a given univariate distribution if:

- 3. all the univariate marginal distributions belong to the same family (extension),
- 4. all the multivariate marginal distributions belong to the same family (natural extension).

Even if a singular distribution is not a *sensu stricto J*-multivariate distribution, it is very powerful as soon as the parameter *n* is considered as a random variable. It then becomes a map between spaces of univariate and multivariate distributions. Assuming that *n* follows an univariate distribution $\mathcal{L}(\psi)$ (e.g., binomial, negative binomial, Poisson etc ...), the resulting compound distribution, denoted by $S_{\Delta_N}(\theta) \bigwedge_N \mathcal{L}(\psi)$, is called splitting distribution. Under mild hypothesis, splitting distributions can be considered as *sensu stricto* multivariate distributions. They include all usual multivariate discrete distributions and several news. Many advantages derive from the compound aspect of splitting distributions. The interpretation is simply decomposed into two parts: the sum distribution (intensity of the distribution) and the singular distribution (repartition into the *J* components). The log-likelihood can also be decomposed according to these two parts and thus easily computed. All usual characteristics (support, pmf, expectation, covariance and probability generative function (pgf)) are also easily obtained using this decomposition. Finally, the generalization to regression models is naturally made by compounding a singular regression by an univariate regression.

This article is organized as follows. In Section 2 notations used all along the paper are introduced. The definition of singular distributions is used as a building block to introduce splitting distributions. Positive and symmetric singular distributions are introduced, easing respectively the study of criteria 1-2 and 3-4 for resulting splitting distributions. In Section 3 the subclass of symmetric convolution distributions is introduced (e.g., the generalized Dirichlet multinomial is a singular distribution but is not symmetric). Additive and proportional convolution distributions are then introduced

	Positive	Symmetric
Multinomial	×	×
Dirichlet multinomial	×	×
Multivariate hypergeometric		×
Generalized Dirichlet multinomial	×	

TABLE 1 Properties of four singular distributions.

to simplify respectively the calculation of marginal distributions and the inference procedure. Sections 4 and 5 focus on splitting distributions obtained with the multinomial and the Dirichlet multinomial distributions since they are both positive and additive (e.g., the multivariate hypergeometric is additive convolution distribution but not positive). This leads us to precisely describe fifteen multivariate extensions (among which five are natural extensions) of usual univariate distributions giving their usual characteristics. In Section 6, the splitting distributions are extended to regression models. In Section 7 a comparison of these regression models on two benchmark datasets and an application on a mango tree dataset are proposed.

2 | SPLITTING DISTRIBUTIONS

Notations All along the paper focus will be made only on non-negative discrete distributions (and regression models). For notational convenience, the term discrete will therefore be omitted. Let $|\mathbf{Y}| = \sum_{j=1}^{J} Y_j$ denote the sum of the random vector \mathbf{Y} and assume that $|\mathbf{Y}| \sim \mathcal{L}(\psi)$. Let $\mathbf{y} = (y_1, \dots, y_J) \in \mathbb{N}^J$ denote an outcome of the random vector \mathbf{Y} . Let $P_B(A)$ denotes the conditional probability of A given B. Let $\mathbf{E}_{|\mathbf{Y}|}(\mathbf{Y})$ and $\operatorname{Cov}_{|\mathbf{Y}|}(\mathbf{Y})$ denote respectively the conditional expectation and covariance of the random vector \mathbf{Y} given the sum $|\mathbf{Y}|$. Let $\mathbf{A}_n^J = \{\mathbf{y} \in \mathbb{N}^J : |\mathbf{y}| \le n\}$ denote the discrete corner of the hypercube. If no confusion could arise, J will be omitted in the former notations. Let $\binom{n}{\mathbf{y}} = n!/(n - |\mathbf{y}|)! \prod_{j=1}^{J} y_j!$ denote the multinomial coefficient defined for $\mathbf{y} \in \mathbf{A}_n$. This notation replaces the usual notation $\binom{n}{\mathbf{y}} = n! \prod_{j=1}^{J} Y_j!$ which is defined only for $\mathbf{y} \in \Delta_n$. Let $(a)_n = \Gamma(a + n)/\Gamma(a)$ denote the Pochhammer symbol and $B(\alpha) = \prod_{j=1}^{J} \Gamma(\alpha_j)/\Gamma(|\alpha|)$ the multivariate beta function. Let

$${}_{2}^{J}F_{2}\{(a,a');b;(c,c');s\} = \sum_{y \in \mathbb{N}^{J}} \frac{(a)_{|y|}(a')_{|y|} \prod_{j=1}^{J} (b_{j})_{y_{j}}}{(c)_{|y|}(c')_{|y|}} \prod_{j=1}^{J} \frac{s_{j}^{y_{j}}}{y_{j}!}$$

denote a multivariate hypergeometric function. Remark that a' = c' lead to ${}_{1}^{J}F_{1}(a; b; c; s)$ the Lauricella's type D function (Lauricella, 1893). Moreover, if J = 1 then it turns out to be the usual Gauss hypergeometric function ${}_{2}F_{1}(a; b; c; s)$ or the confluent hypergeometric ${}_{1}F_{1}(b; c; s)$.

Definitions The random vector \mathbf{Y} is said to follow a splitting distribution¹ if there exists a singular distribution $S_{\Delta_n}(\theta)$ and an univariate distribution $\mathcal{L}(\psi)$ such that \mathbf{Y} follows the compound distribution $S_{\Delta_N}(\theta) \stackrel{\wedge}{}_N \mathcal{L}(\psi)$. The pmf is then given by $P(\mathbf{Y} = \mathbf{y}) = P(|\mathbf{Y}| = |\mathbf{y}|)P_{|\mathbf{Y}| = |\mathbf{y}|}(\mathbf{Y} = \mathbf{y})$ assuming that $|\mathbf{Y}|$ follows $\mathcal{L}(\psi)$ and \mathbf{Y} given $|\mathbf{Y}| = n$ follows $S_{\Delta_n}(\theta)$. Moreover, a singular distribution is said to be:

¹It is named splitting distribution since an outcome $y \in \mathbb{N}$ of the univariate distribution $\mathcal{L}(\psi)$ is split into the J components.

- positive, if its support is the whole simplex,
- symmetric, if it is invariant under any permutation of its components.

If the singular distribution is symmetric, then it is possible to define a non-singular extension² having as support a subset of \blacktriangle_n (if the singular distribution is positive, then the support of the non-singular version is exactly \blacktriangle_n). Such a distribution for the random vector Y, denoted by $S_{\blacktriangle_n}(\theta, \gamma)$, is such that $(Y, n - |Y|) \sim S_{\Delta_n^{J+1}}(\theta, \gamma)$. Remark that all univariate distributions bounded by n (denoted by $\mathcal{L}_n(\theta)$) are non-singular distributions. The variable Y is said to follow a damage distribution³ if there exists a bounded distribution $\mathcal{L}_n(\theta)$ and a distribution $\mathcal{L}(\psi)$ such that Y follows the compound distribution $\mathcal{L}_N(\theta) \bigwedge_n \mathcal{L}(\psi)$.

Examples The multinomial, the Dirichlet multinomial (also known as the multivariate negative hypergeometric), the multivariate hypergeometric and the generalized Dirichlet multinomial distributions are four examples of singular distributions (see Table 1). Contrarily to others, the multivariate hypergeometric distribution with parameters $n \in \mathbb{N}$ and $\mathbf{k} \in \mathbb{N}^J$, is not positive since its support is the intersection of the simplex Δ_n and the hyper-rectangle $\mathbf{I}_k = \{ y \in \mathbb{N}^J : y_1 \le k_1, \ldots, y_J \le k_J \}$. Contrarily to others, the generalized Dirichlet multinomial distribution is not symmetric.

2.1 | Splitting distributions as sensu stricto multivariate extensions

Support Firstly, let us remark that a singular distribution could be viewed as particular splitting distribution if the sum follows a Dirac distribution, i.e. $S_{\Delta_n}(\theta) = S_{\Delta_N}(\theta) \bigwedge_N \mathbb{1}_n$. Assume that the dimension of a set $A \subseteq \mathbb{N}^J$ is defined as the dimension of the smaller \mathbb{R} -vectorial space including A. The dimension of the support of a positive splitting distribution is depending on the support of the sum distribution as follows:

$$\dim \left[\operatorname{Supp} \left\{ \mathcal{S}_{\Delta_N} \left(\boldsymbol{\theta} \right) \underset{N}{\wedge} \mathcal{L}(\boldsymbol{\psi}) \right\} \right] = \begin{cases} 0 & \text{if } \mathcal{L}(\boldsymbol{\psi}) = \mathbb{1}_0, \\ J - 1 & \text{if } \mathcal{L}(\boldsymbol{\psi}) = \mathbb{1}_n \text{ with } n \in \mathbb{N}^*, \\ J & \text{otherwise.} \end{cases}$$

Therefore all positive splitting distributions are considered as multivariate distribution (the criterion 1 holds) when the sum is not a Dirac distribution (only non-Dirac distributions will therefore be considered all along the paper). For non-positive splitting distributions, the dimension also depends on the support of the singular distribution. In order to study the support of splitting distributions in a general way, the singular distribution is thus assumed to be positive (e.g., the case of the multivariate hypergeometric splitting distributions is omitted). The support of \mathbf{Y} can be expressed in terms of the sum support. If $\sup (|\mathbf{Y}|) = \{a, \dots, b\}$ (with $a \in \mathbb{N}, b \in \mathbb{N} \cup \{\infty\}$ and a < b) then $\sup (\mathbf{Y}) = \blacktriangle_b \setminus \bigstar_{a-1}$. But, for any $j = 1, \dots, J$, the marginal support is $\sup (Y_j) = \bigstar_b$. It can thus be interesting to consider a shifted sum $|\mathbf{Y}| = Z + \delta$, with $Z \sim \mathcal{L}(\psi)$, $\sup p(Z) \subseteq \{b + 1, \dots, \infty\}$ and $\delta \in \{-b, \dots, \infty\}$. As illustrated on Figure 1, such distributions can be useful for splitting distributions since they enable their supports to be modified. In particular, for sum distributions with a = 0 (e.g., binomial, negative binomial and Poisson distributions), $\delta = 1$ enable to remove the null vector from the joint support while it is kept in marginal supports. Conversely, for sum distributions with a = 1 (e.g., geometric and logarithmic series distributions), $\delta = -1$ enable to add the null vector to the joint support. If multivariate zeros are from one structural source, it is possible to use splitting models with shifted sums to extend hurdle models described by Mullahy (1986).

²The symmetry ensures that the choice of the last category to complete the vector, has no impact on the distribution.

³It is named damage distribution since an outcome $y \in \mathbb{N}$ of the distribution $\mathcal{L}(\psi)$ is damaged into a smaller value.

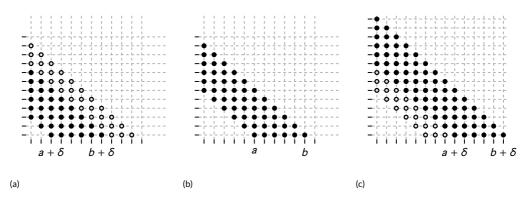


FIGURE 1 Illustration of the effect of shifting the sum distribution on the support of positive splitting distributions. The support of the sum distribution is $\{a, \dots, b\}$. Vectors of integers that are part of the shifted support are represented by dark circles. Vectors of integers that were part of the non-shifted support but are not part of the shifted support are represented by white circles. (a) The splitting distribution support with a negative shift (i.e., $\delta < 0$). (b) The splitting distribution support with a positive shift (i.e., $\delta > 0$).

Graphical model A probabilistic graphical model (or graphical model, in short) is defined by a distribution and a graph such that all independence assertions that are derived from the graph using the global Markov property hold in the distribution Koller and Friedman (2009). A graphical model is said to be minimal, if any edge removal in the graph induces an independence assertion that is not held in the distribution. A graphical model is said to be connected if there exists a path containing all its vertices (i.e., there is no pair of independent variables). This is a necessary condition (criterion 2) to obtain a *sensu stricto* multivariate distribution. Peyhardi and Fernique (2017) characterized the graphical model of multinomial and Dirichlet multinomial splitting distributions according to the sum distribution. But, when the graphical model is unknown, it is sufficient to show that covariances are strictly positive to obtain a graph with at least one path between every pair of random variables. Moments can be derived using the law of total expectation $E(\mathbf{Y}) = E\{E_{|\mathbf{Y}|}(\mathbf{Y})\}$ and covariance $Cov(\mathbf{Y}) = E\{Cov_{|\mathbf{Y}|}(\mathbf{Y})\} + Cov\{E_{|\mathbf{Y}|}(\mathbf{Y})\}$. This method could be used for multivariate hypergeometric and generalized Dirichlet multinomial splitting distributions since their graphical models have not yet been characterized. Similarly, the pgf of splitting distributions can be obtain from the pgf of the singular distribution since $G_{\mathbf{Y}}(s) = E\{\bar{G}_{\mathbf{Y}}(s)\}$ where $s = (s_1, \dots, s_J)$ and $\bar{G}_{\mathbf{Y}}$ denotes the pgf of \mathbf{Y} given the sum $|\mathbf{Y}|$.

Marginal distributions Splitting distributions that are *sensu stricto* multivariate distributions (i.e., with criteria 1 and 2) are not necessarily multivariate extensions. To be considered as a multivariate extension of a specific family, marginal distributions of Y_j must belong to this family. The symmetry of the singular distribution is a sufficient condition to obtain a multivariate extension. In fact, marginals of symmetric splitting distributions follow the same damage distribution but with different parameters (see Appendix A for details).

Distribution	Notation	Parameter Inference
Binomial	$\mathcal{B}_{n}(p)$	See Blumenthal and Dahiya (1981)
Negative binomial	$\mathcal{NB}(r,p)$	See Dai et al. (2012)
Poisson	$\mathcal{P}\left(\lambda ight)$	See Johnson et al. (1993)
Logarithmic series	$\mathcal{L}(p)$	See Johnson et al. (1993)
Beta binomial	$\beta \mathcal{B}_n(a,b)$	See Tripathi et al. (1994); Lesnoff et al. (2012) for n known
Beta negative binomial	$\beta N \mathcal{B}(r, a, b)$	See Irwin (1968)
Beta Poisson	$\beta_{\lambda}\mathcal{P}(a,b)$	See Gurland (1958); Vu et al. (2016)

 TABLE 2
 References of parameter inference procedures for seven usual univariate discrete distributions.

2.2 | Inference

If the parameters θ and ψ are unrelated, the log-likelihood of the splitting distribution, denoted by $\mathcal{L}(\theta, \psi; y)$, can be decomposed into log-likelihoods for the singular distribution and the sum distribution:

$$\mathcal{L}(\boldsymbol{\theta}, \boldsymbol{\psi}; \boldsymbol{y}) = \log \left\{ P_{|\boldsymbol{Y}| = |\boldsymbol{y}|} (\boldsymbol{Y} = \boldsymbol{y}) \right\} + \log \left\{ P(|\boldsymbol{Y}| = |\boldsymbol{y}|) \right\},$$
$$\mathcal{L}(\boldsymbol{\theta}, \boldsymbol{\psi}; \boldsymbol{y}) = \mathcal{L}(\boldsymbol{\theta}; \boldsymbol{y}) + \mathcal{L}(\boldsymbol{\psi}; |\boldsymbol{y}|). \tag{1}$$

Therefore, the maximum likelihood estimator (maximum likelihood estimator (MLE)) of a splitting distribution with unrelated parameters can be obtained separately using respectively the MLE of the singular distribution and the MLE of the sum distribution. Hence, with *C* estimators of singular distributions and *L* estimators of univariate distributions, one is able to estimate *C* × *L* multivariate distributions, with time complexity in O(C + L). Let us remark that decomposition (1) stays true for decomposable scores such as AIC and BIC. Hence model selection using decomposable scores is also reduced to two separate model selection problems and has the same linear time and space complexity. To limit the scope of this paper, focus will be given only to parametrization and inference of singular distributions. Sum distributions considered in this paper are usual power series distributions and some beta compound distributions (see Appendix C for definitions and Table 2 for some inference references).

3 | CONVOLUTION SPLITTING DISTRIBUTIONS

In order to study thoroughly the graphical models and the marginals of splitting distributions, additional assumptions are necessary concerning the parametric form of the singular distribution. Convolution splitting distributions have been introduced by Shanbhag (1977) for J = 2 and extended by Rao and Srivastava (1979) for $J \ge 2$, but were only used as a tool for characterizing univariate discrete distributions $\mathcal{L}(\psi)$. We here consider convolution splitting distributions as a general family of multivariate discrete distributions.

Definition The random vector Y given |Y| = n is said to follow a (singular) convolution distribution if there exists a non-negative parametric sequence $a := \{a_{\theta}(y)\}_{y \in \mathbb{N}}$ such that for all $y \in \Delta_n$ we have

$$P_{|\mathbf{Y}|=n}\left(\mathbf{Y}=\mathbf{y}\right) = \frac{1}{c_{\theta}(n)} \prod_{j=1}^{J} a_{\theta_j}(y_j).$$

where c_{θ} denotes the normalizing constant (i.e., the convolution of $a_{\theta_1}, \ldots, a_{\theta_J}$ over the simplex Δ_n). This convolution distribution, characterized by the parametric sequence $a = \{a_{\theta}(y)\}_{y \in \mathbb{N}}$, is denoted by $C_{\Delta_n}(a; \theta)$ where $\theta = (\theta_1, \ldots, \theta_J) \in \Theta^J$. If the distribution of $|\mathbf{Y}|$ belongs to a family of univariate parametric distribution $\mathcal{L}(\psi)$ then, we note this compound distribution as follows $\mathbf{Y} \sim C_{\Delta_N}(a; \theta) \bigwedge_N \mathcal{L}(\psi)$. Remark that a convolution distribution is positive if and only if $a_{\theta}(y) > 0$ for all $\theta \in \Theta$ and all $y \in \mathbb{N}$. Moreover, a convolution distribution is said to be:

- additive, if $c_{(\theta,\theta')}(n) = a_{\theta+\theta'}(n)$ for all $(\theta, \theta') \in \Theta^2$ and all $n \in \mathbb{N}$,
- proportional, if $C_{\Delta_N}(a; \theta) = C_{\Delta_N}(a; \lambda \cdot \theta)$ for all $\theta \in \Theta^J$ and all $\lambda \in \Theta$.

Thanks to the symmetry, the non-singular extension denoted by $C_{\Delta \eta}(a; \theta, \gamma)$ is well defined. Its pmf is given by

$$P(\mathbf{Y} = \mathbf{y}) = \frac{1}{c_{\theta,\gamma}(n)} a_{\gamma}(n - |\mathbf{y}|) \prod_{j=1}^{J} a_{\theta_j}(y_j),$$

for all $y \in A_n$. If the non-singular convolution distribution is univariate then it is denoted by $C_n(a; \theta, \gamma)$. The random variable Y is said to follow a convolution damage distribution if there exists a latent variable N such that Y given N = n follows $C_n(a; \theta, \gamma)$ for all $n \in \mathbb{N}$. Moreover if $N \sim \mathcal{L}(\psi)$, we denote this compound distribution as follows: $Y \sim C_N(a; \theta, \gamma) \land \mathcal{L}(\psi)$.

Examples Remark that these convolutions distributions are symmetric by construction. The generalized Dirichlet multinomial distribution thus not belong to this family. The three other singular distributions are additive convolution distributions; details for the multinomial and Dirichlet multinomial distributions are given in the next two sections. Additivity is necessary to easily determine the marginal distributions of corresponding splitting distributions. Among those four distributions, only the multinomial distribution is a proportional convolution distribution (details are given in the next section); see Table 3 for summary of these properties. For the univariate case, the binomial, beta binomial (negative hypergeometric) and hypergeometric distributions are three non-singular convolutions distributions.

3.1 | Properties of convolution splitting distributions

Graphical model Until recently, only marginal independence have been studied through the well-known Rao-Rubin condition (Radhakrishna Rao and Rubin, 1964). Peyhardi and Fernique (2017) generalized this condition for conditional independence and deduced the graphical models for positive convolution distributions under mild hypotheses. In this case, it has been shown that there exists only one univariate distribution $\mathcal{L}(\psi) = (p_k^*)_{k \in \mathbb{N}}$ such that the minimal graphical model for Y is empty. This distribution belongs to the family of power series distributions since there exists some $\alpha > 0$ such that $p_k^* = p_0^* \alpha^k c_{\theta}(k)/c_{\theta}(0)$, for all $k \in \mathbb{N}$. In this case and only this case, the resulting convolution splitting distribution is not a *senso stricto* multivariate distribution. For all other univariate distributions $\mathcal{L}(\psi) \neq (p_k^*)_{k \in \mathbb{N}}$, the graphical model is complete (the criterion 2 holds) and thus the resulting convolution splitting distribution is a *sensu*

stricto multivariate distribution. This characterization of the graphical model (Peyhardi and Fernique, 2017, Theorem 4) holds for multinomial and Dirichlet multinomial splitting distributions. But if the convolution is not positive (e.g., the multivariate hypergeometric distribution), this characterization does not hold anymore and stays an open issue.

Derived distributions Several stability properties hold for additive convolution splitting distributions including results of Patil (1968); Janardan and Patil (1972); Xekalaki (1986) as particular cases.

Theorem 1 Let **Y** follow an additive convolution splitting distribution $\mathbf{Y} \sim C_{\Delta_N}(a; \theta) \wedge \mathcal{L}(\psi)$ then:

- **1.** The marginal sum $|Y_I|$ follows the damage distribution $C_N(a; |\theta_I|, |\theta_{-I}|) \underset{N}{\wedge} \mathcal{L}(\psi)$.
- **2.** The subvector Y_I given $|Y_I| = n$ follows the singular convolution distribution $C_{\Delta_n}(a; \theta_I)$.
- 3. The subvector Y_I follows the convolution splitting damage distribution

$$C_{\Delta_{N}}(\boldsymbol{a};\boldsymbol{\theta}_{I}) \underset{N}{\wedge} \left\{ C_{N'}(\boldsymbol{a};|\boldsymbol{\theta}_{I}|,|\boldsymbol{\theta}_{-I}|) \underset{N'}{\wedge} \mathcal{L}(\boldsymbol{\psi}) \right\}.$$

4. The subvector Y_I given $Y_{-I} = y_{-I}$ follows the convolution splitting truncated and shifted distribution

$$C_{\Delta_N}(\boldsymbol{a};\boldsymbol{\theta}_{\boldsymbol{I}}) \underset{N}{\wedge} \left[T S_{|\boldsymbol{y}_{-\boldsymbol{I}}|} \left\{ \mathcal{L}(\boldsymbol{\psi}) \right\} \right].$$

5. The subvector Y_I given $Y_J = y_J$ follows the convolution splitting truncated and shifted damage distribution

$$C_{\Delta_{N}}(\boldsymbol{a};\boldsymbol{\theta}_{\mathcal{I}}) \underset{N}{\wedge} \left[\mathcal{T} S_{|\boldsymbol{y}_{\mathcal{J}}|} \left\{ C_{N'}(\boldsymbol{a};|\boldsymbol{\theta}_{\mathcal{I}\cup\mathcal{J}}|,|\boldsymbol{\theta}_{-\mathcal{I}\cup\mathcal{J}}|) \underset{N'}{\wedge} \mathcal{L}(\boldsymbol{\psi}) \right\} \right]$$

where $I \subset \{1, ..., J\}, -I = \{1, ..., J\} \setminus I, \mathcal{J} \subset -I \text{ and } TS_{\delta} \{\mathcal{L}(\psi)\}$ denotes the truncated and shifted distribution $\mathcal{L}(\psi)$ with parameter $\delta \in \mathbb{N}$ (i.e., $X \sim TS_{\delta} \{\mathcal{L}(\psi)\}$ means that $P(X = x) = P_{Z \geq \delta}(Z = \delta + x)$ with $Z \sim \mathcal{L}(\psi)$).

Corollary 2 An additive convolution splitting distribution $C_{\Delta_N}(a; \theta) \underset{N}{\wedge} \mathcal{L}(\psi)$ is a natural multivariate extension of $\mathcal{L}(\psi)$ if the latter is stable under the damage process $C_N(a; |\theta_I|, |\theta_{-I}|) \underset{N}{\wedge} (\cdot)$ for any subset $I \subset \{1, ..., J\}$. Univariate marginals are thus following the distribution $\mathcal{L}(\psi_i)$ for some $\psi_i \in \Psi$.

Corollary 3 The non-singular version of an additive convolution distribution is a specific convolution splitting distribution:

$$C_{\Delta_{N}}(a;\theta) \bigwedge_{N} C_{n}(a;|\theta|,\gamma) = C_{\blacktriangle_{n}}(a;\theta,\gamma).$$

The proof of the three previous result are given in Appendix A. As a consequence from Corollary 3, the univariate distribution $\mathcal{L}(\psi) = C_n(a; |\theta|, \gamma)$ is considered as the canonical case for a given convolution distribution. The parameters of the convolution distribution and the univariate bounded distribution are independent given the sum $|\theta|$. This property can be benefited from into parameter inference procedures. Such dependence disappears when the convolution distribution is proportional, implying that inference procedure of the non-singular distribution is separable into two independent parts. Note that univariate marginals follow the convolution damage distribution: $Y_j \sim C_N(a; \theta_j, |\theta_{-j}|) \bigwedge_N \mathcal{L}(\psi)$. It is thus easy to highlight multivariate extensions studying these marginal distributions.

	Positive	Additive	Proportional
Multinomial	×	×	×
Dirichlet multinomial	×	×	
Multivariate hypergeometric		×	

TABLE 3 Properties differentiating three convolutions distributions.

4 | MULTINOMIAL SPLITTING DISTRIBUTIONS

In this section the multinomial distribution is introduced as a positive, additive and proportional convolution distribution. Then, the general case of multinomial splitting distributions (i.e., for any sum distribution $\mathcal{L}(\psi)$) is addressed. For six specific sum distributions, the usual characteristics of multinomial splitting distributions are described in Tables 4 and 5. Finally, the canonical case of binomial sum distribution is detailed, with particular emphasize on parameter inference.

Multinomial distribution Let $a_{\theta}(y) = \frac{\theta^y}{y!}$ be the parametric sequence that characterizes the multinomial distribution as a convolution distribution. It is positive since $\theta^y/y! > 0$ for all $\theta \in \Theta = (0, \infty)$ and all $y \in \mathbb{N}$. It is additive, as a consequence from the binomial theorem: $(\theta + \gamma)^n = \sum_{y=0}^n {n \choose y} \theta^y \gamma^{n-y}$. It implies, by induction on *n*, that the normalizing constant is $c_{\theta}(n) = |\theta|^n/n!$. The pmf of the singular multinomial distribution is thus given by

$$P_{|\mathbf{Y}|=n}\left(\mathbf{Y}=\mathbf{y}\right) = \binom{n}{\mathbf{y}} \prod_{j=1}^{J} \left(\frac{\theta_{j}}{|\boldsymbol{\theta}|}\right)^{y_{j}} \cdot \mathbb{1}_{\Delta_{n}}(\mathbf{y}),$$
(2)

and is denoted by $\mathcal{M}_{\Delta_n}(\theta)$ with $\theta \in (0, \infty)^J$. This convolution is proportional, implying that the equivalence class of distributions $\{\mathcal{M}_{\Delta_n}(\lambda \cdot \theta), \lambda \in (0, \infty)\}$ can be summarized by the representative element $\mathcal{M}_{\Delta_n}(\pi)$ where $\pi = \frac{1}{|\theta|} \cdot \theta$. The parameters vector π lies in the continuous simplex $c\Delta = \{\pi \in (0, 1)^J : |\pi| = 1\}$ and the pmf reduces to its usual form. The pmf of the non-singular multinomial distribution, denoted by $\mathcal{M}_{\Delta_n}(\theta, \gamma)$, is given by

$$P(\mathbf{Y} = \mathbf{y}) = \binom{n}{\mathbf{y}} \left(\frac{\gamma}{|\boldsymbol{\theta}| + \gamma}\right)^{n-|\mathbf{y}|} \prod_{j=1}^{J} \left(\frac{\theta_j}{|\boldsymbol{\theta}| + \gamma}\right)^{y_j} \cdot \mathbb{1}_{\mathbf{A}_n}(\mathbf{y}).$$

In the same way there exists a representative element $\mathcal{M}_{\blacktriangle_n}(\pi^*, \gamma^*)$ with $(\pi^*, \gamma^*) \in (0, 1)^{J+1}$ such that $|\pi^*| + \gamma^* = 1$. Knowing this constraint, the last parameter $\gamma^* = 1 - |\pi^*|$ could be let aside to ease the notation and obtain $\mathcal{M}_{\blacktriangle_n}(\pi^*)$ where the parameters vector π^* lies in the continuous corner of the open hypercube $c \blacktriangle = \{\pi^* \in (0, 1)^J : |\pi^*| < 1\}$. As a particular case of the non-singular multinomial distribution (when J = 1), the binomial distribution is finally denoted by $\mathcal{B}_n(p)$ with $p \in (0, 1)$ (which is also the representative element of its class). Even if this new definition of multinomial distributions based on equivalence classes seems quite artificial, it is necessary to obtained all the properties that hold for convolution splitting distributions. For instance Corollary 3 becomes

$$\mathcal{M}_{\Delta_N}(\pi) \bigwedge_N \mathcal{B}_n(\rho) = \mathcal{M}_{\blacktriangle_n}(\rho \cdot \pi), \tag{3}$$

with representative element notations (see Appendix A for the proof). A second point that is important to highlight is the difference between singular and non-singular multinomial distributions. Contrarily to the widely held view that the

9

multinomial distribution is the extension of the binomial distribution (Johnson et al., 1997), only the non-singular one should be considered as the natural extension. In fact, criterion 4 does not hold for the singular multinomial distribution (multivariate marginals follow non-singular multinomial distributions). Moreover, when confronted to multivariate counts, the usual inference of multinomial distributions (Johnson et al., 1997; Zhang et al., 2017) is the inference of singular multinomial distributions such that $\forall n \in \mathbb{N}$ the random vector \mathbf{Y} given $|\mathbf{Y}| = n$ follows $\mathcal{M}_{\Delta_n}(\pi)$. Such a point of view therefore limits the possibility of comparing these distributions to other classical discrete multivariate distributions such as the negative multinomial distribution (Johnson et al., 1997) or the multivariate Poisson distributions (Karlis and Meligkotsidou, 2005) used for modeling the joint distribution of \mathbf{Y} . The singular multinomial distribution must not be considered as a *J*-multivariate distribution since criterion 1 does not hold.

Properties of multinomial splitting distributions Let Y follow a multinomial splitting distribution $\mathcal{M}_{\Delta_N}(\pi) \underset{N}{\wedge} \mathcal{L}(\psi)$. The criteria 1 and 3 hold, as a consequence from the positivity and the symmetry. The pmf is given by

$$P(\boldsymbol{Y} = \boldsymbol{y}) = P(|\boldsymbol{Y}| = |\boldsymbol{y}|) {|\boldsymbol{y}| \choose \boldsymbol{y}} \prod_{j=1}^{J} \pi_{j}^{\boldsymbol{y}_{j}}.$$
(4)

The expectation and covariance are given by

$$\mathsf{E}(\mathbf{Y}) = \mu_1 \cdot \boldsymbol{\pi},\tag{5}$$

$$\operatorname{Cov}(\boldsymbol{Y}) = \mu_1 \cdot \operatorname{diag}(\boldsymbol{\pi}) + (\mu_2 - \mu_1^2) \cdot \boldsymbol{\pi} \boldsymbol{\pi}^t, \tag{6}$$

where π^t denotes the transposition of the vector π and μ_k denotes the factorial moments of the sum distribution for k = 1, 2. Moreover, using the pgf formula of the singular multinomial distribution (Johnson et al., 1997) we obtain the pgf of multinomial splitting distributions as

$$G_{\mathbf{Y}}(s) = \mathsf{E}\left\{ (\pi^{t} s)^{|\mathbf{Y}|} \right\} = G_{|\mathbf{Y}|} \left(\pi^{t} s \right), \tag{7}$$

where $G_{|Y|}$ denote the pgf of the sum distribution. The graphical model is characterized by the following property.

Property 1 (Peyhardi and Fernique, 2017) The minimal graphical model for a multinomial splitting distribution is empty if the sum follows a Poisson distribution and is complete otherwise.

Therefore, all multinomial splitting distribution are *sensu stricto* multivariate distributions (the criteria 2 holds) except when the sum follows a Poisson distribution. As a consequence from additivity, Theorem 1 holds and yields the marginals distributions in Corollary.

Corollary 4 Let Y follow a multinomial splitting distribution, $Y \sim \mathcal{M}_{\Delta_N}(\pi) \bigwedge_N \mathcal{L}(\psi)$. Then, the marginals follow the binomial damage distribution $Y_j \sim \mathcal{B}_N(\pi_j) \bigwedge_N \mathcal{L}(\psi)$. Moreover, for $y \in \mathbb{N}$

$$P(Y_j = y) = \frac{\pi_j^y}{y!} G_{|\mathbf{Y}|}^{(y)} (1 - \pi_j),$$
(8)

where $G_{|Y|}^{(y)}$ denotes the y-th derivative of the pgf of the sum distribution $\mathcal{L}(\psi)$.

Using equation (8), it is easy to study the action of the binomial distribution among the set of univariate distribution. Assume that $\mathcal{L}(\psi)$ is a power series distribution denoted by $PSD\{g(\alpha)\}$. It can be seen by identifiability that the resulting distribution of Y is exactly the multivariate sum-symmetric power series distribution (MSSPSD) introduced by Patil (1968) with $\mathcal{M}_{\Delta_N}(\pi) \underset{N}{\wedge} PSD\{g(\alpha)\} = MSSPSD\{\alpha \cdot \pi\}$. The non-singular multinomial distribution, the negative multinomial distribution and the multivariate logarithmic series distribution are thereby encompassed in multinomial splitting distributions (see Table 4).

Assume now that $\mathcal{L}(\psi)$ is a standard beta compound distribution. We obtain three new multivariate distributions which are multivariate extensions of the non-standard beta binomial, non-standard beta negative binomial and beta Poisson distributions (see Table 5 for details about these three multivariate distributions and Appendix C for definitions of the non-standard beta binomial and the non-standard beta negative binomial distributions). All the characteristics of these six multinomial splitting distributions (pmf, expectation, covariance, pgf and marginal distributions) have been calculated using equations (4), (5), (6), (7), (8) according to the sum distribution $\mathcal{L}(\psi)$. The singular multinomial distribution belongs to the exponential family. For any $j \in \{1, ..., J\}$ the MLEs $\hat{\pi}_j$ are given by the following closed-form expression:

$$\widehat{\pi}_{j} = \frac{\sum_{\boldsymbol{y} \in \mathcal{N}} y_{j}}{\sum_{\boldsymbol{y} \in \mathcal{N}} |\boldsymbol{y}|}.$$
(9)

Canonical case of binomial sum distribution. The case $\mathcal{L}(\psi) = \mathcal{B}_n(p)$ is considered as the canonical case since the binomial distribution is the univariate version of the non-singular multinomial distribution. Usual characteristics of the multinomial splitting binomial distribution are obtained using equations (4), (5), (6), (7), (8) with $\mathcal{L}(\psi) = \mathcal{B}_n(p)$. It should be remarked that the constraint between parameters of the singular distribution and the sum distribution described in Corollary 3 disappears in this case, as for equation (3). More generally the constraint disappears when the convolution is proportional. Relation (3) and equation (1) allow parameters of non-singular multinomial distributions to be inferred using a parameter inference procedure for singular multinomial and binomial distributions. In particular, this enables us to propose joint or conditional maximum likelihood estimation of parameters *n* and π of the non-singular multinomial distribution directly by combining MLE inference for the binomial distribution (Blumenthal and Dahiya, 1981) with the closed-form expression given in equation (9). Moreover, equation (1) allows us to generalize studies related to parameter inference in binomial distributions (Deriggi, 1983) to parameter inference in the non-singular multinomial distributions. If the sum dataset is

- overdispersed, the likelihood is an increasing function of *n* and there is no finite MLE of *n*,
- underdispersed, the likelihood is either a decreasing function of *n*, or has an unique maximum and there is a finite MLE of *n*.

Note that some previous works considered the joint estimation of parameters n and π for non-singular multinomial distributions (Sanathanan, 1972; Royle et al., 2007) but only MLEs for specific constraints were derived.

Distribution		$oldsymbol{Y} \sim \mathcal{M}_{\Delta_{oldsymbol{N}}}(\pi) \stackrel{\wedge}{\stackrel{\wedge}{N}} \mathcal{L}(oldsymbol{\psi})$	ψ)
$\mathcal{L}(\psi)$	${\mathcal B}_n(p)$	$\mathcal{NB}(r,p)$	$\mathcal{T}(p)$
Re-parametrization	$\mathcal{M}_{igstar}(p\cdot \pi)$	$N\mathcal{M}(r, p\cdot \pi)$	$\mathcal{MT}(p\cdot \pi)$
$Supp(m{Y})$	→ <i>u</i>	N٦	$\mathbb{N}^{J} \setminus (0, \dots, 0)$
P(Y = y)	$\binom{n}{y}(1-p)^{n- y }\prod_{j=1}^{J}(p\pi_j)^{y_j}$	$\binom{n}{y} (1-\rho)^{n- y } \prod_{j=1}^{J} (\rho \pi_j)^{y_j} \binom{ y +r-1}{y} (1-\rho)^r \prod_{j=1}^{J} (\rho \pi_j)^{y_j}$	${ \boldsymbol{y} \over \boldsymbol{y}} rac{-1}{ \boldsymbol{y} \ln(1-p)} \prod_{j=1}^J \pi_j^{y_j}$
$E(\boldsymbol{Y})$	np · π	$r \frac{p}{1-p} \cdot \boldsymbol{\pi}$	$rac{-p}{(1-p)\ln(1-p)}$. $oldsymbol{\pi}$
$Cov(\boldsymbol{Y})$	$np \cdot \{\operatorname{diag}(\boldsymbol{\pi}) - p \cdot \boldsymbol{\pi} \boldsymbol{\pi}^t\}$	$r \frac{p}{1-p} \cdot \left\{ \operatorname{diag}(\boldsymbol{\pi}) + \frac{p}{1-p} \cdot \boldsymbol{\pi} \boldsymbol{\pi}^t \right\}$	$\frac{-p}{(1-p)\ln(1-p)}\cdot\left\{\operatorname{diag}(\boldsymbol{\pi})+\frac{p\{1-\ln(1-p)\}}{(1-p)\ln(1-p)}\cdot\boldsymbol{\pi}\boldsymbol{\pi}^t\right\}$
$G_{m Y}(s)$	$(1-p+p \ \pi^t s)^n$	$\left(\frac{1-\rho}{1-\rho\pi^{t}s}\right)^{r}$	$\frac{\ln(1-\rho\cdot\pi^t s)}{\ln(1-\rho)}$
Marginals	$Y_j \sim \mathcal{B}_n(\rho\pi_j)^4$	$Y_j \sim N \mathcal{B}(r, p \pi_j)^4$	$egin{array}{l} egin{array}{l} egin{array}$
TARIF 4 Hendlohar	actaristics of multinomial solitti	TARIFA I lisual characteristics of multinomial solitating hinomial negative hinomial and logarithmic series distribution	d logarithmic series distribution

TABLE 4 Usual characteristics of multinomial splitting binomial, negative binomial and logarithmic series distribution.

Distribution		$\boldsymbol{Y}\sim \mathcal{M}_{\boldsymbol{\Delta}_{\boldsymbol{N}}}(\boldsymbol{\pi}) \mathop{\wedge}\limits_{\boldsymbol{N}}^{\wedge} \mathcal{L}(\boldsymbol{\psi})$	
$\mathcal{L}(\psi)$	$eta \mathcal{B}_n(a,b)$	$\beta NB(r, a, b)$	$eta_\lambda \mathcal{P}(a,b)$
$Supp(m{Y})$	▲n	r N	2
P(Y = y)	$\binom{n}{y} rac{B(m{y} +m{a},n- m{y} +b)}{B(m{\alpha},b)} \prod_{j=1}^J \pi_j^{Y_j}$	$(y ^{+r-1}) rac{B(r+a, y +b)}{B(a,b)} \prod_{j=1}^{J} \pi_j^{y_j}$	$\frac{(a)_{ y_j }\lambda^{ y_j }}{(a+b)_{ y_j }}_1 F_1(a+ y ,a+b+ y ;-\lambda) \prod_{j=1}^J \frac{\pi_j^{y_j}}{y_j!}$
$E(\mathbf{Y})$	$n \frac{a}{a+b} \cdot \pi$	<i>r</i> <i>a</i>-1 · π δ	$\lambda \frac{a}{a+b} \cdot \pi$
$Cov(m{Y})$	$n \tfrac{a}{a+b} \cdot \left\{ \mathrm{diag}(\boldsymbol{\pi}) + \tfrac{b(n-1)-a(a+b+1)}{(a+b)(a+b+1)} \cdot \boldsymbol{\pi} \boldsymbol{\pi}^t \right\}$	$n\frac{a}{a+b}\cdot\left\{\operatorname{diag}(\pi)+\frac{b(n-1)-a(a+b+1)}{(a+b)(a+b+1)}\cdot\pi\pi^{t}\right\} r\frac{b}{a^{-1}}\cdot\left\{\operatorname{diag}(\pi)+\frac{a(b+r+1)+r(b-1)-b-1}{(a-1)(a-2)}\cdot\pi\pi^{t}\right\}^{7} \lambda\frac{a}{a+b}\cdot\left\{\operatorname{diag}(\pi)+\lambda\frac{b}{(a+b)(a+b+1)}\cdot\pi\pi^{t}\right\}$	$\lambda_{a+b}^{a} \cdot \left\{ \operatorname{diag}(\pi) + \lambda_{\overline{(a+b)(a+b+1)}} \cdot \pi \pi^{t} \right\}$
$G_{Y}(s)$	$_{2}F_{1}\{(-n, a); \alpha + b; 1 - \pi^{t}s\}$	$rac{a_{(b)}}{(r+a)_{(b)}} {}_2F_1\left\{(r,b);r+a+b;\pi^ts ight\}$	$_{1}F_{1}\left\{ a;a+b;\lambda(\pi^{t}s-1) ight\}$
Marginals	$Y_j \sim eta_{\pi_j} \mathcal{B}_n(a,b)$	$Y_j \sim eta_{\pi_j} N \mathcal{B}(r,a,b)$	$Y_j \sim eta_{\pi_j \lambda} \mathcal{P}(a,b)$
TABLE 5 Usi	ual characteristics of multinomial solitting be	TABLE 5 Usual characteristics of multinomial solittine beta binomial. beta negative binomial and beta Poisson distribution.	son distribution.

5 | DIRICHLET MULTINOMIAL SPLITTING MODELS

In this section the Dirichlet multinomial distribution is introduced as a positive and additive convolution distribution. Then, the general case of Dirichlet multinomial splitting distributions is studied. For six specific sum distributions, the usual characteristics of Dirichlet multinomial splitting distributions are described in Tables 6, 7, 8, and 9. Finally, the canonical case of beta binomial sum distribution is detailed, with particular emphasis on parameter inference.

Dirichlet multinomial distribution Let $a_{\theta}(y) = {\binom{y+\theta-1}{y}}$ be the parametric sequence that characterizes the Dirichlet multinomial distribution as a convolution distribution. It is positive since ${\binom{y+\theta-1}{y}} > 0$ for all $\theta \in \Theta = (0, \infty)$ and all $y \in \mathbb{N}$. It is additive, as a consequence from the convolution identity of Hagen and Rothe: ${\binom{n+\theta+y-1}{n}} = \sum_{y=0}^{n} {\binom{y+\theta-1}{y}} {\binom{n-y+y-1}{n-y}}$. It implies, by induction on *n*, that the normalizing constant is $c_{\theta}(n) = a_{|\theta|}(n) = {\binom{n+|\theta|-1}{n}}$. In order to respect the usual notation, parameter α will be used instead of θ , and thus the Dirichlet multinomial distribution will be denoted by $\mathcal{D}\mathcal{M}_{\Delta_n}(\alpha)$ with $n \in \mathbb{N}$ and $\alpha \in (0, \infty)^J$. The non-singular Dirichlet multinomial distribution will be denoted by $\mathcal{D}\mathcal{M}_{\Delta_n}(\alpha, b)$ with $b \in (0, \infty)$. The beta binomial distribution will be denoted by $\beta \mathcal{B}_n(a, b)$ with $(a, b) \in (0, \infty)^2$. For similar reasons as in the multinomial distribution, rather than the singular one. Note that a Dirichlet multinomial distribution distribution distribution distribution is exactly a multivariate negative hypergeometric distribution.

Dirichlet multinomial splitting distributions In this paragraph let Y follow a Dirichlet multinomial splitting distribution $\mathcal{DM}_{\Delta_N}(\alpha) \underset{N}{\wedge} \mathcal{L}(\psi)$. Criteria 1 and 3 hold, as a consequence of positivity and symmetry. The pmf is given by

$$P(\mathbf{Y} = \mathbf{y}) = \frac{P(|\mathbf{Y}| = |\mathbf{y}|)}{\binom{|\mathbf{y}| + |\alpha| - 1}{|\mathbf{y}|}} \prod_{j=1}^{J} \binom{y_j + \alpha_j - 1}{y_j}.$$
 (10)

The expectation and covariance are given by

$$\mathsf{E}(\boldsymbol{Y}) = \frac{\mu_1}{|\boldsymbol{\alpha}|} \cdot \boldsymbol{\alpha},\tag{11}$$

$$\operatorname{Cov}(\boldsymbol{Y}) = \frac{1}{|\boldsymbol{\alpha}|(|\boldsymbol{\alpha}|+1)} \cdot \left[\{ (|\boldsymbol{\alpha}|+1)\mu_1 + \mu_2 \} \cdot \operatorname{diag}(\boldsymbol{\alpha}) + \left\{ \mu_2 - \frac{|\boldsymbol{\alpha}|+1}{|\boldsymbol{\alpha}|} \mu_1^2 \right\} \cdot \boldsymbol{\alpha} \boldsymbol{\alpha}^t \right].$$
(12)

The pgf is given by

$$G_{\mathbf{Y}}(s) = \sum_{\mathbf{y} \in \mathbb{N}^{J}} \Gamma(|\mathbf{y}|+1) P(|\mathbf{Y}| = |\mathbf{y}|) \frac{\prod_{j=1}^{J} (\alpha_{j})_{y_{j}}}{(|\alpha|)_{|\mathbf{y}|}} \prod_{j=1}^{J} \frac{s_{j}^{s_{j}}}{y_{j}!}.$$
 (13)

The graphical model is characterized by the following property.

Property 2 (Peyhardi and Fernique, 2017) Let Y follow a Dirichlet multinomial splitting distribution with parameter $\alpha \in (0, \infty)^J$. The minimal graphical model for Y is empty if the sum follows a negative binomial distribution with parameters ($|\alpha|, p$) for some $p \in (0, 1)$ and is complete otherwise.

Therefore, all Dirichlet multinomial splitting distribution are *senso stricto* multivariate distributions except when the sum follows a negative binomial distribution $\mathcal{NB}(r, p)$ with the specific constraint $r = |\alpha|$. Finally, due to additivity, Property 1 can be applied to describe the marginal distributions.

Corollary 5 Let Y follow a Dirichlet multinomial splitting distribution, $Y \sim \mathcal{DM}_{\Delta_N}(\alpha) \underset{N}{\wedge} \mathcal{L}(\psi)$ with $\alpha \in (0, \infty)^J$. Then, the marginals follow the beta-binomial damage distribution $Y_j \sim \beta \mathcal{B}_N(\alpha_j, |\alpha_{-j}|) \underset{N}{\wedge} \mathcal{L}(\psi)$.

Using the Fubini theorem, it can be shown that

$$Y_{j} \sim \left\{ \mathcal{B}_{N}(\pi) \bigwedge_{N} \mathcal{L}(\psi) \right\}_{\pi} \beta(\alpha_{j}, |\alpha_{-j}|), \tag{14}$$

since *N* and π are independent latent variables. Therefore, results previously obtained for the binomial damage distributions can be used to describe the beta-binomial damage distributions. Assume that $\mathcal{L}(\psi)$ is a standard beta compound distribution. Four new and two already known multivariate distributions are obtained or recovered (see Tables 6, 7 and 8). In particular, natural multivariate extensions of three beta compound distributions are described. The non-singular Dirichlet multinomial is recovered when $\mathcal{L}(\psi) = \beta \mathcal{B}_n(a, b)$ with the specific constraint $a = |\alpha|$. The multivariate generalized waring distribution, introduced by Xekalaki (1986), is recovered when $\mathcal{L}(\psi) = \beta \mathcal{NB}(r, a, b)$ with the specific constraint $r = |\alpha|$. Finally, a multivariate extension of the beta Poisson distribution is proposed when $\mathcal{L}(\psi) = \beta_{\lambda} \mathcal{P}(a, b)$ with the specific constraint $a = |\alpha|$.

Assume now that $\mathcal{L}(\psi)$ is a power series distributions leading to three new multivariate extensions (see Table 9). Remark that several multivariate extensions of the same univariate distribution could be defined. For instance the multinomial splitting beta binomial distribution $\mathcal{M}_{\Delta_N}(\pi) \bigwedge_N \beta \mathcal{B}_n(a, b)$ and the Dirichlet multinomial splitting binomial distribution $\mathcal{D}\mathcal{M}_{\Delta_N}(\alpha) \bigwedge_N \mathcal{B}_n(p)$ are two multivariate extensions of the non-standard beta binomial distribution (see Tables 5 and 9). Note that the singular Dirichlet multinomial distribution does not belongs to the exponential family. Either if $|\alpha|$ is known or not, MLEs $\hat{\alpha_i}$ can be computed using various iterative methods (Minka, 2000; Sklar, 2014).

Canonical case of beta binomial sum distribution The case $\mathcal{L}(\psi) = \beta \mathcal{B}_n(a, b)$ is considered as the canonical case since the beta binomial distribution is the univariate version of the non-singular Dirichlet multinomial distribution. Usual characteristics of the Dirichlet multinomial splitting beta binomial distribution are derived from equations (10), (11), (12), (13) and (14) with $\mathcal{L}(\psi) = \beta \mathcal{B}_n(a, b)$. According to Corollary 3, the Dirichlet multinomial splitting beta binomial distribution with the specific constraint $a = |\alpha|$ is exactly the non-singular Dirichlet multinomial distribution:

$$\mathcal{D}\mathcal{M}_{\Delta_{N}}(\alpha) \bigwedge_{N} \beta \mathcal{B}_{n}(|\alpha|, b) = \mathcal{D}\mathcal{M}_{\blacktriangle_{n}}(\alpha, b).$$
(15)

The constraint $a = |\alpha|$ has to be taken into account in the inference procedure, either on the singular distribution or on the sum distribution. We propose to use the first alternative since the inference procedure of a constrained Dirichlet multinomial distribution (i.e., with a fixed sum $|\alpha|$) has already been proposed by Minka (2000). The sum distribution $\beta \mathcal{B}_n(a, b)$ can then be estimated without constraint on parameters *a* or *b* (see Table 2). Note that, if no constraint between parameters of singular and sum distributions is assumed then the inference procedure is straightforward, since it can be separated into two independent procedures. The resulting splitting distribution is more general, including the non-singular Dirichlet multinomial distribution as a special case. As a consequence from equation (14), the marginals follow beta square binomial distributions $\beta^2 \mathcal{B}_n(\alpha_j, |\alpha_{-j}|, a, b)$ and $\beta \mathcal{B}_n(\alpha_j, |\alpha_{-j}| + b)$ when the constraint $a = |\alpha|$ is assumed (see Appendices B and C for definition of beta square distribution and beta square compound distributions). Identifying these two distributions we obtain a property about the product of two independent beta distributions.

Property 3 For $(a, b, c) \in (0, \infty)^3$, let $X \sim \beta(a, b)$ and $Y \sim \beta(a + b, c)$ be two independent random variables. Then $XY \sim \beta(a, b + c)$.

This result can be extended by induction for a product of *n* independent beta distributions.

Distribution	$\boldsymbol{Y}\sim \mathcal{D}\mathcal{M}_{\Delta_{\boldsymbol{N}}}$	$oldsymbol{Y} \sim \mathcal{D} \mathcal{M}_{\Delta_{oldsymbol{N}}}(oldsymbol{lpha}) \stackrel{\wedge}{\scriptscriptstyle N} oldsymbol{eta} \mathcal{B}_{n}(oldsymbol{a}, oldsymbol{b})$
Constraint	no constraint	$ \alpha = \alpha $
Re-parametrization		$\mathcal{DM}_{oldsymbol{A}_n}(lpha,b)$
$Supp(m{Y})$	A n	▲n
P(Y = y)	$\binom{n}{ \boldsymbol{y} }\frac{B(\boldsymbol{a}+ \boldsymbol{y} ,\boldsymbol{b}+n- \boldsymbol{y})}{B(\boldsymbol{a},\boldsymbol{b})}\frac{\prod_{j=1}^{J}{(j+j)}}{\binom{n+ \boldsymbol{\alpha} -1}{(j+1)}}$	$\binom{n- \boldsymbol{y} +b-1}{n- \boldsymbol{y} } \frac{\prod_{j=1}^{J} \binom{y_j+\alpha_j-1}{y_j}}{\binom{n+ \alpha_j +b-1}{j}}$
E(Y)	$rac{n^{2}}{ lpha ^{(a+b)}}\cdot lpha$	$rac{\eta lpha }{ lpha lpha +b)}\cdot lpha$
Cov(Y)	$\frac{ \alpha (\alpha +1)(s+b)}{ \alpha (\alpha +1)(s+b+1)} \cdot \left[\left\{ \frac{b(s+b+n)}{(s+b)(s+b+1)} + \frac{ns}{s+b} + \alpha \right\} \cdot \operatorname{diag}(\alpha) + \left\{ \frac{b(s+b+n)}{(s+b)(s+b+1)} - \frac{ns}{ \alpha (s+b)} - 1 \right\} \cdot \alpha \alpha^{t} \right]$	$ \frac{n}{(\alpha +1)(\alpha +b)} \cdot \left[\left\{ \frac{b(\alpha +b+n)}{(\alpha +b)(\alpha +b+1)} + \frac{n \alpha }{ \alpha +b} + \alpha \right\} \cdot \operatorname{diag}(\alpha) + \left\{ \frac{b(\alpha +b+n)}{(\alpha +b)(\alpha +b+1)} - \frac{n}{ \alpha +b} - 1 \right\} \cdot \alpha \alpha^{t} \right] $
$G_{m Y}(s)$	$rac{(b)_n}{(a+b)_n}{}^JF_2\{(-n,a);m{lpha};(-b-n+1, m{lpha});m{s}\}$	$rac{(b)n}{(lpha +b)n} \int F_1(-n; lpha; -b-n+1; s)$
Marginals	$Y_{j} \sim eta^{2} \mathcal{B}_{n}\left(lpha_{j}, oldsymbol{lpha}_{-j} , oldsymbol{a}, b ight)$	$Y_j \sim eta \mathcal{B}_n\left(lpha_j, lpha_{-j} +b ight)^4$
TABLE 6 Usual chara	acteristics of Dirichlet multinomial splitting standard beta bi	Usual characteristics of Dirichlet multinomial splitting standard beta binomial distribution respectively without constraint and with $a = \alpha $.
Distribution	$\mathbf{Y} \sim \mathcal{DM}_{\Delta_N}(\mathbf{c})$	$oldsymbol{Y} \sim \mathcal{D} \mathcal{M}_{\Delta_{oldsymbol{N}}}(oldsymbol{lpha}) \mathop{\wedge}\limits_{N} oldsymbol{eta} \mathcal{N} \mathcal{B}(r, s, b)$
Constraint	no constraint	$r = \alpha $
Re-parametrization		$MGWD(b, \alpha, z)$
$Supp(m{Y})$	N ²	<i>Z</i> ¹
P(Y = y)	$\frac{(s)_{f}}{(z+b)_{r}}\frac{(r)_{ \mathbf{y} }(b)_{ \mathbf{y} }(\mathbf{\alpha})_{ \mathbf{y} }}{(r+z+b)_{ \mathbf{y} } (\mathbf{\alpha})_{ \mathbf{y} }}\prod_{j=1}\frac{(\alpha_{j})_{j}}{y_{j}!}$	$\frac{(a)_{ \alpha }}{(a+b)_{ \alpha }}\frac{(b)_{ \alpha }}{(\alpha +a+b)_{ \alpha }}\prod_{j=1}^{J}\frac{(a_j)_{jj}}{y_{j!}}$
E(Y)	$rac{rb}{ lpha (lpha +1)(s-1)}lpha$	$rac{b}{(lpha +1)(s-1)}lpha$
$Cov(\mathbf{Y})$	$ \frac{rb}{ \alpha (\alpha +1)(a-1)} \cdot \left[\left\{ \frac{(r+a-1)(a+b-1)}{(a-1)(a-2)} + \frac{rb}{a-1} + \alpha \right\} \cdot \operatorname{diag}(\alpha) + \left\{ \frac{(r+a-1)(a+b-1)}{(a-1)(a-2)} - \frac{rb}{ \alpha (a-1)} - 1 \right\} \cdot \alpha \alpha^{t} \right] 8 $	$\frac{b}{(\alpha +1)(a-1)} \cdot \left[\left\{ \frac{(\alpha +a-1)(a+b-1)}{(a-1)(a-2)} + \frac{ \alpha b}{a-1} + \alpha \right\} \cdot \operatorname{diag}(\alpha) + \left\{ \frac{(\alpha +a-1)(a+b-1)}{(a-1)(a-2)} - \frac{b}{a-1} - 1 \right\} \cdot \alpha \alpha^t \right]^{9}$

TABLE 7 Usual characteristics of Dirichlet multinomial splitting standard beta negative binomial distribution respectively without constraint and with $r = |\alpha|$.

 $rac{(a)|\alpha|}{(a+b)|\alpha|} {}^J_1 F_1(b; lpha; |lpha| + a+b; s)$

 $\frac{(a)_r}{(a+b)_r} {}^J_2 F_2 \{ (r,b); \alpha; (r+a+b, |\alpha|); s \}$

 $Y_{j} \sim \beta^{2} N \mathcal{B} \left(r, \alpha_{j}, |\alpha_{-j}|, a, b \right)$

Marginals $\mathcal{G}_{Y}(s)$

 $Y_{j} \sim \beta N \mathcal{B} \left(\alpha_{j}, a, b
ight)^{4}$

	$\mathbf{I} \propto \mathbf{I}$	$Y \sim \mathcal{D}\mathcal{M}_{\Delta_{N}}(lpha) igwedge eta \lambda \mathcal{P}(a,b)$
Constraint	no constraint	$a = \alpha $
$Supp(m{Y})$	2	M ²
P(Y = y)	$\frac{(s)_{ y }\lambda^{ y }}{(s+b)_{ y }(\alpha)_{ y }}\prod_{j=1}^{J}\prod_{j=1}^{(\alpha_{j})_{j,j}} {}_{1}F_{1}(s+ y ;s+b+ y ;-\lambda)$	$\frac{\lambda^{ \boldsymbol{y} }}{(\boldsymbol{a}+\boldsymbol{b}) \boldsymbol{y} }\prod_{j=1}^{J}\frac{(\boldsymbol{a}_{j})y_{j}}{y_{j}^{j}}, F_{1}(\boldsymbol{a}+ \boldsymbol{y} ;\boldsymbol{a}+\boldsymbol{b}+ \boldsymbol{y} ;-\lambda)$
E(Y)	$rac{\lambda_{s}}{ lpha (s+b)}\cdot lpha$	$\frac{\lambda}{ \alpha +b} \cdot \alpha$
Cov(Y)	$\frac{\lambda_{\boldsymbol{a}}}{ \boldsymbol{\alpha} (\boldsymbol{\alpha} +1)(\boldsymbol{a}+\boldsymbol{b}) }\cdot\left[\left\{\frac{\lambda_{\boldsymbol{b}}}{(\boldsymbol{a}+\boldsymbol{b})(\boldsymbol{a}+\boldsymbol{b}+1)}+\frac{\lambda_{\boldsymbol{a}}}{\boldsymbol{a}+\boldsymbol{b}}+ \boldsymbol{\alpha} +1\right\}\cdot\operatorname{diag}(\boldsymbol{\alpha})\right.$	$\frac{\lambda}{(\alpha +1)(3+b)} \cdot \left[\left\{ \frac{\lambda b}{(\alpha +b)(\alpha +b+1)} + \frac{\lambda \alpha }{ \alpha +b} + \alpha +1 \right\} \cdot \operatorname{diag}(\alpha) \right]$
	$+\left\{rac{\lambda b}{(a+b)(a+b+1)}-rac{\lambda a}{ mlpha (a+b) } ight\}\cdotmlphamlpha^t$	$+ \left\{ \frac{\lambda b}{(\alpha +b)(\alpha +b+1)} - \frac{\lambda}{a+b} \right\} \cdot \boldsymbol{\alpha} \boldsymbol{\alpha}^t \right]$
$G_{Y}(s)$	$\sum_{\boldsymbol{y} \in \mathbb{N}^J} \sum_{\boldsymbol{k} \in \mathbb{N}} \frac{(\boldsymbol{s})_{ \boldsymbol{y} + \boldsymbol{k}} \prod_{j=1}^J (\boldsymbol{\alpha}_j)_{\boldsymbol{y}_j}}{(\boldsymbol{s} + \boldsymbol{b})_{ \boldsymbol{y} + \boldsymbol{k}} (\boldsymbol{\alpha})_{ \boldsymbol{y} }} \frac{1}{k!} \prod_{j \in \mathcal{J}} \frac{(\boldsymbol{\lambda}_j)^j j}{\boldsymbol{y}_j!}$	$J_{10}^{1+1}F_1\{(m{lpha},m{s}+ m{y});m{s}+b;(m{\lambda}\cdotm{s},-m{\lambda})\}$
Marginals	$Y_j \sim eta_\lambda^2 \mathcal{P}\left(lpha_j, lpha_{-j} , a, b ight)$	$Y_j \sim eta_\lambda \mathcal{P} \left(lpha_j, lpha_{-j} + b ight)^4$

 $\frac{\lambda}{|\alpha|(|\alpha|+1)} \cdot \left\{ (\lambda + |\alpha| + 1) \cdot \operatorname{diag}(\alpha) - \frac{\lambda}{|\alpha|} \cdot \alpha \alpha^t \right\}$ $e^{-\lambda} \frac{\lambda^{|\boldsymbol{y}|}}{(|\boldsymbol{\alpha}|)_{|\boldsymbol{y}|}} \prod_{j=1}^{J} \frac{(\boldsymbol{\alpha}_{j})_{jj}}{y_{j}!}$ $e^{-\lambda} {}^J_0 F_1(\alpha; |\alpha|; \lambda \cdot s)$ $Y_j \sim \beta_\lambda \mathcal{P}(\alpha_j, |\alpha_{-j}|)$ $\frac{\alpha}{\gamma} \cdot \alpha$ **TABLE 9** Usual characteristics of Dirichlet multinomial splitting binomial, negative binomial and Poisson distribution. $\mathcal{P}(\lambda)$ $\overline{\mathbb{Z}}$ $\frac{r\rho}{|\alpha|(|\alpha|+1)(1-\rho)} \cdot \left[\frac{(r-|\alpha|)\rho+|\alpha|+1}{1-\rho} \cdot \operatorname{diag}(\alpha)\right]$ $\boldsymbol{Y} \sim \mathcal{D}\mathcal{M}_{\Delta_N}(\boldsymbol{\alpha}) \bigwedge_N \mathcal{L}(\boldsymbol{\psi})$ $(1-p)^{r} \frac{J}{1} F_{1}(r; \alpha; |\alpha|; p \cdot s)$ $(1-p)^{r} \frac{(r)|\boldsymbol{y}||\boldsymbol{\rho}||\boldsymbol{y}|}{(|\boldsymbol{\alpha}|)||\boldsymbol{y}|} \prod_{j=1}^{J} \frac{(\boldsymbol{\alpha}_{j})_{jj}}{\boldsymbol{y}_{j}!}$ $Y_j \sim \beta_p N \mathcal{B}(r, \alpha_j, |\alpha_{-j}|)$ $+rac{(|lpha|-r)p}{|lpha|(1-p)}\cdot lpha lpha^t ig]$ $rac{r
ho}{|lpha|(1ho)}\cdot lpha$ $N\mathcal{B}(r,p)^{10}$ \mathbb{Z} $\frac{np}{|\alpha|(|\alpha|+1)} \cdot \left\{ \left\{ (n-1)p + |\alpha| + 1 \right\} \cdot \operatorname{diag}(\alpha) \right.$ $(1-p)^n \frac{J}{1}F_1(-n; \alpha; |\alpha|; -\frac{p}{1-p} \cdot s)$ $\frac{\Gamma(n+1)\rho|\boldsymbol{y}|(1-\rho)^{n-|\boldsymbol{y}|}}{\Gamma(n-|\boldsymbol{y}|+1)(|\boldsymbol{\alpha}|)_{|\boldsymbol{y}|}}\prod_{j=1}^{J}\frac{(\boldsymbol{\alpha}_j)_{jj}}{y_j!}$ $\{ Y_j \sim \beta_p \mathcal{B}_n(\alpha_j, |\alpha_{-j}|) \}$ $-rac{p(n+|\alpha|)}{|\alpha|}\cdot lpha lpha^t \}$ $\frac{du}{|\alpha|} \cdot \alpha$ $\mathcal{B}_n(p)$ \checkmark Marginals Distribution P(Y = y) $\mathsf{Supp}(Y)$ Cov(Y) $G_{Y}(s)$ $\mathcal{L}(\psi)$ $\mathbf{E}(\mathbf{X})$

(2)

(b)

(d)		-
Regression	Link function	Parameter inference
Multinomial	$\pi_j = \frac{\exp(\boldsymbol{x}^t \boldsymbol{\beta}_j)}{1 + \exp(\boldsymbol{x}^t \boldsymbol{\beta}_j)}, \ j = 1, \dots, J - 1$	See Zhang et al. (2017)
Dirichlet multinomial	$\alpha_j = \exp(\boldsymbol{x}^t \boldsymbol{\beta}_j), \ j = 1, \dots, J$	see Zhang et al. (2017)
Generalized Dirichlet multinomial	$a_j = \exp(\boldsymbol{x}^t \boldsymbol{\beta}_{1,j}), \ j = 1, \dots, J-1$	see Zhang et al. (2017)
	$b_j = \exp(\boldsymbol{x}^t \boldsymbol{\beta}_{2,j}), \ j = 1, \dots, J-1$	

Regression	Link function	Parameter inference
Poisson	$\lambda = \exp(\boldsymbol{x}^t \boldsymbol{\beta})$	See McCullagh and Nelder (1989)
Binomial	$p = \frac{\exp(\boldsymbol{x}^t \boldsymbol{\beta})}{1 + \exp(\boldsymbol{x}^t \boldsymbol{\beta})}$	See McCullagh and Nelder (1989) for <i>n</i> known
Negative binomial	$p = \exp(x^t \beta)$	See Hilbe (2011)
Beta Poisson	$\frac{a}{a+b} = \frac{\exp(\boldsymbol{x}^t \boldsymbol{\beta})}{1 + \exp(\boldsymbol{x}^t \boldsymbol{\beta})}$	See Vu et al. (2016)
Beta binomial	$\frac{a}{a+b} = \frac{\exp(\boldsymbol{x}^t \boldsymbol{\beta})}{1 + \exp(\boldsymbol{x}^t \boldsymbol{\beta})}$	See Forcina and Franconi (1988)
		and Lesnoff et al. (2012) for <i>n</i> known
Beta negative binomial	$\frac{a}{a+b} = \frac{\exp(\boldsymbol{x}^t \boldsymbol{\beta})}{1+\exp(\boldsymbol{x}^t \boldsymbol{\beta})}$	See Rodríguez-Avi et al. (2009)
		and Saez-Castillo et al. (2017)

TABLE 10 References of inference procedures for (a) singular regressions and (b) univariate regressions.

6 | SPLITTING REGRESSION MODELS

Let us consider the regression framework, with the discrete multivariate response variable \mathbf{Y} and the vector of Q explanatory variables $\mathbf{X} = (X_1, \dots, X_Q)$. The random vector \mathbf{Y} is said to follow a splitting regression if there exists $\psi : \text{Supp}(\mathbf{X}) \to \Psi$ and $\theta : \text{Supp}(\mathbf{X}) \to \Theta$ such that:

- the random vector Y given |Y| = n and X = x follows the singular regression $S_{\Delta_n} \{\theta(x)\}$ for all $n \in \mathbb{N}$.
- the sum |Y| given X = x follow the univariate regression $\mathcal{L} \{\psi(x)\}$.

Such a compound regression model will be denoted by $Y | X = x \sim S_{\Delta_N} \{\theta(x)\} \bigwedge_N \mathcal{L} \{\psi(x)\}$. The decomposition of log-likelihood (1) still holds when considering covariates if parametrizations of the singular distribution and the sum distribution are unrelated. Table 10 gives some references for parameter inference and variable selection adapted to three singular regressions and six univariate regressions. The choice of the link function for the singular regression is related to the symmetry of the resulting splitting regression. Using the singular multinomial regression for instance, only the canonical link function implies the symmetry of the splitting regression (see Peyhardi et al. (2015) for details about invariance properties of categorical regression models). Note that all generalized Dirichlet multinomial splitting regressions are not symmetric since the singular distribution is not.

7 | EMPIRICAL STUDIES

All studies presented in this section are reproducible. Packages used are installable using the conda package management system and each study is available as a Jupyter notebook (see Appendix D).

7.1 | A comparison of multivariate models for count data

In order to illustrate the variety of splitting models, we considered two datasets used in the literature to illustrate models for count data. The first one consists in outcomes of football games (Karlis and Ntzoufras, 2005) and the second one consists in simulated data mimicking data obtained from sequencing techonologies such as RNA-seq data (Zhang et al., 2017). The goal being to compare distributions and regressions models, comparisons were performed when considering all covariates or none of the covariates (see Table 11). Remark that variable selection (Zhang et al., 2017, e.g., using regularization methods) is possible, but is out of the scope of this paper.

Let us first remark that the inference methodology for multinomial, Dirichlet multinomial and generalized Dirichlet multinomial regressions presented by Zhang et al. (2017) and implemented by Zhang and Zhou (2017) is only valid for singular versions. Their comparisons of these models against the negative multinomial is therefore invalid since the first three models focus on Y given |Y| and the latter focuses on Y. Hence, we only compared our results to their unique *J*-multivariate model that is the negative multinomial model and the multivariate Poisson model defined by Karlis and Meligkotsidou (2005). By limiting the number of sum models to 7 and the number of singular models to 6, we were able to propose 42 splitting models. Among those 42 models, only 4 models were not *sensu stricto* multivariate models since multinomial splitting Poisson models induce independent response variables.

For the first dataset, the best splitting model is a singular multinomial regression compounded by a Poisson distribution with a BIC of 508.14 + 1, 130.64 = 1, 638.78. This score is inferior to the one of the best multivariate Poisson model (i.e., 1, 710.05) and the one of the best negative multinomial model (i.e., 1, 705.93). This indicates that there is no relationship between football team goals. For the second dataset, the best splitting model is a singular generalized Dirichlet multinomial regression compounded by a negative binomial regression with a BIC of 8843.48 + 2514.3 = 11, 357.78. This score is also inferior to the one of the best negative multinomial model (i.e., 17, 657.63).

7.2 | An application to mango patchiness analysis

Recently, a statistical methodology has been proposed to characterize plant patchiness at the plant scale (Fernique et al., 2016). However, little is known about patchiness at the whole population scale. To characterize patchiness at the plant scale, a segmentation/clustering of tree-indexed data method has been proposed in order to split an heterogeneous tree into multiple homogeneous subtrees. After the clustering, the tree can be summarized into a multivariate count denoting the number of subtrees in each cluster (i.e., patch type). Mixture of multinomial splitting distributions can therefore be considered to recover the different types of tree patchiness that can be found in the plant population. Such a mixture model is of high interest since it enables to discriminate the types of tree patchiness according to the :

- number of patches present on trees, by fitting different sum distributions within components of the mixture model,
- distribution of these patches among types, by fitting different singular distributions within components of the mixture model.

We here consider results presented by Fernique et al. (2016) to conduct our post-hoc analysis. Three different types of

\boldsymbol{Y} given $ \boldsymbol{Y} = n$ and $\boldsymbol{X} = \boldsymbol{x}$	BIC ₀	BIC ₁	Y given $X = x$	BIC ₀	BIC ₁
$\mathcal{M}_{\Delta_{n}}\left(oldsymbol{\pi} ight)$	574.18	38, 767.91	$\mathcal{P}\left(\lambda ight)$	1,130.64	13,074.12
$\mathcal{DM}_{\Delta_n}\left(oldsymbollpha ight)$	579.49	9,969.121	$\mathcal{B}_{n}\left(p ight)$	1, 165.6	26, 474.38
$\mathcal{GDM}_{\Delta_n}\left(oldsymbol{lpha},oldsymbol{eta} ight)$	579.49	9, 735.45	$\mathcal{NB}(r,p)$	1, 131.85	2,678.55
$\mathcal{M}_{\Delta_{n}}\left\{ oldsymbol{\pi}\left(oldsymbol{x} ight) ight\}$	508.14	15, 145.24	$\mathcal{L}(p)$	1, 370.84	3, 513.92
$\mathcal{DM}_{\Delta_{n}}\left\{ oldsymbol{lpha}\left(oldsymbol{x} ight) ight\}$	836.4	8,932.83	$\mathcal{P}\left\{ \lambda\left(oldsymbol{x} ight) ight\}$	1,258.65	6,353.13
$\mathcal{GDM}_{\Delta_{n}}\left\{ oldsymbol{lpha}\left(oldsymbol{x} ight),oldsymbol{eta}\left(oldsymbol{x} ight) ight\}$	836.4	8,843.479	$\mathcal{B}_{n}\left\{ p\left(\boldsymbol{x} ight) ight\}$	1,272.7	12,999.47
			$\mathcal{NB}\left\{r, p\left(x\right)\right\}$	1,264.38	2,514.30

(b)

(C)	

(a)

 \boldsymbol{Y} given $\boldsymbol{X} = \boldsymbol{x}$ BIC₀ BIC₁ \boldsymbol{Y} given $\boldsymbol{X} = \boldsymbol{x}$ BIC₀ BIC₁ $\mathcal{MP}(\boldsymbol{\lambda})$ 1,710.05 \times $\mathcal{MN}(r, \pi)$ 1,705.93 41, 384.52 $\mathcal{MP} \{ \boldsymbol{\lambda}(\boldsymbol{x}) \}$ 1,956.10 Х $\mathcal{MN}\left\{r, \boldsymbol{\pi}\left(\boldsymbol{x}\right)\right\}$ 2,176.3 17,657.63

(d)

TABLE 11 Bayesian Information Criteria (BIC) obtained for the first dataset (Karlis and Ntzoufras, 2005, BIC₀) and the second one (Zhang et al., 2017, BIC₁) for (a) singular models, (b) sum models, (c) Poisson and (d) negative multinomial models. Multivariate Poisson models could not be fit to the second dataset since, to our knowledge, there is no implementation available in R for more than 2 response variables (Karlis and Ntzoufras, 2005).

patches have been identified for mango trees: vegetative patches which contain almost only vegetative growth units (GU, plant elementary component), reproductive patches which contain almost only GUs that flowered or fructified and quiescent patches which contain GUs that did not burst, flowered nor fructified. Multinomial splitting distributions of mixture components were therefore of dimension 3, where N_0 (resp. N_1 and N_2) denotes the number of vegetative (resp. reproductive and quiescent) patches observed within a tree. Since there is at least one patch in a mango tree (i.e., the tree itself), shifted singular multinomial splitting distributions were considered with a shift equal to 1 for binomial, negative binomial and Poisson sum distributions but without shift for geometric and logarithmic distributions. Within each component the parametric form of the sum distribution was selected using the BIC.

The mixture model selected using BIC has two components (see Figure 2) with weights P(L = 1) = 0.44 and P(L = 2) = 0.56. In the two components i = 1, 2, the number of patches followed a multinomial splitting shifted negative binomial distribution $\mathbf{Y} \mid L = i \sim \mathcal{M}_{\Delta_N}(\pi_i) \bigwedge_N \mathcal{NB}(r_i, p_i; \delta_i)$ with estimations $\hat{\pi}_1 = (0.21, 0.00, 0.79), \hat{r}_1 = 0.16, \hat{\rho}_1 = 0.76, \hat{\delta}_1 = 1$ for the first component and $\hat{\pi}_2 = (0.54, 0.17, 0.28), \hat{r}_2 = 3.96, \hat{\rho}_2 = 0.40, \hat{\delta}_2 = 1$ for the second component. This mixture of two components indicates that the population of mango trees can be separated into two types of trees (see Figure 3):

- mango trees with a relatively low number of patches that can be either vegetative or quiescent but not reproductive (component 1),
- mango trees with a relatively high number of patches that can be of any type and in particular reproductives (component 2).

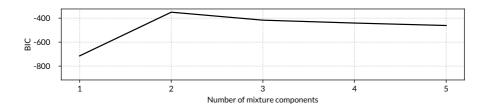


FIGURE 2 BIC according to the number of multinomial splitting components of mixtures.

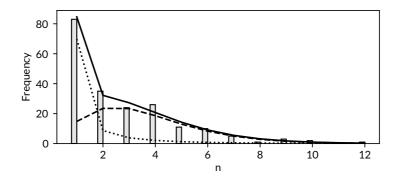


FIGURE 3 Representation of the mixture of sum distributions estimated (with a solid line) confronted to data frequencies (gray bars). Note that the sum distribution of the first (resp. second) component is represented with a dotted (resp. dashed) line.

These types of trees are almost equally represented in the period considered (52% for the first component against 48%). This result tends to imply that the reproductive period of mango trees leads to an increase in patch number increase while the vegetative period leads to a decrease in patch number.

8 | DISCUSSION

Convolutions splitting distributions that are positive and additive, have been studied in depth in this paper since their graphical models and their marginal distributions are easily obtained. The characterization of the graphical model of hypergeometric splitting distributions stay an open issue because of the non-positivity. But thanks to the additivity, Theorem 1 still holds. It would be interesting to instantiate some univariate distributions $\mathcal{L}(\psi)$ and precisely describe the resulting splitting distributions. More generally, the multivariate Polya distribution with parameters $n \in \mathbb{N}$, $\theta \in \mathbf{O}$ and $c \in \mathbb{R}$ encompasses the multivariate hypergeometric (c = -1), the multinomial (c = 0) and the Dirichlet multinomial (c = 1) distributions (Janardan and Patil, 1970). It would therefore be interesting to study the properties of multivariate Polya splitting distributions according to the c value. Otherwise, non-symmetric convolution distributions could be defined (including the generalized Dirichlet multinomial distribution as a special case) to ease the study of corresponding

splitting distributions.

Another alternative to define new singular distributions is to consider their mixture. Finite mixture can be inferred using classical expectation-maximization algorithm for multivariate distributions. Moreover, in an application context the principle of mixture models is quite interesting for splitting models. If we consider the mango tree application, we inferred mixture of splitting distributions in order to characterize plant patchiness at the plant scale. This relied on the assumption that tree patchiness is both expressed in terms of number of patches and their type distribution. One the one hand, if tree patchiness is only a phenomenon expressed in term of number of patches, a mixture of sum distributions could be considered to distinguish trees. On the other hand, if tree patchiness is only a phenomenon expressed in term of singular distributions constructed using mixture of singular distributions could be of most interest.

Finally, this work could be used for learning graphical models with discrete variables, which is an open issue. Although the graphical models for convolution splitting distributions are basic (complete or empty), they could be used as building blocks for partially directed acyclic graphical models. Therefore, the procedure of learning partially directed acyclic graphical models described by Fernique et al. (2014) could be used for learning graphical models based on convolution splitting distributions and regressions. It could be used for instance to infer gene co-expression network from RNA seq dataset.

REFERENCES

- Allen, G. I. and Liu, Z. (2012) A log-linear graphical model for inferring genetic networks from high-throughput sequencing data. In IEEE International Conference on Bioinformatics and Biomedicine (BIBM), 1–6. IEEE.
- Blumenthal, S. and Dahiya, R. C. (1981) Estimating the binomial parameter n. *Journal of the American Statistical Association*, **76**, 903–909.
- Chen, J. and Li, H. (2013) Variable selection for sparse dirichlet-multinomial regression with an application to microbiome data analysis. *The Annals of Applied Statistics*, **7**, 418–442.
- Dai, H., Bao, Y. and Bao, M. (2012) Maximum likelihood estimate for the dispersion parameter of the negative binomial distribution. Statistics & Probability Letters, 83, 21–27.
- Deriggi, D. F. (1983) Unimodality of likelihood functions for the binomial distribution. Journal of the American Statistical Association, 78, 181–183.
- Digby, P. and Kempton, R. A. (2012) Multivariate analysis of ecological communities, vol. 5. Springer Science & Business Media.
- Dunkl, C. F. (2013) Products of Beta distributed random variables. ArXiv e-prints.
- Fernique, P., Dambreville, A., Durand, J.-B., Pradal, C., Lauri, P.-E., Normand, F. and Guédon, Y. (2016) Characterization of mango tree patchiness using a tree-segmentation/clustering approach. In 2016 IEEE International Conference on Functional-Structural Plant Growth Modeling, Simulation, Visualization and Applications (FSPMA), 68–74. IEEE.
- Fernique, P., Durand, J.-B. and Guédon, Y. (2014) Estimation of discrete partially directed acyclic graphical models in multitype branching processes. In COMPSTAT 2014, 21st International Conference on Computational Statistics.
- Forcina, A. and Franconi, L. (1988) Regression analysis with the beta-binomial distribution. Rivista di Statistica Applicata, 21.
- Gurland, J. (1958) A generalized class of contagious distributions. Biometrics, 14, 229-249.
- Hilbe, J. M. (2011) Negative binomial regression. Cambridge University Press.

- Irwin, J. O. (1968) The generalized waring distribution applied to accident theory. Journal of the Royal Statistical Society. Series A (General), 205–225.
- Janardan, K. G. and Patil, G. P. (1970) On the multivariate polya distribution: a model of contagion for data with multiple counts. Random Count in Scientific Work, 3, 143–161.
- (1972) A unified approach for a class of multivariate hypergeometric models. Sankhyā: The Indian Journal of Statistics, Series A (1961-2002), 34, 363–376. URL: http://www.jstor.org/stable/25049821.
- Johnson, N., Kemp, A. and Kotz, S. (1993) Univariate discrete distributions. Wiley-Interscience.
- Johnson, N., Kotz, S. and Balakrishnan, N. (1997) Discrete multivariate distributions. Wiley New York.
- Karlis, D. and Meligkotsidou, L. (2005) Multivariate Poisson regression with covariance structure. *Statistics and Computing*, **15**, 255–265.
- Karlis, D. and Ntzoufras, I. (2005) Bivariate poisson and diagonal inflated bivariate Poisson regression models in R. Journal of Statistical Software, 14, 1–36.
- Koller, D. and Friedman, N. (2009) Probabilistic Graphical Models. The MIT Press.
- Lauricella, G. (1893) Sulle funzioni ipergeometriche a piu variabili. *Rendiconti del Circolo Matematico di Palermo*, **7**, 111–158. URL: https://doi.org/10.1007/BF03012437.
- Lesnoff, M., Lancelot and R. (2012) aod: Analysis of Overdispersed Data. URL: http://cran.r-project.org/package=aod. R package version 1.3.
- McCullagh, P. and Nelder, J. (1989) Generalized linear models. Monographs on Statistics and Applied Probability 37. Chapman & Hall, London.
- Merkel, D. (2014) Docker: Lightweight Linux Containers for Consistent Development and Deployment. Linux Journal, 2014, 2.
- Minka, T. (2000) Estimating a dirichlet distribution.
- Mullahy, J. (1986) Specification and testing of some modified count data models. Journal of econometrics, 33, 341–365.
- Patil, G. (1968) On sampling with replacement from populations with multiple characters. *The Indian Journal of Statistics, Series B*, **30**, 355–366.
- Patil, G. P. and Bildikar, S. (1967) Multivariate logarithmic series distribution as a probability model in population and community ecology and some of its statistical properties. *Journal of the American Statistical Association*, **62**, 655–674.
- Peyhardi, J. and Fernique, P. (2017) Characterization of convolution splitting graphical models. *Statistics & Probability Letters*, **126**, 59–64.
- Peyhardi, J., Trottier, C. and Guédon, Y. (2015) A new specification of generalized linear models for categorical responses. Biometrika, 102, 889–906.
- Radhakrishna Rao, C. and Rubin, H. (1964) On a characterization of the Poisson distribution. Sankhyā Ser. A, 26, 295-298.
- Rao, C. R. and Srivastava, R. (1979) Some characterizations based on a multivariate splitting model. Sankhyä: The Indian Journal of Statistics, Series A, 124–128.
- Rodríguez-Avi, J., Conde-Sánchez, A., Sáez-Castillo, A., Olmo-Jiménez, M. and Martínez-Rodríguez, A. M. (2009) A generalized waring regression model for count data. *Computational Statistics & Data Analysis*, **53**, 3717–3725.
- Royle, J. A., Dorazio, R. M. and Link, W. A. (2007) Analysis of multinomial models with unknown index using data augmentation. Journal of Computational and Graphical Statistics, 16, 67–85. URL: http://dx.doi.org/10.1198/106186007X181425.

- Saez-Castillo, A. J., Vilchez-Lopez, S., Olmo-Jimenez, M. J., Rodriguez-Avi, J., Conde-Sanchez, A. and Martinez-Rodriguez, A. M. (2017) GWRM: Generalized Waring Regression Model for Count Data. URL: https://cran.r-project.org/package=GWRM. GWRM R package version 2.1.0.3.
- Sanathanan, L. (1972) Estimating the size of a multinomial population. The Annals of Mathematical Statistics, **43**, 142–152. URL: http://www.jstor.org/stable/2239906.
- Shanbhag, D. N. (1977) An extension of the Rao-Rubin characterization of the Poisson distribution. J. Appl. Probability, 14, 640–646.
- Sklar, M. (2014) Fast mle computation for the dirichlet multinomial. arXiv preprint arXiv:1405.0099.
- Tripathi, R. C., Gupta, R. C. and Gurland, J. (1994) Estimation of parameters in the beta binomial model. Annals of the Institute of Statistical Mathematics, 46, 317–331.
- Vu, T. N., Wills, Q. F., Kalari, K. R., Niu, N., Wang, L., Rantalainen, M. and Pawitan, Y. (2016) Beta-poisson model for single-cell rna-seq data analyses. *Bioinformatics*, 32, 2128–2135.
- Whitby, O. (1972) Estimation of parameters in the generalized beta distribution.
- Winkelmann, R. (2013) Econometric analysis of count data. Springer Science & Business Media.
- Xekalaki, E. (1981) Chance mechanisms for the univariate generalized waring distribution and related characterizations. In Statistical distributions in scientific work, 157–171. Springer.
- (1986) The multivariate generalized waring distribution. Communications in Statistics Theory and Methods, 15, 1047–1064.
- Xia, F., Chen, J., Fung, W. K. and Li, H. (2013) A logistic normal multinomial regression model for microbiome compositional data analysis. *Biometrics*, 69, 1053–1063.
- Zhang, Y. and Zhou, H. (2017) MGLM: Multivariate Response Generalized Linear Models. URL: https://CRAN.R-project.org/ package=MGLM. R package version 0.0.8.
- Zhang, Y., Zhou, H., Zhou, J. and Sun, W. (2017) Regression models for multivariate count data. Journal of Computational and Graphical Statistics, 26, 1–13.

A | PROOFS

Details about marginal of symmetric splitting distributions

For any $j \in \{1, \ldots, J\}$ and $y_i \in \mathbb{N}$ we have

$$\begin{aligned} P(Y_j = y_j) &= \sum_{\boldsymbol{y}_{-j}} P(\boldsymbol{Y} = \boldsymbol{y}), \\ &= \sum_{n \geq y_j} P(|\boldsymbol{Y}| = n) \sum_{\boldsymbol{y}_{-j}} P_{|\boldsymbol{Y}|=n}(\boldsymbol{Y} = \boldsymbol{y}) \\ P(Y_j = y_j) &= \sum_{n \geq y_j} P(|\boldsymbol{Y}| = n) P_{|\boldsymbol{Y}|=n}(Y_j = y_j), \end{aligned}$$

The marginal distribution of the singular distribution, i.e., the distribution of Y_j given $|\mathbf{Y}| = n$, is a distribution bounded by n. Its parametrization has the same form $f_j(\theta)$ for all marginals Y_j given $|\mathbf{Y}| = n$, since the singular distribution is symmetric. It implies that all marginals Y_j follow the damage distribution $\mathcal{L}_N \{f_j(\theta)\} \bigwedge_M \mathcal{L}(\psi)$.

Proof of Theorem 1

Let I denote a subset of $\{1, ..., J\}$ with $I \neq \{1, ..., J\}$. Let -I denote the subset $\{1, ..., J\} \setminus I$ and y_I (respectively y_{-I}) denote the corresponding sub-vectors.

Proof of 1

$$P(|\mathbf{Y}_{I}| = n) = \sum_{\mathbf{y}_{I} \in \Delta_{n}} P(\mathbf{Y}_{I} = \mathbf{y}_{I})$$

$$= \sum_{\mathbf{y}_{I} \in \Delta_{n}} \sum_{\mathbf{y}_{-I}} P(\mathbf{Y} = \mathbf{y})$$

$$= \sum_{k \ge n} P(|\mathbf{Y}| = k) \sum_{\mathbf{y}_{I} \in \Delta_{n}} \sum_{\mathbf{y}_{-I} \in \Delta_{k-n}} P_{|\mathbf{Y}|=k}(\mathbf{Y} = \mathbf{y})$$

$$= \sum_{k \ge n} \frac{P(|\mathbf{Y}| = k)}{c_{\theta}(k)} \sum_{\mathbf{y}_{I} \in \Delta_{n}} \prod_{j \in I} a_{\theta_{j}}(y_{j}) \sum_{\mathbf{y}_{-I} \in \Delta_{k-n}} \prod_{j \in -I} a_{\theta_{j}}(y_{j})$$

$$P(|\mathbf{Y}_{I}| = n) = \sum_{k \ge n} \frac{c_{\theta_{I}}(n)c_{\theta_{-I}}(k-n)}{c_{\theta}(k)} P(|\mathbf{Y}| = k)$$

where $c_{\theta_I}(n)$ denotes the convolution of $(a_{\theta_j})_{j \in I}$ over the simplex Δ_n . Since the convolution distribution is assumed to be additive, we obtain by recursion on $j \in I$ (resp. $j \in -I$ and $j \in \{1, ..., J\}$) that

$$P(|\mathbf{Y}_{\mathcal{I}}|=n) = \sum_{k \ge n} \frac{a_{|\boldsymbol{\theta}_{\mathcal{I}}|}(n)a_{|\boldsymbol{\theta}_{-\mathcal{I}}|}(k-n)}{a_{|\boldsymbol{\theta}|}(k)}P(|\mathbf{Y}|=k)$$
(16)

Moreover we obtain the convolution identity $\sum_{n=0}^{k} a_{|\boldsymbol{\theta}_{\mathcal{I}}|}(n) a_{|\boldsymbol{\theta}_{-\mathcal{I}}|}(k-n) = a_{|\boldsymbol{\theta}|}(k)$ and thus the last equation well defines the desired convolution damage distribution $\sim C_N(\boldsymbol{a}; |\boldsymbol{\theta}_{-\mathcal{I}}|, |\boldsymbol{\theta}_{-\mathcal{I}}|) \underset{N}{\wedge} \mathcal{L}(\psi).$

Proof of 2 and 3

$$P(\mathbf{Y}_{I} = \mathbf{y}_{I}, |\mathbf{Y}_{I}| = n) = P(\mathbf{Y}_{I} = \mathbf{y}_{I})\mathbb{1}_{\Delta_{n}}(\mathbf{y}_{I})$$

$$= \mathbb{1}_{\Delta_{n}}(\mathbf{y}_{I})\sum_{k\geq n}P(|\mathbf{Y}| = k)\sum_{\mathbf{y}_{-I}\in\Delta_{k-n}}P_{|\mathbf{Y}|=k}(\mathbf{Y} = \mathbf{y})$$

$$= \prod_{j\in I}a_{\theta_{j}}(y_{j})\mathbb{1}_{\Delta_{n}}(y_{I})\sum_{k\geq n}\frac{P(|\mathbf{Y}| = k)}{c_{\theta}(k)}\sum_{\mathbf{y}_{-I}\in\Delta_{k-n}}\prod_{j\in -I}a_{\theta_{j}}(y_{j})$$

$$P(\mathbf{Y}_{I} = \mathbf{y}_{I}, |\mathbf{Y}_{I}| = n) = \prod_{j\in I}a_{\theta_{j}}(y_{j})\mathbb{1}_{\Delta_{n}}(y_{I})\sum_{k\geq n}\frac{a_{|\theta_{-I}|}(k-n)}{a_{|\theta|}(k)}P(|\mathbf{Y}| = k)$$

Using equation 16 we obtain the conditional probability

$$P_{|\mathbf{Y}_{\mathcal{I}}|=n}(\mathbf{Y}_{\mathcal{I}}=\mathbf{y}_{\mathcal{I}})=\frac{1}{a_{|\boldsymbol{\theta}_{\mathcal{I}}|}(n)}\prod_{j\in\mathcal{I}}a_{\boldsymbol{\theta}_{j}}(y_{j})\mathbb{1}_{\Delta_{n}}(\mathbf{y}_{\mathcal{I}}),$$

and thus 2 holds. Remark that 1 and 2 imply 3 by definition of a splitting distribution.

Proof of 4 and 5

$$P_{\mathbf{Y}_{-I} = \mathbf{y}_{-I}}(\mathbf{Y}_{I} = \mathbf{y}_{I}) = P_{\mathbf{Y}_{-I} = \mathbf{y}_{-I}, |\mathbf{Y}_{I}| = |\mathbf{y}_{I}|}(\mathbf{Y}_{I} = \mathbf{y}_{I})P_{\mathbf{Y}_{-I} = \mathbf{y}_{-I}}(|\mathbf{Y}_{I}| = |\mathbf{y}_{I}|)$$

Since the sum |Y| is independent of the vector Y_{-I} given its sum $|Y_{-I}|$ it can be shown that

$$P_{Y_{-I} = y_{-I}}(Y_{I} = y_{I}) = P_{|Y_{I}| = |y_{I}|}(Y_{I} = y_{I})P_{|Y_{-I}| = |y_{-I}|}(|Y_{I}| = |y_{I}|)$$

Thanks to the result 2, the left part of this product is given by the singular convolution distribution. Remarking that $P_{|Y_{-I}|=|y_{-I}|}(|Y_{I}| = |y_{I}|) = P_{|Y|\geq a}(|Y| = a + |y_{I}|)$ with $a = |y_{-I}|$ the left part is given by the truncated and shifted distribution $TS_{a} \{ \mathcal{L}(\psi) \}$ and thus 4 holds. Remark that 3 and 4 imply 5.

Proof of corollary 2

Assume that $\mathcal{L}(\psi)$ is stable under the damage process $C_N(a; |\theta_I|, |\theta_{-I}|) \bigwedge_N (\cdot)$ for any subset $I \subset \{1, \ldots, J\}$. Thanks to the additivity of the convolution distribution, Theorem 1 can be applied. Using the property 3, it is easily seen that multivariate marginals are stable. The criterion 4 holds and the convolution splitting distribution is considered as a natural multivariate extension of $\mathcal{L}(\psi)$. In particular, $\mathcal{L}(\psi)$ is stable under $C_N(a; |\theta_j|, |\theta_{-j}|) \bigwedge_N (\cdot)$ and thus the univariate marginal follow $\mathcal{L}(\psi_j)$ for some $\psi_j \in \Psi$.

Proof of corollary 3

Let **Y** follow the non-singular version of an additive convolution distribution: $\mathbf{Y} \sim C_{\mathbf{A}_n}(a_{\theta}; \theta, \theta)$. It means that the completed vector $(\mathbf{Y}, n - |\mathbf{Y}|)$ follow the additive convolution $C_{\Delta_n^{J+1}}(a_{\theta}; \theta, \theta)$. Otherwise this singular distribution can seen as a particular splitting Dirac distribution, i.e., $C_{\Delta_n^{J+1}}(a_{\theta}; \theta, \theta) = C_{\Delta_N^{J+1}}(a_{\theta}; \theta, \theta) \wedge \mathbb{N}^{1}_n$. Thanks to the additivity, the Theorem 1 can be applied on the completed vector $(\mathbf{Y}, n - |\mathbf{Y}|)$ to describe the distribution of **Y** (property 3):

$$\begin{split} \mathbf{Y} &\sim C_{\Delta_N} \left(a_{\theta}; \boldsymbol{\theta} \right) \bigwedge_N \left\{ C_{N'}(a_{\theta}; |\boldsymbol{\theta}|, \boldsymbol{\theta}) \bigwedge_{N'} \mathbb{1}_n \right\}, \\ \Leftrightarrow \mathbf{Y} &\sim C_{\Delta_N} \left(a_{\theta}; \boldsymbol{\theta} \right) \bigwedge_N C_n(a_{\theta}; |\boldsymbol{\theta}|, \boldsymbol{\theta}). \end{split}$$

Proof of equality (3)

Using the Corollary 3 with $a_{\theta}(y) = \theta^{y}/y!$ we obtain for $\theta \in (0, \infty)^{J}$ and $\gamma \in (0, \infty)$

$$\mathcal{M}_{\Delta_{N}}\left(\boldsymbol{\theta}\right)\wedge\mathcal{B}_{n}\left(|\boldsymbol{\theta}|,\boldsymbol{\gamma}\right)=\mathcal{M}_{\boldsymbol{A}_{n}}\left(\boldsymbol{\theta},\boldsymbol{\gamma}\right).$$

Denoting by $\pi = \frac{1}{|\theta|} \cdot \theta$, $p = \frac{|\theta|}{|\theta|+\gamma}$ and $\pi^* = \frac{1}{|\theta|+\gamma} \cdot \theta$ and using the proportionality we obtain equivalently

$$\mathcal{M}_{\Delta_{N}}(\boldsymbol{\pi}) \underset{N}{\wedge} \mathcal{B}_{n}(\boldsymbol{\rho}, 1-\boldsymbol{\rho}) = \mathcal{M}_{\boldsymbol{\Delta}_{n}}(\boldsymbol{\pi}^{*}, 1-|\boldsymbol{\pi}^{*}|).$$

The notation of the binomial and the non-singular multinomial are then simplified by letting aside the last parameter without loss of generality, i.e. we have $\mathcal{M}_{\Delta_N}(\pi) \underset{N}{\wedge} \mathcal{B}_n(p) = \mathcal{M}_{\blacktriangle_n}(\pi^*)$. Finally remarking that $\pi^* = p \cdot \pi$ we obtain the desired result.

B | REMARKABLE CONTINUOUS UNIVARIATE DISTRIBUTION

Let us recall the definition of the (generalized) beta distribution with positive real parameters c, α and b, denoted by β_c (a, b). Its probability density function described by Whitby (1972) is given by

$$f(x) = \frac{1}{B(a,b)} \frac{x^{a-1} (c-x)^{b-1}}{c^{a+b-1}} \cdot \mathbb{1}_{(0,c)}(x).$$

Note that Z = dX with $d \in (0, \infty)$ and $X \sim \beta_c(a, b)$ implies that $Z \sim \beta_{cd}(a, b)$. The parameter c of the beta distribution can thus be interpreted as a rescaling parameter of the standard beta distribution. By convention the standard beta distribution (i.e., defined with c = 1) will be denoted by $\beta(a, b)$.

Let us introduce the definition of the (generalized) beta square distribution with parameters $(a_1, b_1, a_2, b_2) \in (0, \infty)^4$ and $c \in (0, \infty)$, denoted by $\beta_c^2(a_1, b_1, a_2, b_2)$, as the product of the two independent beta distributions $\beta(a_1, b_1)$ and $\beta(a_2, b_2)$ normalized on (0, c); see Dunkl (2013) for details. It is named the standard beta square distribution when c = 1and denoted by $\beta^2(a_1, b_1, a_2, b_2)$. More generally the product of *m* beta distributions could be defined.

C | REMARKABLE DISCRETE UNIVARIATE DISTRIBUTIONS

C.1 | Power series distributions

Let $(b_y)_{y \in \mathbb{N}}$ be a non-negative real sequence such that the series $\sum_{y \ge 0} b_y \theta^y$ converges toward $g(\theta)$ for all $\theta \in D = (0, R)$, where R is the radius of convergence. The discrete random variable Z is said to follow a power series distribution if for all $y \in \mathbb{N}$

$$P(Y = y) = \frac{b_y \theta^y}{g(\theta)},$$

and is denoted by $Y \sim PSD\{g(\theta)\}$. Several usual discrete distributions fall into the family of power series distributions:

- **1.** The Poisson distribution $\mathcal{P}(\lambda)$ with $b_y = 1/y!$, $\theta = \lambda$, $g(\theta) = e^{\theta}$ and $D = (0, \infty)$.
- **2.** The binomial distribution $\mathcal{B}_n(p)$ with $b_y = \binom{n}{y} \mathbf{1}_{y \le n}, \theta = p/(1-p), g(\theta) = (1+\theta)^n$ and $D = (0, \infty)$.
- **3.** The negative binomial distribution $\mathcal{NB}(r, p)$ with $b_y = \binom{r+y-1}{y}, \theta = p, g(\theta) = (1-\theta)^{-r}$ and D = (0, 1).
- 4. The geometric distribution $\mathcal{G}(p)$ with $b_y = \mathbf{1}_{y \ge 1}, \theta = 1 p, g(\theta) = \theta/(1 \theta)$ and D = (0, 1).
- 5. The logarithmic series distribution $\mathcal{L}(\rho)$ with $b_y = \mathbf{1}_{y \ge 1} 1/y$, $\theta = \rho$, $g(\theta) = -\ln(1-\theta)$ and D = (0, 1).

When the support is a subset of \mathbb{N} , the b_y values can be weighted by an indicator function as for binomial, geometric and logarithmic distributions. The b_y must be independent of θ but they may depend on other parameters as for binomial and negative binomial distributions.

Zero modified logarithmic series Johnson et al. (1997) The discrete variable Y is said to follow a zero modified logarithmic series distribution with parameter $\omega \in [0, 1)$ and $p \in (0, 1)$ if the its probabilities are given by

$$P(Y = 0) = \omega,$$

 $P(Y = y) = \frac{(1 - \omega)p^y}{-y \ln(1 - p)}, y \ge 1$

This distribution will be denoted by $\mathcal{L}(p, \omega)$. Note that if $\omega = 0$ this is the logarithmic series distribution: $\mathcal{L}(p, 0) = \mathcal{L}(p)$.

C.2 | Beta compound distributions

Usual characteristics of the standard beta binomial (Tripathi et al., 1994), standard beta negative binomial - also described by Xekalaki (1981) as the univariate generalized waring distribution (UGWD) - and the beta Poisson distributions (Gurland, 1958) are first recalled in Table 12. Then we introduce these beta compound distributions in a general way, i.e. using the generalized beta distribution (see Appendix B). For the Poisson case we obtain the same distribution since $\mathcal{P}(\lambda p) \stackrel{\wedge}{}_{p} \beta(a, b) = \mathcal{P}(\theta) \stackrel{\wedge}{}_{\theta} \beta_{\lambda}(a, b)$. The two other case lead us to new distributions (13 for usual characteristics). Remark that if $\pi = 1$ then, the generalized beta binomial (resp. generalized beta negative binomial) turns out to be the standard beta binomial (resp. standard negative binomial distribution). In opposition, if $\pi < 1$, the non-standard beta binomial distribution (is obtained.

Generalized beta binomial distribution

Let $n \in \mathbb{N}$, $a \in (0, \infty)$, $b \in (0, \infty)$ and $\pi \in (0, 1)$ and consider the compound distribution $\mathcal{B}_n(p) \bigwedge_p \beta_{\pi}(a, b)$ denoted by $\beta_{\pi} \mathcal{B}_n(a, b)$. Considering π as a rescaling parameter, we have $\beta_{\pi} \mathcal{B}_n(a, b) = \mathcal{B}_n(\pi p) \bigwedge_p \beta(a, b)$. Moreover, using the pgf of the binomial distribution in equation (8), it can be shown that $\mathcal{B}_n(\pi p) = \mathcal{B}_N(\pi) \bigwedge_N \mathcal{B}_n(p)$. Finally, using the Fubini theorem we obtain

$$\begin{split} \beta_{\pi} \mathcal{B}_{n}(a,b) &= \left\{ \mathcal{B}_{N}(\pi) \bigwedge_{N} \mathcal{B}_{n}(p) \right\} \bigwedge_{p} \beta(a,b), \\ &= \mathcal{B}_{N}(\pi) \bigwedge_{N} \left\{ \mathcal{B}_{n}(p) \bigwedge_{p} \beta(a,b) \right\}, \\ \beta_{\pi} \mathcal{B}_{n}(a,b) &= \mathcal{B}_{N}(\pi) \bigwedge_{N} \beta \mathcal{B}_{n}(a,b) \,. \end{split}$$

This is a binomial damage distribution whose the latent variable N follows a standard beta binomial distribution. The equation (8) can thus be used to compute the probability mass function. The y^{th} derivative of the pgf of the standard beta binomial distribution is thus needed

$$G_N^{(y)}(s) = \frac{(b)_n}{(a+b)_n} \frac{(-n)_y(a)_y}{(-b-n+1)_y} {}_2F_1\left\{(-n+y,a+y); -b-n+1+y; s\right\}$$

obtained by induction on $y \in \mathbb{N}$. The moments are obtained with the total law of expectation and variance given the latent variable N of the binomial damage distribution. In the same way, we obtain the pgf as $G_Y(s) = G_N(1 - \pi + \pi s)$. A similar proof holds for the generalized beta negative binomial case.

Generalized beta square compound distributions

It is also possible to define the (generalized) beta square distribution, as the product of two independent beta distributions (Dunkl, 2013), and then define the (generalized) beta square compound distributions.

- The standard beta square binomial distribution is defined as $\mathcal{B}_n(p) \wedge \beta^2(a_1, b_1, a_2, b_2)$ and denoted by $\beta^2 \mathcal{B}_n(a_1, b_1, a_2, b_2)$.
- The standard beta square negative binomial distribution is defined as $N\mathcal{B}(r, p) \underset{p}{\wedge} \beta^2(a_1, b_1, a_2, b_2)$ and denoted by $\beta^2 N\mathcal{B}(r, a_1, b_1, a_2, b_2)$.
- The generalized beta square binomial distribution is defined as $\mathcal{B}_n(p) \wedge \beta_{\pi}^2(a_1, b_1, a_2, b_2)$ and denoted by $\beta_{\pi}^2 \mathcal{B}_n(a_1, b_1, a_2, b_2)$

- The generalized beta square negative binomial distribution is defined as NB(r, p) ∧ β²_p(a₁, b₁, a₂, b₂) and denoted by β²_πNB(r, a₁, b₁, a₂, b₂)
- The beta square Poisson distribution is defined as $\mathcal{P}(\theta) \wedge_{\beta} \beta_{\lambda}^{2}(a_{1}, b_{1}, a_{2}, b_{2})$ and denoted by $\beta_{\lambda}^{2} \mathcal{P}(a_{1}, b_{1}, a_{2}, b_{2})$.

D | REPRODUCIBILITY

The source code (written in C++ and Python) used for the inference of splitting distributions is available on GitHub (https://github.com/StatisKit) and binaries can be installed using the Conda package management system ((http://conda.pydata.org)). Refers to the documentation for more information ((http://statiskit.rtfd.io)).

Our analyses performed with the *Python* interface or *R* packages is available in the Jupyter notebook format as supplementary materials and can be reproduced using the Docker (Merkel, 2014) image statiskit/FPD18 (see https://hub.docker.com/r/statiskit/FPD18 for image and the documentation for more information).

Name	Standard beta binomial	Standard beta negative binomial	beta Poisson
Definition	${\mathcal B}_n(p) \stackrel{\wedge}{ ho} eta(a,b)$	$N\mathcal{B}\left(r,p ight)\stackrel{\wedge}{ ho}\mathcal{B}\left(a,b ight)$	$\mathcal{P}\left(\lambda p ight) \mathop{\wedge}\limits_{p} oldsymbol{eta}\left(a,b ight)$
Notation	$eta \mathcal{B}_n(a,b)$	$\beta N \mathcal{B}(r,a,b)$	$eta \mathcal{P}_{\lambda}(a,b)$
Re-parametrization		UGWD(r, b, a)	
Supp(Y)	$\{0,1,\ldots,n\}$	Z	Z
P(Y = y)	$\frac{(b)_n}{(a+b)_n} \frac{(-n)_y(a)_y}{(-b-n+1)_y} \frac{1}{y!}$	$rac{(a)_b}{(a+r)_b} rac{(r)y(b)y}{(r+a+b)y} rac{1}{y!} 11$	$P(Y = y) = \frac{(a)_{Y}}{(a+b)_{Y}} \frac{\lambda^{Y}}{y^{T}} \left[F_{1}(a+y;a+b+y;-\lambda) \right]$
E(Y)	$n \frac{a}{a+b}$	$r \frac{b}{a-1}$ 12	$\lambda \frac{a}{a+b}$
V(Y)	$n \frac{ab(a+b+n)}{(a+b)^2(a+b+1)}$	$r \frac{b(a+r-1)(a+b-1)}{(a-1)^2(a-2)}$ 13	$\lambda \frac{a}{a+b} \left\{ 1 + \lambda \frac{b}{(a+b)(a+b+1)} \right\}$
$G_{Y}(s)$	$\frac{(b)_n}{(a+b)_n} _2F_1\left\{(-n,a); -b-n+1; s\right\} \qquad \frac{(a)_r}{(a+b)_r} _2F_1\left\{(r,b); r+a+b; s\right\}$	$\frac{(a)_r}{(a+b)_r} \ 2F_1\left\{(r,b); r+a+b; s\right\}$	$_{1}F_{1}\{a; a + b; \lambda(s - 1)\}$
TABLE 12 Usual ch	TABLE 12 Usual characteristics of the standard beta compound binomial, negative binomial and Poisson distributions.	mpound binomial, negative binomial	and Poisson distributions.

Name	Generalized beta binomial	Generalized beta negative binomial
Definition	Definition $\mathcal{B}_{n}(\rho) \stackrel{\wedge}{\rho} \beta_{\pi}(a, b)$	$N\mathcal{B}\left(r,p ight) \stackrel{\wedge}{ ho} eta_{\pi}\left(a,b ight)$
Notation	$eta_{\pi} {\mathcal B}_n(a,b)$	$eta_{\pi}N\mathcal{B}\left(r,a,b ight)$
Supp(Y)	$\{0,1,\ldots,n\}$	Z
P(Y = y)	$\frac{(b)_n}{(a+b)_n}\frac{(-n)_y(a)_y}{(-b-n+1)_y}\frac{\pi^y}{y!}2F_1\left\{(-n+y,a+y);-b-n+1+y;1-\pi\right\} \\ \frac{(a)_r}{(a+b)_n}\frac{(r)_y(b)_y}{(r+a+b)_y}\frac{\pi^y}{y!}2F_1\left\{(r+y,b+y);r+a+b+y;1-\pi\right\} \\ \frac{(b)_n}{(a+b)_n}\frac{(b)_n}{(b+b)_n}\frac{(b)_n}{y!}2F_1\left\{(r+y,b+y);r+a+b+y;1-\pi\right\} \\ \frac{(b)_n}{(a+b)_n}\frac{(b)_n}{(b$	$\frac{(a)_r}{(a+b)_r}\frac{(r)_y(b)_y}{(r+a+b)_y}\frac{\pi^y}{y!}2F_1\left\{(r+y,b+y);r+a+b+y;1-\pi\right\}$
E(Y)	$n\pi \frac{a}{a+b}$	$r\pi \frac{b}{a-1}$ 14
V(Y)	$n\pi \frac{a}{a+b} \left\{ \pi \frac{b(a+b+n)}{(a+b)(a+b+1)} + 1 - \pi \right\}$	$r \pi \frac{b}{a-1} \left\{ \pi \frac{(a+r-1)(a+b-1)}{(a-2)(a-1)} + 1 - \pi \right\} $ ¹⁵
$G_{\gamma}(s)$	$rac{(b)_n}{(a+b)_n} _2F_1\left\{(-n,a); -b-n+1; 1+\pi(s-1) ight\}$	$\frac{(a)_r}{(a+b)_r} _2F_1\left\{(r,b); r+a+b; 1+\pi(s-1)\right\}$

ns
Ë
pq
str
ij
ia.
j
Ë.
еþ
:≦
ga
ne
eta
þ
ed
aliz
E.
gen
60 (1)
Ę,
рц
a
mia
0
pi,
ta
þe
ed
Ē
era
ene
š
the
Ĵ
S
isti
eri
act
ar
£
ual
٦SL
2
e
-
۳
B
₹
-