Weakly-supervised Dictionary Learning

Zeyu You, Student member, IEEE, Raviv Raich, Senior Member, IEEE,

Xiaoli Z. Fern, Member, IEEE, and Jinsub Kim, Member, IEEE, *

Abstract—We present a probabilistic modeling and inference framework for discriminative analysis dictionary learning under a weak supervision setting. Dictionary learning approaches have been widely used for tasks such as low-level signal denoising and restoration as well as high-level classification tasks, which can be applied to audio and image analysis. Synthesis dictionary learning aims at jointly learning a dictionary and corresponding sparse coefficients to provide accurate data representation. This approach is useful for denoising and signal restoration, but may lead to sub-optimal classification performance. By contrast, analysis dictionary learning provides a transform that maps data to a sparse discriminative representation suitable for classification. We consider the problem of analysis dictionary learning for timeseries data under a weak supervision setting in which signals are assigned with a global label instead of an instantaneous label signal. We propose a discriminative probabilistic model that incorporates both label information and sparsity constraints on the underlying latent instantaneous label signal using cardinality control. We present the expectation maximization (EM) procedure for maximum likelihood estimation (MLE) of the proposed model. To facilitate a computationally efficient E-step, we propose both a chain and a novel tree graph reformulation of the graphical model. The performance of the proposed model is demonstrated on both synthetic and real-world data.

Index Terms—weakly-supervision learning, convolutive analysis dictionary, chain inference, tree inference.

I. INTRODUCTION

Synthesis dictionary learning, in which the dictionary and a corresponding sparse representation are jointly learned from data, aims at minimizing a reconstruction error. An overcomplete synthesis dictionary learning with sparse coding is introduced in [1]. Various state-of-the-art approaches have been introduced to solve the dictionary learning problem including K-SVD [2], matrix factorization [3], Lagrangian dual gradient descent and feature-sign search [4]. For audio or spectral image analysis, convolutive dictionary learning has been proposed [5]–[7]. Analysis dictionary learning and transform learning offer an alternative to dictionary learning [8], [9], which produces a sparsified outcome after applying the analysis dictionary to the original data. As stated in [8], the analysis approach shows a significant advantage over synthesis and other denoising approach in terms of signal recovery for random, piecewise-constant and natural signal data. Having linear dependencies between sets of rows in the dictionary improves the recovery quality of the pursuit algorithm. The linear dependencies can be incorporated by forcing sparse and zero-mean rows during the training. Both synthesis and analysis dictionary learning are used for solving problems such as reconstruction, denoising, and sparse coding. However, without an additional supervision component, such methods have been reported to perform sub-optimally in classification tasks [10]. This is due to the fact that both approaches aim at reconstruction rather than classification. Nevertheless, both approaches can be applied to classification by modifying the objective to include a label fit term that renders the learned dictionary as discriminative as possible. A more detailed discussion on supervised learning approaches is provided in subsection II-C.

In this paper, we consider a weak-supervision setting for analysis dictionary learning that is suitable for classification. In the weak-supervision setting, for each data portion containing multiple data points, a label set describing the classes present or absent is provided while the individual label of each instance remains unavailable. A motivating example for this setting is the problem of in-situ bio-acoustic monitoring, where audio recordings of varying signal-to-noise ratio (SNR) are collected by unattended microphones. Even in fairly short intervals, it is common to have multiple simultaneous vocalizations from multiple species in addition to other noise sources such as wind, rain, stream, and nearby vehicles. Consequently, intervals of audio data are associated with multiple class labels. Since the audio signals are multi-labeled at the interval level, the precise location and class of each pattern contained in the signal are unknown. Hence, isolating an individual pattern and assigning the appropriate label as a training example in the traditional supervised learning setting is not trivial.

Discriminative dictionary learning approaches have been considered when the full label information is available, i.e. each data example is associated with a label (binary or multiclass) [11], [12]. For weakly-supervised setting, learning a dictionary given a set of observed signals/images and their binary labels has been considered where non-convolutive, synthesis dictionary learning approaches are introduced [13]– [15]. To the best of our knowledge, such approaches cannot be easily extended to the convolutive analysis dictionary learning setting.

This work focuses on dictionary learning under weak supervision, where we learn a dictionary given a set of signals and their label sets. Focusing on time-series, we propose an algorithm for weakly-supervised convolutive analysis dictionary learning. Our contributions are as follows. (i) We develop a novel discriminative probabilistic model for analysis dictionary learning under the *weak-supervision setting*. (ii) We present an alternative approach for cardinality (or sparsity) constraints

^{*}All authors are with the School of Electrical Engineering and Computer Science, Oregon State University, Corvallis, OR, 97331-5501, USA e-mail:{youz,raich,xfern,kimjinsu}@oregonstate.edu. This work is partially supported by the National Science Foundation grants CCF-1254218, DBI-1356792 and IIS-1055113.

as implicit observations in a graphical model as opposed to commonly used norm regularization. This approach allows for localization of the patterns-of-interest. (iii) We introduce a novel framework for efficient message passing using a reformulation of the proposed graphical model both as a chain and as a tree. This reformulation yields a near-linear exact probability calculation that alleviates the need for approximate inference. Our preliminary work on this topic was introduced in [16].¹

II. BACKGROUND AND RELATED WORK

A. Generative synthesis dictionary learning

In synthesis dictionary learning [1], [2], [17], the goal is to simultaneously find a dictionary and corresponding coefficients to represent a set of n signals $\mathbf{x}_1, \mathbf{x}_2, \ldots, \mathbf{x}_n \in \mathbb{R}^m$. A dictionary is a collection of atoms $\mathbf{D} = [\mathbf{d}_1^T, \ldots, \mathbf{d}_K^T]^T$, where $\mathbf{d}_k \in \mathbb{R}^m$ is the *k*th dictionary atom (or word). The *i*th signal can be approximated by a linear combination over the dictionary \mathbf{D} by

$$\mathbf{x}_i \approx \mathbf{D} \boldsymbol{\alpha}^i = \sum_{k=1}^K \mathbf{d}_k \alpha_k^i, \quad \text{for } i = 1, 2, \dots, n,$$

where $\alpha^i = [\alpha_1^i, \dots, \alpha_K^i]^T$ is the coefficient vector associated with the *i*th signal. Synthesis dictionary learning is typically formulated as an optimization problem, where the goal is to find **D** and sparse coefficients $\{\alpha^i\}_{i=1}^n$ that minimize the reconstruction error.

Convolutive dictionary learning is often considered [18], [19] for time invariant signals such as speech and audio. In convolutive dictionary learning, the *i*th signal \mathbf{x}_i is assumed to be formed by combining the convolution of dictionary words $\mathbf{d}_1, \ldots, \mathbf{d}_K$, where $\mathbf{d}_k \in \mathbb{R}^m$, with their corresponding sparse activation signals $\alpha_1^i, \ldots, \alpha_K^i$:

$$\mathbf{x}_i pprox \sum_{k=1}^{K} \mathbf{d}_k * \boldsymbol{\alpha}_k^i, \quad \text{for } i = 1, 2, \dots n.$$

In this approach, a signal may contain multiple time-shifted copies of the same dictionary signal, convolutive dictionary learning eliminates the need to use additional dictionary words to model multiple shifts of the same dictionary word. The joint recovery of the dictionary and the sparse activation signals can be achieved by minimizing the reconstruction error subject to sparsity constraints on the activation signals.

B. Analysis dictionary learning

In analysis dictionary learning [8], [9], given a signal \mathbf{x}_i , we are looking for an analysis dictionary $\mathbf{W} = [\mathbf{w}_1, \mathbf{w}_2, \dots, \mathbf{w}_K] \in \mathbb{R}^{m \times K}$ and an estimated noiseless signal \mathbf{x}'_i ($\mathbf{x}_i \approx \mathbf{x}'_i$) such that the resulting analyzed signal

$$\mathbf{W}^T \mathbf{x}'_i = [\mathbf{w}_1^T \mathbf{x}'_i, \mathbf{w}_2^T \mathbf{x}'_i, \dots, \mathbf{w}_K^T \mathbf{x}'_i]^T$$

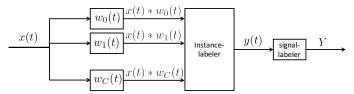


Figure 1: An illustration of the setting of weakly supervised analysis dictionary learning

is sparse. For a noisy signal model, the analysis dictionary learning can be formulated as minimizing a quadratic error between all \mathbf{x}_i 's and \mathbf{x}'_i 's subject to the resulting analyzed signals are sparse.

Convolutive analysis dictionary learning convolves the analysis dictionary W with estimated noiseless signals $\mathbf{x}'_1, \mathbf{x}'_2, \ldots, \mathbf{x}'_n$ so that the resulting signals $\mathbf{w}_1 * \mathbf{x}'_1, \ldots, \mathbf{w}_K * \mathbf{x}'_1, \ldots, \mathbf{w}_1 * \mathbf{x}'_n, \ldots, \mathbf{w}_K * \mathbf{x}'_n$ are sparse [20], [21].

C. Discriminative dictionary learning

Several approaches have been proposed for dictionary learning in the presences of labels. For supervised dictionary learning, the following approaches have been proposed: (i) Learn one dictionary per class [22]–[26]; (ii) Prune large dictionaries [27], [28]; (iii) Jointly learn dictionary and classifier [11], [29]–[31]; (iv) Embed class labels into the learning of sparse coefficients [32]–[36], and (v) Learn a histogram of dictionary elements over signal constituents [23], [37]–[43].

For weakly supervised dictionary learning, several max margin based, non-convolutive, synthesis dictionary learning approaches are proposed [13]–[15]. Other approaches propose to learn a discriminative synthesis dictionary by fully exploiting visual attribute correlations rather than label priors [44], [45]. In our preliminary work [16], a convolutive analysis dictionary learning approach under weak-supervision has been proposed. Here, we expand on the approach of [16]. We simplify the previous graphical model and re-derive all formulations. In addition, we propose a novel inference approach with a tree reformulation of the graphical model allowing for a near linear processing time of the probabilistic calculations.

III. PROBLEM FORMULATION AND SOLUTION APPROACH

Throughout the paper, we denote signals in lower case, e.g., x(t) or y(t). Similarly, we use lower case letters to represent indexes such as *i* or *j*. For simplicity, we omit the dependence on time for signals, e.g., we also use *x* to denote signal x(t). In some cases, we use the time-evaluation operator $|_t$ to denote evaluation of a signal at time *t*, e.g., $x|_t = x(t)$. We denote vectors by boldfaced lower case, e.g., **x** or **y**. We use upper case letters to denote sets, e.g., *Y*, or constants such as *C*. All signals in this paper are assumed to be in discrete time. Consequently, we use the convolution operator * to denote discrete time convolution $w * x|_t = \sum_{u=-\infty}^{\infty} x(t-u)w(u)$.

A. Problem statement

In the sparsity-driven setting of *convolutive analysis dictionary learning*, we are given a set of discrete-time signals $\{x_1, x_2, \ldots, x_N\}$ and look for an analysis dictionary

¹The model in this paper provides a simplification of the model in [16] to make the new model elegant and clear. We present the derivations in the new model in detail in this paper. Additionally, a novel tree reformulation of the graphical model (unavailable in [16]) is provided in this paper. Thirdly, due to the modeling variation, all derivations have been redone. Results on both synthetic dataset and real-world datasets are new as well.

 $\{w_1, w_2, \ldots, w_C\}$ such that for each $n \in \{1, 2, \ldots, N\}$, each analysis signal of x_n in $\{w_1 * x_n, w_2 * x_n, \ldots, w_C * x_n\}$ is sparse [20], [21]. Without loss of generality, we assume that the support of x_n is included in $\{0, \ldots, T_n - 1\}$, i.e., $x_n(t) = 0$ if $t \notin \{0, \ldots, T_n - 1\}$.

In the *fully-supervised setting*, for each x_n , a potentially sparse time-instance label signal y_n is provided and the observed data is of the form $\{(x_1, y_1), (x_2, y_1), \ldots, (x_N, y_N)\}$. The signal y_n can be viewed as a fine-grain label indicating the presence of particular class patterns at each point in time. In this setting, location of a pattern from a given class can be used to extract examples for that class to train a classifier.

In the weak supervision setting, y_n is unknown and we are interested in learning a discriminative version of the convolutive analysis dictionary given the observed data. Under this setting, every signal x_n is accompanied with a single label set Y_n containing the classes that are present in signal x_n , e.g., $Y_n = \{2, 6\}$ if x_n contains patterns from only classes 2 and 6. Hence the data provided in our setting is of the form $\{(x_1, Y_1), (x_2, Y_2), \dots, (x_N, Y_N)\}$. Our goal in this setting, is two-fold: (i) to develop a time-instance-level classifier that predicts the latent label signal y(t) value for a previously unseen signal x(t) based on training data \mathcal{D} ; and (ii) to develop a signal-level classifier that predicts the label set Y for a previously unseen signal x(t) based on training data \mathcal{D} . We proceed with the proposed formulation of this problem using a probabilistic model approach.

B. Probabilistic graphical model

To solve the weakly-supervised dictionary learning problem, we present a probabilistic model for learning a discriminative convolutional dictionary. We begin by introducing the convolution used in our model and proceed with a graphical representation of the proposed discriminative convolutional dictionary learning model.

Convolutional model: To simplify the exposition of the model using vectors instead of signals, we convert each signal x_n to a set of $T_n + T_w - 1$ vectors such that each vector is a T_w width windowed portion of the signal. For simplicity, we assume T_w to be odd and denote $\Delta = (T_w - 1)/2$. This notation allows us to replace the convolution $w_c * x_n |_t$ with $\mathbf{w}_c^T \mathbf{x}_{nt}$ for $t = -\Delta, -\Delta + 1, \dots, T_n - 1 + \Delta$ such that

$$x_n * w_c \mid_t = \sum_{\tau = -\Delta}^{\Delta} x_n (t - \tau) w_c(\tau) = \mathbf{x}_{nt}^T \mathbf{w}_c,$$

where $\mathbf{x}_{nt} \in \mathbb{R}^{T_w}$ is defined as

$$\mathbf{x}_{nt} = [x_n(t+\Delta), x_n(t+\Delta-1), \dots, x_n(t-\Delta)]^T,$$

and $\mathbf{w}_c \in \mathbb{R}^{T_w}$ is given by

$$\mathbf{w}_c = [w_c(-\Delta), w_c(-\Delta+1), \dots, w_c(\Delta)]^T.$$

The aforementioned one-dimensional signal model can be extended to a *two-dimensional* signal model in which convolution analysis dictionary is applied only on the time dimension. In the two-dimensional setting, x_n denotes $x_n(f, t)$ and the *c*th analysis dictionary word signal w_c denotes $w_c(f, t)$. Using a 2-D window with size $F \times T_w$, the analysis signal $x_n * w_c$ with the time-convolution of the two signal is given by

$$x_n * w_c \mid_t = \sum_{f=1}^F \sum_{\tau = -\Delta}^{\Delta} x_n(f, t - \tau) w_c(f, \tau) = \mathbf{x}_{nt}^T \mathbf{w}_c,$$

where each windowed portion of the signal is

$$\mathbf{x}_{nt} = [x_n(1, t + \Delta), x(1, t + \Delta - 1), \dots, x(F, t - \Delta)]^T,$$

and

$$\mathbf{w}_c = [w_c(1, -\Delta), w_c(1, -\Delta + 1), \dots, w_c(F, \Delta)]^T$$

While it is possible to develop a model that can handle boundary effects, such models are not time-invariant and hence may not benefit from the simplicity of the convolutional model.

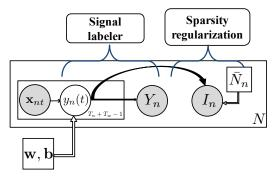


Figure 2: The proposed graphical model for WSCADL

1) Model assumptions: To develop our model, we introduce additional assumptions to the aforementioned setting to explain the link between the analysis result and the signal label. Specifically, we assume that

A.1 Convolutive instance labeler: for each signal x_n , a hidden discrete-value label signal $y_n(t) \in \{0, 1, \ldots, C\}$ is produced given only the analysis result at time t, i.e., the probability $P(y_n(t) = c|x_n)$ depends on signal x_n only through $[w_0 * x_n \mid_t, w_1 * x_n \mid_t, \ldots, w_C * x_n \mid_t]$, the analysis result evaluated at time t:

$$P(y_n(t) = c | x_n) = f_c(w_0 * x_n |_t, \dots, w_C * x_n |_t)$$

for c = 0, 1, ..., C, where f_c is an arbitrary multivariate function such that $f_c : \mathbb{R}^{C+1} \to [0, 1]$ and $\sum_c f_c = 1$. **A.2 Sparse instance label signals:** the instance label signal y_n is sparse with the number of nonzero values at most \bar{N}_n :

is sparse with the number of nonzero values at most
$$N_n$$
:
 $T_n-1+\Delta$

$$\sum_{t=-\Delta}^{n-1} \mathbb{I}(y_n(t) \neq 0) \le \bar{N}_n.$$

A.3 Signal label union assumption: the signal label Y_n is produced by taking the union of all the nonzero values of y_n

$$Y_n = \bigcup_{\substack{t=-\Delta,\\y_n(t)\neq 0}}^{T_n-1+\Delta} \{y_n(t)\}$$

Note that this assumption makes it is possible to have an empty signal label set in the case that all instantaneous labels are zero and no positive class is associated with any time instance. For simplicity, we remove the braces of $y_n(t)$ and change to $y_n(t)$ to represent a set of union of time instances.

2) Model description: The probabilistic graphical model for the weakly-supervised convolutive analysis dictionary learning (WSCADL) is shown in Figure 2, in which, our target is to estimate the model parameters $\mathbf{w} = [\mathbf{w}_0^T, \mathbf{w}_1^T, \dots, \mathbf{w}_C^T]^T$ and $\mathbf{b} = [b_0, b_1, \dots, b_C]^T$. As explained earlier, the latent label signal at time t given by $y_n(t)$ depends on the entire signal x_n through the convolution $w_c * x_n$ for $c = 0, 1, \dots, C$ evaluated at time t and hence through signal window \mathbf{x}_{nt} . The probabilistic model for $y_n(t)$ follows the multinomial logistic regression model given by:

$$P(y_n(t) = c | x_n; \mathbf{w}, \mathbf{b}) = \frac{e^{\mathbf{w}_c^T \mathbf{x}_{nt} + b_c}}{\sum_{u=0}^C e^{\mathbf{w}_u^T \mathbf{x}_{nt} + b_u}}, \qquad (1)$$

for c = 0, 1, ..., C, where \mathbf{w}_c is the *c*th analysis word and b_c is a scalar bias term for the logistic regression model.

To encode the notion of sparsity in the instance label $y_n(t)$, we introduce class 0 following the novel class concept of [46]. To integrate a constraint on the number of non-zero instances in the *n*th signal (i.e., the sparsity of $y_n(t)$) into our probability model, we introduce the latent random variable I_n , an indicator that takes the value 1 if the number of nonzero $y_n(t)$ is less than or equal a sparsity upper bound \bar{N}_n and zero otherwise. We treat \bar{N}_n as a tuning (or hyper-) parameter of the graphical model. The smaller the value of \bar{N}_n , the sparser the label signal $y_n(t)$ is. The probability model for sparsity indicator I_n of label signal y_n is given by

$$P(I_n = 1 | y_n; \bar{N}_n) = \mathbb{I}_{(\sum_{t=-\Delta}^{T_n - 1 + \Delta} \mathbb{I}(y_n(t) \neq 0) \le \bar{N}_n)}.$$
 (2)

Using this notation, the sparsity constraint can be encoded as observing $I_n = 1$.

Since the class 0 is not represented in the signal label set, to obtain the signal label Y_n from $y_n(-\Delta), \ldots, y_n(T_n - 1 + \Delta)$, we consider two possibilities. First, if the label signal $y_n(t)$ does not contain zeros then we expect $Y_n = \bigcup_t \{y_n(t)\}$. Alternatively, if the label signal $y_n(t)$ contains zeros then we expect $Y_n \cup \{0\} = \bigcup_t \{y_n(t)\}$. Consequently, the corresponding probabilistic model for the signal label Y_n is given by:

$$P(Y_n|y_n) = \mathbb{I}_{(Y_n = \bigcup_{t=-\Delta}^{T_n - 1 + \Delta} \{y_n(t)\})} + \mathbb{I}_{(Y_n \cup \{0\} = \bigcup_{t=-\Delta}^{T_n - 1 + \Delta} \{y_n(t)\})}.$$
(3)

C. Model parameter estimation

Given the parametric representation of our proposed model it is natural to consider estimating the model parameter using a maximum likelihood estimation (MLE). Since the model contains hidden variables, we adopt an expectation-maximization (EM) framework to facilitate the MLE estimator. We continue with the derivation of the complete and incomplete data likelihood.

1) Complete and incomplete data likelihood: Define the observed data as $\mathcal{D} = \{\mathcal{X}, \mathcal{Y}, I_1 = 1, \dots, I_N = 1\}$, the hidden data as $\mathcal{H} = \{y_1, \dots, y_N\}$, the unknown parameters as $\boldsymbol{\theta} = [\mathbf{w}^T, \mathbf{b}^T]^T$, and the tuning parameters as $\boldsymbol{\phi} = [\bar{N}_1, \dots, \bar{N}_N]^T$.

According to the graphical model shown in Figure 2, the complete data likelihood $P(\mathcal{D}, \mathcal{H}; \theta, \phi)$ is computed as

$$P(\mathcal{X})\prod_{n=1}^{N} \underbrace{\left[\mathbb{I}_{\left(Y_{n}=\bigcup_{t=-\Delta}^{T_{n}-1+\Delta}\left\{y_{n}(t)\right\}\right)}^{P\left(Y_{n}|y_{n}\right)} + \mathbb{I}_{\left(Y_{n}\cup\left\{0\right\}=\bigcup_{t=-\Delta}^{T_{n}-1+\Delta}\left\{y_{n}(t)\right\}\right)}\right]}^{P\left(y_{n}|x_{n};\mathbf{w},\mathbf{b}\right)}}_{\underbrace{\mathbb{I}_{\left(\sum_{t=-\Delta}^{T_{n}-1+\Delta}\mathbb{I}\left(y_{n}(t)\neq0\right)\leq\bar{N}_{n}\right)}^{T_{n}-1+\Delta}}_{\mathbb{I}_{\left(y_{n}(t)\neq0\right)\leq\bar{N}_{n}\right)}}\prod_{t=-\Delta}^{T_{n}-1+\Delta}P\left(y_{n}(t)|x_{n};\mathbf{w},\mathbf{b}\right).$$
(4)

The incomplete data likelihood is calculated by marginalizing out the hidden variables as

$$L(\boldsymbol{\theta}) = \sum_{y_1(-\Delta)=0}^{C} \dots \sum_{y_1(T_1+\Delta)=0}^{C} \sum_{y_2(-\Delta)=0}^{C} \dots \sum_{y_2(T_2+\Delta)=0}^{C} \dots \sum_{y_N(-\Delta)=0}^{C} \dots \sum_{y_N(T_N+\Delta)=0}^{C} P(\mathcal{D}, \mathcal{H}; \boldsymbol{\theta}, \boldsymbol{\phi}) \quad (5)$$

Taking the natural logarithm of (5) and plugging in the probability with (4) produces the incomplete log-likelihood:

$$l(\boldsymbol{\theta}) = \log P(\mathcal{X}) + \sum_{n=1}^{N} \log \left(\sum_{y_n(-\Delta)=0}^{C} \dots \sum_{y_n(T_n-1+\Delta)=0}^{C} \left[\mathbb{I}_{\{Y_n = \bigcup_{t=-\Delta}^{T_n-1+\Delta} \{y_n(t)\}\}} + \mathbb{I}_{\{Y_n \cup \{0\}=\bigcup_{t=-\Delta}^{T_n-1+\Delta} \{y_n(t)\}\}} \right] \\ \mathbb{I}_{(\sum_{t=-\Delta}^{T_n-1+\Delta} \mathbb{I}(y_n(t)\neq 0) \leq \bar{N}_n)} \prod_{t=-\Delta}^{T_n-1+\Delta} P(y_n(t)|x_n; \mathbf{w}, \mathbf{b})).$$
(6)

Calculating the incomplete data likelihood in (5) involves enumerating all possible instance labels, which is computationally intractable especially when the number of instance per signal is large.

2) Expectation maximization: Exact inference which computes the likelihood in a brute force manner by marginalizing over all instance value combinations is intractable. To resolve this, we consider an expectation maximization (EM) approach [47], where the proposed approach is very similar to the one in [46]. Specifically, the EM algorithm alternated between the expectation over the hidden variable and maximization of the auxiliary function as the following two steps:

- **E-step**: Compute $Q(\boldsymbol{\theta}, \boldsymbol{\theta}^i) = E_{\mathcal{H}|\mathcal{D};\boldsymbol{\theta}^i}[\log P(\mathcal{H}, \mathcal{D}; \boldsymbol{\theta})].$
- M-step: $\theta^{i+1} = \arg \max_{\theta} Q(\theta, \theta^i)$

The auxiliary function for the proposed model is given by

$$Q(\boldsymbol{\theta}, \boldsymbol{\theta}^{i}) = \sum_{n=1}^{N} \sum_{t=-\Delta}^{T_{n}-1+\Delta} \left[\sum_{c=0}^{C} P(y_{n}(t) = c | \mathcal{D}; \bar{N}_{n}, \boldsymbol{\theta}^{i}) \cdot (\mathbf{w}_{c}^{T} \mathbf{x}_{nt} + b_{c}) - \log(\sum_{u=0}^{C} e^{\mathbf{w}_{u}^{T} \mathbf{x}_{nt} + b_{u}})\right] + const.$$

The derivation of the auxiliary function for our model is explained in Appendix A. The maximization of the auxiliary function $Q(\theta, \theta^i)$ provides an update rule for both dictionary words w and bias terms b with a learning rate γ :

$$\mathbf{w}_{c}^{i+1} = \mathbf{w}_{c}^{i} + \gamma \frac{\partial Q(\boldsymbol{\theta}, \boldsymbol{\theta}^{i})}{\partial \mathbf{w}_{c}} |_{\boldsymbol{\theta} = \boldsymbol{\theta}^{i}},$$

$$b_{c}^{i+1} = b_{c}^{i} + \gamma \frac{\partial Q(\boldsymbol{\theta}, \boldsymbol{\theta}^{i})}{\partial b_{c}} |_{\boldsymbol{\theta} = \boldsymbol{\theta}^{i}},$$

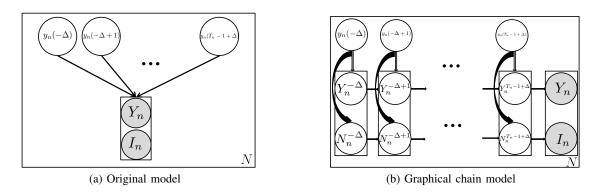


Figure 3: The label portion of the proposed graphical model (a) and its reformulation as a chain (b).

for c = 0, 1, ..., C, where

$$\frac{\partial Q(\boldsymbol{\theta}, \boldsymbol{\theta}^{i})}{\partial \mathbf{w}_{c}} = \sum_{n=1}^{N} \sum_{t=-\Delta}^{T_{n}-1+\Delta} \left[P(y_{n}(t) = c | Y_{n}, x_{n}, I_{n}; \bar{N}_{n}, \boldsymbol{\theta}^{i}) - P(y_{n}(t) = c | x_{n}; \mathbf{w}, \mathbf{b}) \right] \mathbf{x}_{nt},$$
(7)

and
$$\frac{\partial Q(\boldsymbol{\theta}, \boldsymbol{\theta}^{i})}{\partial b_{c}} = \sum_{n=1}^{N} \sum_{t=-\Delta}^{T_{n}-1+\Delta} [P(y_{n}(t) = c | Y_{n}, x_{n}, I_{n}; \bar{N}_{n}, \boldsymbol{\theta}^{i}) - P(y_{n}(t) = c | x_{n}; \mathbf{w}, \mathbf{b})].$$
(8)

The term $P(y_n(t) = c | x_n; \mathbf{w}, \mathbf{b})$ in (7) and (8), which is calculated using (1), is regarded as a prior probability of the instance label, i.e., without any information about the signal label or a sparsity constraint. The term $P(y_n(t) = c | Y_n, x_n, I_n; \overline{N}_n, \theta^i)$ can be viewed as a posterior instance label probability that takes into account the signal label and the sparsity constraint. Denote the difference between the posterior probability of $y_n(t)$ and its prior by $a_{nc}(t) = P(y_n(t) = c | Y_n, x_n, I_n; \overline{N}_n, \theta^i) - P(y_n(t) = c | x_n; \mathbf{w}, \mathbf{b})$.

The gradient calculation w.r.t. \mathbf{w}_c in (7) is performed as a convolution between $a_{nc}(t)$ and the time-reversed signal $x_n(-t)$ such that

$$\frac{\partial Q(\boldsymbol{\theta}, \boldsymbol{\theta}^{i})}{\partial w_{c}(t)} = \sum_{n=1}^{N} \sum_{\tau=0}^{T_{n}-1} a_{nc}(t+\tau) x_{n}(\tau)$$
$$= \sum_{n=1}^{N} a_{nc}(t) * x_{n}(-t)$$

for $t = -\Delta, -\Delta + 1, \dots, \Delta$. When both signal \mathbf{x}_n and kernel w_c are 2-D, the gradient step in (7) is

$$\frac{\partial Q(\boldsymbol{\theta}, \boldsymbol{\theta}^{i})}{\partial w_{c}(f, t)} = \sum_{n=1}^{N} \sum_{\tau=0}^{T_{n}-1} a_{nc}(t+\tau) x_{n}(f, \tau)$$
$$= \sum_{n=1}^{N} a_{nc}(t) * x_{n}(f, -t)$$

for $f = 1, 2, \ldots, F$ and $t = -\Delta, -\Delta + 1, \ldots, \Delta$.

Regularization: To guarantee the boundedness of the solution, we add an L_2 -regularization term $-\lambda_r/2\sum_{c=0}^C \|\mathbf{w}_c\|^2$ in the M-step.

3) Key challenge: The computation of the gradient in (7) and (8) involves the computation of the posterior probability $P(y_n(t) = c | Y_n, x_n, I_n; \overline{N}_n, \theta^i)$ for each y_n signal. This term presents one of the challenges of EM inference for the proposed model. Brute-force calculation requires marginalization over all other instance level labels, i.e., $y_n(s)$ for $s \neq t$. This marginalization is exponential in the number of instances per signal and hence makes the brute-form calculation prohibitive. In the following, we present the proposed efficient approach for calculating the posterior instance level label probability.

IV. GRAPHICAL MODEL REFORMULATION FOR THE E-STEP

The goal of the E-step is to obtain the posterior probability $P(y_n(t) = c | Y_n, x_n, I_n; \overline{N}_n, \theta^i)$, which first requires the calculation of the prior probability. To efficiently compute the prior probability $P(y_n(t) | x_n; \mathbf{w}, \mathbf{b})$ as a function of t for each signal x_n , C + 1 convolutions of the form $w_c * x_n$ are performed to obtain the values of $\mathbf{w}_c^T \mathbf{x}_{nt}$ in (1) for $t = -\Delta, -\Delta + 1, \ldots, T_n - 1 + \Delta$. Under some settings, the fast Fourier transform (FFT) and its inverse can be used as a computationally efficient implementation of the convolution. We proceed with two efficient procedures for calculating the posterior probability of $y_n(t)$ given the prior probabilities.

A. Chain model reformulation

Consider the label portion of the original graphical model in Figure 3(a). Enumerating over the set of all possible values of $(y_n(-\Delta), \ldots, y_n(T_n - 1 + \Delta))$ to compute the posterior is exponential with respect to the number of time instances. The v-structure graph in Figure 3(a) does not offer an immediate efficient approach for computing the posterior. Hence, we propose a reformulation of the model as follows. We denote

$$Y_n^t = \bigcup_{\substack{i=-\Delta, \\ y_n(i)\neq 0}}^t \{y_n(i)\}, \quad N_n^t = \sum_{i=-\Delta}^t \mathbb{I}(y_n(i)\neq 0)$$

as the label set and the number of non-zero class instances of the first t instances in nth signal. Both of the aforementioned newly introduced variables follow a recursive rule

$$Y_n^{t+1} = Y_n^t \cup \{y_n(t+1) \mid y_n(t+1) \neq 0\}$$
(9)
$$N_n^{t+1} = N_n^t + \mathbb{I}(y_n(t+1) \neq 0)$$
(10)

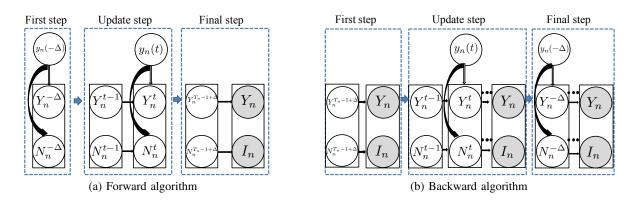


Figure 4: Graphical illustration of the chain forward and backward message passing routines

for $t = -\Delta, ..., T_n - 1 + \Delta - 1$. This reformulation gives rise to the chain model in Figure 3(b). We proceed with a linear time procedure for calculating the posterior probabilities that takes advantage of the reformulation of our model as a chain.

Forward and backward message passing on the chain:

Given the prior probability of $y_n(t) = c$ for $c \in \{0, 1, \ldots, C\}$ and $t = -\Delta, \ldots, T_n - 1 + \Delta$, our goal is to obtain the posterior probability of $y_n(t) = c$. This can be done by first computing the joint probability defined by $P_{ntc} = P(y_n(t) = c, Y_n, I_n | x_n; \overline{N}_n, \theta^i)$ and then applying Bayes rule as

$$P(y_n(t) = c | y_n, x_n, I_n; \bar{N}_n, \theta^i) = P_{ntc} / \sum_{c=0}^{C} P_{ntc}.$$
 (11)

We compute the joint probabilities P_{ntc} using a dynamic programming approach that is summarized in the following three steps:

Step 1: Forward message passing. In this step, the goal is to compute the joint state probability $P(Y_n^t, N_n^t | x_n; \theta^i)$ for $t = -\Delta, \ldots, T_n - 1 + \Delta$. Denote an element in the power set of all class labels in the *n*th signal by $\mathbb{L} \in 2^{Y_n}$. A forward message is defined as

$$\alpha_t(\mathbb{L}, l) \triangleq P(Y_n^t = \mathbb{L}, N_n^t = l | x_n; \boldsymbol{\theta}^i).$$

The first message is initialized as Figure 4(a) first step shows $\alpha_1(\mathbb{L}, l) =$

$$\begin{cases} P(y_n(-\Delta) = 0 | x_n; \mathbf{w}^i, \mathbf{b}^i), & l = 0, \mathbb{L} = \{0\}; \\ P(y_n(-\Delta) = c | x_n; \mathbf{w}^i, \mathbf{b}^i), & l = 1, \mathbb{L} = \{c\}, c \in Y_n; \\ 0, & Otherwise, \end{cases}$$

The update equation for the forward message of the *t*th instance is calculated by marginalizing over the (t-1)th state and the *t*th instance label as Figure 4(a) update step shows:

$$\alpha_t(\mathbb{L}, l) = \alpha_{t-1}(\mathbb{L}, l) P(y_n(t) = 0 | x_n; \mathbf{w}^i, \mathbf{b}^i) + \mathbb{I}_{(l \neq 0)} \sum_{c=1}^C P(y_n(t) = c | x_n; \mathbf{w}^i, \mathbf{b}^i) \cdot [\alpha_{t-1}(\mathbb{L}, l-1) + \mathbb{I}_{(c \in \mathbb{L})} \alpha_{t-1}(\mathbb{L}_{\backslash c}, l)].$$
(12)

In the final step, $P(Y_n = \mathbb{L}, I_n = 1 | x_n; \boldsymbol{\theta}^i) = \sum_{l=1}^{\tilde{N}_n} \alpha_{T_n-1+\Delta}(\mathbb{L}, l).$

Step 2: Backward message passing. In this step, the goal is to compute the conditional joint state probability defined as $P(Y_n, I_n = 1 | Y_n^t, N_n^t, x_n; \theta^i, \overline{N_n})$. We denote a backward message as

$$\beta_t(\mathbb{L}, l) \triangleq P(Y_n, I_n = 1 | Y_n^t = \mathbb{L}, N_n^t = l, x_n; \boldsymbol{\theta}^i, \bar{N}_n).$$

According to the graphical model in Figure 4(b) such that Y_n, I_n is only dependent on $Y_n^{T_n-1+\Delta}, N_n^{T_n-1+\Delta}$, the first backward message is initialized as

$$\beta_{T_n-1+\Delta}(\mathbb{L},l) = \mathbb{I}_{(l \le \bar{N}_n)} \mathbb{I}_{(\mathbb{L}=Y_n)}.$$

The update equation for the t-1th backward message is calculated by marginalizing over the tth backward message as Figure 4(b) update step shows $\beta_{t-1}(\mathbb{L}, l) =$

$$\sum_{c=0}^{C} \beta_t (\mathbb{L} \cup \{c \neq 0\}, l + \mathbb{I}_{(c\neq 0)}) P(y_n(t) = c | x_n, \mathbf{w}^i, \mathbf{b}^i).$$
(13)

Properties: To understand the range that should be used in computing the joint probability, we examine the values for which the forward and the backward messages are non-zero. The forward and backward messages for $t = -\Delta, \ldots, T_n - 1 + \Delta$ have the following properties: (i) $\alpha_t(\mathbb{L}, l) = 0$ for $l \ge t + 1$, (ii) $\beta_t(\mathbb{L}, l) = 0$ for $l > \overline{N}_n$, $\mathbb{L} \notin 2^{Y_n}$. Where (i) is from the definition of N_n^t in (10) and (ii) is from the sparsity constraint in (2) and the definition of Y_n^t in (9) such that each $Y_n^{t-1} \subseteq Y_n^t$, and $Y_n^{T_n-1+\Delta} = \mathbb{L}$.

Step 3: Joint probability. Finally, the numerator of (11) for $t = -\Delta, \ldots, T_n - 1 + \Delta$ is computed using all of the forward messages and the backward messages as

$$P(y_n(t) = c, Y_n, I_n = 1 | x_n; \boldsymbol{\theta}^i, \bar{N}_n) = p(y_n(t) = c | x_n; \mathbf{w}^i, \mathbf{b}^i)$$
$$\cdot \sum_{\mathbb{L} \in 2^{Y_n}} \sum_{l=0}^{\bar{N}_n^*} \beta_t (\mathbb{L} \cup \{c \neq 0\}, l + \mathbb{I}_{(c \neq 0)}) \alpha_{t-1}(\mathbb{L}, l)), (14)$$

where $\bar{N}_n^* = \min(\bar{N}_n - \mathbb{I}_{(c \neq 0)}, t)$. Since $Y_n^{-\Delta}, N_n^{-\Delta}$ is only dependent on the first instance $y_n(-\Delta)$ as Figure 4(b) shows,

$$P(y_n(-\Delta) = c, Y_n, I_n = 1 | x_n, N_n, \boldsymbol{\theta}^i) = \beta_{-\Delta}(\{c \neq 0\}, \mathbb{I}_{(c \neq 0)}) p(y_n(1) = c | x_n; \mathbf{w}^i, \mathbf{b}^i).$$

Note: Based on property (i) that $\alpha_{t-1}(\mathbb{L}, l) = 0$ when l > t, and property (ii) that $\beta_t(\mathbb{L}, l) = 0$ when $l > \overline{N}_n$, the effective calculation and actual need of storing both forward and backward message is for $0 \le l \le \min(\bar{N}_n, t)$.

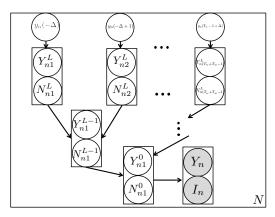


Figure 5: Graphical model reformulation as a tree

B. Tree model reformulation

When both the cardinality constraints \overline{N}_n and size of signal T_n are large, chain model reformulation become computational-wise inefficient, since the complexity for both time and space grows as $\overline{N}_n \times T_n$ increases. Instead, we propose a complete full binary tree (denoted as $\mathcal{T}(S_{nt}^j, j)$ with depth L + 1, where j indicates the tree level, S_{nt}^j is the node variable at index t in jth level and $L = \lceil \log_2(T_n + T_w - 1) \rceil \rceil$ graph structure reformulation of the original graphical model in Figure 3(a) to make the E-step calculation more efficient.

In the complete full binary tree structure, each node of the tree S_t^j is considered as the joint state node $(Y_{nt}^j \text{ and } N_{nt}^j)$. We denote Y_{nt}^j as the label set of all ancestors of node t in level j of the nth tree and N_{nt}^j as the number of non-zero class instances of all ancestors of node t in level j of the nth tree. We present the recursive relation At the leaf's level, we assign the values as:

$$\begin{aligned} Y_{nt}^L &= & \{y_n(t-\varDelta-1)|y_n(t-\varDelta-1)\neq 0\}, \\ N_{nt}^L &= & \mathbb{I}_{(y_n(t-\varDelta-1)\neq 0)} \end{aligned}$$

for $t = 1, 2, ..., T_n + T_w - 1$, and $Y_{nt}^L = \emptyset$, $N_{nt}^L = 0$ for $t = T_n + T_w, T_n + T_w + 1, ..., 2^L$, The relationship between the child node and its left parent node and its right parent node is using the following recursive formula:

$$Y_{nt}^{j-1} = Y_{n(2t-1)}^j \cup Y_{n(2t)}^j$$
(15)

$$N_{nt}^{j-1} = N_{n(2t-1)}^j + N_{n(2t)}^j$$
(16)

for $t = 1, 2, \ldots, 2^{j-1}$. This reformulation gives rise to the tree model in Figure 5. Note that $Y_{n1}^0 = \bigcup_t \{y_n(t) | y_n(t) \neq 0\} = Y_n$ and $N_{n1}^0 = \sum_t I_{(y_n(t)\neq 0)}$ which is used to determine I_n .

Forward and backward message passing on the tree:

In the tree inference, the target is the same as the chain inference as to compute the posterior probability of $y_n(t) = c$ for $c \in \{0, 1, ..., C\}$ and $t = -\Delta, ..., T_n - 1 + \Delta$. Using a dynamic programming approach, the joint probabilities $P(y_n(t), Y_n, I_n | x_n; \overline{N}_n, \mathbf{w}^i)$ can be computed efficiently with the following three steps: Step 1: Forward message passing. In this step, the goal is to compute the joint state probabilities $P(Y_{nt}^j, N_{nt}^j | x_n; \theta^i)$ for all $t = 1, 2, ..., 2^j$ and $0 \le j \le L$. Denote an element in the power set of all class labels in *n*th signal by $\mathbb{L} \in 2^{Y_n}$. The forward message is defined as

$$\alpha_t^j(\mathbb{L}, l) \triangleq P(Y_{nt}^j = \mathbb{L}, N_{nt}^j = l | x_n; \boldsymbol{\theta}^i).$$

At the leaf level, the forward messages are initialized as $\alpha_t^L(\mathbb{L}, l) =$

$$\begin{cases} P(y_n(t-\Delta-1)=0|x_n;\boldsymbol{\theta}^i), \quad l=0, \mathbb{L}=\emptyset;\\ P(y_n(t-\Delta-1)=c|x_n;\boldsymbol{\theta}^i), \quad l=1, \mathbb{L}=\{c\}, c\in Y_n;\\ 0, \qquad \qquad Otherwise, \end{cases}$$

for $t = 1, 2, \ldots, T_n + T_w - 1$, and

$$\alpha_t^L(\mathbb{L}, l) = \begin{cases} 1, & l = 0, \mathbb{L} = \emptyset; \\ 0, & Otherwise, \end{cases}$$

for $t = T_n + T_w, T_n + T_w + 1, \dots, 2^L$.

The update for the forward message of the *t*th node in *j*-1th level is calculated by marginalizing over its left parent (the (2t - 1)th message in *j*th level) and the right parent ((2*t*)th message in *j*th level) as

$$\alpha_t^{j-1}(\mathbb{L}, l) = \sum_{\mathbb{A} \subseteq \mathbb{L}} \sum_{\mathbb{B} \subseteq \mathbb{L}} \sum_{a=0}^l \mathbb{I}_{(\mathbb{A} + \mathbb{B} = \mathbb{L})} \alpha_{2t-1}^j(\mathbb{A}, a) \alpha_{2t}^j(\mathbb{B}, l-a).$$
(17)

We summarize the forward message step in Figure 6(a).

Step 2: Backward message passing. In this step, the goal is to compute the joint state posterior probability $P(Y_n, I_n = 1|Y_{nt}^j, N_{nt}^j, x_n; \theta^i, \bar{N}_n)$. We denote a backward message as

$$\beta_t^j(\mathbb{L},l) \triangleq P(Y_n, I_n = 1 | Y_{nt}^j = \mathbb{L}, N_{nt}^j = l, x_n; \boldsymbol{\theta}^i, \bar{N}_n).$$

The first backward message is initialized as

$$\beta_1^0(\mathbb{L},l) = \mathbb{I}_{(l \le \bar{N}_n)} \mathbb{I}_{(\mathbb{L}=Y_n)}.$$

The update equation for the backward messages are calculated as follows:

$$\beta_{2t-1}^j(\mathbb{A},a) = \sum_{\mathbb{E}\in 2^{Y_n}} \sum_{e=0}^{\bar{N}_n-a} \beta_t^{j-1}(\mathbb{A}\cup\mathbb{E},a+e)\alpha_{2t}^j(\mathbb{E},e).$$
(18)

$$\beta_{2t}^j(\mathbb{E},e) = \sum_{\mathbb{A}\in 2^{Y_n}} \sum_{a=0}^{N_n-e} \beta_t^{j-1}(\mathbb{A}\cup\mathbb{E},a+e)\alpha_{2t-1}^j(\mathbb{A},a).$$
(19)

We summarize the backward message step in Figure 6(b). Note: To efficiently calculate and store the forward and backward messages, we consider the following results: (i) $\alpha_t^j(\mathbb{L}, l) = 0$ for $l > 2^{L-j} + 1$. (ii) $\beta_t^j(\mathbb{L}, l) = 0$ for $l > \bar{N}_n$ or $\mathbb{L} \notin 2^{Y_n}$ for $j = 0, 1, \ldots, L$ and $t = 1, \ldots, 2^j$. Where (i) is obtained from the recursive formula of N_{nt}^j in (16) with the initialization of N_{nt}^L and (ii) is obtained from the sparsity constraint in (2) and the definition of Y_{nt}^j in (15) such that each $Y_{nt}^j \subseteq Y_{nt/2}^{j-1}$, and $Y_{n1}^0 = \mathbb{L}$. Based on summary (i) that $\alpha_t^j(\mathbb{L}, l) = 0$ when $l > 2^{L-j} + 1$, and (ii) that $\beta_t^j(\mathbb{L}, l) = 0$ when $l > \bar{N}_n$, the effective calculation and

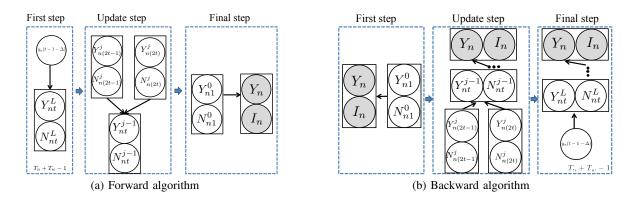


Figure 6: Graphical illustration of the tree forward and backward message passing routines

actual storing of both forward and backward message is for $0 \le l \le \min(\bar{N}_n, 2^{L-j} + 1)$.

Step 3: Joint probability. Finally, the numerator on the RHS of (11) for $t = 1, ..., T_n$ is computed using the backward message $\beta_t^L(\mathbb{L}, l)$ such that

$$P(y_n(t) = c, Y_n, I_n = 1 | x_n; \boldsymbol{\theta}^i, \bar{N}_n) = \beta_t^L(\{c\}, \mathbb{I}_{(c \neq 0)}) \cdot p(y_n(t) = c | x_n; \mathbf{w}^i, \mathbf{b}^i).$$
(20)

Convolutive model on tree: Based on update equation of the forward message in (17), if we treat each α_t^{j-1} message of a particular set value \mathbb{L} as a discrete signal $\alpha_t^{j-1}(\mathbb{L},t)$, then the update of each forward message is performing a convolution between $\alpha_{2t-1}^{j}(\mathbb{A},t)$ and $\alpha_{2t}^{j}(\mathbb{B},t)$. For the update on the backward message in (18) and (19), the update of backward message signal $\beta_{2t-1}^{j}(\mathbb{A},t)$ is a convolution between $\beta_t^{j-1}(\mathbb{A} \cup \mathbb{E}, -t)$ and $\alpha_{2t}^{j}(\mathbb{E},t)$ and the update of backward message signal $\beta_{2t}^{j}(\mathbb{E},t)$ is a convolution between $\beta_t^{j-1}(\mathbb{A} \cup \mathbb{E}, -t)$ and $\alpha_{2t-1}^{j}(\mathbb{E},t)$ is a convolution between

C. Complexity analysis

The complexity analysis can be divided into three parts (i) prior calculation, (ii) posterior calculation in E-step, and (iii) gradient calculation in M-step. We evaluate both prior probability and gradient update by forming $(C + 1) \times F$ number of convolutions in the time domain for the *n*th signal. Therefore, the time complexity for both (i) and (iii) is $\mathcal{O}(\sum_{n=1}^{N} (C+1)FT_nT_w)$. The space complexity is $\mathcal{O}((C + 1)F(T_n + T_w - 1))$ and $\mathcal{O}((C + 1)FT_w)$ respectively.

On the posterior calculation of the E-step, the chain forward and backward messages require to run over all possible values of $y_n(t)$ and the previous state values of $Y_n^{t-1} \in 2^{Y_n}$ and $0 \leq N_n^{t-1} \leq \bar{N}_n$. Therefore the overall time and space complexity is $\mathcal{O}(\sum_{n=1}^N |Y_n| 2^{|Y_n|} (T_n + T_w) \bar{N}_n)$ and $\mathcal{O}(2^{|Y_n|} (T_n + T_w) \bar{N}_n)$ respectively. To formulate the tree forward and backward messages, we need to run over all possible values of the previous two parents' states. Therefore the resulting time and space complexity is $\mathcal{O}(\sum_{n=1}^N 4^{|Y_n|} (T_n + T_w) (\log_2 \bar{N}_n)^2)$ and $\mathcal{O}(2^{|Y_n|} (T_n + T_w) \log_2 \bar{N}_n)$ respectively.

D. Prediction

In addition to identifying the analysis words \mathbf{w}_c , the discriminative model allows for the prediction of time instance labels $y_n(t)$ for both labeled and unlabeled signals as well for the prediction of the signal label. Given a test signal $x_n^{\text{test}}(t)$ for $t = 1, 2, ..., T_n$, the goal is to predict the time instance label signal $\hat{y}_n(t)$ and the signal label Y_n .

1) Time instance prediction:

$$\hat{y}_n^{\text{test}}(t) = \arg \max_{0 \le c \le C} P(y_n(t) = c | x_n^{\text{test}}; \mathbf{w}, \mathbf{b}).$$

2) Signal label prediction: For an unlabeled test signal x_n^{test} , the predicted signal label set using the **union rule** is

$$\hat{Y}_n^U = \cup_{t=-\Delta}^{T_n-1+\Delta} \{ \hat{y}_n^{\mathrm{test}}(t) \mid \hat{y}_n^{\mathrm{test}}(t) \neq 0 \}.$$

Alternatively, the signal label can be predicted by **maximizing a posterior probability (MAP) rule**:

$$\begin{split} \hat{Y}_n^P &= \arg \max_{\mathbb{A} \in \{0,1\}^C} P(Y_n = \mathbb{A}, I_n = 1 | x_n^{\text{test}}; \bar{N}_n, \mathbf{w}, \mathbf{b}), \text{where} \\ P(Y_n = \mathbb{A}, I_n | x_n^{\text{test}}; \bar{N}_n, \mathbf{w}, \mathbf{b}) &= \sum_{l=0}^{\bar{N}_n} \alpha_{T_n - 1 + \Delta}(\mathbb{A}, l). \end{split}$$

V. EXPERIMENTS

In this section, we first present a runtime comparison between chain and tree model reformulations of the E-step inference. We continue by evaluating the performance of the proposed approach using synthetic datasets and real world datasets.

A. Run time analysis

The computational complexity is due to three main calculations namely the prior calculation, the posterior calculation and the gradient calculation in the M-step. Since the posterior calculation dominates the computational complexity and since we have focused on developing an efficient computation for this step, the following results are on the runtime analysis of the posterior calculation during the E-step based on the chain and the tree reformulations of our model. We used a randomly generated prior probability as an input to the posterior calculation. We illustrate the relationships between the E-step posterior calculation time and the number of classes per signal $|Y_n|$, the number of time instances per signal T_n , the sparsity regularization per signal \bar{N}_n , we vary $|Y_n| \in \{1, 2, 3, 4, 5\}, T_n \in \{5, 10, 20, 50, 100, \ldots, 10000\}$ and $\bar{N}_n/T_n \in \{0.1, 0.2, \ldots, 1.0\}$.

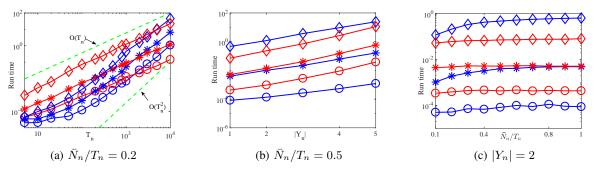


Figure 7: Running time versus T_n , $|Y_n|$, \bar{N}_n . (Blue color for chain and red color for tree algorithm. (a) \circ : $|Y_n| = 1$, \star : $|Y_n| = 3$, \diamond : $|Y_n| = 5$. (b)-(c) \circ : $T_n = 50$, \star : $T_n = 500$, \diamond : $T_n = 5000$.)

T_n	5	50	500	5000	10000			
	$\bar{N}_n/T_n = 0.2, Y_n = 2$							
chain	0.024ms	0.08ms	4.27ms	0.55s	2.32s			
tree	0.074ms	0.84ms	11.80ms	0.21s	0.39s			
	$\bar{N}_n/T_n = 0.5, Y_n = 2$							
chain	0.028ms	0.13ms	10.20ms	1.19s	5.52s			
tree	0.071ms	0.95ms	13.97ms	0.23s	0.46s			
$\bar{N}_n/T_n = 0.2, Y_n = 5$								
chain	0.046ms	0.63ms	0.06s	10.32s	45.34s			
tree	0.95ms	28.11ms	28.11ms 0.52s		22.25s			
$\bar{N}_n/T_n = 0.5, Y_n = 5$								
chain	0.074ms	1.21ms	0.16s	24.39s	198.78s			
tree	0.90ms	37.91ms	0.57s	11.15s	27.00s			

Table I: Runtime values for the chain-based and the tree-based E-step calculation as a function of T_n for four scenarios.

Figure 7(a) shows the posterior calculation time per signal based on the tree reformulation grows in a nearly-linear rate with respect to T_n when setting the sparsity level to $0.2T_n$. In addition, it shows the chain based inference time grows quadratically in T_n when $T_n > 100$. However, the chain reformulation is more efficient than the tree approach when T_n is small or when $|Y_n|$ is large. Even though Figure 7(b) shows the posterior calculation time is exponential with respect to $|Y_n|$, the number of classes per signal is usually a small number in practice (see [48]). Figure 7(c) exhibits a nearconstant runtime with respect to the sparsity factor $\overline{N_n}/T_n$ for the tree inference. Runtime values for both models are shown in Table I.

B. Synthetic datasets and settings

In designing the synthetic datasets, our goal is to test the performance of the proposed algorithms on different types of data both in terms of the dimension of the data and whether a generative or discriminative approach is taken for the data generation mechanism.

1) Data generation: Below we describe the two synthetic datasets.

Gabor basis dataset: This dataset is constructed with nine different Gabor filters as 1-D signal templates as shown in 8(a):

$$s_{(a,f)}(t) = \cos\left(2\pi ft\right) \, e^{-\frac{t^2}{2a^2}}, \text{ for } t = -20, -19, \dots, 20$$

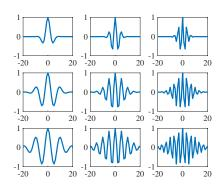


Figure 8: Nine Gabor basis used in the experiment.

by setting a = 1, 2, 3 and f = 0.1, 0.2, 0.3. Each of the nine templates is used to generate signal of a particular class.

The data is generated as follows. 1). First, we generate the label sets using a fixed proportion such that 50% contains only a single label, 20% contain two, 20% contain three, and 10%contain no label and are pure noise. The labels in the label set are generated by sampling uniformly with replacement from the nine classes until the target size is reached. 2). Given a non-empty label set Y_n , to generate its signal x_n , we first decide m_n , the number of active time instances in the signal that contain true templates, by randomly choosing between $|Y_n|$ and $|Y_n| + 1$ for $|Y_n| \le 2$ and sampling uniformly from $|Y_n|$ to 10 for $|Y_n| > 2$. 3) For each active time instance $k \in$ $\{1, ..., m_n\}$, its exact location t_k is sampled uniformly without replacement from 1 to $T_n = 200$, its class label c_k is uniformly sampled from Y_n , and its scaling factor A_k is sampled from U[1,2]. 4) We then generate $y_c^n(t) = \sum_{k=1}^{m_n} A_k \mathbb{I}_{(c-c_k)} \mathbb{I}_{(t-t_k)}$ for each class c and generate the signal $\tilde{x}_n = \sum_{c=1}^9 y_c^n *$ s^{c} , where $s^{1}(t) = s_{(1,0,1)}(t), s^{2}(t) = s_{(1,0,2)}(t), \dots, s^{9}(t) =$ $s_{(3,0,3)}(t)$. 5) Lastly, we generate the final x_n by adding to \tilde{x}_n the white Gaussian noise, whose variance is set to $\sigma^2 =$ $E/(T_n \text{SNR}) = E/(T_n 10^{\text{SNR}_{dB}/10})$. Here E is the average signal energy of all \tilde{x}_n s and we use SNR_{dB} to control the signal to noise ratio for our final data.

Binary patterns dataset: For this dataset, we work with 2-D signals and generate the data following the discriminative assumption. First we randomly generated 200 binary sequences of size 3×200 as synthetic 2-D signals (N = 200, F = 3,

T = 200). For each generated 2-D signal, we then determined the label for each of its time instance t by matching the 3×3 sub-window starting at t to three pre-defined class-specific templates² shown in Figure 10(a). The label was set to 1, 2 or 3 if the sub-window matched the template of class 1, 2 or 3 respectively, and 0 otherwise. After all time instance labels were created, the signal label was set to the union of its corresponding instance labels.

2) Experimental setting: To demonstrate the performance of the proposed approach, we used 10 random splits of 100 signals and trained on each split of 80% data and tested on the rest 20% data. For each random split, we denote it as one Monte-Carlo (MC) run. We evaluated the performance on the test data with all 10 MC runs to find kernel size T_w , regularization term λ_r , and the cardinality constraints \bar{N}_n . For the Gabor basis dataset, we first tuned the model parameters by evaluating the average signal label prediction accuracy with $\lambda_r \in \{10^{-8}, 10^{-6}, 10^{-4}, 10^{-2}, 10^0, 10^2\}$ and $T_w \in \{5, 10, 20, 40, 60, 80\}$. The iteration number was set to 10,000. Using cross-validation for prediction accuracy, we found the optimal λ_r and T_w and used those to present the prediction performance as a function of the cardinality constraint parameter N \in $\{5, 10, 20, 50, 100, 200\}$ (setting $\bar{N}_1, \ldots, \bar{N}_N = N$) and the $SNR_{dB} \in \{-10, -5, 0, 5, 10, 15, 20, 25\}$ (see Figure 9(a)).

For the binary patterns dataset, we tune the kernel size $T_w \in \{1,3,5,10\}$, regularization term $\lambda_r \in \{10^{-6}, 10^{-4}, 10^{-2}, 10^0\}$ and the cardinality constraint $\bar{N}_n \in \{3, 5, 10, 50, 100\}$.

Benchmark competing algorithm - A generative dictionary learning followed by logistic regression (GDL-LR) approach: To the best of our knowledge, we are unaware of other weak-supervision methods for convolutive dictionary learning. In order to provide a benchmark, we considered a two-step approach: a generative convolutive dictionary learning method followed by a classifier.³ For the implementation of the generative dictionary learning method, we chose [49] (used previously on the HJA dataset) and constructed a generative dictionary $D = \{d_1, d_2, \dots, d_K\}$. We used a matched filter approach to compute a test statistic for each of the K dictionary works as $\max_t \tilde{d}_k * x_n^{\text{train}} \mid_t$, where \tilde{d}_k is a time reversed version of d_k ($d_k(t) = d_k(-t)$). We combined the K test statistics into one feature vector and trained Clogistic regression classifiers based on the feature vectors and their corresponding binary labels indicating the presence and absence of a class $c \in \{1, 2, \dots, C\}$. We use the resulting C classifiers in our performance evaluation for instance level classification and for signal classification.

Using the 10 MC runs, we evaluated the proposed GDL-LR approach by trained on a fixed number of 5000 outer iterations as in [49]. We vary the dictionary window size $T_d \in \{5, 10, 20, 40, 60, 80\}$, sparsity regularization $\lambda_s \in \{10^{-8}, 10^{-6}, 10^{-4}, 10^{-2}, 10^0, 10^2\}$ and the number of dictionary words $K \in \{3, 5, 7, 9, 15, 18\}$ for the Gabor basis dataset. For the binary patterns dataset, we vary $T_d \in \{1, 3, 5, 10\}$, sparsity regularization $\lambda_s \in \{10^{-4}, 10^{-2}, 1, 5\}$ and $K \in \{3, 7, 9, 15\}$.

Evaluation metric: In computing the instance level detection area-under-the-curve (AUC), we calculate an AUC for each class c and obtain AUC = $1/C \sum_{c} AUC_{c}$. For each class c, we obtain the ground truth based on the presence and absence of a given class c at each time stamp $t = 0, \ldots, T_n - 1$ and use $P_t = P(y_n(t) = c | x_n^{\text{test}}; \mathbf{w}, \mathbf{b})$ as a test score [50].

The signal level detection AUC is obtained based on AUC_c for all c = 1, 2, ..., C. For each class c, the AUC_c is obtained based on the signal level ground truth and the corresponding test score defined as $1 - \prod_{t=-\Delta}^{T_n - 1 + \Delta} (1 - P_t)$.

C. Results on synthetic datasets

1) Gabor basis dataset: Based on the highest prediction accuracy, the hyper-parameters of our WSCADL approach are set to be $\lambda_r = 10^{-4}$ and $T_w = 40$ via the aforementioned cross-validation. The hyper-parameters on the GDL-LR approach are set to be $\lambda_s = 1, K = 9$ and $T_d = 40$. The optimal window size is learned to be 40, which is close to the ground truth Gabor basis length. We believe the kernel size should at least cover the length of the signal patterns to obtain a good performance. If the kernel size is set to be too large, over-fitting may occur. For the proposed WSCADL approach and the competing GDL-LR framework, we observe that the prediction performance increases when SNR_{dB} increases in Figure 9(a). While the two methods perform similarly at low SNR_{dB} values, but for medium and high values the proposed WSCADL approach outperforms the competing GDL-LR approach.

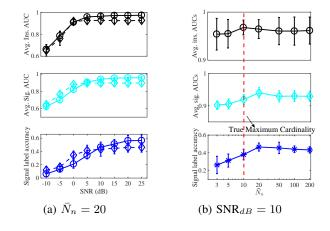


Figure 9: Gabor basis dataset performance metrics for the WSCADL approach (solid \circ) and the GDL-LR approach (dashed \diamond) as a function of SNR_{dB} in (a), and for the WSCADL approach as a function of \overline{N}_n in (b).

To show the importance of the cardinality constraints, we present the signal label accuracy of the proposed approach, average instance-level and signal-level detection AUC as a function of the cardinality parameter \bar{N}_n in Figure 9(b). As Figure 9(b) shows, when $\bar{N}_n < 20$, the signal label accuracy and signal-level AUC drops significantly. We suspect that this

 $^{^{2}}$ These class templates are defined by selecting the most frequent 3 patterns in the generated 2-D signals.

³Although the two steps can be combined to yield improved performance, the combination of the two steps requires further research beyond the scope of this paper.

setting forces some of the non-zero instance labels to be predicted as zero both in the training and test. When $\bar{N}_n > 20$, the performance drops gracefully. In this setting, we allow some of the zero instance labels to be predicted as non-zero. From Figure 9(b), the optimal \bar{N}_n is 20 in terms of signal label accuracy. We also observe the average instance-level AUC reaches the peak when $\bar{N}_n = 10$, which is the ground truth maximum cardinality in the data. However, the average signal-level AUC and signal label accuracy reaches peak when $\bar{N}_n = 20$, which is slightly higher than the ground truth.

To evaluate the performance in terms of AUC, we fixed SNR_{dB} to be 20. We present the detection AUC performance for both methods in Table II. Comparing the instance level and the signal detection performance from class 1 to 7, we observe that our proposed WSCADL approach outperforms the GDL-LR approach. For class 8 and 9, the GDL-LR approach detection AUCs is comparable to our WSCADL and sometimes, the AUCs for the GDL-LR approach is slightly higher than our approach. The variance of the detection AUCs for the GDL-LR approach is mostly higher than our WS-CADL approach. We suspect that since the GDL-LR approach performs an unsupervised dictionary learning followed by a classifier training in a separate fashion, the resulting words may have large variability. We believe that this can be fixed by combining the two steps into one. However, due to the weaksupervision setting, the combined approach is a non-trivial extension, which to the best of our knowledge is unavailable. Hence, we provide the results for the two-step approach only.


Class	WSCADL-ins.	WSCADL-sig.	GDL-LR-ins.	GDL-LR-sig.
c=1	99.09±1.94	99.89±0.36	92.68 ± 4.33	91.77±5.18
c=2	99.95±0.02	96.74±2.40	90.74±12.78	81.92±7.83
c=3	99.26±1.97	99.67±0.72	95.45±10.33	90.00±5.84
c=4	96.80±7.34	97.65±1.72	90.40 ± 9.67	87.85 ± 5.46
c=5	99.75±0.10	92.84±2.15	97.27±2.65	86.56 ± 7.60
c=6	97.96±2.92	95.63±5.30	93.24±6.77	89.58±4.85
c=7	87.83±17.19	94.32±9.89	81.26 ± 15.95	83.73±15.15
c=8	98.40±2.08	94.84±4.12	93.93±4.86	96.54±3.49
c=9	94.96±5.18	85.59±5.29	96.22±5.16	97.95±1.21

Table II: Gabor basis dataset: Detection AUCs (%) for the WSCADL and the GDL-LR approaches with optimal tuning parameters

2) Binary patterns dataset: The hyper-parameters are set to be $\lambda_r = 10^{-2}$, $\bar{N}_n = 3$ and $T_w = 5$ via the aforementioned cross validation. The optimal kernel size 3×5 is slightly higher than the ground truth window size 3×3 . For the GDL-LR approach, the optimal dictionary window size T_d is 5, sparsity constraint λ_s is 1 and the number of dictionary words K is 15.

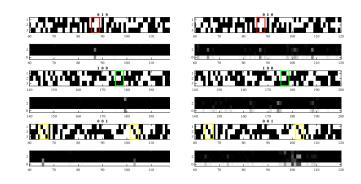
The learned WSCADL words in Figure 10(b) and the learned GDL-LR words in 10(c) show that WSCADL is able to recover the true patterns while the GDL-LR approach fails. Figure 10(d) and (e) also shows that WSCADL can localize the corresponding class patterns ideally while the GDL-LR approach is failing in this task. The resulting detection AUCs in both WSCADL and GDL-LR approaches are shown in Table III.

Due to the discriminative nature of the data, our proposed WSCADL model outperforms the GDL-LR approaches sig-



(b) Learned WSCADL words

(c) Learned GDL-LR words



(d) Localization for WSCADL (e) Localization for GDL-LR

Figure 10: Binary patterns dataset setting and results

Class	WSCADL-ins.	WSCADL-sig.	GDL-LR-ins.	GDL-LR-sig.
c=1	$100.00 {\pm} 0.00$	99.59±1.08	57.92 ± 17.20	48.11±5.18
c=2	$100.00 {\pm} 0.00$	99.34±0.62	60.16±18.93	56.64 ± 8.63
c=3	$100.00 {\pm} 0.00$	99.78±0.45	56.30 ± 8.77	$51.89 {\pm} 10.97$

Table III: Binary patterns dataset: Detection AUCs (%) for the WSCADL and the GDL-LR approaches with optimal tuning parameters

nificantly. Since the data was not constructed as a linear combination of dictionary words, the GDL-LR approach was not able to recover a dictionary that could reconstruct the data accurately. Under the discriminative data generation setting, the GDL-LR approach can reproduce the original data only when the sparsity constraint is relaxed. However, regardless of sparsity the GDL-LR approach seems to perform poorly on classification. We suspect that this is due to the lack of discriminative power in the GDL-LR dictionary words obtained.

D. Real-world datasets and results

1) Dataset description: Below we describe the two real-world datasets.

AASP challenge - office live scene dataset: This dataset consists of audio recordings of sounds taken in an office environment [51]. The training dataset consists of 20 to 22 individual events (such as door slam, phone ringing, and pen drop) recording with varying time from 0.05s to 20s for 16

various class. The test dataset contains seven roughly three minutes long office live sound recordings, where each single recording is multiple labeled. The task is to detect the presence and absence of events on the test set.

HJA bioacoustic dataset: The HJA dataset contains 548 labeled 10-second recordings of 13 different bird species. The audio recordings of bird song are collected at the H. J. Andrews (HJA) Experimental Forest, using unattended microphones [52]. Each recording may contain multiple species.

2) Data preprocessing: For AASP challenge office live training dataset, we compared our proposed approach with the supervised dictionary learning approaches. Since the competing supervised dictionary learning algorithms use a fixed size feature vector, we created a fixed duration training signals from the various duration training data. For a fair comparison, we used this modified short duration training data for all algorithms. The fixed short duration training data is selected to be 1 sec duration because (i) most single occurrence of a sound event lasts less than 1 second and (ii) over 80% of the recordings are around 1sec duration. Recordings longer than 1s were chunked into 1s duration signals. Recordings shorter than 1s were extended to 1s using the last sample value. Note that our proposed WSCADL algorithm does not require the aforementioned preprocessing as it can handle varying signal length. To perform a detection task on the test audio with 3 minutes long, we chunk the test recordings into 10s and apply the following procedures.

For both datasets, each audio recording was applied with (i). Spectrogram generation: FFT is applied to each windowed signal with 16ms window size of 0.9 overlap ratio and the number of FFT bins is twice of the window samples; (ii). Noise whitening: each column on the spectrogram was divided by the noise spectrum [52]. (iii). Spectrogram down-sampling: a Matlab built-in imresize function is applied (For office live dataset on experiment 1, training spectrogram is down-sampled from $\mathbb{R}^{707 \times 612}$ to $\mathbb{R}^{256 \times 200}$ and test spectrograms are from $\mathbb{R}^{707 \times 6120}$ to $\mathbb{R}^{256 \times 2000}$, on experiment 2, spectrograms are down-sampled from $\mathbb{R}^{707 \times 6120}$ to $\mathbb{R}^{256 \times 2000}$. For HJA dataset, spectrograms are from $\mathbb{R}^{256 \times 1249}$ to $\mathbb{R}^{256 \times 200}$).

3) *Experimental setup:* Below we present two real-world experimental setting.

Office live experimental setting: we considered two experiments. In the first experiment, we trained on the training dataset, which consists of the 1s duration training examples, and tested on the 10sec-long recording test set. In the second experiment, we use the 10sec-long recordings for both training and test.

Experiment 1: For cross-validated parameter tuning, we trained on 80% of the original labeled data and validated on the independent 20% of the data. Parameter tuning was performed for all dictionary learning approaches and the parameters that yielded the highest prediction accuracy were selected. For tuning our approach, we set the dictionary window size $T_w \in \{10, 20, 30, 40\}$, the cardinality constraint $\bar{N}_n \in \{5, 10, 60, 100, 200\}$ along with a regularization term $\lambda_r \in \{10^{-6}, 10^{-4}, 10^{-2}, 10^{-1}, 1, 10\}$. Using the learned WS-CADL words for the optimal tuning parameter value, we evaluated both signal and instance level detection performance

on the test set. For the other supervised dictionary learning approaches, it is not easy to perform the detection task since their approaches are non-convolutive.

Experiment 2: We trained on 80% of the sub-sampled test set along with the signal labels generated by the union of event ground truth labels. For choosing the optimal model parameters, we considered the same range as in experiment 1. We evaluated the detection performance on the remaining 20%.

HJA bioacoustic experimental setting: For cross-validated parameter tuning, we trained on 80% of the training data and evaluated the performance on the independent 20% of the data. The tunning parameters considered were: the window size $T_w \in \{10, 20, 50, 100\}$, the cardinality constraint $\bar{N}_n \in \{10, 20, 40, 60, 100, 160, 200\}$ and the regularization term $\lambda_r \in \{10^{-6}, 10^{-4}, 10^{-2}, 10^{-1}, 10^0, 10^1\}$. After we learned the analysis words for the optimal tuning parameter value, we used the dictionary to predict the signal label on the test set.

4) *Results:* Below we present the results on two real-world datasets.

Experiment-ins./sig.	minimum class mean over cla		maximum class		
1-instance	40.90±1.99	53.29 ± 1.00	65.66 ± 0.14		
2-instance	36.57±18.60	54.75±3.32	77.65±16.74		
1-signal	45.57±4.62	64.23±0.39	95.12±4.62		
2-signal	45.58±9.18	70.19±3.54	99.88±9.18		

Table IV: Instance level and signal detection AUCs (%) for both experiments across five MC runs.

Office live event detection: We compared our WSCADL approach with discriminative dictionary learning approaches: sparse representation-based classification (SRC) [24]; label consistent K-SVD (LCKSVD1,LCKSVD2) [53]; dictionary learning with structured incoherence and shared features (DLSI) [26]; Fisher discrimination dictionary learning (FDDL) [36]; dictionary learning for separating the particularity and the commonality (COPAR) [54]; fast low-rank shared dictionary learning for object classification (LRSDL) [55].

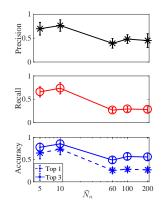


Figure 11: Prediction accuracy as a function of the cardinality parameter \bar{N}_n on the AASP dataset.

For our proposed approach, the optimal tuning parameters found are window size $T_w = 10$, the regularization term $\lambda_r = 10^{-4}$ and the cardinality parameter $\bar{N}_n = 10$ as shown in Figure 11, which presents the performance of our proposed

Table V: Signal evaluation metrics (%) for various methods on HJA dataset. \downarrow (\uparrow) next to a metric indicates that the performance improves when the metric is decreased (increased). The results from column MLR to M-NN are extracted from Table 4 in [48].

Method	WSCADL	GDL-LR	MLR	SIM	Mfast	LSB	M-SVM	M-NN
\downarrow Hamming loss	05.5 ± 0.0^{P}	06.1±0.8	09.6±1.0	15.9 ± 1.5	05.5 ± 1.1	10.6 ± 1.5	04.5±0.6	04.7 ± 1.1
\downarrow rank loss	02.2±0.4	03.0±0.7	02.7±0.6	02.2 ± 0.8	02.5 ± 0.7	06.9±1.8	02.7 ± 1.1	02.7 ± 1.1
↑ average precision	94.6±0.6	92.4±0.8	94.2±1.2	94.1±1.8	94.1±1.4	89.7±2.6	94.0±2.0	93.9±2.8
\downarrow one error	04.6±1.8	07.0±2.0	03.8±1.8	05.1±3.1	03.7±2.4	03.7±1.7	04.6±2.6	05.3 ± 4.4
↓ coverage	16.2±0.9	17.0±1.9	13.9±1.6	12.4±1.6	$13.4{\pm}1.6$	21.7±3.6	13.2 ± 1.6	$13.4{\pm}1.3$

WSCADL approach on varying cardinality parameter \bar{N}_n for the AASP dataset. Setting the cardinality parameter less than or larger than the optimal value reduces the accuracy. For all other discriminative dictionary learning algorithms, the parameters values are tuned with cross-validation. The SRC algorithm uses all training examples as dictionary. In LCKSVD1 and LCKSVD2, DLSI and FDDL, 10 dictionary words per each class are used so that the total number of dictionary atoms is 160. In COPAR and LRSDL algorithms, 10 dictionary words per class are used with 5 shared dictionary atoms. However, in the proposed WSCADL algorithm, we assign total of 16 dictionary words therefore only 1 dictionary word is learned to predict each class. The proposed model is limited to 16 words in total since the model uses a single word per class. Potential extensions to allow more words per class may be considered as future work.

Figure 12(a) shows that our proposed method outperforms other discriminative dictionary learning approaches except SRC. Additionally, our approach outperforms all others on predicting whether the true class is among the ranked three classes as shown in Figure 12(b). The instance and signal label detection receiver operating curves (ROCs) for the proposed method are shown in Figure 12(c) and (d), and the resulting AUCs are shown in Table IV). The average and maximum detection AUCs across 16 classes for instance and signal are slightly higher in experiment 2 than experiment 1, while the minimum AUCs are lower. The detection AUC for the best performing class in experiment 2 is close to 100%, which indicates that WSCADL is able to discover that class perfectly for each test recording. Moreover, the potential of the proposed approach is demonstrated using experiment 2, in which only weak-supervision is provided. Despite this limiting setting, the average AUCs in experiment 2 are comparable or higher than the average AUCs reported in experiment 1 in which a single label per example is provided. This illustrates the potential in the label-economic weak-supervision setting and the potential of the proposed approach under this setting.

HJA bioacoustic classification: We compared our proposed WSCADL approach with the GDL-LR approach that both are dictionary learning based approaches, and with methods that perform segmentation and multi-instance multi-label (MIML) leaning approaches: MLR [48], SIM [56], MIMLfast (short for Mfast) [57], and LSB-CMM (short for LSB) [58]. MIMLSVM (short for M-SVM) [59] and MIMLNN (short for M-NN) [60], [61].

We evaluated all of the approaches using multi-label evaluation metrics from [60]. The results indicate that the proposed WSCADL approach outperforms GDL-LR for all metrics considered. Additionally, the proposed approach shows a slight

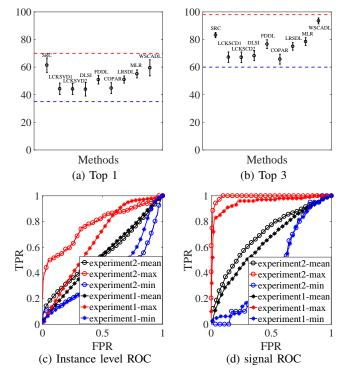


Figure 12: Classification accuracy (%) for the office live training data with mean and standard deviation over 5 MC runs with (a) selecting top 1 class and (b) selecting top 3 classes. Detection ROCs for (c) time instance level and (d) signal of both experiments.

advantage in terms of rank loss and average precision over the other MIML algorithms. For one error and Hamming loss the proposed approach is comparable in performance to the other MIML approaches. Our approach is outperformed by some of the alternative MIML approaches in terms of coverage. The results from column MLR to M-NN in Table V are directly extracted from Table 4 in [48]. Note that the alternative MIML approaches from MLR to M-NN involve a process of converting spectrograms into a bag-of-words using segmentation and feature extraction for each segment while the proposed WSCADL approach and GDL-LR are directly applied to the raw spectrograms. We suspect that the disadvantage observed with the alternative MIML approaches (based on the bag-ofwords representation) is due to error propagation from the segmentation and feature extraction steps, which are not jointly optimized for MIML classification.

VI. CONCLUSION

In this work, we developed a novel probabilistic model that aims at learning a convolutive analysis dictionary under the weak-supervision setting. We incorporated cardinality constraints as observations to enforce sparsity of the signal label to determine the location of the patterns-of-interest from a given class. For the model parameter estimation, we developed the EM update rules and introduced novel chain and tree reformulations of the proposed graphical model to facilitate efficient probability calculations during the inference. In particular, under cardinality constraints that are expressed as a fraction of the signal length, we showed that the computational complexity for the chain reformulation is quadratic in the signal length and nearly-linear for the tree reformulation, which is verified in a numerical runtime comparison. As a sanity check, we demonstrated that the proposed discriminative approach performs comparably to a generative alternative on data that follows the generative paradigm. However, when the data follows a discriminative model, our approach outperforms the generative approach. Additionally, we showed that the proposed approach yields competitive and sometimes superior performance in terms of accuracy or AUC on real-world datasets when compared to either state-of-the-art approaches for dictionary learning or to alternative (i.e., non dictionarybased) solutions in the weak-supervision setting.

APPENDIX A DERIVATION OF AUXILIARY FUNCTION

In the EM algorithm, the auxiliary function is given by the expectation of the complete data log-likelihood over the hidden variables and conditioned on the observed data. Therefore, the auxiliary function is formulated as:

$$Q(\boldsymbol{\theta}, \boldsymbol{\theta}^{i}) = E_{\mathbf{H}|\mathbf{D};\boldsymbol{\theta}^{i},\boldsymbol{\phi}}[\log P(\mathcal{D}, \mathcal{H}; \boldsymbol{\theta}, \boldsymbol{\phi}))].$$

Applying the natural logarithmic operation on the complete data likelihood, we have $\log P(\mathcal{D}, \mathcal{H}; \theta, \phi) = \log P(\mathcal{X}) +$

$$\sum_{n=1}^{N} \log[\underbrace{\mathbb{I}_{(Y_n = \bigcup_{t=-\Delta}^{T_n - 1 + \Delta} \{y_n(t)\})}^{P(Y_n | y_n)} + \mathbb{I}_{(Y_n \cup \{0\} = \bigcup_{t=-\Delta}^{T_n - 1 + \Delta} \{y_n(t)\})}^{P(I_n = 1 | x_n; \bar{N}_n)} + \log(\underbrace{\mathbb{I}_{(\sum_{t=-\Delta}^{T_n - 1 + \Delta} \mathbb{I}(y_n(t) \neq 0) \leq \bar{N}_n)}^{P(I_n = 1 | y_n; \bar{N}_n)} + \sum_{t=-\Delta}^{T_n - 1 + \Delta} \log P(y_n(t) | x_n, \theta).$$

Since the hidden data is only associated with each time instance label signal y_1, \ldots, y_N , the expectation of $P(I_n = 1|y_n; \overline{N}_n)$ and $P(Y_n|y_n)$ are constant. Therefore the auxiliary function is computed as:

$$Q(\boldsymbol{\theta}, \boldsymbol{\theta}^{i}) = \sum_{n=1}^{N} \sum_{t=-\Delta}^{T_{n}-1+\Delta} E_{y_{n}(t)|\mathbf{D};\boldsymbol{\theta}^{i},\boldsymbol{\phi}}[\log P(y_{n}(t)|x_{n},\boldsymbol{\theta})] + const.$$

Since $\log P(y_n(t)|x_n, \mathbf{w}, \mathbf{b}) = \mathbb{I}_{(y_n(t)=c)}(\mathbf{w}_c^T \mathbf{x}_{nt} + b_c) - \log(\sum_{u=0}^C e^{\mathbf{w}_u^T \mathbf{x}_{nt} + b_u})$, the final formulation of the auxiliary function is

$$Q(\boldsymbol{\theta}, \boldsymbol{\theta}^{i}) = \sum_{n=1}^{N} \sum_{t=-\Delta}^{T_{n}-1+\Delta} \left[\sum_{c=0}^{C} P(y_{n}(t) = c | \mathbf{D}; \bar{N}_{n}, \boldsymbol{\theta}^{i}) \cdot \mathbf{w}_{c}^{T} \mathbf{x}_{nt} + b_{c} - \log\left(\sum_{u=0}^{C} e^{\mathbf{w}_{u}^{T} \mathbf{x}_{nt} + b_{u}}\right)\right] + const.$$

APPENDIX B COMPUTATIONAL COMPLEXITY ANALYSIS

A. E-step chain inference

Time complexity is $(\mathcal{O}(\sum_{n=1}^{N} |Y_n| 2^{|Y_n|} \overline{N}_n T_n))$: In the chain inference with both forward and backward message passing, each update of forward and backward message requires running over all possible values of $y_n(t)$ and (\mathbb{L}, l) , therefore, the computational complexity is $\mathcal{O}((|Y_n| + 1)2^{|Y_n|} \min(t, \overline{N}_n))$. Since each time step is only depend on the previous time step, the overall computational complexity is

$$\mathcal{T}_{n}^{c}(t) = \mathcal{T}_{n}^{c}(t-1) + \mathcal{O}((|Y_{n}|+1)2^{|Y_{n}|}\min(t,\bar{N}_{n})).$$

After solving this recursive formula, we have $\mathcal{T}_n^c = \mathcal{O}(|Y_n|2^{|Y_n|}\bar{N}_nT_n)$. Therefore, the overall chain inference needs a computational complexity of $\sum_{n=1}^{N} \mathcal{T}_n^c = \mathcal{O}(\sum_{n=1}^{N} |Y_n|2^{|Y_n|}\bar{N}_nT_n)$. The space complexity is $(\mathcal{O}(2^{|Y_n|}T_n\bar{N}_n))$.

B. E-step tree inference

Time complexity is $(\mathcal{O}(\sum_{n=1}^{N} 4^{|Y_n|}(\log_2 \bar{N}_n)^2 T_n))$: In the tree inference on both forward and backward message passing, each update of forward and backward message requires running over all possible values of $(Y_{n(2t-1)}^j, N_{n(2t-1)}^j)$ and $(Y_{n(2t)}^j, N_{n(2t)}^j)$, therefore, the computational complexity is $\mathcal{O}(4^{|Y_n|}(\min(\bar{N}_n, 2^{L-j}) + 1)^2)$.

However, the updates of the forward and backward messages on the tree for controlling cardinality parameter \bar{N}_n are operating in a convolutive nature. When \bar{N}_n is large, we rely on FFT and Inverse of FFT to speedup the convolution such that the convolution complexity will become $\mathcal{O}((\min(\bar{N}_n, 2^{L-j}) + 1) \log(\min(\bar{N}_n + 1, 2^{L-j}) + 1))$. Since current instance on tree level j only depend on previous two parents' at j + 1, the recursive formula of the overall computational complexity is

$$\mathcal{T}_{n}^{\mathrm{tr}(j)}(t) = \mathcal{T}_{n}^{\mathrm{tr}(j+1)}(2t) + \mathcal{T}_{n}^{\mathrm{tr}(j+1)}(2t-1) + \mathcal{O}(4^{|Y_{n}|}X\log X),$$

where $X = \min(\bar{N}_n, 2^{L-j}) + 1$ and $1 \le t \le 2^j, 1 \le j \le L$. After solving this recursive formula, we have $\mathcal{T}_n^{\text{tr}} = \mathcal{O}(4^{|Y_n|}(\log_2 \bar{N}_n)^2 T_n)$. The overall computational complexity of tree approach is $\sum_{n=1}^N \mathcal{T}_n^{\text{tr}} = \sum_{n=1}^N \mathcal{O}(4^{|Y_n|}(\log_2 \bar{N}_n)^2 T_n)$. The space complexity is $(\mathcal{O}(2^{|Y_n|}T_n\log_2 \bar{N}_n))$.

References

- K. Kreutz-Delgado, J. F. Murray, B. D. Rao, K. Engan, T.-W. Lee, and T. J. Sejnowski, "Dictionary learning algorithms for sparse representation," *Neural computation*, vol. 15, no. 2, pp. 349–396, 2003.
- [2] M. Aharon, M. Elad, and A. Bruckstein, "K-SVD: An algorithm for designing overcomplete dictionaries for sparse representation," *IEEE Transactions on signal processing*, vol. 54, no. 11, pp. 4311–4322, 2006.
- [3] J. Mairal, F. Bach, J. Ponce, and G. Sapiro, "Online learning for matrix factorization and sparse coding," *The Journal of Machine Learning Research*, vol. 11, pp. 19–60, 2010.
- [4] H. Lee, A. Battle, R. Raina, and A. Y. Ng, "Efficient sparse coding algorithms," in Advances in neural information processing systems, 2006, pp. 801–808.
- [5] R. Vipperla, S. Bozonnet, D. Wang, and N. Evans, "Robust speech recognition in multi-source noise environments using convolutive nonnegative matrix factorization," *Proc. CHiME*, pp. 74–79, 2011.

- [6] D. Wang, R. Vipperla, and N. W. Evans, "Online pattern learning for non-negative convolutive sparse coding." in *INTERSPEECH*, 2011, pp. 65–68.
- [7] D. Barchiesi and M. D. Plumbley, "Dictionary learning of convolved signals," in *IEEE International Conference on Acoustics, Speech and Signal Processing (ICASSP)*. IEEE, 2011, pp. 5812–5815.
- [8] R. Rubinstein, T. Peleg, and M. Elad, "Analysis K-SVD: A dictionarylearning algorithm for the analysis sparse model," *IEEE Transactions* on Signal Processing, vol. 61.3 (2013):, pp. 661–677.
- [9] S. Ravishankar and Y. Bresler, "Learning sparsifying transforms," *IEEE Transactions on Signal Processing*, vol. 61, no. 5, pp. 1072–1086, 2013.
- [10] M. J. Gangeh, A. K. Farahat, A. Ghodsi, and M. S. Kamel, "Supervised dictionary learning and sparse representation-a review," *arXiv preprint arXiv:1502.05928*, 2015.
- [11] J. Mairal, J. Ponce, G. Sapiro, A. Zisserman, and F. R. Bach, "Supervised dictionary learning," in *Advances in neural information processing* systems, 2009, pp. 1033–1040.
- [12] J. Mairal, F. Bach, and J. Ponce, "Task-driven dictionary learning," *IEEE Transactions on Pattern Analysis and Machine Intelligence*, vol. 34, no. 4, pp. 791–804, 2012.
- [13] M. H. Nguyen, L. Torresani, F. De La Torre, and C. Rother, "Weakly supervised discriminative localization and classification: a joint learning process," in *IEEE 12th International Conference on Computer Vision*. IEEE, 2009, pp. 1925–1932.
- [14] X. Wang, B. Wang, X. Bai, W. Liu, and Z. Tu, "Max-margin multipleinstance dictionary learning," in *ICML*, 2013, pp. 846–854.
- [15] X. Wang, Z. Zhu, C. Yao, and X. Bai, "Relaxed multiple-instance svm with application to object discovery," in *Proceedings of the IEEE International Conference on Computer Vision*, 2015, pp. 1224–1232.
- [16] Z. You, R. Raich, X. Z. Fern, and J. Kim, "Weakly-supervised analysis dictionary learning with cardinality constraints," in *IEEE Statistical Signal Processing Workshop (SSP)*. IEEE, 2016, pp. 1–5.
- [17] B. A. Olshausen and D. J. Field, "Sparse coding with an overcomplete basis set: A strategy employed by v1?" *Vision research*, vol. 37, no. 23, pp. 3311–3325, 1997.
- [18] M. Zibulevsky and B. A. Pearlmutter, "Blind source separation by sparse decomposition in a signal dictionary," *Neural computation*, vol. 13, no. 4, pp. 863–882, 2001.
- [19] M. G. Jafari and M. D. Plumbley, "Fast dictionary learning for sparse representations of speech signals," *IEEE Journal of Selected Topics in Signal Processing*, vol. 5, no. 5, pp. 1025–1031, 2011.
- [20] G. Peyré and J. M. Fadili, "Learning analysis sparsity priors," in Sampta'11, 2011, pp. 4–pp.
- [21] L. Pfister and Y. Bresler, "Learning sparsifying filter banks," in *SPIE Optical Engineering+ Applications*. International Society for Optics and Photonics, 2015, pp. 959 703–959 703.
- [22] M. Varma and A. Zisserman, "A statistical approach to texture classification from single images," *International Journal of Computer Vision*, vol. 62, no. 1-2, pp. 61–81, 2005.
- [23] —, "A statistical approach to material classification using image patch exemplars," *IEEE transactions on pattern analysis and machine intelligence*, vol. 31, no. 11, pp. 2032–2047, 2009.
- [24] J. Wright, A. Y. Yang, A. Ganesh, S. S. Sastry, and Y. Ma, "Robust face recognition via sparse representation," *IEEE transactions on pattern analysis and machine intelligence*, vol. 31, no. 2, pp. 210–227, 2009.
- [25] M. Yang, L. Zhang, J. Yang, and D. Zhang, "Metaface learning for sparse representation based face recognition," in 2010 IEEE International Conference on Image Processing. IEEE, 2010, pp. 1601–1604.
- [26] I. Ramirez, P. Sprechmann, and G. Sapiro, "Classification and clustering via dictionary learning with structured incoherence and shared features," in *IEEE Conference on Computer Vision and Pattern Recognition* (CVPR). IEEE, 2010, pp. 3501–3508.
- [27] B. Fulkerson, A. Vedaldi, and S. Soatto, "Localizing objects with smart dictionaries," in *European Conference on Computer Vision*. Springer, 2008, pp. 179–192.
- [28] J. Winn, A. Criminisi, and T. Minka, "Object categorization by learned universal visual dictionary," in *Tenth IEEE International Conference on Computer Vision (ICCV'05) Volume 1*, vol. 2. IEEE, 2005, pp. 1800– 1807.
- [29] Q. Zhang and B. Li, "Discriminative K-SVD for dictionary learning in face recognition," in *IEEE Conference on Computer Vision and Pattern Recognition (CVPR)*. IEEE, 2010, pp. 2691–2698.
- [30] Z. Jiang, Z. Lin, and L. S. Davis, "Learning a discriminative dictionary for sparse coding via label consistent k-svd," in *IEEE Conference on Computer Vision and Pattern Recognition (CVPR)*. IEEE, 2011, pp. 1697–1704.

- [31] B. Babagholami-Mohamadabadi, A. Jourabloo, M. Zolfaghari, and M. T. M. Shalmani, "Bayesian supervised dictionary learning," in UAI Application Workshops. Citeseer, 2013, pp. 11–19.
- [32] F. Moosmann, B. Triggs, and F. Jurie, "Fast discriminative visual codebooks using randomized clustering forests," in *Twentieth Annual Conference on Neural Information Processing Systems (NIPS'06)*. MIT Press, 2006, pp. 985–992.
- [33] M. J. Gangeh, A. Ghodsi, and M. S. Kamel, "Kernelized supervised dictionary learning," *IEEE Transactions on Signal Processing*, vol. 61, no. 19, pp. 4753–4767, 2013.
- [34] H. Zhang, Y. Zhang, and T. S. Huang, "Simultaneous discriminative projection and dictionary learning for sparse representation based classification," *Pattern Recognition*, vol. 46, no. 1, pp. 346–354, 2013.
- [35] S. Lazebnik and M. Raginsky, "Supervised learning of quantizer codebooks by information loss minimization," *IEEE transactions on pattern* analysis and machine intelligence, vol. 31, no. 7, pp. 1294–1309, 2009.
- [36] M. Yang, L. Zhang, X. Feng, and D. Zhang, "Fisher discrimination dictionary learning for sparse representation," in *International Conference* on Computer Vision. IEEE, 2011, pp. 543–550.
- [37] B. Julesz, "Textons, the elements of texture perception, and their interactions," *Nature*, vol. 290, no. 5802, pp. 91–97, 1981.
- [38] T. Leung and J. Malik, "Representing and recognizing the visual appearance of materials using three-dimensional textons," *International journal of computer vision*, vol. 43, no. 1, pp. 29–44, 2001.
- [39] O. G. Cula and K. J. Dana, "3d texture recognition using bidirectional feature histograms," *International Journal of Computer Vision*, vol. 59, no. 1, pp. 33–60, 2004.
- [40] M. J. Gangeh, A. Ghodsi, and M. S. Kamel, "Dictionary learning in texture classification," in *International Conference Image Analysis and Recognition*. Springer, 2011, pp. 335–343.
- [41] J. Xie, L. Zhang, J. You, and D. Zhang, "Texture classification via patch-based sparse texton learning," in *IEEE International Conference on Image Processing*. IEEE, 2010, pp. 2737–2740.
 [42] X.-C. Lian, Z. Li, C. Wang, B.-L. Lu, and L. Zhang, "Probabilistic
- [42] X.-C. Lian, Z. Li, C. Wang, B.-L. Lu, and L. Zhang, "Probabilistic models for supervised dictionary learning," in *IEEE Conference on Computer Vision and Pattern Recognition (CVPR)*, 2010, pp. 2305– 2312.
- [43] F. Perronnin, "Universal and adapted vocabularies for generic visual categorization," *IEEE Transactions on pattern analysis and machine intelligence*, vol. 30, no. 7, pp. 1243–1256, 2008.
- [44] Y. Gao, R. Ji, W. Liu, Q. Dai, and G. Hua, "Weakly supervised visual dictionary learning by harnessing image attributes," *IEEE Transactions* on *Image Processing*, vol. 23, no. 12, pp. 5400–5411, 2014.
- [45] L. Wu, Y. Wang, and S. Pan, "Exploiting attribute correlations: A novel trace lasso-based weakly supervised dictionary learning method," *IEEE Transactions on Cybernetics*, 2016.
- [46] A. Pham, R. Raich, X. Fern, and J. P. Arriaga, "Multi-instance multilabel learning in the presence of novel class instances," in *Proceedings* of the 32nd International Conference on Machine Learning (ICML-15), 2015, pp. 2427–2435.
- [47] T. K. Moon, "The expectation-maximization algorithm," *IEEE Signal processing magazine*, vol. 13, no. 6, pp. 47–60, 1996.
- [48] A. Pham, R. Raich, and X. Fern, "Dynamic programming for instance annotation in multi-instance multi-label learning," *IEEE Transactions on Pattern Analysis and Machine Intelligence*, 2017.
- [49] J. Ruiz-Muñoz, Z. You, R. Raich, and X. Z. Fern, "Dictionary extraction from a collection of spectrograms for bioacoustics monitoring," in *IEEE* 25th International Workshop on Machine Learning for Signal Processing (MLSP). IEEE, 2015, pp. 1–6.
- [50] H. B. Mann and D. R. Whitney, "On a test of whether one of two random variables is stochastically larger than the other," *The annals of mathematical statistics*, pp. 50–60, 1947.
- [51] D. Giannoulis, E. Benetos, D. Stowell, M. Rossignol, M. Lagrange, and M. D. Plumbley, "Detection and classification of acoustic scenes and events: An ieee aasp challenge," in *IEEE Workshop on Applications of Signal Processing to Audio and Acoustics (WASPAA)*. IEEE, 2013, pp. 1–4.
- [52] F. Briggs, X. Z. Fern, and R. Raich, "Rank-loss support instance machines for miml instance annotation," in *Proceedings of the 18th* ACM SIGKDD international conference on Knowledge discovery and data mining. ACM, 2012, pp. 534–542.
- [53] Z. Jiang, Z. Lin, and L. S. Davis, "Label consistent k-svd: Learning a discriminative dictionary for recognition," *IEEE Transactions on Pattern Analysis and Machine Intelligence*, vol. 35, no. 11, pp. 2651–2664, 2013.
- [54] S. Kong and D. Wang, "A dictionary learning approach for classification: separating the particularity and the commonality," in *European Conference on Computer Vision*. Springer, 2012, pp. 186–199.

- [55] T. H. Vu and V. Monga, "Learning a low-rank shared dictionary for object classification," in *IEEE International Conference on Image Processing (ICIP)*. IEEE, 2016, pp. 4428–4432.
- [56] F. Briggs, B. Lakshminarayanan, L. Neal, X. Z. Fern, R. Raich, S. J. Hadley, A. S. Hadley, and M. G. Betts, "Acoustic classification of multiple simultaneous bird species: A multi-instance multi-label approach," *The Journal of the Acoustical Society of America*, vol. 131, no. 6, pp. 4640–4650, 2012.
- [57] S.-J. Huang and Z.-H. Zhou, "Fast multi-instance multi-label learning," arXiv preprint arXiv:1310.2049, 2013.
- [58] L. Liu and T. G. Dietterich, "A conditional multinomial mixture model for superset label learning," in *Advances in neural information processing systems*, 2012, pp. 557–565.
- [59] Z.-H. Zhou and M.-L. Zhang, "Multi-instance multi-label learning with application to scene classification," in *Advances in neural information* processing systems, 2006, pp. 1609–1616.
- [60] Z.-H. Zhou, M.-L. Zhang, S.-J. Huang, and Y.-F. Li, "Multi-instance multi-label learning," *Artificial Intelligence*, vol. 176, no. 1, pp. 2291– 2320, 2012.
- [61] M.-L. Zhang and Z.-H. Zhou, "Multi-label learning by instance differentiation," in AAAI, vol. 7, 2007, pp. 669–674.




Zeyu You Zeyu You received her B.S. in Electronics and Information Technology from Huazhong University of Science and Tech (2008) and her M.S. in Electrical and Computer Engineering from Oregon State University (2014). She is currently a Ph.D. Candidate in Electrical and Computer Engineering at Oregon State University, Corvallis, OR. Her current research interests include motif discovering, analysis dictionary learning and multi-instance multi-label learning, and applications to bioacoustics.



Raviv Raich Raviv Raich (SâĂŹ98âĂŞMâĂŹ04-SM'17) received the B.Sc. and M.Sc. degrees from Tel Aviv University, Tel-Aviv, Israel, in 1994 and 1998, respectively, and the Ph.D. degree from the Georgia Institute of Technology, Atlanta, in 2004, all in electrical engineering. Between 1999 and 2000, he was a Researcher with the Communications Team, Industrial Research, Ltd., Wellington, New Zealand. From 2004 to 2007, he was a Postdoctoral Fellow with the University of Michigan, Ann Arbor. Dr. Raich has been with the School of Electrical

Engineering and Computer Science, Oregon State University, Corvallis, as an Assistant Professor (2007-2013) and is currently an Associate Professor (2013-present). His research interests are in statistical signal processing and machine learning. Dr. Raich served as an Associate Editor for the IEEE Transactions On Signal Processing in 2011-2014. He currently serves as the chair of the Machine Learning for Signal Processing (MLSP) Technical Committee of the IEEE Signal Processing Society.



Xiaoli Fern Xiaoli Fern received her Ph.D. degree in Computer Engineering from Purdue University, West Lafayette, IN, in 2005 and her M.S. degree from Shanghai Jiao Tong University (SJTU), Shanghai China in 2000. Since 2005, she has been with the School of Electrical Engineering and Computer Science, Oregon State University, Corvallis, OR where she is currently an associate professor. She received an NSF Career Award in 2011. Dr. Fern is currently serving as action editor for the Machine Learning Journal and regularly serves on the program com-

mittee for top-tier international conferences on machine learning and data mining including NIPS, ICML, ECML, AAAI, KDD, ICDM, SIAM SDM. Her general research interest is in the areas of machine learning and data mining.



Jinsub Kim Jinsub Kim received his Ph.D. in electrical and computer engineering from Cornell University. From September 2013 to June 2014, Jinsub Kim was a postdoctoral associate at the School of ECE at Cornell University. He joined the School of EECS in Oregon State University in August 2014. His research interest spans statistical signal processing, statistical learning, optimization methods, and their applications to security and smart energy systems.

Supplementary Material of Weakly-supervised Dictionary Learning

Zeyu You, Student member, IEEE, Raviv Raich, Senior Member, IEEE,

Xiaoli Z. Fern, Member, IEEE, and Jinsub Kim, Member, IEEE,

APPENDIX C

DERIVATION OF COMPLETE DATA LIKELIHOOD

Given the observed data and the hidden data, we perform the complete data likelihood as:

$$P(\mathcal{D}, \mathcal{H}; \boldsymbol{\theta}, \boldsymbol{\phi}) = P(\mathcal{X}, \mathcal{Y}, I_1 = 1, \dots, I_N = 1, y_1, \dots, y_N; \mathbf{w}, \mathbf{b}, \bar{N}_1, \dots, \bar{N}_N).$$

Using the probability rule of P(A,B) = P(A|B)P(B) and the independence assumption of each observed data point $(x_n, Y_n, I_n = 1)$, the complete data likelihood can be further computed as:

$$P(\mathcal{D}, \mathcal{H}; \boldsymbol{\theta}, \boldsymbol{\phi}) = P(\mathcal{X}) \prod_{n=1}^{N} P(Y_n, y_n, I_n = 1 | x_n; \mathbf{w}, \mathbf{b}, \bar{N}_n).$$

Apply the probabilistic graphic structure in Fig. 2, we have

$$P(\mathcal{D}, \mathcal{H}; \boldsymbol{\theta}, \boldsymbol{\phi}) = P(\mathcal{X}) \prod_{n=1}^{N} P(I_n = 1 | y_n; \bar{N}_n) P(Y_n | y_n)$$
$$\cdot P(y_n | x_n; \mathbf{w}, \mathbf{b}).$$

Plug in the model formulation in (2) and (3) and due to conditional independence assumption of the each time instance label, we arrive the final formulation of the complete data likelihood as:

$$P(\mathcal{D}, \mathcal{H}; \boldsymbol{\theta}, \boldsymbol{\phi}) = P(\mathcal{X}) \prod_{n=1}^{N} [\mathbb{I}_{(Y_n = \bigcup_{t=-\Delta}^{T_n - 1 + \Delta} y_n(t))} + \mathbb{I}_{(Y_n \cup \{0\} = \bigcup_{t=-\Delta}^{T_n - 1 + \Delta} y_n(t))}]$$
$$\mathbb{I}_{(\sum_{t=-\Delta}^{T_n - 1 + \Delta} \mathbb{I}(y_n(t) \neq 0) \leq \bar{N}_n)} \prod_{t=-\Delta}^{T_n - 1 + \Delta} P(y_n(t) | x_n, \mathbf{w}, \mathbf{b}).$$

APPENDIX D

DERIVATION OF FORWARD MESSAGE PASSING ON CHAIN

The derivation of the chain forward message passing is based on the definition of the forward message on the chain model $\alpha_t(\mathbb{L}, l) = P(Y_n^t = \mathbb{L}, N_n^t = l | x_n; \theta^i)$ and the marginal probability

$$P(Y_n^t = \mathbb{L}, N_n^t = l | x_n; \boldsymbol{\theta}^i) = \sum_{Y_n^{t-1}} \sum_{N_n^{t-1}} \sum_{y_n(t)} P(Y_n^t = \mathbb{L}, N_n^t = l, Y_n^{t-1}, N_n^{t-1}, y_n(t) | x_n; \boldsymbol{\theta}^i).$$

The forward message passing update rule can be formulated by marginalizing the previous state variables (Y_n^{t-1}, N_n^{t-1}) and the current time instance $y_n(t)$. Rely on the v-structure on the update step of the chain structure in Fig. 4(a) and the chain rule of the joint probability (P(A, B, C) = P(A|B, C)P(B)P(C)) such that

$$\begin{split} P(Y_n^t &= \mathbb{L}, N_n^t = l, Y_n^{t-1}, N_n^{t-1}, y_n(t) | x_n; \theta^i) \\ &= P(Y_n^t = \mathbb{L}, N_n^t = l | Y_n^{t-1}, N_n^{t-1}, y_n(t)) \cdot \\ P(y_n(t) | x_{nt}; \mathbf{w}^i, \mathbf{b}^i) P(Y_n^{t-1}, N_n^{t-1} | x_n; \theta^i), \end{split}$$

we have

$$\alpha_t(\mathbb{L}, l) = \sum_{\mathbb{A} \in 2^{Y_n}} \sum_{a=0}^{t-1} \sum_{c=0}^C P(Y_n^t = \mathbb{L}, N_n^t = l | Y_n^{t-1} = \mathbb{A})$$

$$N_n^{t-1} = a, y_n(t) = c) P(y_n(t) = c | x_{nt}; \mathbf{w}^i, \mathbf{b}^i)$$

$$P(Y_n^{t-1} = \mathbb{A}, N_n^{t-1} = a | x_n; \boldsymbol{\theta}^i).$$

According to (9) and (10), the conditional probability follows a deterministic rule such that $P(Y_n^t = \mathbb{L}, N_n^t = l | Y_n^{t-1} = \mathbb{A}, N_n^{t-1} = a, y_n(t) = c) = \mathbb{I}(\mathbb{L} = \mathbb{A} \cup \{c\})\mathbb{I}(l = a + \mathbb{I}(c \neq 0))$. Therefore, the update rule of the forward message passing is:

$$\alpha_t(\mathbb{L}, l) = \sum_{\mathbb{A} \in 2^{Y_n}} \sum_{a=0}^{t-1} \sum_{c=0}^C \mathbb{I}(\mathbb{L} = \mathbb{A} \cup \{c\}) \mathbb{I}(l = a + \mathbb{I}(c \neq 0))$$
$$\cdot P(y_n(t) = c | x_n; \mathbf{w}^i) \alpha_{t-1}(\mathbb{A}, a)$$

Due to the constraints that $\mathbb{L} = \mathbb{A} \cup \{c\}$ and $l = a + \mathbb{I}(c \neq 0)$, for a fixed value of \mathbb{L} and l, \mathbb{A} and a can only have one value for a particular class c. Thus the update rule of the forward message can be further simplified as:

$$\alpha_t(\mathbb{L}, l) = P(y_n(t) = 0 | x_n; \mathbf{w}^i) \alpha_{t-1}(\mathbb{L}, l)$$

+
$$\sum_{c=1}^{C} P(y_n(t) = c | x_n; \mathbf{w}^i) \mathbb{I}(l \neq 0)$$

[$\alpha_{t-1}(\mathbb{L}, l-1) + \mathbb{I}(c \in \mathbb{L}) \alpha_{t-1}(\mathbb{L}_{\backslash c}, l)$].

Appendix E

DERIVATION OF BACKWARD MESSAGE PASSING ON CHAIN

The derivation of the chain backward message passing is based on the definition of the backward message on the chain model $\beta_{t-1}(\mathbb{L}, l) = P(Y_n, I_n = 1 | Y_n^{t-1} = \mathbb{L}, N_n^{t-1} = l, x_n; \theta^i, \overline{N}_n)$ and the marginal probability

$$P(Y_n, I_n = 1 | Y_n^{t-1}, N_n^{t-1}, x_n; \boldsymbol{\theta}^i, N_n) = \sum_{Y_n^t} \sum_{N_n^t} \sum_{y_n(t)} P(Y_n, I_n = 1, Y_n^t, N_n^t, y_n(t) | Y_n^{t-1}, N_n^{t-1}, x_n; \boldsymbol{\theta}^i, \bar{N}_n)$$

Rely on the v-structure on the update step of the chain structure in Fig. 4(b) and the chain rule of the conditional probability (P(A, B|C) = P(A|B, C)P(B|C)), we have

$$\begin{split} P(Y_n, I_n &= 1, Y_n^t, N_n^t, y_n(t) | Y_n^{t-1}, N_n^{t-1}, x_n; \boldsymbol{\theta}^i, \bar{N}_n) \\ &= P(Y_n, I_n = 1 | Y_n^t, N_n^t, Y_n^{t-1}, N_n^{t-1}, y_n(t), x_n; \boldsymbol{\theta}^i, \bar{N}_n) \cdot \\ &\quad P(Y_n^t, N_n^t | Y_n^{t-1}, N_n^{t-1}, y_n(t)) P(y_n(t) | x_{nt}; \mathbf{w}^i, \mathbf{b}^i). \end{split}$$

Given the current time joint state node (Y_n^t, N_n^t) , the observed node (Y_n, I_n) is independent of the previous joint state node (Y_n^{t-1}, N_n^{t-1}) and the current time instance $y_n(t)$, so $P(Y_n, I_n = 1|Y_n^t, N_n^t, Y_n^{t-1}, N_n^{t-1}, y_n(t), x_n; \theta^i, \overline{N_n}) = P(Y_n, I_n = 1|Y_n^t, N_n^t, x_n; \theta^i, \overline{N_n})$. Combining the above two equations, we obtain the update rule of the backward message passing as:

$$\beta_{t-1}(\mathbb{L}, l) = \sum_{\mathbb{A} \in 2^{Y_n}} \sum_{a=0}^{t} \sum_{c=0}^{C} P(Y_n, I_n = 1 | Y_n^t = \mathbb{A}, N_n^t = a, \mathbf{X}_n; \bar{N}_n, \mathbf{w})$$

$$P(Y_n^t = \mathbb{A}, N_n^t = a | Y_n^{(t-1)} = \mathbb{L}, N_n^{t-1} = l, y_n(t) = c)$$

$$P(y_n(t) = c | x_n; \mathbf{w}^i, \mathbf{b}^i)$$

Since $P(Y_n^t = \mathbb{L}, N_n^t = l | Y_n^{t-1} = \mathbb{A}, N_n^{t-1} = a, y_n(t) = c) = \mathbb{I}(\mathbb{L} = \mathbb{A} \cup \{c\})\mathbb{I}(l = a + \mathbb{I}(c \neq 0))$ and each one of \mathbb{A}, a is only limited to one value for a particular class c, therefore, the update rule of the forward message passing is:

$$\beta_{t-1}(\mathbb{L}, l) = \sum_{c=0}^{C} \beta_t(\mathbb{L} \cup \{c \neq 0\}, l + \mathbb{I}_{(c\neq 0)}) P(y_n(t) = c | x_n, \mathbf{w}^i, \mathbf{b}^i).$$

APPENDIX F

DERIVATION OF JOINT PROBABILITY ON CHAIN

To calculate the joint probability $P(y_n(t) = c, Y_n, I_n = 1 | x_n; \theta^i, \bar{N}_n)$, we apply a conditional rule that

$$P(y_n(t) = c, Y_n, I_n = 1 | x_n; \boldsymbol{\theta}^i, \bar{N}_n) = P(Y_n, I_n = 1 | y_n(t) = c, x_n; \boldsymbol{\theta}^i, \bar{N}_n) p(y_n(t) = c | x_n; \mathbf{w}^i, \mathbf{b}^i).$$

Once each time instance label $y_n(t)$ is known, the observed state node (Y_n, I_n) is independent of the observed signal x_n and parameter θ , so

$$P(Y_n, I_n | y_n(t) = c, x_n; \boldsymbol{\theta}^i, \bar{N}_n) = P(Y_n, I_n | y_n(t) = c; \bar{N}_n).$$

Since $P(Y_n, I_n | y_n(t) = c; \overline{N}_n)$ can be obtained by marginalizing out the joint state nodes of both (Y_n^t, N_n^t) and (Y_n^{t-1}, N_n^{t-1}) ,

$$P(Y_n, I_n | y_n(t) = c; \bar{N}_n) = \sum_{Y_n^t} \sum_{N_n^t} \sum_{Y_n^{t-1}} \sum_{N_n^{t-1}} \sum_{N_n^{t-1}} P(Y_n, I_n, Y_n^t, N_n^t, Y_n^{t-1}, N_n^{t-1} | y_n(t) = c; \bar{N}_n)$$

Apply the chain rule of the conditional probability (P(A, B|C) = P(A|B, C)P(B|C)),

$$\begin{aligned} P(Y_n, I_n, Y_n^t, N_n^t, Y_n^{t-1}, N_n^{t-1} | y_n(t) &= c; \bar{N}_n) \\ &= P(Y_n, I_n | Y_n^t, N_n^t, Y_n^{t-1}, N_n^{t-1}, y_n(t), x_n; \boldsymbol{\theta}^i, \bar{N}_n) \\ &\quad P(Y_n^{t-1}, N_n^{t-1} | x_n; \boldsymbol{\theta}^i) p(y_n(t) &= c | x_n; \mathbf{w}^i) \end{aligned}$$

Given the current time joint state node (Y_n^t, N_n^t) , the observed node (Y_n, I_n) is independent of the previous joint state node (Y_n^{t-1}, N_n^{t-1}) and the current time instance $y_n(t)$, so $P(Y_n, I_n = 1|Y_n^t, N_n^t, Y_n^{t-1}, N_n^{t-1}, y_n(t), x_n; \theta^i, \bar{N}_n) = P(Y_n, I_n = 1|Y_n^t, N_n^t, x_n; \theta^i, \bar{N}_n) = \beta_t(Y_n^t, N_n^t)$. Combining the above equations, applying the deterministic rule $P(Y_n^t = \mathbb{L}, N_n^t = l|Y_n^{t-1} = \mathbb{A}, N_n^{t-1} = a, y_n(t) = c) = \mathbb{I}(\mathbb{L} = \mathbb{A} \cup \{c\})\mathbb{I}(l = a + \mathbb{I}(c \neq 0))$ and applying the definition of the forward message $P(Y_n^{t-1}, N_n^{t-1}|x_n; \theta^i) = \alpha_{t-1}(Y_n^{t-1}, N_n^{t-1})$, the joint probability is performed as:

$$\begin{split} P(y_n(t) &= c, Y_n, I_n = 1 | x_n; \boldsymbol{\theta}^i, \bar{N}_n) \\ &= \sum_{\mathbb{A} \in 2^{Y_n}} \sum_{a=0}^{t-1} \sum_{\mathbb{L} \in 2^{Y_n}} \sum_{l=0}^t \mathbb{I}(\mathbb{A} = \mathbb{L} \cup \{c\}) \mathbb{I}(a = l + \mathbb{I}(c \neq 0)) \\ \alpha_{t-1}(\mathbb{L}, l) \beta_t(\mathbb{A}, a) \\ &= \sum_{\mathbb{L} \in 2^{Y_n}} \sum_{l=0}^{\bar{N}_n^*} \beta_t (\mathbb{L} \cup \{c \neq 0\}, l + \mathbb{I}(c \neq 0)) \alpha_{t-1}(\mathbb{L}, l)) \\ p(y_n(t) = c | x_n; \mathbf{w}^i), \end{split}$$

where $\bar{N}_n^* = \min(\bar{N}_n - \mathbb{I}(c \neq 0), t).$

APPENDIX G

DERIVATION OF FORWARD MESSAGE PASSING ON TREE

The forward message passing update on tree can be first applied with the definition of the forward message on tree $\alpha_t^{j-1}(\mathbb{L}, l) = P(Y_{nt}^{j-1} = \mathbb{L}, N_{nt}^{j-1} = l|x_n; \theta^i)$ and the marginal probability

$$P(Y_{nt}^{j-1}, N_{nt}^{j-1} | x_n; \boldsymbol{\theta}^i) = \sum_{Y_{n(2t-1)}^j} \sum_{N_{n(2t-1)}^j} \sum_{Y_{n(2t)}^j} \sum_{Y_{n(2t)}^j} \sum_{N_{n(2t)}^j} \sum_{N_{n(2t)}^j} P(Y_{nt}^{j-1}, N_{nt}^{j-1}, Y_{n(2t-1)}^j, N_{n(2t-1)}^j, Y_{n(2t)}^j, N_{n(2t)}^j | x_n; \boldsymbol{\theta}^i)$$

According to the v-structure of the update step in Fig. 6(a), the joint probability can be decomposed as:

$$\begin{split} P(Y_{nt}^{j-1}, N_{nt}^{j-1}, Y_{n(2t-1)}^{j}, N_{n(2t-1)}^{j}, Y_{n(2t)}^{j}, N_{n(2t)}^{j} | x_{n}; \boldsymbol{\theta}^{i}) \\ &= P(Y_{nt}^{j-1}, N_{nt}^{j-1} | Y_{n(2t-1)}^{j}, N_{n(2t-1)}^{j}, Y_{n(2t)}^{j}, N_{n(2t)}^{j}) \cdot \\ &P(Y_{n(2t-1)}^{j}, N_{n(2t-1)}^{j} | x_{n}; \boldsymbol{\theta}^{i}) P(Y_{n(2t)}^{j}, N_{n(2t)}^{j} | x_{n}; \boldsymbol{\theta}^{i}) \end{split}$$

Due to the deterministic rule between $(Y_{nt}^{j-1}, N_{nt}^{j-1})$ and $(Y_{n(2t-1)}^{j}, N_{n(2t-1)}^{j}), (Y_{n(2t)}^{j}, N_{n(2t)}^{j})$ as proposed in (15) and (16), $P(Y_{nt}^{j-1}, N_{nt}^{j-1}|Y_{n(2t-1)}^{j}, N_{n(2t-1)}^{j}, Y_{n(2t)}^{j}, N_{n(2t)}^{j}) = \mathbb{I}(Y_{nt}^{j-1} = _{n(2t-1)}^{j} \cup Y_{n(2t)}^{j})\mathbb{I}(N_{nt}^{j-1} = N_{n(2t-1)}^{j} + N_{n(2t)}^{j})$. Combining the above the equations, we obtain the update rule of the forward message passing on tree as:

$$\begin{split} \alpha_t^{j-1}(\mathbb{L},l) = &\sum_{\mathbb{A} \in 2^{Y_n}} \sum_{a=0}^{\bar{N}_n^{**}} \sum_{\mathbb{E} \in 2^{Y_n}} \sum_{e=0}^{\bar{N}_n^{**}} \mathbb{I}(\mathbb{L} = \mathbb{A} \cup \mathbb{E}) \mathbb{I}(l = a + e) \\ &\cdot \alpha_{2t-1}^j(\mathbb{A}, a) \alpha_{2t}^j(\mathbb{E}, e) \\ &= &\sum_{\mathbb{A} \subseteq \mathbb{L}} \sum_{a=0}^l \alpha_{2t-1}^j(\mathbb{A}, a) \alpha_{2t}^j(\mathbb{L} \setminus \mathbb{A}, l - a), \end{split}$$

where $\bar{N}_{n}^{**} = \min(\bar{N}_{b}, 2^{L-j}) + 1.$

APPENDIX H DERIVATION OF BACKWARD MESSAGE PASSING ON TREE

Given the definition of the backward message on tree $\beta_{2t-1}^{j}(\mathbb{A}, a) = P(Y_n, I_n = 1 | Y_{n(2t-1)}^{j} = \mathbb{A}, N_{n(2t-1)}^{j} = a, x_n; \theta^i, \overline{N}_n)$ and $\beta_{2t}^{j}(\mathbb{E}, e) = P(Y_n, I_n = 1 | Y_{n(2t)}^{j} = \mathbb{E}, N_{n(2t)}^{j} = e, x_n; \theta^i, \overline{N}_n)$, the backward message passing update on tree can be derived based on marginal probabilities:

$$P(Y_n, I_n = 1 | Y_{n(2t-1)}^j, N_{n(2t-1)}^j, x_n; \boldsymbol{\theta}^i, \bar{N}_n)$$

= $\sum_{Y_{n(2t)}^j} \sum_{N_{n(2t)}^j} \sum_{Y_{nt}^{j-1}} \sum_{N_{nt}^{j-1}} P(Y_n, I_n = 1, Y_{n(2t)}^j, N_{n(2t)}^j, Y_{nt}^{j-1}, N_{nt}^{j-1} | Y_{n(2t-1)}^j, N_{n(2t-1)}^j, x_n; \boldsymbol{\theta}^i, \bar{N}_n)$

and

$$P(Y_n, I_n = 1 | Y_{n(2t)}^j, N_{n(2t)}^j, x_n; \boldsymbol{\theta}^i, \bar{N}_n)$$

= $\sum_{Y_{n(2t-1)}^j} \sum_{N_{n(2t-1)}^j} \sum_{Y_{nt}^{j-1}} \sum_{N_{nt}^{j-1}} P(Y_n, I_n = 1, Y_{n(2t-1)}^j, N_{n(2t-1)}^j, Y_{nt}^{j-1}, N_{nt}^{j-1} | Y_{n(2t)}^j, N_{n(2t)}^j, x_n; \boldsymbol{\theta}^i, \bar{N}_n).$

According to the v-structure of the update step in Fig. 6(b), the joint probabilities can be decomposed as:

$$\begin{split} P(Y_n, I_n &= 1, Y_{n(2t)}^j, N_{n(2t)}^j, Y_{nt}^{j-1}, N_{nt}^{j-1} \\ & |Y_{n(2t-1)}^j, N_{n(2t-1)}^j, x_n; \boldsymbol{\theta}^i, \bar{N}_n) \\ &= P(Y_{nt}^{j-1}, N_{nt}^{j-1} | Y_{n(2t)}^j, N_{n(2t)}^j, Y_{n(2t-1)}^j, N_{n(2t-1)}^j) \\ P(Y_n, I_n &= 1 | Y_{nt}^{j-1}, N_{nt}^{j-1}, x_n; \boldsymbol{\theta}^i, \bar{N}_n) \\ & P(Y_{n(2t)}^j, N_{n(2t)}^j | x_n; \boldsymbol{\theta}^i) \end{split}$$

and

$$\begin{split} P(Y_n, I_n &= 1, Y_{n(2t-1)}^j, N_{n(2t-1)}^j, Y_{nt}^{j-1}, N_{nt}^{j-1} \\ & |Y_{n(2t)}^j, N_{n(2t)}^j, x_n; \boldsymbol{\theta}^i, \bar{N}_n) \\ &= P(Y_{nt}^{j-1}, N_{nt}^{j-1} | Y_{n(2t)}^j, N_{n(2t)}^j, Y_{n(2t-1)}^j, N_{n(2t-1)}^j) \\ & P(Y_n, I_n &= 1 | Y_{nt}^{j-1}, N_{nt}^{j-1}, x_n; \boldsymbol{\theta}^i, \bar{N}_n) \\ & P(Y_{n(2t-1)}^j, N_{n(2t-1)}^j | x_n; \boldsymbol{\theta}^i). \end{split}$$

Due to the deterministic rule that

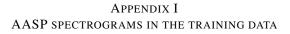
$$\begin{split} & P(Y_{nt}^{j-1}, N_{nt}^{j-1} | Y_{n(2t-1)}^{j}, N_{n(2t-1)}^{j}, Y_{n(2t)}^{j}, N_{n(2t)}^{j}) \\ & = \mathbb{I}(Y_{nt}^{j-1} = _{n(2t-1)}^{j} \cup Y_{n(2t)}^{j}) \mathbb{I}(N_{nt}^{j-1} = N_{n(2t-1)}^{j} + N_{n(2t)}^{j}), \end{split}$$

we derive the update of the backward message passing update rule by combining the above equations as:

$$\beta_{2t-1}^{j}(\mathbb{A},a) = \sum_{\mathbb{L}\in 2^{Y_n}} \sum_{l=0}^{\bar{N}_n^{**}} \sum_{\mathbb{E}\in 2^{Y_n}} \sum_{e=0}^{\bar{N}_n^{**}} \mathbb{I}(\mathbb{L} = \mathbb{A} \cup \mathbb{E}) \mathbb{I}(l = a + e)$$
$$\beta_t^{j-1}(\mathbb{L},l) \alpha_{2t}^{j}(\mathbb{E},e)$$
$$= \sum_{\mathbb{R}\in 2^{Y_n}} \sum_{e=0}^{\bar{N}_n^{**}} \beta_t^{j-1}(\mathbb{A} \cup \mathbb{E}, a + e) \alpha_{2t}^{j}(\mathbb{E},e).$$

and

$$\begin{split} \beta_{2t}^{j}(\mathbb{E},e) &= \sum_{\mathbb{L}\in 2^{Y_n}} \sum_{l=0}^{\bar{N}_n^{**}} \sum_{\mathbb{E}\in 2^{Y_n}} \sum_{e=0}^{\bar{N}_n^{**}} \mathbb{I}(\mathbb{L} = \mathbb{A} \cup \mathbb{E}) \mathbb{I}(l=a+e) \\ \beta_t^{j-1}(\mathbb{L},l) \alpha_{2t-1}^{j}(\mathbb{A},a) \\ &= \sum_{\mathbb{A}\in 2^{Y_n}} \sum_{a=0}^{\bar{N}_n^{**}} \beta_t^{j-1} (\mathbb{A} \cup \mathbb{E}, a+e) \alpha_{2t-1}^{j}(\mathbb{A},a). \end{split}$$



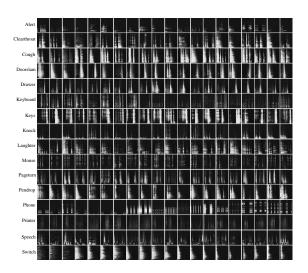


Figure 13: Overview of Office live scene sound transformed spectrograms in AASP challenge