The Radial and Rotational Velocity of ζ Ophiuchi^{*}

T. Zehe**, M. Mugrauer, R. Neuhäuser, A. Pannicke, O. Lux, R. Bischoff, D. Wöckel, D. Wagner

Astrophysikalisches Institut und Universitäts-Sternwarte Jena, Schillergäßchen 2-3, 07745 Jena, Germany

Received 8 June 2017, accepted 18 September 2017 Published online later

Key words stars: individual: ζ Oph - techniques: radial velocities

We present the results of our spectroscopic monitoring campaign of ζ Oph, carried out at the University observatory Jena with the spectrograph FLECHAS between July 2015 and September 2016. The main aim of the project is to determine the radial velocity of the star precisely, as a wide range of radial velocity measurements of ζ Oph are given in the literature. Beside the proper motion and parallax, the radial velocity is an important input parameter for the calculation of the space motion of the star. ζ Oph is considered to be a runaway star and potential former companion of the progenitor star of the pulsar PSR J1932+1059, which both may have been located in a binary system and were then released during a supernova explosion about 1 Myr ago in the Upper Scorpius OB association. For the calculation that the pulsar and ζ Oph could have been at the same place, a radial velocity of -9.0 km/s for ζ Oph was used in the literature. By analysing the hydrogen and helium lines in 48 FLECHAS spectra, we determined the radial velocity of ζ Oph to be $12.2 \pm 3.3 \text{ km/s}$ and the projected rotational velocity to $432 \pm 16 \text{ km/s}$ with no indication for variability.

© 2018 WILEY-VCH Verlag GmbH & Co. KGaA, Weinheim

1 Introduction

For a sample of a few nearby neutron stars and a few OBtype runaway stars, whose proper motion and parallax as well as the radial velocity (RV) were well known, Hoogerwerf et al. (2000, 2001) calculated their flight paths backwards in time to find cases where a runaway star and a neutron star could have been at the same place at the same time. This is possible because the proper motion of runaway stars, which is high compared to the velocity of the surrounding interstellar medium, often points exactly away from the star association from where they were ejected, either by a close encounter between two binary systems or a supernova explosion. The aforementioned cases would be evidence for a supernova in a binary, which formed a neutron star and released the former companion of the supernova progenitor star to become a runaway star. Since RVs of neutron stars are unknown in most cases (except, e.g. when the inclination of a bow shock is known, see e.g. Tetzlaff et al. 2011), the result is probabilistic and true only for a certain RV of the neutron star (see Hoogerwerf et al. 2000, 2001, for further details). The only case, where a runaway star and a neutron star could have been connected was ζ Oph (alias 13 Oph, HD 149757, or HIP 81377), with a distance of $112\pm 3 \text{ pc}$ ($\pi = 8.91\pm 0.20 \text{ mas}$, van Leeuwen 2007), the closest known O-type star, and the pulsar PSR J1932+1059, which may have been released in a supernova about 1 Myr ago in the Upper Scorpius OB association, as described

* Based on observations obtained with telescopes of the University Observatory Jena, which is operated by the Astrophysical Institute of the Friedrich-Schiller University. by Hoogerwerf et al. (2000, 2001). This worked well only when increasing the error bars for the measured (input) data, as they were known at that time (2000) to 10σ (see also Tetzlaff et al. 2011). Later-on, when more precise values for proper motion and parallax of the pulsar became known, including smaller error bars, it did not work well anymore (Bobylev 2008; Tetzlaff et al. 2010; Kirsten et al. 2015). In this context it is important to mention that a wide range of RVs (from -35 km/s to +30 km/s, as summarized in Tab. 1) have been published for ζ Oph in the literature. That includes individual RV measurements, but also average RVs derived from different sets of RV measurements, compiled by the authors. Hoogerwerf et al. (2000, 2001) and Tetzlaff et al. (2010, 2011) all used a RV of -9.0 ± 5.5 km/s for their analysis of ζ Oph.

As ζ Oph, which exhibits an apparent magnitude of V = 2.54 mag (Perryman et al. 1997) and a spectral type of O9.5V (Ebbets 1981 & Marcolino et al. 2009)¹, is too bright for the GAIA satellite² for normal data reduction, we started a spectroscopic monitoring campaign of the star to redetermine and constrain its RV. Once an accurate RV and later on possibly also GAIA data are available for ζ Oph, the origin of ζ Oph and the pulsar PSR J1932+1059 can be reinvestigated. Even if the pulsar progenitor star is not the former companion of ζ Oph, it is possible that the pulsar and/or ζ Oph originated from the Upper Scorpius OB association.

^{**} Corresponding author: e-mail: tamara.zehe@uni-jena.de

¹ Alternatively the star is classified as O9.5 giant by Głębocki & Gnaciński (2005), and O9.2 sub giant by Sota et al. (2014), respectively.

² In the future it might be possible to extract also some kinematic information of ζ Oph from unsaturated GAIA pixels.

RV [km/s]	JD	Reference			
-13.0 ± 5.0		Bobylev et al. 2006			
$+15\pm4$	2447646	Reid et al. 1993			
-9.0 ± 5.5	_	Barbier-Brossat 1989			
$+11\pm3$	2444326	Ebbets 1981			
-12.6 ± 4.1	2440046	Conti et al. 1977			
-10 ± 2.7 -6 ± 6.7 $+12 \pm 8.5$	2434944 2435296 2435647	Buscombe & Morris 1960			
-19 ± 5	_	Wilson 1953			
$\begin{array}{c} +4.6\pm8.6\\ +5.4\pm9.6\\ -17.5\pm10\\ -0.1\pm10.2\\ +2.3\pm14.3\\ -3.2\pm9.1\end{array}$	2442560 2442561 2442562 2442566 2442567 2442568	Garmany et al. 1980			
+8.5	2444771	Harmanec 1989			
$-20 \\ -35 \\ +30 \\ -15$	 	Abt & Biggs 1972			

Tab. 1 Radial velocities of ζ Oph from the literature with their uncertainties and Julian dates (JD) where available.

In this paper we present the results of our spectroscopic monitoring campaign of ζ Oph, carried out at the University Observatory Jena. In section 2 we describe in detail the observations, followed by the data reduction and analysis in section 3. We summarise and discuss the results obtained in the course of our observing project in the last section of this paper.

2 Observations

We initiated our spectroscopic monitoring campaign of ζ Oph in July 2015, utilizing the fibre-linked Échelle spectrograph FLECHAS (Mugrauer et al. 2014), which has a resolving power of $R \approx 9300$ and is operated at the Nasmyth focus of the 90 cm telescope of the University Observatory Jena, which is located close to the small village Großschwabhausen, west of the city of Jena (Pfau 1984). The observatory was established at the Friedrich-Schiller University in 1962 and is utilized since that time for astronomical observations during all clear nights. In the course of our observing project, 48 spectroscopic observations of ζ Oph were taken in 46 nights between July 2015 and September 2016. For all observing nights, spectra of the star were obtained with FLECHAS at the lowest possible air-

Tab. 2 Reference wavelengths of neutral and ionized helium and hydrogen lines (used in this spectroscopic study), sorted by wavelength, with their equivalent width (W_{λ}) , as detected in the FLECHAS spectra of ζ Oph.

Spectral Line	λ_0 [Å]	W_{λ} [Å]	Reference for λ_0
H_{γ}	4340.48	2.64	Lang 1974
He I(4387)	4387.93	0.44	Moore 1945
He I(4471)	4471.48	0.89	Moore 1945
He II(4541)	4541.59	0.19	Moore 1945
He II(4686)	4685.68	0.55	Moore 1945
He I(4713)	4713.15	0.31	Underhill 1995
H_{β}	4861.34	2.52	Lang 1974
He I(4921)	4921.93	0.67	Moore 1945
He I(5015)	5015.68	0.34	Moore 1945
He II(5412)	5411.52	0.52	Moore 1945
He I(6678)	6678.15	0.93	Moore 1945

masses, ranging between 2.1 and 2.9. The minimal possible airmass for ζ Oph at the location of the University Observatory Jena is X = 2.1.

In each observing epoch three spectra with an individual integration time of 150 s were taken of ζ Oph, in order to achieve a sufficiently high S/N ratio and to optimally remove cosmics detected in the individual spectra. Using this observing setup, spectra with S/N ratios in the range of 297 to 719 ($S/N \sim 537$ at $\lambda = 5836$ Å, on average) were taken with FLECHAS. Right before the spectroscopy of the star, for calibration purposes, always three well-exposed flat-field frames of a tungsten lamp were taken, as well as three spectra of a ThAr-lamp (with more than 700 lines detected) for the wavelength calibration, each with an integration time of 5 s. In addition, for the dark current and bias subtraction, three dark frames with integration times of 5 and 150 s were taken in each observing night during evening or morning twilight, respectively.

3 Data Reduction and Analysis

The reduction of the obtained spectroscopic data was performed with a software pipeline that was developed at the Astrophysical Institute Jena and is optimized for the reduction of data taken with FLECHAS. The pipeline is based on IRAF (Tody 1986), ESO-MIDAS (Banse et al. 1983) and ESO-ECLIPSE (Devillard 2001) commands and performs the dark subtraction and flat-fielding of all spectroscopic data, as well as the extraction, wavelength calibration and averaging, including removal of cosmics, of all individual spectral orders (Mugrauer et al. 2014).

Fig. 1 shows exemplary the normalized and ordercombined version of a fully reduced FLECHAS spectrum of ζ Oph with the most prominent absorption lines indicated, among them the hydrogen and helium lines, whose reference wavelengths are also listed in Tab. 2.

Alongside three Balmer lines (H $_{\alpha}$, H $_{\beta}$ and H $_{\gamma}$), 10 absorption lines of neutral and singly ionized helium are detected in the wavelength range covered by FLECHAS.

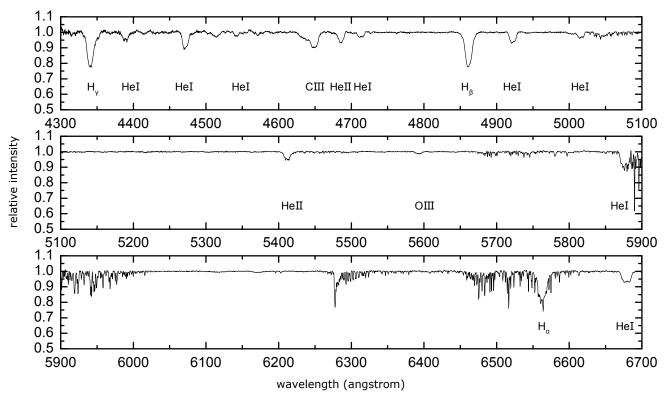


Fig. 1 Normalized spectra of ζ Oph taken with FLECHAS on 2016 June 23. Prominent absorption lines are indicated in the spectrum, among which are the hydrogen and helium lines.

Among these lines, the He I(4541) line was not analysed due to its intrinsic weakness (equivalent width of only 0.19 Å in average). In addition the H_{α} line at $\lambda =$ 6562.81 Å and the He I line at $\lambda =$ 5875.62 Å were also not analysed owing to telluric-line contamination. All spectral lines are significantly broadened, and most of them exhibit narrow emission and absorption peaks in their line profiles, which vary in strength and wavelength over time. These well-known line profile variations in the spectrum of ζ Oph (Walker et al. 1979) are most probably caused by temperature variations in the stellar photosphere, induced by its nonradial pulsation.

For the analysis of the individual spectral lines standard IRAF routines were used. Owing to the strong broadening of the individual spectral lines, their centroid wavelengths λ_{cen} were determined by integrating the detected flux-levels F_{λ} over the whole line profiles:

$$\lambda_{cen} = \frac{\int \lambda F_{\lambda} \, d\lambda}{\int F_{\lambda} \, d\lambda} \tag{1}$$

The centroid wavelength of a spectral line together with its reference wavelength λ_0 yields the corresponding RV of the star and can be calculated via

$$\mathbf{RV} = c \cdot \frac{\lambda_{cen} - \lambda_0}{\lambda_0} + BC \tag{2}$$

were c is the speed of light and BC the barycentric correction, which rectifies for the RV offset between the observing site and the barycenter of the solar system at the observing epoch. The RVs obtained from the analysis of the individual spectral lines are summarized for all observing epochs in Tab. 3, which also lists the average RVs and standard deviations for all lines. The RV standard deviations for all spectral lines are comparable to the typical uncertainties of their RV measurements, taken at all observing epochs.

In addition to the centroid wavelengths we also measured the widths of the spectral lines in all FLECHAS spectra of ζ Oph by determining the wavelengths at which the line profiles start to breach out of the noise floor at the continuum flux level. The measured line-width LW of a spectral line yields the projected rotational velocity vsin(i) of the star:

$$vsin(i) = c \cdot \frac{LW/2}{\lambda_0}$$
 (3)

assuming only rotation as the main line broadening mechanism. The resulting average LWs and estimates of the rotational velocities of ζ Oph for all observing epochs obtained from the analysed spectral lines are summarized in Tab. 4, together with their uncertainties.

Tab. 3 Radial velocities of ζ Oph for all observing epochs obtained from the analysed hydrogen and helium lines in the FLECHAS spectra of the star. We have listed the modified barycentric Julian date (BJD - 2450000) of the individual observing epochs, the airmass (X), and the S/N-ratio (at $\lambda = 5836$ Å) of the spectra, as well as the determined radial velocities³ of all lines in km/s. The average (<x>) and standard deviation (Δx) of all quantities are listed in the last two rows of the table.

Observing Epoch	X	S/N	Ηγ	He I (4387)	He I (4471)	He II (4686)	He I (4713)	${\rm H}_{\beta}$	He I (4921)	He I (5015)	He II (5412)	He I (6678)
BJD-2450000			[km/s]	[km/s]	[km/s]	[km/s]	[km/s]	[km/s]	[km/s]	[km/s]	[km/s]	[km/s]
7213.39	2.1	379	21.02	49.89	-26.16	19.97	14.99	0.70	13.90	24.61	13.02	23.90
7214.39	2.1	573	24.30	40.18	-10.95	20.30	23.88	-1.65	12.89	49.04	15.02	26.58
7220.40	2.2	565	22.77	39.92	-16.61	23.87	4.54	1.90	6.79	53.21	19.57	30.15
7220.10	2.2	521	23.64	49.33	-2.97	9.20	-1.36	1.21	15.30	59.02	8.21	21.81
7233.38	2.3	436	20.41	41.79	-10.91	7.11	6.23	-3.15	15.84	-0.11	4.77	12.96
7500.55	2.2	699	8.03	37.89	-32.96	12.76	-24.09	-9.26	3.20	12.91	11.45	1.15
7507.56	2.1	646	15.45	79.59	-16.74	15.44	27.94	-1.22	8.24	18.36	15.59	18.95
7511.50	2.2	662	18.58	93.15	-22.73	7.68	17.03	3.28	19.76	26.28	15.10	23.44
7516.54	2.1	591	19.27	45.71	-14.95	11.89	0.12	-0.25	-1.22	10.43	22.64	17.57
7517.60	2.3	538	26.67	45.13	-9.54	9.18	-0.21	-0.13	13.01	31.94	24.87	25.26
7519.48	2.2	524	23.84	44.40	-13.27	14.43	1.58	4.34	6.71	18.54	15.45	14.52
7520.46	2.4	451	18.18	58.92	-18.65	11.47	-6.05	-2.88	9.80	25.26	10.59	9.82
7527.49	2.1	432	27.30	61.81	-16.43	17.93	11.30	8.74	11.34	27.67	23.52	24.70
7528.54	2.1	605	21.73	78.10	-22.82	14.60	14.58	1.26	16.78	49.54	15.74	23.44
7535.45	2.2	502	16.96	66.48	-26.37	8.25	11.92	-7.32	6.46	22.91	25.67	11.94
7546.51	2.2	509	25.16	39.68	-7.23	5.61	32.10	0.41	26.18	27.42	10.23	25.71
7547.39	2.4	517	19.70	39.12	-16.60	6.06	7.36	-7.17	11.18	27.66	12.68	19.46
7549.49	2.2	319	25.94	33.02	-22.62	17.92	-4.79	-1.14	5.02	6.75	19.39	20.62
7555.49	2.3	503	23.76	44.99	-31.77	18.91	2.47	0.24	9.77	17.89	24.44	22.19
7562.40	2.1	703	23.27	68.02	-17.17	11.70	4.77	-1.62	8.85	39.03	9.98	20.31
7563.40	2.1	686	17.37	70.56	-18.41	6.12	2.68	-4.90	6.40	27.56	9.78	15.96
7568.39	2.1	284	31.78	37.44	-20.34	20.79	-0.82	-1.53	5.25	11.40	18.92	14.39
7575.45	2.5	372	15.55	71.30	-4.26	9.91	8.85	-6.18	10.92	7.15	10.06	6.11
7576.44	2.3	443	23.14	63.83	-11.71	6.02	-8.95	-3.37	14.64	14.98	8.52	20.52
7588.37	2.3	684	17.38	42.75	-26.79	4.30	-16.59	-1.60	14.30	21.03	1.67	19.18
7589.37	2.1	651	9.41	29.09	-26.51	7.88	6.28	-6.49	0.50	15.91	9.10	13.95
7590.35	2.1	413	21.11	61.85	-22.05	1.44	-6.90	-8.52	8.23	1.56	3.07	13.90
7591.36	2.1	297	18.38	63.56	-19.01	14.13	-25.05	-5.36	11.71	14.38	23.38	22.71
7597.36	2.2	394	16.90	56.19	-19.41	12.62	-1.34	-6.87	12.42	27.41	9.81	14.53
7597.37	2.3	409	22.44	32.85	-13.52	19.52	-15.16	-2.29	2.56	23.93	6.51	16.22
7611.33	2.3	437	21.86	7.04	-23.21	5.24	1.21	-4.29	5.63	1.30	9.78	1.75
7617.31	2.3	500	21.00	49.28	-16.80	5.85	-11.74	-5.28	4.64	23.74	13.34	10.02
7618.31	2.3	595	24.06	84.28	-15.97	12.31	0.57	-1.48	0.04	4.44	14.77	21.50
7619.31	2.3	613	18.54	44.56	-24.28	9.95	-0.57	-9.28	5.47	19.07	18.13	7.99
7619.33	2.5	629	23.11	31.66	-18.17	8.16	12.99	0.22	12.01	5.20	12.05	24.27
7624.31	2.4	681	14.19	63.24	-25.06	15.56	-23.75	-3.76	-5.36	25.18	11.89	8.50
7625.31	2.4	719	23.18	44.41	-21.22	9.28	-8.75	2.28	13.51	30.68	6.44	25.49
7626.30	2.4	710	22.55	53.31	-19.35	9.54	42.17	-1.14	18.97	21.63	7.85	25.09
7631.29	2.4	507	19.16	39.06	-11.20	8.75	16.36	-7.11	9.71	13.14	11.56	17.14
7632.30	2.5	706	20.24	31.00	-23.32	16.67	16.09	-2.23	15.15	35.63	9.13	19.73
7633.32	2.9	386	23.47	71.25	-33.76	-13.49	-17.14	-12.04	-11.68	30.03	25.58	6.11
7638.28	2.5	559	31.51	42.75	-10.01	10.21	13.53	-0.28	15.64	12.32	17.48	30.68
7639.28	2.6	613	19.14	53.64	-29.91	-1.04	-15.42	-8.06	5.81	10.44	6.40	18.56
7640.27	2.5	675	14.93	44.61	-26.85	3.93	-7.68	-6.38	-3.90	8.02	3.47	9.02
7644.28	2.7	564	14.94	78.47	-15.74	6.07	7.45	-7.30	7.28	24.22	6.70	9.08
7645.26	2.5	567	18.48	35.56	-18.90	7.78	-3.52	-7.02	6.10	26.32	6.55	14.48
7646.27	2.3	509	9.11	34.65	-17.09	-5.15	-34.61	-13.12	-7.18	21.08	6.42	5.42
7653.25	2.7	509	15.47	31.60	-20.10	14.20	-9.17	-8.52	4.90	15.26	6.98	13.72
<x></x>	2.7	537	20.3	50.6	-19.0	10.2	1.4	-3.2	8.4	21.7	12.8	17.1
Δx	0.2	118	5.0	17.2	7.0	6.9	15.2	4.4	7.2	13.2	6.4	7.3
	0.2	110	5.0	11.4	7.0	5.7	10.2	1.1		10.2	5.1	

³ The typical RV uncertainties of individual line measurements are: 14.4, 6.6, 6.8, 5.0, 5.3, 3.2, 5.2, 10.3, 6.4, and 7.2 km/s, given in the same order as in the table.

Tab. 4 Determined average linewidth (LW) and derived rotational velocities vsin(i) of ζ Oph with their uncertainties.

Spectral Line	LW [Å]	vsin(i) [km/s]
He I(4387)	13.3 ± 1.9	454.4 ± 64.9
He I(4471)	13.3 ± 1.5	445.9 ± 50.8
He II(4686)	13.1 ± 1.2	419.9 ± 37.5
HeI(4713)	12.6 ± 1.1	401.1 ± 36.2
HeI(4921)	15.0 ± 1.4	457.5 ± 42.9
HeI(5015)	13.7 ± 1.4	408.5 ± 41.5
He II(5412)	17.7 ± 2.2	489.8 ± 61.2
HeI(6678)	19.6 ± 1.9	439.2 ± 42.5

4 **Results and Discussion**

In the course of our spectroscopic monitoring campaign of ζ Oph between July 2015 and September 2016, wellexposed spectroscopic data ($S/N \sim 537$, on average) were collected with FLECHAS in 48 observing epochs.

While Cazorla et al. (2017), Mason et al. (2009), and Bobylev et al. (2006) classify ζ Oph as a single star, Chini et al. (2012) report the star to be a double-lined (SB2) spectroscopic binary. However, as it is illustrated in Fig. 2 our spectroscopic data of the star does not show any evidence for binarity. Other than the known line profile variations of the star in particular no line splitting, which is expected for a SB2 binary, was detected throughout our observing campaign of ζ Oph.

We used the widths and centroid wavelengths of 10 hydrogen and helium lines, all well detected in the FLECHAS spectra between 4300 and 6700 Å, to derive the projected rotational velocity and the RV of the star. The average projected rotational velocities vsin(i) of the star with their uncertainties, calculated from the widths of the analysed spectral lines, are illustrated in Fig. 3. The hydrogen lines cannot be used for the determination of the rotational velocity because beside rotation broadening, these lines are also significantly Doppler-broadened. The projected rotational velocities, obtained from the widths of the helium lines all range between 400 and 490 km/s.

The break-up or critical rotational velocity of a star depends on its mass M and radius R:

$$v_{crit} = \sqrt{\frac{GM}{R}} \tag{4}$$

with the gravitational constant $G = 6.67 \cdot 10^{-11} \text{ m}^3 \text{kg}^{-1} \text{s}^{-2}$ and with $M = 13^{+10}_{-6} \text{ M}_{\odot}$, $R = 9.2^{+1.7}_{-1.4} \text{ R}_{\odot}$, as estimated by Marcolino et al. (2009) for ζ Oph we expect a break-up velocity of about $v_{crit} = 519^{+248}_{-168} \text{ km/s}$. In addition, we estimated the uncertainty of v_{crit} that originates from the different spectral types and luminosity classes of ζ Oph given in the literature, using the typical stellar properties of late Oand early B-type dwarfs and giants, taken from Cox (2000). We obtain v_{crit} in the range between $\sim 700 \text{ km/s}$ for dwarfs

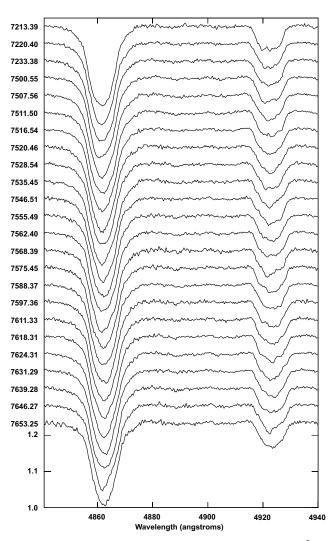


Fig. 2 Wavelength range between ~ 4840 and 4940 Å of a selection of 24 spectra taken in the course of our observing campaign of ζ Oph. The date of each observing epoch is given in the left-most position in the format BJD – 2450000. The spectra are shifted along the y-axis with the corresponding scaling, which is shown in the lower left corner of the diagram. The line profile variations of the H_β- and He I(4921) lines are clearly visible between the individual observing epochs, while no clear line splitting, typical for a SB2 binarity, could be detected.

and ~ 500 km/s for giants, which correspond well with the uncertainty of v_{crit} derived above.

The projected rotational velocities derived from the widths of the He I and He II lines are all consistent with each other within their uncertainties; hence the weighted average of the projected rotational velocities is $vsin(i) = 432 \pm 16$ km/s. Therefore the star rotates near its break-up velocity and the minimal possible inclination of the stellar rotation axis is $i = 56^{\circ}$ (respectively as low as $i = 34^{\circ}$ considering the 1σ uncertainty of v_{crit}). The obtained value of vsin(i) is in good agreement with those obtained by others earlier, for example, 420 ± 8 km/s by Harmanec (1989),

30 25

20

15

10

5

individual spectral lines.

Average projected rotational velocities vsin(i)Fig. 3 with their uncertainties derived from the widths of the analyzed helium lines in the FLECHAS spectra of ζ Oph. The projected critical rotational velocity $v_{\rm crit} = 519 \,\rm km/s$ is illustrated as a dotted line. The solid line shows the weighted average of the projected rotational velocities derived from the widths of the helium lines, with its uncertainty indicated with dashed lines.

 ~ 415 km/s by Walker (1991), or 400 ± 20 km/s by Reid et al. (1993), while it deviates at the 2σ level from vsin(i)values reported by Cazorla et al. (2017) $(378 \pm 15 \text{ km/s})$, van Belle (2012) (~ 385 km/s), and Howarth et al. (1997) (372±30 km/s). Zorec et al. (2016), and Simón-Díaz & Herrero (2014) obtained even smaller values of 344 ± 34 km/s and ~ 319 km/s, respectively.

In addition to their use for the determination of the rotational velocity of ζ Oph the hydrogen and helium lines were also used to derive the RV of the star. As illustrated in Fig. 4 with the He II(4686) and He I(4921) line no significant trends or variations are present in the RVs obtained from the analysis of the individual spectral lines throughout our spectroscopic monitoring campaign of the star. However, the RVs exhibit standard deviations of up to 17.2 km/s, which is quite comparable to the typical uncertainties of the RV measurements obtained for the different spectral lines in all observing epochs.

Furthermore, the standard deviation of all obtained RV measurements is 19.9 km/s, which is in the same order of magnitude as that of the published RVs of ζ Oph (15 km/s), that is, the wide scatter of RV measurements found for the star in the literature could well be attributed to the RV fluctuations induced by the intrinsic width of the spectral lines of the star and/or their known profile variations.

In Fig. 5 the RVs of the individual H and He lines are shown, together with their uncertainties. It is noticeable that the radial velocities of He I(4387) and He I(4471) deviate from the other determined RVs. However, this deviation is not due to the wavelength calibration of the instrument,

radial velocity [km/s] 0 -5 - Hell(4686) -10 Hel(4921) -15 7700 7200 7300 7400 7500 7600 BJD-2450000 Radial velocities of ζ Oph obtained from the anal-Fig. 4 ysis of the HeII(4686) (grey dots) and HeI(4921) line (black squares), as well as their average RV's (dashed lines) for all observing epochs. The typical uncertainty of the in-

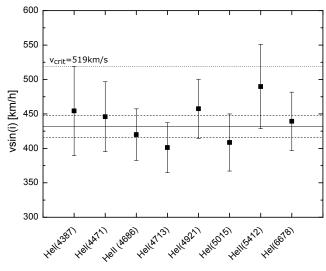
dividual radial velocity measurements is about 7 km/s. No

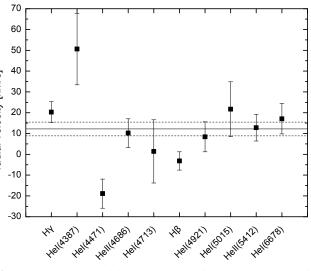
significant trends are present in the radial velocities of the

70 60 50 40 radial velocity [km/s] 30 20

Radial velocities determined from the analysis of Fig. 5 the hydrogen and helium lines, together with their weighted average (solid line) and uncertainty (dashed lines), excluding the He I(4387) and He I(4471) line.

which shows in all spectra over the whole covered spectral range a root mean square of only 20 mÅ (1.4 km/s of absolute RV precision). In addition, the long-term RV stability of the instrument had already been established earlier, for example, by Irrgang et al. (2016) and recently by Bischoff et al. (2017). The average RV of all lines is 12 km/s and the RVs of most of the helium lines agree well within their uncertainties with the average RV value, that is, they show deviations from the average RV of less than 1σ , which is consistent with Gaussian noise. In contrast, the RVs of the H lines (H $_{\beta}$ and H $_{\gamma}$) as well as the HeI(4387) and He I(4471) line deviate from the average RV by more than





 1.7σ , which is unexpected for the given number of RV measurements, assuming Gaussian noise only. For the RV determination, we therefore exclude these lines and obtain a weighted average of 12.2 ± 3.3 km/s for the RV of ζ Oph. This result is in good agreement with some RV determinations obtained earlier in other spectroscopic monitoring campaigns of the star, for example, 15 ± 4 km/s by Reid et al. (1993), or 11 ± 3 km/s by Ebbets (1981). Some of the negative RV values in the literature might have been obtained from the interstellar sodium lines (Na D1 line at $\lambda = 5895.94$ Å and the Na D2 line at $\lambda = 5889.97$ Å) as we obtain $RV = -17.0 \pm 3.1$ km/s for those.

With one of the previously published radial velocities of ζ Oph (-9.0 ± 5.5 km/s, possibly coming from the interstellar Na lines), it was suggested that this star and the pulsar PSR J1932+1059 were located (about 1 Myr ago) at the same time and the same place inside the Upper Scorpius OB association, which would work for a certain radial velocity of the pulsar that is otherwise unknown. With Tetzlaff et al. (2010, 2011) and Kirsten et al. (2015) doubting the common origin of these two stars, and with the positive radial velocity of ζ Oph, it is even more clear that it is not a former companion of the PSR J1932+1059 progenitor released by its supernova. Their origins are unclear.

Acknowledgements. We would like to thank all observers who have participated in some of the observations of this project, obtained at the University Observatory Jena: in particular T. Heyne, S. Buder, H. Gilbert and C. Güngor. We also acknowledge Kerstin Weis, Dominik Bomans and Matthias Ammler-von Eiff for their valuable comments on an earlier version of this manuscript. This publication makes use of data products of the SIMBAD and VizieR databases, operated at CDS, Strasbourg, France.

References

- Abt, H. A., & Biggs, E. S. Bibliography of stellar radial velocities 1972, New York: Latham Process Corp., 1972
- Banse, K., Crane, P., Grosbol, P., et al. 1983, The Messenger, 31, 26
- Barbier-Brossat, M. 1989, A&AS, 80, 67
- Bischoff, R., Mugrauer, M., Zehe, T., et al. 2017, Astronomische Nachrichten, 338, 671
- Bobylev, V. V. 2008, Astronomy Letters, 34, 686
- Bobylev, V. V., Goncharov, G. A., & Bajkova, A. T. 2006, Astronomy Reports, 50, 733
- Buscombe, W. & Morris, P. M. 1960, MNRAS, 121, 263
- Cazorla, C., Morel, T., Nazé, Y., et al. 2017, A&A, 603, A56
- Chini, R., Hoffmeister, V. H., Nasseri, A., Stahl, O., & Zinnecker, H. 2012, MNRAS, 424, 1925
- Conti, P. S., Leep, E. M. & Lorre, J. J. 1977, ApJ, 214, 759
- Cox, A. N. 2000, Allen's Astrophysical Quantities, Springer-Verlag, New York
- Devillard, N. 2001, Astronomical Data Analysis Software and Systems X, Astronomical Society of the Pacific Conf. Ser., 238, 525
- Ebbets, D. 1981, PASP, 93, 119
- Garmany, C. D., Conti, P. S. & Massey, P. 1980, ApJ, 242, 1063

- Głębocki, R., & Gnaciński, P. 2005, European Space Agency, SP-560, 571
- Harmanec, P. 1989, Bulletin of the Astronomical Institutes of Czechoslovakia, 40, 201
- Hoogerwerf, R., de Bruijne, J. H. J., & de Zeeuw, P. T. 2000, ApJL, 544, L133
- Hoogerwerf, R., de Bruijne, J. H. J., & de Zeeuw, P. T. 2001, A&A, 365, 49
- Howarth, I. D., Siebert, K. W., Hussain, G. A. J., & Prinja, R. K. 1997, MNRAS, 284, 265
- Irrgang, A., Desphande, A., Moehler, S., Mugrauer, M., & Janousch, D. 2016, A&A, 591, L6
- Kirsten, F., Vlemmings, W., Campbell, R.M., Kramer, M., & Chatterjee, S. 2015, A&A, 577, A111
- Lang, K. -R. Astrophysical formulae: A compendium for the physicist and astrophysicist 1974, Springer-Verlag, New York
- Marcolino, W. L. F., Bouret, J.-C., Martins, F., et al. 2009, A&A, 498, 837
- Mason, B. D., Hartkopf, W. I., Gies, D. R., Henry, T. J., & Helsel, J. W. 2009, AJ, 137, 3358
- Moore, C. E. 1945, Contributions from the Princeton University Observatory, 20, 1
- Mugrauer, M., Avila, G., & Guirao, C. 2014, Astronomische Nachrichten, 335, 417
- Perryman, M. A. C., Lindegren, L., Kovalevsky, J., et al. 1997, A&A, 323, L49
- Pfau, W. 1984, Jenaer Rundschau, 29, 121
- Reid, A. H. N., Bolton, C. T., Crowe, R. A., et al. 1993, ApJ, 417, 320
- Simón-Díaz, S., & Herrero, A. 2014, A&A, 562, A135
- Sota, A., Maíz Apellániz, J., Morrell, N. I., et al. 2014, ApJS, 211, 10
- Tetzlaff, N., Neuhäuser, R., Hohle, M. M., & Maciejewski, G. 2010, MNRAS, 402, 2369
- Tetzlaff, N., Eisenbeiss, T., Neuhäuser, R., & Hohle, M. M. 2011, MNRAS, 417, 617
- Tody, D. 1986, Proceedings of SPIE, 627, 733
- Underhill, A. B. 1995, ApJS, 100, 433
- van Belle, G. T. 2012, A&AR, 20, 51
- van Leeuwen, F. 2007, A&A, 474, 653
- Walker, G. A. H. 1991, European Southern Observatory Conference and Workshop Proceedings, 36, 27
- Walker, G. A. H., Yang, S., & Fahlman, G. G. 1979, ApJ, 233, 199
- Wilson, R. E. 1953, General catalogue of stellar radial velocities. Carnegie Institution Washington
- Zorec, J., Frémat, Y., Domiciano de Souza, A., et al. 2016, A&A, 595, A132