Nontrivial Metallic State of Molybdenum Disulfide

Zi-Yu Cao, ^{1,2,3} Jia-Wei Hu, ³ Alexander F. Goncharov, ^{1,2,4} and Xiao-Jia Chen^{3,*}

¹Key Laboratory of Materials Physics, Institute of Solid State Physics,

Chinese Academy of Sciences, Hefei 230031, China

²University of Science and Technology of China, Hefei 230026, China

³Center for High Pressure Science and Technology Advanced Research, Shanghai 201203, China

⁴Geophysical Laboratory, Carnegie Institution of Washington, Washington, DC 20015, U.S.A.

(Dated: July 9, 2021)

The electrical conductivity and Raman spectroscopy measurements have been performed on MoS_2 at high pressures up to 90 GPa and variable temperatures down to 5 K. We find that the temperature dependence of the resistance in a metallic $2H_a$ phase has an anomaly (a hump) which shifts with pressure to higher temperature. Concomitantly, a new Raman phonon mode appears in the metallic state suggesting that the electrical resistance anomaly may be related to a structural transformation. We suggest that this anomalous behavior is due to a charge density wave state, the presence of which is indicative for a possibility for an emergence of superconductivity at higher pressures.

PACS numbers: 73.90.+f, 78.30.-j, 71.30.+h, 71.45.Lr

Two-dimensional (2D) materials are characterized by a strong anisotropy of the intra-versus inter-layer bonding. This remarkable difference brings up unique notions such as 2D materials which can be exploited for practical applications [1]. One of the most exposed materials of such a kind is graphene [1, 2], which also brought the interests to inorganic materials with unique electronic [3], optical [4] attributes and high mobility [5]. However, graphene is a gapless (semimetallic) material which restricts its possible applications. In contrast, the transition-metal dichalcogenides (TMDs), quasi-2D material with distinct structures and unique physical properties [6–10], possess a non-zero band gap that could also be tuned. Therefore, TMDs are currently attracted enormous research interests. MoS₂ is one of the most extensively investigated member of TMDs, and it can be prepared as a 2D material via mechanical exfoliation [4, 11]. By varying the number of layers, MoS₂ can be transformed from an indirect band-gap semiconductor to a direct band-gap semiconductor [11]. Monolayer MoS₂ has mechanical properties almost as good as graphene, but unlike graphene, possesses a direct bandgap. Thus, MoS₂ shows an excellent potential to replace graphene in the next generation nanoelectronics applications [12-16. Furthermore, doping of 2D MoS₂ has been shown to change the electronic and structural properties dramatically that results to metallization, formation of the charge density wave (CDW) [17] and eventually superconducting states [18, 19]. Similar structural effects related to 2Hto 1T transition (from trigonal to octahedral TM coordination) have been found in other doped TMDs (MoTe₂), confirmed by Raman spectroscopy measurements [20] including the case when 1T phase has been stabilized by pressure and superconductivity appears accordingly [21].

The application of external pressure is an alternative (to doping) way to tune the electronic as well as crystal structure. MoS_2 transforms from $2H_c$ to $2H_a$ phase

(through a sliding of the layers) above 20 GPa along with a metallization [22, 23]. However, the resistivity measurements show that the temperature dependence of the resistivity is not monotonous in both semiconducting and metallic regimes revealing a pressure dependent hump in the resistivity—temperature curves [22]. This suggests that an additional electronic or structural ordering in MoS₂ at low temperatures and high pressures. It is common for TMDs with both major structural types 2H and 1T to demonstrate CDW phenomena, which lower the symmetry of their quasi-2D structures [24–28]. It has been noticed that the presence of CDW indicates the proximity of superconducting state emerging at lower temperatures. These two states have been shown to demonstrate the competing orders which could also be applied to high-temperature superconductors [29]. The highest superconducting critical temperature is observed in materials with CDW ordering that occurs at the comparable temperatures [30, 31]. Superconductivity in MoS₂ has been observed for heavily doped 2D materials [18] but no CDW state has not been reported. It remains largely unclear whether superconductivity in 2H-MoS₂ could be induced by application of high pressure [32] and will it be related to CDW state.

In this work, we report on the electrical transport and Raman spectroscopy measurements of MoS₂ at high pressures and low temperatures. Anomalies are discovered in both the resistance—temperature (R-T) curves and the Raman spectra. A hump in the R-T dependence has been observed in both semiconducting and metallic states increasing in temperature with pressure. In the metallic phase a new Raman band appears increasing in intensity with pressure and then diminishing and on cooling down. We connect the R-T hump and this new Raman feature as well as an anomalous behavior of the regular phonon modes with developing of a CDW order on MoS₂ at high pressure by analogy with observations of similar states

in other (commonly heavier) TMDs. Furthermore, this order is indicative for a possible superconducting order at higher pressures.

Four MoS₂ samples have been investigated in separate electrical resistance (A) and Raman (B, C, and D) experiments. For electrical resistance (A) measurements, a miniature diamond anvil cell with anvils in 300 μm culet was used. A sample chamber of diameter 120 μm was formed by drilling in the c-BN gasket positioned then situated between tips of two diamond anvils. Four Pt wires were adhered to the sample with silver epoxy by the Van Der Pauw method [33] to measure the in plane resistance. Daphne oil 7373 was used as a pressure transmitting medium to ensure hydrostatic pressure conditions in the sample chamber. The pressure was determined by the spectral shift of the ruby fluorescence R1 peak. Resistance was measured in the Physical Property Measurement System (by Quantum Design). For Raman (B, C, and D) experiments, a Mao-Bell diamond anvil cell with 200 μm culet, low fluorescence diamonds, and rhenium gasket combined with a He continuous flow cryostat was used for high-pressure and low-temperature Raman measurements. Neon was loaded as the pressure transmitting medium. Pressure was measured in situ at high pressure and low temperatures using a ruby fluorescence technique. The temperature was measured using a Pt resistance sensors attached to the diamond anvil cell close to the sample with a typical precision of ± 0.5 K. The Raman spectra were measured using a single stage spectrograph equipped with an array thermoelectrically cooled CCD detector. The Raman notch filters were of a very narrow bandpass (Optigrate) allowing Raman measurements down to 10 cm⁻¹ in the Stokes and AntiStokes [34]. The 488 nm excitation line was used to illuminate an approximately 5 $\mu m \times 5 \mu m$ spot on the newly cleaved shining surface of MoS₂. The Raman spectra were measured with laser power down to 1 mW to avoid laser heating effects.

Figures 1(a) and 1(b) display the R-T curves obtained at various pressures around the semiconductormetal transition. The resistance declines by 3 magnitude with increasing pressure up to 27.3 GPa at room temperature. Below 20 GPa, the R-T curves exhibit an overall semiconducting behavior, but a hump is observed reversing the slope in the temperature interval below the maximum. When pressure is increased above 20 GPa, a phase transition from $2H_c$ to $2H_a$ occurs [22, 23], and the system turns into a metallic state [35, 36]. However, we find that above 20 GPa, the R-T curves show an anomaly, where a generally metallic behavior turns into a semiconducting one at temperatures above the hump. Moreover, the R-T slope is nearly zero (if not negative) in the limit of low temperatures. The hump is moving to higher temperatures with pressure.

The presence of a hump in the R-T curve is a common behavior for TMDs and it was related to the presence

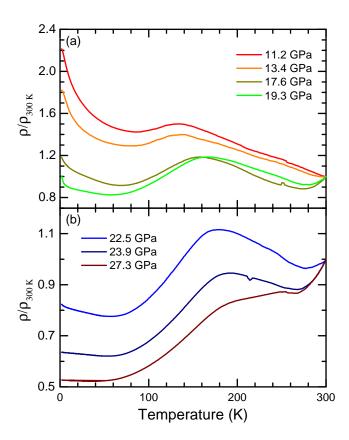


FIG. 1: Temperature dependence of the resistance of ${\rm MoS_2}$ at various pressures measured at 300 K. (a) Semiconducting behavior at pressures below 20 GPa. (b) Metal behavior at pressures between 20 GPa and 30 GPa.

of CDW state [37], which results in a crossover on the resistance behavior due to the electronic scattering by CDW fluctuation changing the R-T slope and character at low temperatures. This behavior can also be considered as due to the fact that a portion of the Fermi surface becomes gapped in CDW state [38]. As a quasi-2D compound, MoS₂ has immense potential to enter into CDW state below certain temperature. Thus, CDW state is a possible candidate in the observed nontrivial metallic state (Fig. 1).

For better understanding of the nontrivial metallic state, we performed Raman measurements in the pressure-temperature range of interest near the $2H_c$ to $2H_a$ transition and in high-pressure phase up to 90 GPa (Figs. 2-4). The $2H_c$ to $2H_a$ transition is isostructural, so the same Raman fundamental modes are expected to be observed in the spectra: $A_{1g}+E_{1g}+2E_{2g}$. At ambient conditions these modes are observed at $32 (E_{2g}^2)$, $287 (E_{1g})$, $381 (E_{2g}^1)$, and $409 (A_{1g}) \text{ cm}^{-1}$ [39]. Our low temperature Raman spectra demonstrate that these modes behave quite similar to the observations reported at room temperature [22]. However, the E_{1g} and E_{2g}^2 modes are weak (see also Refs. [24, 27] for other TMDs), and could not be observed in some of our spectra. In addition,

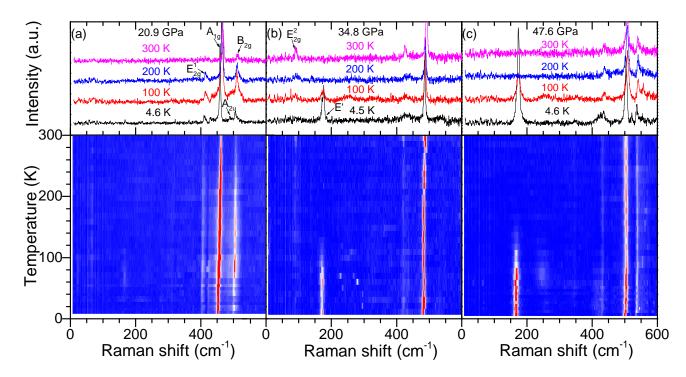


FIG. 2: Raman data of MoS₂ at various temperatures at 20.9 GPa (sample B) (a), 34.8 GPa (sample C) (b), and 47.6 GPa (sample B) (c). The upper panels are the spectra at various temperatures and the bottom panel is the 2D presentation in the Raman frequency—temperature coordinates.

in some Raman experiments (e.g. sample B) we have observed Raman-forbidden modes above the position of the A_{1g} mode, which we tentatively assigned to out of plane A_{2u} and B_{2g} infrared and inactive modes [40], respectively. As in Ref. [22], we find that E_{2g}^2 and E_{2g}^1 modes show discontinuities in frequency, while the A_{1g} mode changes the pressure slope demonstrating the $2H_c$ to $2H_a$ transition. At 5.7 K the transition starts at 25 GPa and is completed at nearly 50 GPa compared to the 20-40 GPa range at room temperature [22]. Based on the results of previous experiments [22] our temperature runs at 20.9, 34.8, and 47.6 GPa (Fig. 2) should be referred to semiconducting $2H_c$, mixed $2H_c$ and $2H_a$, and mainly metallic $2H_a$ phases, respectively.

A new mode at $174~\rm cm^{-1}$ (E') appears in the metallic $2H_a$ phase at 30 GPa at 5.7 K and increases in intensity with pressure. This mode becomes very strong at 40-50 GPa, but drops in intensity at higher pressures. The frequency of this mode is almost pressure independent up to 50 GPa, but it softens at higher pressures reaching 156 cm⁻¹ at 80 GPa—the highest pressure investigated here. In the temperature scans at 35-50 GPa, the intensity of this E' mode stays almost constant below approximately 60 K, and then drops down so the mode nearly vanishes above $130-150~\rm K$ (Fig. 3). The frequency of the E' mode remains essentially unchanged. The origin of this new E' peak is likely a phonon mode as will be discussed below. Concomitantly, other phonon modes show anomalous temperature dependencies. The A_{1q} mode shows a

softening, while the E_{2g}^1 modes dramatically broadens. These anomalous changes suggest the presence of an additional phase transition or electronic ordering, which we tentatively assign to CDW. The lock in temperature related to this phonon anomaly, T_{CDW} , is comparable to that where the hump in electrical resistance appears at pressures above 50 GPa (Fig. 4), but disagrees at lower pressures. This is likely because the phonon anomalies can only be observed in the metallic $2H_a$ phase states (including mixed $2H_c$ - $2H_a$), while the conductivity hump could be observed in the $2H_c$ semiconducting and $2H_c$ - $2H_a$ mixed phase samples.

A newly observed E' mode is in a good correspondence in frequency with a transverse acoustic modes near the Brillouin zone boundaries at the K and M points [40, 41]. The position of this mode at ambient pressure is near 170 cm⁻¹. However, it is difficult to judge about the position of the zone boundary acoustic modes because their pressure dependence is unknown in the semiconducting $2H_c$ phase and there may be a discontinuity at the layer sliding $2H_c$ - $2H_a$ transition. Assuming that the E' mode has the phonon origin and given its weak temperature dependence one can propose that the appearance of this mode in the Raman spectra manifests the development of a superstructure, which results in the Brillouin zone folding [25]. Apart of an obvious possibility of a structural phase transition, CDW has been shown to produce periodic lattice distortion leading to observations of nominally forbidden Raman bands.

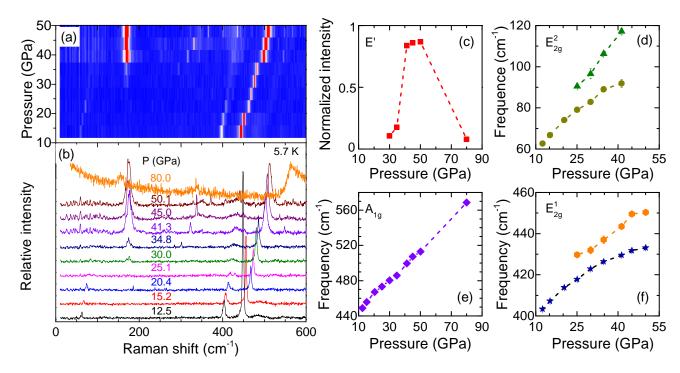


FIG. 3: Raman data of MoS₂ at temperature of 5.7 K and various pressures up to 80.0 GPa. (a) The 2D map of the Raman intensity at 5.7 K in the frequency-temperature coordinates. (b) Raman spectra at various pressures at 5.7 K. (c) The pressure dependence of the intensity of the E' mode at 5.7 K. The pressure dependence of the Raman frequencies of the E_{2g}^2 (d), A_{1g} (e), and E_{2g}^1 (f) modes at 5.7 K.

Theoretical researches have discussed the possibility of CDW in MoS_2 [17], but in relations to another underlying crystal structure-1T, which makes the results not immediately applicable to high-pressure $2H_a$ polymorph investigated here. The closest in properties TMDs are

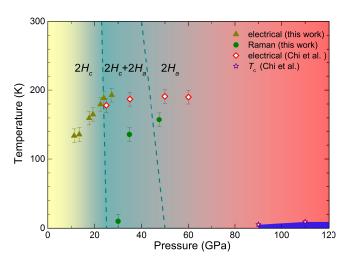


FIG. 4: Phase diagram illustrating the results, see legends. The results of this work are the filled symbols. The results from the works of Chi et al. [22, 32] are open symbols. The dark cyan dot-dashed lines are the phase lines (separating pure $2H_c$, mixed, and $2H_a$ phases determined from Raman spectroscopy in this work at 5.7 K and Ref. [22] at 297 K).

2*H*-NbS₂ and NbSe₂, and both reveal interesting phenomena at low temperatures [42], including CDW and superconductivity. Raman spectra of 2*H*-NbSe₂ through the transformation to CDW and have been extensively studied [42–44]. They demonstrate strongly temperature dependent excitations (the amplitude modes) and also essentially temperature independent frozen in modes, the nature of which is often unclear.

CDW and superconductivity in TMDs normally coexist and often are considered to be the competing orders. Thus, one can expect superconducting state to develop in the proximity of CDW state. It is interesting that 2H-NbS $_2$ was considered as an exception as in this material CDW is not observed while superconductivity has been found at 6 K. This justifies to importance of studying competing CDW and superconducting [32] orders at high pressures.

In conclusion, we have reported on electrical transport, and Raman scattering measurements of MoS₂ at high pressures and low temperatures. The temperature dependencies of the electrical conductivity show anomalies (hump) in semiconducting and metallic states. The Raman spectra also show anomalous behavior in the metallic state revealing a new peak at low temperatures along with the phonon mode softening and broadening. These behaviors suggest the presence of an additional order at low temperature, which creates a modification of the electronic structure (gapping of the Fermi surface) and struc-

tural instabilities (CDW). Given a common coexistence and competing of CDW and superconductivity in TMDs, an unusual superconductivity at very high pressures (>80 GPa) is justified.

- * Electronic address: xjchen@hpstar.ac.cn
- K. S. Novoselov, D. Jiang, F. Schedin, T. J. Booth, V. V. Khotkevich, S. V. Morozov, and A. K. Geim, Two-dimensional atomic crystals. Proc. Natl. Acad. Sci. USA 102, 10451 (2005).
- [2] K. S. Novoselov, A. K. Geim, S. V. Morozov, D. Jiang, M. I. Katsnelson, I. V. Grigorieva, S. V. Dubonos, and A. A. Firsov, Two-dimensional gas of massless Dirac fermions in graphene. Nature (London) 438, 197 (2005).
- [3] B. Radisavljevic, A. Radenovic, J. Brivio, V. Giacometti, and A. Kis, Single-layer MoS₂ transistors. Nat. Nanotechnol. 147, 6 (2011).
- [4] Q. H. Wang, K. K. Zadeh, A. Kis, J. N. Coleman, and M. S. Strano, Electronics and optoelectronics of twodimensional transition metal dichalcogenides. Nat. Nanotechnol. 699, 7 (2012).
- [5] K. I. Bolotin, K. J. Sikes, Z. Jiang, M. Klima, G. Fudenberg, J. Hone, P. Kim, and H. L. Stormer, Ultrahigh electron mobility in suspended graphene. Solid State Commun. 146, 351 (2008).
- [6] K. K. Fung, S. McKernan, J. W. Steed, and J. A. Wilson, Broken hexagonal symmetry in the locked-in state of 2H_a-TaSe₂ and the discommensurate microstructure of its incommensurate CDW states. J. Phys. C 14, 5417 (1981).
- [7] I. Guillamón, H. Suderow, J. G. Rodrigo, S. Vieira, P. Rodire, L. Cario, E. Navarro-Moratalla, C. Mart-Gastaldo, and E. Coronado, Chiral charge order in the superconductor 2*H*-TaS₂. New. J. Phys. **13**, 103020 (2011).
- [8] E. Revolinsky, G. A. Spiering, and D. J. Beerntsen, Superconductivity in the niobium-selenium system. J. Phys. Chem. Solid. 26, 1029 (1965).
- [9] M. N. Ali, J. Xiong, S. Flynn, J. Tao, Q. D. Gibson, L. M. Schoop, T. Liang, N. Haldolaarachchige, M. Hirschberger, N. P. Ong, and R. J. Cava, Large, non-saturating magnetoresistance in WTe₂. Nature (London) 514, 205 (2014).
- [10] X. F. Qian, J. W. Liu, L. Fu, and J. Li, Quantum spin Hall effect in two-dimensional transition metal dichalcogenides. Science 346, 1344 (2014).
- [11] K. F. Mak, C. Lee, J. Hone, J. Shan, and T. F. Heinz, Atomically thin MoS₂: A new direct-gap semiconductor. Phys. Rev. Lett. 105, 136805 (2010).
- [12] K. F. Mak, K. He, J. Shan, and T. F. Heinz, Control of valley polarization in monolayer MoS₂ by optical helicity. Nat. Nanotechnol. 7, 494 (2012).
- [13] H. Zeng, J. F. Dai, W. Yao, D. Xiao, and X. D. Cui, Valley polarization in MoS₂ monolayers by optical pumping. Nat. Nanotechnol. 7, 490 (2012).
- [14] D. Xiao, W. Yao, and Q. Niu, Valley-contrasting physics in graphene: Magnetic moment and topological transport. Phys. Rev. Lett. 99, 236809 (2007).
- [15] D. Xiao, G. B. Liu, W. Feng, X. Xu, and W. Yao, Coupled spin and valley physics in monolayers of and other

- group-VI dichalcogenides. Phys. Rev. Lett. ${\bf 108},\ 196802$ (2012).
- [16] Z. Y. Zhu, Y. C. Cheng, and U. Schwingenschlögl, Giant spin-orbit-induced spin splitting in two-dimensional transition-metal dichalcogenide semiconductors. Phys. Rev. B 84, 153402 (2011).
- [17] H. L. Zhuang, M. D. Johannes, A. K. Singh, and R. G. Hennig, Doping-controlled phase transitions in single-layer. Phys. Rev. B. 96, 165305 (2017).
- [18] J. T. Ye, Y. J. Zhang, R. Akashi, M. S. Bahramy, R. Arita, and Y. Iwasa, Superconducting dome in a gate-tuned band insulator. Science 338, 1193 (2012).
- [19] N. F. Q. Yuan, K. F. Mak, and K. T. Law, Possible topological superconducting phases of MoS₂. Phys. Rev. Lett. 113, 097001 (2014).
- [20] Y. Wang, J. Xiao, H. Zhu, Y. Li, Y. Alsaid, K. Y. Fong, Y. Zhou, S. Q. Wang, W. Shi, Y. Wang, Z. Alex, E. J. Read, and X. Zhang, Structural phase transition in monolayer MoTe₂ driven by electrostatic doping. Nature (London) 550, 487 (2017).
- [21] Y. P. Qi, P. G. Naumov, M. N. Ali, C. R. Rajamathi, W. Schnelle, O. Barkalov, M. Han, S. C. Wu, C. Shekhar, Y. Sun, V. Süb, M. Schmidt, U. Schwarz, E. Pippel, P. Werner, R. Hillebrand, T. Förster, E. Kampert, S. Parkin R. J. Cave, C. Felser, B. h. Yan and S. A. Medvedev, Superconductivity in Weyl semimetal candidate MoTe₂. Nat. Commun. 7, 11038 (2016).
- [22] Z. H. Chi, X. M. Zhao, H. D. Zhang, A. F. Goncharov, S. S. Lobanov, K. Tomoko, S. Masafumi, and X. J. Chen, Pressure-induced metallization of molybdenum disulfide. Phys. Rev. Lett. 113, 036802 (2014).
- [23] L. Hromadová, R. Martoňák, and E. Tosatti, Structure change, layer sliding, and metallization in high-pressure MoS₂. Phys. Rev. B 87, 144105 (2013).
- [24] S. Sugai, K. Murase, S. Uchida, and S. Tanaka, Raman studies of lattice dynamics in 1 T-TiSe₂. Solid State Commun. 35, 433 (1980).
- [25] J. A. Holy, K. C. Woo, M. V. Klein, and F. C. Brown, Raman and infrared studies of superlattice formation in TiSe₂. Phys. Rev. B. 16, 3628 (1977).
- [26] S. Sugai, K. Murase, S. Uchida, and S. Tanaka, Studies of lattice dynamics in 2H-TaS₂ by Raman scattering. Solid State Commun. 40, 399 (1981).
- [27] S. Sugai, Lattice vibrations in the orthorhombic commensurate charge density wave phase of 2H-TaSe₂. Solid State Commun. 44, 1141 (1982).
- [28] G. K. Scott, K. K. Bardhan, and J. C. Irwin, Raman scattering from the orthorhombic charge-density-wave state of 2H-TaSe₂. Phys. Rev. Lett. 50, 771 (1983).
- [29] T. Wu, H. Mayaffre, S. Krämer, M. Horvatić, C. Berthier, W. N. Hardy, R. Liang, D. A. Bonn, and M. H. Julien, Magnetic-field-induced charge-stripe order in the hightemperature superconductor YBa₂Cu₃O_y. Nature (London) 477, 191 (2011).
- [30] J. A. Wilson, F. J. Di Salvo, and S. Mahajan, Charge-density waves in metallic, layered, transition-metal dichalcogenides. Phys. Rev. Lett. 32, 882 (1974).
- [31] A. H. Castro Neto, Charge density wave, superconductivity, and anomalous metallic Behavior in 2D transition metal dichalcogenides. Phys. Rev. Lett. 86, 4382 (2001).
- [32] Z. H. Chi, F. S. Yen, F. Peng, J. L. Zhu, Y. J. Zhang, X. L. Chen, Z. R. Yang, X. D. Liu, Y. M. Ma, Y. S. Zhao, K. Tomoko, and I. Yoshihiro, Ultrahigh pressure superconductivity in molybdenum disulfide. arXiv: 1503.

- 05331 (2015).
- [33] L. Van der Pauw, A method of measuring specific resistivity and Hall effect of discs of arbitrary shapes. Philips Tech. Rev. 20, 220 (1958).
- [34] A. F. Goncharov, N. Holtgrewe, G. R. Qian, C.H. Hu, A. R. Oganov, M. Somayazulu, E. Stavrou, C. J. Pickard, A. Berlie, F. Yen, Backbone N_xH compounds at high pressures. J. Chem. Phys. 142, 214308 (2015).
- [35] A. P. Nayak, S. Bhattacharyya, J. Zhu, J. Liu, X. Wu, T. Pandey, C. Jin, A. K. Singh, D. Akinwande, and J.F. Lin, Pressure-induced semiconducting to metallic transition in multilayered molybdenum disulphide. Nat. Commun. 5, 3731 (2014).
- [36] P. Shen, Q. Li, H. Zhang, R. Liu, B. Liu, X. Yang, Q. Dong, T. Cui, and B. Liu, Raman and IR spectroscopic characterization of molybdenum disulfide under quasi-hydrostatic and non-hydrostatic conditions. Phys. Stat. Sol. B 254, 1600798 (2017).
- [37] M. Naito and S. Tanaka, Electrical transport properties in 2H-NbS₂, -NbSe₂, -TaS₂ and -TaSe₂. J. Phys. Soc. Jpn. **51**, 219 (1982).
- [38] R. Peierls, Quantum Theory of Solids (Oxford University Press, Oxford, 1955).

- [39] J. A. Wilson and A. D. Yoffe, Transition metal dichalcogenides discussion and interpretation of the observed optical, electrical, and structural properties. Adv. Phys. 18, 193 (1969).
- [40] A. Molina-Sánchez and L. Wirtz, Phonons in single-layer and few-layer MoS₂ and WS₂. Phys. Rev. B 84, 155413 (2011).
- [41] N. Wakabayashi, H. G. Smith, and R. M. Nicklow, Lattice dynamics of hexagonal MoS₂ studied by neutron scattering. Phys. Rev. B 12, 659 (1975).
- [42] M. A. Méasson, Y. Gallais, M. Cazayous, B. Clair, P. Rodière, L. Cario, and A. Sacuto, Amplitude Higgs mode in the 2H-NbSe₂ superconductor. Phys. Rev. B 89, 060503 (2014).
- [43] J. C. Tsang, J. E. Smith, Jr., and M. W. Shafer, Raman spectroscopy of soft modes at the charge-density-wave phase transition in 2*H*-NbSe₂. Phys. Rev. Lett. 37, 1407 (1976).
- [44] A. Mialitsin, Fano line shape and anti-crossing of Raman active E_{2g} peaks in the charge density wave state of NbSe₂. J. Phys. Chem. Solids **72**, 568 (2011).