Deep Fingerprinting: Undermining Website Fingerprinting Defenses with Deep Learning

Payap Sirinam Rochester Institute of Technology payap.sirinam@mail.rit.edu

Marc Juarez imec-COSIC KU Leuven, Belgium marc.juarez@kuleuven.be

Abstract

Website fingerprinting enables a local eavesdropper to determine which websites a user is visiting over an encrypted connection, and the state-of-the-art attacks have been shown to be effective even when the user is protecting her privacy with the Tor anonymity system. Recently, lightweight website fingerprinting defenses for Tor have emerged that substantially degrade existing attacks, including WTF-PAD and Walkie-Talkie. In this work, we propose a new website fingerprinting attack against Tor that leverages a type of deep learning called convolution neural networks (CNN), and we evaluate this attack against WTF-PAD and Walkie-Talkie. The CNN attack attains over 98% accuracy on Tor traffic without defenses, better than all prior attacks, and it is also effective against WTF-PAD with over 90% accuracy. Walkie-Talkie remains effective, holding the attack to just 53% accuracy. In a realistic open-world setting, the CNN attack remains effective, with a 93% true positive rate and a less than 1% false positive rate on undefended traffic. Against traffic defended with WTF-PAD in this setting, the attack still can get a 60% true positive rate with a less than 1% false positive rate. These findings indicate a need for more study of robust defenses that could be deployed in Tor.

1 Introduction

With more than two million daily users, Tor has emerged as the de-facto tool to anonymously browse the Internet [2]. Tor is, however, known to be vulnerable to traffic analysis. In particular, website fingerprinting (WF) is a traffic analysis attack with the potential ability to break the privacy that Tor aims to provide. WF allows the attacker to identity web pages in an encrypted connection by analyzing patterns in network traffic. These techniques can allow a local and passive network adversary, such as a user's Internet service provider or someMohsen Imani University of Texas at Arlington mohsen.imani@mavs.uta.edu

Matthew Wright Rochester Institute of Technology matthew.wright@rit.edu

one sniffing the user's wireless connection, to identify the websites that the user has visited despite using Tor.

The WF attack is modeled as a classification problem. The attacker generates connections to sites of interest and uses traffic traces from these connections to train a statistical classifier on website-identifying features. During the attack, the adversary feeds the features extracted from the client's traffic to the classifier in order to infer the website that the user visited. The effectiveness of the WF attack depends on both the classifier algorithm and the feature set employed. Previous WF attacks use a set of hand-crafted features to represent Tor traffic, and these have been successful, with 90%+ accuracy against Tor using classifiers such as Support Vector Machine (SVM) [22], *k*-Nearest Neighbors (*k*-NN) [33], and random decision forests [12].

In response to these attacks, a number of defenses have been proposed. WF defenses insert dummy packets into the traffic and add delays to real packets, aiming to hide features exploited by WF attacks such as traffic bursts and packet lengths. Notably, Tor Project developers have shown an interest in deploying *adaptive padding* as a possible defense [24, 25]. Based on this, Juarez et al. proposed WTF-PAD and showed that it effectively defends against the state-of-the-art WF attacks with reasonable overheads, such that it would be practical for deployment in Tor [16]. Recently, Wang and Goldberg proposed another effective, low-overhead defense called Walkie-Talkie [36]. These proposals raise the question of whether attacks could be improved to undermine the effectiveness of the new defenses, a question we begin to address in this work.

While the state-of-the-art attacks use classifiers that are popular in many applications, *deep learning* has become the state-of-the-art machine learning technique in many domains, such as speech recognition, visual object recognition, and object detection [19]. Furthermore, deep learning does not require selecting and fine-tuning features by hand [26]. In this work, we thus explore

1

whether we can leverage deep learning to improve classification results against defended Tor traffic. The key contributions of our work are as follows:

- We propose a new WF attack based on deep learning, using a Convolutional Neural Network (CNN). The attack uses a simple input format and does not require handcrafting features for classification.
- We extensively explore the possible parameters for applying CNN to WF, as well as for another deep learning technique proposed for WF in prior work by Abe and Goto [3].
- For detailed study of the attack, we experiment in a closed-world setting using a new dataset that we collected with 95 sites and 1,000 traces per site. We find that our CNN WF attack is more accurate against Tor than the prior state-of-the-art attacks with 98.35% accuracy. We also show results for how the number of training epochs and training dataset size affect the classification accuracy.
- We then show the effectiveness of the CNN WF attack in the closed-world setting against Tor traffic defended with WTF-PAD and Walkie-Talkie. Against WTF-PAD, the attack reaches 90% accuracy, which is significantly better than all other attacks. Against Walkie-Talkie, the attack reaches 53% accuracy, which is better than all other attacks and slightly above the theoretical maximum accuracy according to Wang and Goldberg [36].
- To understand its performance in a more realistic setting, we evaluate the CNN WF attack in an open-world setting with 20,000 unmonitored sites. On undefended traffic, the attack achieves a 90% true positive rate with a false positive rate less than 1%. On traffic defended with WTF-PAD, the attack yields a 60% true positive rate with a false positive rate less than 1%.
- Based on our experimental findings, we propose a number of new directions to explore in both attack and defense.

Overall, we find that the new CNN WF attack can indeed undermine at least one defense that had been considered seriously for deployment in Tor [24, 25], setting the stage for more exploration of the design of realistic defenses in future work.

2 Threat Model

Among its goals, Tor aims to protect users against local eavesdroppers, such as a user's ISP or someone sniffing his wireless connection, from learning what sites the user is going to. WF attacks, however, use traffic analysis to

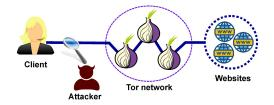


Figure 1: The WF threat model

undo these protections. Prior work has shown that, under certain conditions, such a local and passive adversary can identify the pages visited by a Tor user by exploiting patterns in network traffic [13, 23, 6, 34, 35, 22, 12].

To deploy the attack, the adversary captures the sequence of packets, also known as traffic trace, from each of a series of his own visits to a representative set of websites, including sites he is interested in detecting. From each trace, he then extracts features that are unique to each website. In the WF literature, we find a myriad of such features: packet size frequencies [13], total transmission time and volume in both directions [23], editdistance score [6, 34], and the number of traffic bursts in each direction [23, 33], just to mention a few. As a result, the adversary obtains several feature vectors for each website that are used to train a supervised classifier that learns how to identify the site from its features. Finally, the adversary can collect new traffic traces from the user's connection to the Tor network, extract the features, and use the trained classifier to guess the website.

In this work, we assume a network-level adversary that is: *local*, meaning that he has access only to the link between the user and the entry node to the Tor network, and *passive*, meaning that he can record network packets but not modify, delay, drop or decrypt them. Potential adversaries that might be in a position to deploy a WF attack include: eavesdroppers on the user's local network, local system administrators, Internet Service Providers (ISP), Autonomous Systems (AS) between the user and the entry node, and the administrator of the entry node.

Figure 1 depicts the attack scenario: the client surfs the Web over the Tor anonymity system and the attacker intercepts the traffic between the client and the Tor network. We assume the adversary knows the client's identity and only aims at identifying the website. Note that the adversary can trivially obtain the client's IP address as long as he has access to the TLS connection between the user and the entry node. Beyond the entry node, Tor has stripped a layer of encryption and the IP of the client is no longer present in the headers of network packets.

Within this scenario, we draw on prior work to make several assumptions about the attacker goals and capabilities.

Closed- vs Open-world Scenario: The first studies on WF assumed a small closed world of sites and the train-

ing dataset included samples for all those sites [8, 30, 14, 13]. The closed-world assumption was criticized for being unrealistic [13, 24, 15], as the world of sites that can be potentially visited is so large that not even the most powerful adversaries have the resources to collect data and train for every site. Subsequent studies have considered an open-world – a more realistic setting in which the adversary can only train on a small fraction of the sites the user can visit. We use closed-world experiments for detailed comparison of different algorithms and parameter settings, and we report the results of open-world experiments for more realistic evaluation of the attack. In the open world, we follow the terminology used in prior work: the monitored set includes sites that the adversary is interested in detecting, while the unmonitored set includes all other sites.

Website vs Webpage Fingerprinting: In an abuse of language, most authors in the field use "website fingerprinting" to refer to fingerprinting of only the home pages of those websites. There is research that has attempted to fingerprint pages that are linked from the homepage [6], but virtually all studies on website fingerprinting train and test the attacks on home pages. For comparison with prior work we make same assumptions in our evaluation.

Traffic Parsing: As pointed out by Juarez et al. [15], the attacker is assumed to be able to parse all the traffic generated by a web visit and isolate it from other traffic (e.g., traffic generated by visits in other tabs, non-HTTP traffic over Tor, and so on). We note that the adversary is able to do so only if he deploys the attack from an entry node under his control. In that case, the adversary can select a domain's traffic by its circuit ID. Concurrent and subsequent visits to the same domain would still go through the same circuit. If the adversary is eavesdropping the link between the client and the entry, all Tor traffic is blended in the same TLS connection to the entry. However, recent research has developed techniques to parse that traffic even in such a situation [35]. As with prior work, we assume that such parsing has already been done or is not needed.

3 Background and Related Work

In this section we categorize and summarize prior work on WF attacks and defenses and then give the necessary background on deep learning to follow the rest of the paper.

3.1 WF Attacks

In the last ten years, researchers have extensively investigated WF attacks in Tor, but the first WF attacks date back to the nineties, when it was first pointed out that resource lengths are disclosed by SSL and thus can be fingerprinted [8]. Later works demonstrated the effectiveness of the attack against other privacy enhancing technologies, such as encrypted web proxies [30, 14], OpenSSH, VPNs and JAP [13].

Herrmann et al. were also the first to evaluate the attack against Tor. However, they only achieved 3% accuracy in a closed world of 775 sites. The main problem with their approach was that their reliance on packet length frequencies — Tor sends data in fixed-size (512byte) Tor cells which renders this feature useless for classification. In 2011, Panchenko et al. devised new features and improved the attack to 55% accuracy on Herrmann et al.'s dataset [23]. Since then, the success rate of WF attacks against Tor has been incrementally improved, reaching 90% accuracy by two classifiers using edit-distances [6, 34]. These attacks, however, imposed high computational costs on the adversary, which makes them impractical for real-world deployment.

Recently, a new series of WF attacks have been proposed with refined feature sets and more sophisticated classifiers that maintain the accuracy at 90% while reducing the cost of the attack [33, 22, 12]. These attacks have become the state-of-the-art WF attacks and are used to benchmark other attacks and defenses. We have selected them in this study to compare against our deep-learning-based attack.

k-NN. Wang et al. [33] proposed the *k*-NN attack. This approach consists in applying a *k*-Nearest Neighbors (*k*-NN) classifier, including features such as packet ordering, number of incoming and outgoing cells and numbers of bursts. These features are used in combination to form a distance metric (e.g., Euclidean distance) to measure the similarity between different websites. *k*-NN exhibits very good performance: in a closed-world setting with 100 sites, it achieved 91% accuracy, and in an openworld setting with 5,000 sites, it achieved 86% True Positive Rate (TPR) and 0.6% False Positive Rate (FPR).

CUMUL. Panchenko et al. [22] developed an attack using a Support Vector Machine (SVM) classifier and devised a novel feature set based on the cumulative sum of packet lengths constructed as follows: the first coordinate in the feature vector is the length of the first packet in the traffic trace and the *i*-th coordinate is the sum of the i-1-th coordinate plus the length of the *i*-th packet, where lengths for incoming packets are negative. The attack achieved 91% accuracy in a closed-world setting. In the open-world, they study two different scenarios: *multi-class*, where each monitored site is treated as a different class, and *two-class*, where the whole set of monitored pages is treated as a single class. The open world results are 96% TPR and 9.61% FPR for *multi-class*.

k-FP. The *k*-fingerprinting attack (*k*-FP) is the most recent WF attack, proposed by Hayes and Danezis in 2016 [12]. *k*-FP uses a random forests classifier to extract fingerprints of pages, transforming their initial feature space into another one that provides a more effective representation of the data. To solve the open world problem, they feed these new feature vectors to a *k*-NN classifier. They also analyze the importance of their features and ranked them. The results show that the top 20 most important features involve counting the number of packets in a sequence and leak more information about the identity of a web page than complex features such as packet ordering or packet inter-arrival time features. *k*-FP achieved 91% accuracy in a closed-world setting and 88% TPR and a 0.5% FPR in an open-world setting.

3.2 WF defenses

The fundamental strategy to defend against WF is to add dummy packets and/or delay packets that are indistinguishable from real messages to a network eavesdropper. This cover traffic makes WF features less distinctive, thus increasing the rate of classification errors committed by the adversary. The first defense that used this strategy against WF in Tor was BuFLO [10], proposed by Dyer et al., whose strategy was to modify the traffic to make it look constant rate and thus remove all possible features. However, coarse features such as total volume, size and time were hard to conceal without incurring high bandwidth overheads [10]. Tamaraw [4] and CS-BuFLO [5] tried to solve this problem by grouping sites that are similar in size and padding all the sites in a group to the greatest size in that group. Even so, these defenses still require more than 130% extra bandwidth than unprotected Tor and, on average, pages load between two to four times slower [10, 4, 5].

Recently, two lightweight countermeasures have been proposed for deployment in Tor for their low latency overhead: WTF-PAD and Walkie-Talkie.

WTF-PAD. Tor developers have expressed a preference for using *adaptive padding* as a WF defense [24, 25]. In adaptive padding [28], the sender monitors its traffic patterns to find gaps that appear between bursts and adaptively and randomly adds cover traffic to partially fill some of those gaps. Since adaptive padding was originally designed as a defense against end-to-end timing analysis, Juarez et al. proposed WTF-PAD, a system design for deploying adaptive padding for WF defense in Tor [16]. By only padding during gaps, it manages to be effective against all state-of-the-art attacks with relatively moderate bandwidth overheads compared to the BuFLO-style defenses (e.g. 54%). Plus, since WTF-PAD does not delay packets, it does not incur any latency overhead. *Walkie-Talkie*. Walkie-Talkie has the Tor browser communicate with the web server in *half-duplex* mode, in which the client only sends a request (such as for an image file) only after the server has fulfilled all previous requests. As a result, the server and the client send non-overlapping bursts in alternate directions. Moreover, the defense also adds dummy packets and delays to create *collisions*, in which two or more sites have the same features as used by the adversary's classifier. The key idea is that the traces that result from half-duplex communication can be transformed to create a collision with less padding than it would with full-duplex traces. Walkie-Talkie provides strong security guarantees with 31% bandwidth overhead and 34% latency overhead.

Despite the low cost of these two defenses, their evaluations have shown that each defense can significantly reduce the accuracy of the attacks to less than 30%. As of today, they are the main candidates to be implemented in Tor. In this paper we will evaluate them against our attacks using deep learning.

3.3 WF Attacks using Deep Learning

Recently, many applications have adopted Deep Learning (DL) techniques such as Stacked Denoising Autoencoders (SDAE) and Convolutional Neural Networks (CNN) to solve complex problems such as speech recognition, visual object recognition, and object detection in images [19]. Deep learning does not require selecting and fine-tuning features by hand. In the WF domain, there are two works that have begun to examine the use of deep learning.

Abe and Goto study the application of SDAE [3] to WF attacks. They show that deep learning is effective with 88% accuracy in the closed world and 86% TPR and 2% FPR in the open world. Although most work in deep learning recommends large data sets be used, their work was successful with only a small dataset.

Rimmer et al. [26] recently proposed to apply deep learning for automated feature extraction in WF attacks. The results show that the adversary can use DL to automate the feature engineering process to effectively create WF classifiers. Thus, it can eliminate the need for feature design and selection. In the close-world scenario, their CNN-based attack, trained with 2,500 websites traces could achieve 96.26% accuracy. Moreover, they proposed a different approach for open-world evaluation by training only monitored websites and using crossentropy as a measure of classification confidence. Their open-world evaluation shows that SDAE could best perform with 80.25% TPR and 9.15% FPR when optimizing the TPR. However, Rimmer et al. did not evaluate their attacks against existing WF defenses and thus the threat that his attacks would pose in an protected Tor remains

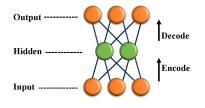


Figure 2: Autoencoder (AE)

unclear. In this work we aim to breach this gap by developing their attack to improve its accuracy and test it with existing WF defenses.

3.4 Deep Learning

In our work, we mainly focus on two deep learning techniques that previous work has shown to be promising for WF attacks.

3.4.1 SDAE

Vincent et al. [32] proposed Stacked Denoising Autoencoders (SDAE) in 2010 to improve classification performance in recognizing visual data. SDAE leverages the concept of an autoencoder (AE); a simple 3-layer neural network as demonstrated in Figure 2. In AE, the input data is first *encoded*, passing it through a layer of neurons to a more condensed representation (the hidden layer). The AE then performs *decoding*, in which it attempts to reconstruct the original input from the hidden layer while minimizing error. The main benefit of AE is that it aims to extract some high-level features from the training data, resulting in dimensionality reduction.

A Denoising Autoencoder (DAE) then uses the basic concept of AE but also adds noise (*corruption*) to the input. Hence, the DAE has to try to reconstruct the original values from the noisy inputs, which helps it to better generalize and thus handle a wider variety of inputs after training. SDAE combines multiple DAEs by overlapping a hidden layer as an input of the next DAE like they are stacked layer by layer. Vincent et al. showed that SDAE achieves lower classification error rates for image classification compared to SVM, Deep Belief Networks (DBN), and Stacked Autoencoders (SAE) [32].

3.4.2 CNN

Convolutional neural networks (CNNs) have become the gold standard in image classification after Krizhevsky et al. won the Large Scale Visual Recognition Challenge (ILSVRC) [18]. Schuster et al. recently proposed applying a CNN on encrypted video streams, and they show that the encrypted stream could be uniquely characterized by their burst patterns with high accuracy [27]. This suggests that CNNs could be useful for WF attacks as

well.

Figure 3 shows the basic architecture of a CNN [20, 18]. The architecture consists of two major components; *Feature Extraction* and *Classification*.

In Feature Extraction, the input is first fed into a convolutional layer, which comprises a set of filters. Each region of input is *convolved* with each filter, essentially by taking the dot product of the two vectors, to get an intermediate set of values. These values are input to an activation function, and this is seen as similar to neurons being activated based on whether or not the filtered input has certain features. Having more filters means being able to extract more features from the input. The output of the activation function is then fed into a pooling layer The pooling layer progressively reduces the spatial size of the representation from the feature map to reduce the number of parameters and amount of computation. The most common approach used in pooling is *Max Pooling*, which simply selects the maximum value in the a spatial neighborhood within a particular region of the feature map to be a representation of the data. This has the advantage of being invariant to small transformations, distortions and translations in the input, since the largest signals in each neighborhood are retained. The final part of the feature extraction component (Optimized techniques in Fig. 3) mainly consists of a stochastic drop-out function that helps improve classifier performance and prevent overfitting.

The CNN then passes the the output from the convolutional and pooling layers, which represents high-level features of the input, into the *Classification* component. In this component, a set of fully-connected layers use the features to classify the the input. During training, the loss value of classification is used to not only update weights in the classification component but also the filters in the feature extraction component. The loss value can be computed in different ways; *categorical crossentropy* is suitable for multi-class classification, which is typical in WF attacks.

4 Data Collection

We have followed prior work's methodology for data collection [34, 15]. For the closed-world dataset, we visited the homepage of each of the top Alexa 100 sites 1,250 times and dumped the traffic generated by each visit separately using tcpdump. We used ten low-end machines in our university's campus to collect the data. On each machine, the visits were sequential and were ordered according to Wang and Goldberg's batched methodology to control for long- and short-term time variance [34]. In particular, we split the visits to each site in five chunks, so that the websites are accessed in a round-robin fashion: in particular, in each batch we access *each* site 25

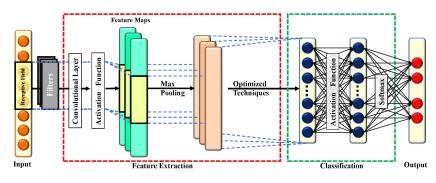


Figure 3: Convolutional neural networks (CNN)

times. The rationale for batching the crawls is that taking all the samples of the site at once would result in a snapshot that does not capture changes over time, whereas batching produces a time gap between visits of the same site in different batches.

We used tor-browser-crawler [15], a python tool that allows to crawl a list of websites with the Tor Browser. This allows for more realistic crawls than using tools like wget or curl because the setting resembles the one of a real Tor user browsing the Web. We acknowledge that to be more realistic, our crawler should model user browsing behavior when crawling sites. However, modeling user behavior in Tor is challenging if not impossible: user statistics are not collected for privacy reasons and gathering such statistics would require its own user study. Virtually all existing datasets collected for website fingerprinting follow the same simplistic user model we use in this study.

After the crawls were finished we discarded corrupted traffic traces. For instance, we removed traces which did not have any incoming or outgoing packets or were too short, less than 50 packets, as the corrupted traces. After removing corrupted traces, we only kept the sites, or classes, which at least have 1,000 visits. We ended having 95 sites with 1,000 visits for our closed-world evaluations. We refer the set of the data used for closed-world evaluations as the *closed-world* dataset.

For the open-world dataset, we visited the sites from Alexa's top 50,000, excluding the first 100 sites used in closed-world dataset. We used the same ten machines to collect the data, each machine collected the data for 5,000 different sites sequentially. We visited each openworld site only once and saved a screenshot of their homepages. After collecting the data, we discarded the corrupted visits the same we did for the closed-world dataset. During the crawling of the open-world sites, we found that many sites deny access to their homepage through the Tor network. These sites return an access denied error message, a timeout error, or a blank page. Moreover, many of the sites were behind the Cloudflare's CDN which presents a CAPTCHA to connections coming from Tor exits. We removed these sites from our dataset by comparing their homepage's screenshot with the screenshots of a blank page, an access denied message page, a Cloudflare CAPTCHA page, and a timeout error page. After these cleansing steps, our dataset contained a total of 40,716 traffic traces. We refer the set of the data used for open-world evaluations as the *openworld* dataset.

5 Experimental Evaluation

In this section, we evaluate WF attacks based on SDAE and CNN and compare them with the state-of-the-art WF attacks. We used our on our dataset for these evaluations.

5.1 Implementation

Our implementations of SDAE and CNN use the Python deep learning libraries *Keras* as the front-end and *Tensorflow* as the back-end [1]. We plan to make all the source code, full technical details of the implementation, and raw results publicly available upon publication of the paper.

5.1.1 Data Representation

The meta information that an attacker can collect from Tor users is normally in the form of the sequence of *<timestamp*, *packetsize>* for each website trace, where a positive value for packet size refers to outgoing traffic, and a negative value refers to incoming traffic. Prior work in WF attacks have shown that the most important features have to do with the lengths of packet sequences in each direction [33, 12]. We thus simplified the raw traffic traces into a sequence of values from [-1, +1], where we ignore packet size and time stamps and only take the traffic direction of each packet. This simplified format was first used by Wang et al. in their study of *k*-NN [33].

SDAE and CNN require a consistent input length. The input length is a parameter, and we explored lengths from 500 to 7,000 values. We note that we investigated the different input lengths to find the optimized one, settling

	SDAE		CNN			
Parameters	Value	Search Space	Parameters	Value	Search Space	
Classification optimizer	Adamax	SGD, Adam, Adamax	Classification optimizer	Adamax	Adam, Adamax	
Optimizer learning rate	0.003	0.001 0.01	Optimizer learning rate	0.002	0.001 0.01	
Training epoch	30	10 50	Training epoch	30	10 50	
Batch size	64	16 256	Batch size	128	16 256	
Input length	5000	500 5000	Input length	5000	500 5000	
Training instance	900	50 900	Training instance	900	50 900	
Pretraining optimizer	SGD	SGD, Adam, Adamax	Kernel & Pool size	8	216	
Pretraining learning rate	0.002	0.001 0.01	Stride size	4	216	
Encoding activation	tanh	tanh, Relu, ELU	Activation	ELU	tanh, Relu, ELU	
Decoding activation	ELU	tanh, Relu, ELU	Number of Conv. in each layer	2	1 4	
Hidden Layer 1's units	1000	250 4000	Filters in Conv. layer 1	32	8 64	
Hidden Layer 2's units	800	250 1500	Filters in Conv. layer 2	64	32 128	
Hidden Layer 3's units	600	250 1000	Filters in Conv. layer 3	128	64 256	
Hidden Layer 4's units	400	250 1000	Filters in Conv. layer 4	256	128 512	
Corruption 1	0.2	0.1 0.5	Number of hidden layers	2	1 4	
Corruption 2	0.1	0.1 0.5	Number of hidden units	512	256 2048	
Corruption 3	0.1	0.1 0.5	Drop-out in Conv. layer	0.1	0.1 0.3	
Corruption 4	0.1	0.1 0.5	Drop-out in hidden layer	0.4	0.1 0.5	
			Pooling	Max	Average, Max	

Table 1: Hyperparameters selection from extensive candidates search method

on 5,000 based on the results. The input is thus simply values [-1, +1] up to the length of the trace and padded to 5,000 as needed with 0s. Out of 95,000 traces in the closed-world dataset, 8,121 of them were longer than 5,000 packets and needed to be truncated, while the rest had padding.

5.1.2 SDAE

We aimed to reproduce Abe and Goto's results [3], as described in Section 3. Following guidance from Abe, we successfully re-implemented their SDAE neural network on the same architecture and dataset they used. We achieved 89% accuracy, a slightly higher accuracy than the one Abe and Goto report in their paper. We believe that using different Python DL modules (*Kera* and *Tensorflow*) and randomly-initialized weights' parameters accounts for this difference.

5.1.3 CNN

We initially created a CNN neural network from the example from the *Keras* tutorial [1]. Moreover, we studied the previous work [18, 17, 31] to find techniques to improve the performance of CNN, such as using the appropriate number of convolutional layers, ways to handle overfitting [29] and a suitable activation function for our WF input data [21]. These studies helped us to design the basic architecture and provided us the search spaces for tuning hyperparameters for our CNN model to best fit with the WF task.

There are some key differences between our traffic analysis application and other uses of CNNs such as image recognition that require consideration. For example, the input value described in Section 5.1.1 includes negative values, while image image data is typically normalized to be in the range of [0-1]. Traditional activations such as sigmoid and rectified linear unit (ReLU) would remove any meaningful representation of our data, as they will always change the range of information to be positive. Activation functions that can handle negative inputs include leaky ReLU (LReLU), parametrized ReLU (PReLU) and Exponential Linear Unit (ELU). Prior work has shown that ELU helps provide fast and accurate classification [9, 21]. We tested the ELU and compared it with other activation functions in during hyperparameter tuning (see Section 5.2), and the results confirm that using ELU provides the best performance. Another difference between our traffic analysis data and image data is that images are two dimensional, while our data is a single vector. This means that filter and pool sizes cannot be two dimensional, such as 2x4, but have to be made one dimensional, such as 1x4.

5.2 Hyperparameter Tuning

For a given classifier, such as *k*-NN or CNN, one needs to tune its *hyperparameters*, which are the parameters set prior to learning rather than parameters learned in training. For SDAE and CNN, however, larger training data and the large number of hyperparameters make exhaustive search prohibitive. To demonstrate our attacks, we thus only aim for a good enough classifier, which implies that further optimizations may be found with more effort.

To select the hyperparameters for our models, we perform an extensive but not exhaustive search through the parameter space, in which we build each layer of the deep learning model block by block. In each building block, we vary the parameters to see the trend of result and determine whether we should increase or decrease the value of each parameter. Once this process is done, we select the top-n best parameters providing the best results as the parameter's candidates and use them as the base parameters to build the next block. When all layers are set, we select the best combination of hyperparameters.

The search spaces of hyperparameters for both SDAE and CNN, as well as the final selected values, are shown in Table 1.

5.3 Methodology

We create and test our SDAE and CNN WF classifiers with our dataset. We choose *hold-out cross validation* to categorize our dataset for evaluation. In hold-out cross validation, we split the dataset into three mutually exclusive sets of data, namely training, validation and testing datasets, with the ratio of 8:1:1. We ran our classifiers on a PC with an Intel i7-7700 3.6 GHz processor, 64GB of RAM, and an NVIDIA GTX 1070 with 8GB of GPU Memory to utilize the GPU computing power during training of the SDAE and CNN classifiers.

5.4 Closed-world Evaluation on Nondefended Dataset

We evaluate the performance of the attack in the closedworld scenario by using SDAE and CNN on the *nondefended* dataset, which comprises website traces from the *closed-world* dataset with no WF defenses applied. Moreover, we conduct a comparison on SDAE and CNN to state-of-the-art WF attacks including *k*-NN, *CUMUL* and *k*-FP. For these attacks, we reevaluate them on our *non-defended* dataset and apply *k-fold cross validation* for training their classifiers and testing their performance as was originally used in the papers presenting these attacks [33, 22, 12].

Table 2 shows the accuracy results. Our CNN ap-

Table 2: Accuracy in a closed-world scenario on nondefended dataset, CNN and SDAE vs. the state-of-art WF attacks

		SDAE	CNN	k-NN	CUMUL	k -FP 95.50%	
		92.34%	98.35 %	95.00%	97.26%		
100%							
98%							
96%	•						
94%							
Accuracy 556						••	
₹ 90%						CODI	
88%							
86%						SDAE	
84%							
3470	5	10	20	30	40	50	
			Numb	er of epochs			

Figure 4: Impact on the number of epochs used for training on CNN and SDAE in the closed-world scenario

proach attains 98% accuracy, which is better than the other attacks and higher than any previously reported result for WF attacks in Tor. We observe that CUMUL, *k*-FP, *k*-NN and SDAE benefit from the larger training data set with 2-4% higher accuracies than previously reported results that used smaller datasets (usually 90 training instances). SDAE does not reach the accuracy level of the other state-of-the-art WF attacks.

Additionally, we investigate the *convergence* of the deep learning models, which is how fast the model can learn to distinguish patterns from the input data. This depends on many factors such as the method used for data pre-processing, the quality of the deep learning architecture and hyperparameters used to create the model. This evaluation thus helps to validate the quality of our hyperparameter tuning method. Moreover, the attacker can use this to estimate the number of *training epochs* (rounds of feeding training data into the classifier) required for the classifier to reach to the expected level of accuracy. Normally, the classifier gradually learns better with more training epochs.

Figure 4 shows that with only 5 training epochs, CNN and SDAE can reach accuracies of about 97% and 89%, respectively. This confirms the quality of our model architecture and hyperparameters. Both models consistently improve with more training epochs until about 30 epochs, at which point they both level off.

Finally, we investigate the impact of dataset size on classifier accuracy. The results shown in Figure 5 indicate that CNN and CUMUL consistently outperform the other attacks over all sizes of training data. With just 50 traces per site, both CNN and CUMUL achieve 90% ac-

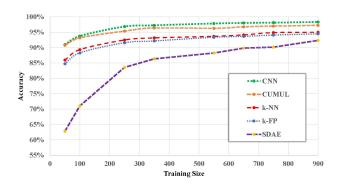


Figure 5: Impact on the classification accuracy with various numbers of websites traces used for training each classifier in the closed-world scenario

curacy, while k-NN and k-FP require 250 traces to reach this accuracy, and SDAE requires 750 traces. The observed accuracies mostly level off after 550 traces, excepting SDAE, which continues to improve up to 900 traces. We speculate that SDAE may require an even larger dataset to fully train the SDAE classifier.

5.5 Closed-world Evaluation on the Defended Dataset

We next examine the performance of our classifiers against Tor traffic with defenses against WF attacks, again in the closed world. As mentioned in Section 3, several WF defenses have been proposed that can reduce the accuracy of state-of-the-art attacks to 50% or less. Notably, WTF-PAD and Walkie Talkie offer both effective protection and reasonable overheads, such that they are realistic for adoption in Tor. With our larger dataset, we conduct an evaluation on SDAE, CNN and the prior attacks against these defenses, as well as BuFLO and Tamaraw.

For WTF-PAD, BuFLO and Tamaraw, we generate data by taking the undefended traces from *closed-world* dataset and adding padding according to the respective algorithm, effectively simulating the defense. Unfortunately, we were not able to fully evaluate WF attacks on Walkie-Talkie with a larger dataset. Due to the change from full-duplex to half-duplex communication, testing Walkie-Talkie cannot be done with simulation, and collecting new traces requires a change to the Tor browser. The current code provided by Tao Wang works in an old version of Tor. We are currently working with him to create an updated version, after which we can initiate data collection. In the meantime, we apply our attacks on Walkie-Talkie using a smaller dataset supplied by Tao Wang with 100 instances per site. Additionally, we include results for CUMUL and k-FP from the Wang and Goldberg study [36], since there is limited benefit from running the attacks on the same dataset.

Table 3 shows the overheads of each defense and the accuracy of the attacks against defended datasets. Overall, we see that the defenses mostly hold up. In particular, BuFLO and Tamaraw appear to thwart all attacks, with less than 17% accuracy, while the attacks manage at most 53% accuracy against Walkie-Talkie (with a smaller dataset). The main surprising result is that CNN achieves over 90% accuracy against WTF-PAD. Our tests of WTF-PAD showed 64% overhead, which means that there was more padding added than in the Juarez et al. study [16], and yet the attack was quite successful. More generally, it appears that the larger dataset is very helpful against WTF-PAD. For example, k-FP achieves nearly 69% accuracy in our experiment, whereas Hayes and Danezis tested k-FP against their own implementation of adaptive padding and got just 30% accuracy [12].

We note that overheads for BuFLO and Tamaraw are higher than reported in prior work at 240% and 328% bandwidth overheads, respectively. We find that with a larger dataset, there are greater variations in the timing of packets, which is important to determine the padding rate. Also, Tamaraw has higher overheads than BuFLO, which is contrary to their intended design and previously reported findings. The cause of this is longer padding after the traffic has finished in Tamaraw — BuFLO stops padding once the stream ends, as long as it is after 10 seconds, and most streams took longer than 10 seconds.

5.6 Open-world Evaluation

We show above that our WF attack using the CNN classifier outperforms the state-of-the-art WF attacks. Moreover, its performance against WTF-PAD, the preferred defense for Tor [25], suggests that it could be a threat to future versions of Tor. We now evaluate the performance of the attack using the more realistic assumption of an open-world scenario. The goal of the evaluation is to assess the capability of the CNN classifier to correctly classify a website traffic trace captured from the Tor user by the attacker. As mentioned in Section 2, in the open-world scenario, the adversary not only has to classify traffic traces based on a limited set of monitored sites, but he must also distinguish whether the trace comes from a monitored site or an unmonitored one.

We base the open-world evaluation on two different models. First, we apply the model proposed by Rimmer et al. [26]. In this *Monitored-Only* model, the classifier is trained with only monitored websites and uses the loss value as a threshold to identify the websites traces. Second, we apply a methodology that has been applied in prior WF work and that we call the *Standard* model. In the Standard model, we train the classifier on both moni-

Defenses	Overhead		Accuracy of WF attacks on defended datasets					
	Bandwidth	Timing	SDAE	CNN	k-NN	CUMUL	k-FP	
BuFLO	246%	137%	9.22%	12.57%	10.39%	13.45%	13.11%	
Tamaraw	328%	242%	11.75%	11.77%	9.74%	16.84%	10.99%	
WTF-PAD	64%	0%	36.85%	90.32%	16.00%	60.29%	68.97%	
Walkie-Talkie	31%	34%	27.41%	53.00%	28.00%	20.00%	41.00%	

Table 3: Accuracy in a closed-world scenario on defended datasets, CNN and SDAE vs. the state-of-art WF attacks

tored and unmonitored sites, where the unmonitored sites represent a single class. The attacker also uses a loss value as a threshold to make a decision on the classified results. We describe more detail on how to implement each model in its respective subsection below.

In our evaluation, we assess the performance of the CNN classifier in the open-world scenario on each model by plotting ROC curves to show the optimal decision threshold used to distinguish between the monitored and unmonitored websites from unknown websites traffic traces. We additionally plot the precision and recall curves as recommended by Panchenko et al. [22] as more appropriate metrics for the open-world evaluation than true positive rate (TPR) and false positive rate (FPR). The size of the monitored and unmonitored sets are heavily unbalanced, so using only TPR and FPR can lead to incorrect interpretation due to the base-rate fallacy. In addition, the attacker can use precision and recall to decide on how to tune the system. If his primary goal is to determine confidently that a user has visited a particular monitored website, then it is more important to emphasize precision and decrease false positives at the cost of some true positives. On the other hand, if the attacker aims to cast a wide net and identify many potential visitors to the monitored web sites, then recall is more important, and he should tune the system to increase true positives at the cost of additional false positives.

Monitored-Only Model. If we assume that monitored sites are selected by the adversary based on their content, rather than their network characteristics, there is no inherent reason that unmonitored sites should be easily classified as being different from monitored sites based on traffic characteristics. Using this reasoning, the Monitored-Only model rejects training on the unmonitored set. It instead relies on the loss values to provide a confidence level in the classification that can be used to select correctly classified monitored sites from unmonitored sites that are less confidently classified.

To investigate this model, we train the CNN classifier with only website traces that belong to the monitored dataset. We use 90% of websites traces from the monitored dataset (the *training monitored* dataset) to train the classifier, mutually excluding another 10% to be used during the open-world evaluation (the *testing monitored*

dataset). Then we create the *open-world testing* dataset, using traces from both the training monitored and unmonitored datasets, to represent the real-world scenario that the traffic captured from the Tor users can be possibly both from either monitored or unmonitored websites. Note that we do not use the whole unmonitored dataset, but only 20,000 traces for the sake of a fair comparison to the standard model, which needs the rest of the unmonitored dataset for training.

We then perform binary classification on the openworld testing dataset. The attacker classifies a particular trace input based on the cross-entropy loss function. In CNN, the classifier uses categorical cross-entropy as the loss function, whose output is a vector containing one probability (or confidence value) for each of the 95 monitored classes. The i^{th} entry in the vector represents the probability that the input trace comes from website *i*, and the class with the highest probability is selected as the classification output. The probability for the selected class is then used as the confidence level of the classifier's decision. If the confidence is lower than a given threshold, the adversary decides that the trace is from the monitored set, and otherwise that it is from the unmonitored set. The threshold can be tuned higher for greater precision and lower for greater recall.

Standard Model. In previous studies on WF in the openworld setting, it has been assumed that if the attacker included unmonitored traces when training the classifier, it could help the classifier better distinguish between monitored and unmonitored traces. This assumption is also common in machine learning, and we thus call it the Standard model. Fundamentally, the process of training and creating datasets used during open-world evaluation is the same as in the Monitored-Only model, except that we additionally train unmonitored websites traces as another class in the classifier. To investigate the impact of more training data on accuracy in the open-world scenario, we train the classifier with different portions of the unmonitored dataset. In this model, the classifier also uses a loss value as a threshold to classify the websites traces as described above for the Monitored-Only model.

To make a fair comparison between models, the openworld testing size is set to be the same in all experiments with 29,500 traces. These traces consist of 9,500 mon-

Model	Number of unmonitored traces	Non-De	fended	WTF-PAD	
Widdei	used for training	TPR	FPR	TPR	FPR
Monitored Only	-	92.75%	9.29%	59.67	2.31
Standard	900	92.00%	4.26%	60.13%	2.18%
	1800	93.58%	3.74%	61.61%	2.08%
	4000	92.27%	1.90%	58.52%	1.25%
	8000	92.52%	1.28%	59.80%	0.95%
	12000	91.79%	0.79%	57.95%	0.73%
	16000	91.44%	0.55%	54.73%	0.34%
	20000	93.13%	0.79%	54.15%	0.37%

Table 4: Comparison between the Monitored-Only and the Standard models in terms of TPR and FPR

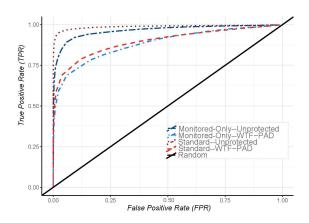


Figure 6: Open-world: ROC curve

itored traces and 20,000 unmonitored traces mutually excluded from the monitored and unmonitored datasets used in the process of training the classifier.

We first compare the results of the Standard model with varying amounts of unmonitored training data and the Monitored-only model. We use a loss value of 0.001 as the same threshold across the different settings. Table 4 shows the results. In non-defended open-world testing traces, both models achieve over 90% TPR, but the Monitored-Only model has a significantly higher FPR with 9.29% compared to less than 1% for the Standard model with 12,000 or more unmonitored training traces. This indicates that training on the unmonitored traces helps significantly with the classifier's precision. Against WTF-PAD defended traffic, CNN in the Standard model achieves 54-60% TPR with 0.37-0.95% FPR for 8,000-20,000 unmonitored training traces. The Monitored-Only Model manages 59.67% TPR and 2.31% FPR. While the TPR is significantly eroded compared to the closed-world results for CNN on WTF-PAD, the Standard model results in particular show that it is an effective attack against many sites in this more realistic setting.

We further plot the ROC and precision-recall curves for the CNN classifier against non-defended and WTF-PAD datasets using both the Monitored-Only and Stan-

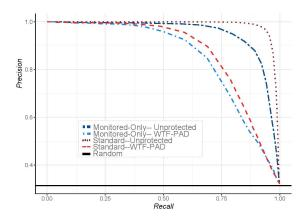


Figure 7: Open-world: Precision-Recall curve

dard models. In the Standard model, we trained the classifier using 20,000 unmonitored traces. The ROC curve in Figure 6 shows that the relative performance of the classifier of the Standard model is better than the Monitored-Only model in both non-defended and WTF-PAD cases. Figure 7 shows that the results are not much different when considering the unbalanced dataset between monitored and unmonitored traces. Table 5 shows some examples of using TPR, FPR, precision and recall to make optimized results for different metrics that the attacker might seek to emphasize. The best overall results for non-defended traffic might be the optimization for precision, with 98.18% precision and 91.41% recall, showing that the attacker both identifies the vast majority of accesses to monitored sites and identifies them with few false positives. Similarly, for WTF-PAD defended traffic, optimizing for precision yields 89.61% precision and 68.97% recall.

6 Discussion

The results of our study show that deep learning, and CNN in particular, is a powerful tool for WF attacks against Tor. Further, our results against defended traf-

Model	Optimized TPR		Optimized FPR		Optimized Precision		Optimized Recall	
WIOUCI	TPR	FPR	TPR	FPR	Precision	Recall	Precision	Recall
Non-defended - Monitored-Only	94.48%	13.21%	92.75%	9.29%	94.86%	79.24%	82.46%	92.11%
Non-defended - Standard	94.87%	5.47%	93.05%	0.93%	98.18%	91.42%	83.55%	97.38%
WTF-PAD Monitored-Only	70.78%	6.96%	64.21%	3.63%	84.69%	68.78%	69.65%	78.25%
WTF-PAD Standard	67.93%	4.00%	60.91%	0.63%	89.61%	68.97%	69.54%	81.86%

Table 5: Example of optimized values for TPR, FPR, Precision and Recall

fic show that WTF-PAD is potentially vulnerable against deep-learning-based WF, with high precision even in the open-world setting. Based on what we have observed during experimental evaluations, we now discuss several new directions in both improving the attacks and exploring designs for more effective defenses.

Improving Open-World Classification. In our study, we observed that designing the CNN architecture and tuning hyperarameters are specific to both the environment and input data. The model that provides the best result in the closed-world scenario might not be the best in the open-world scenario. Additional exploration of models in the open-world scenario, such as the depth and number of convolutional layers, different filter sizes, or different drop-out parameters, may yield improved results beyond what we have found so far. More training data may help the classifier better distinguish between monitored and unmonitored pages. Our simple data format might also be extended, for example to also include statistical timing information that is currently excluded.

Additionally, while the Monitored-Only Model did not perform as well as the Standard Model, we note that it has the advantages of not requiring collection of traces from unmonitored sites and not needing a representative sample of unmonitored sites that matches the behavior of targeted users. By exploring different CNN architectures and hyperparameters, we may be able to improve the results of this model.

Finally, we note that the attacker can perform a targeted attack on users in a *semi-open-world* setting, in which the targeted users can be profiled as likely going to a subset of sites. For example, if the user is known to only read one or two languages, then many sites in other languages can be eliminated from the set. Alternatively, a user's profile can help the attacker identify some likely sites for her interests, such that the classification of statistically similar monitored sites may be dismissed as likely false positives.

Attack Costs. The time and effort needed to collect and train on large data sets can have practical implications for weaker attackers. Collecting large data sets as used in our experiments requires multiple PCs running for several days. Both Juarez et al. [15] and Wang and Goldberg [35] show that after 10-14 days, the accuracy of WF attacks goes down significantly. A weak attacker might need to choose between limiting the scope of monitored sites, living with the results of using stale and inaccurate data, or using fewer training samples per site. We note that, even though deep learning works best with more data, CNN performs well in the closed-world setting even with smaller datasets. Additionally, we found that while *k*-FP and CNN can be trained quickly on large datasets, *k*-NN and CUMUL do not scale well to larger data. In particular, due to hyperparameter grid search, CUMUL took us days to train. Further exploring the trade-offs between scalability and accuracy remain important areas for future research.

As CNN can break WTF-PAD with over Defenses. 90% accuracy in the closed-world setting, we now consider why the defense failed by examining the adaptive padding algorithm at the heart of WTF-PAD. Adaptive padding aims to detect large timing gaps between bursts and use padding to make these gaps less distinctive. While Juarez et al. showed that this is effective against prior WF attacks [16], CNN can still detect patterns that remain after WTF-PAD is applied. When used in analyzing images, CNN can detect an object (e.g. a dog) anywhere in an image due to its use of convolutional layers with multiple filters. Similarly, CNN can detect any small region or portion of distinguishing patterns, no matter where those patterns are located in the trace. Adaptive padding only randomly disrupts some patterns in the trace, leaving other patterns relatively unperturbed. We also note that the adaptive padding algorithm focuses on timing characteristics, while WF attacks including our CNN attack do not using timing information.

Here is where Walkie-Talkie seems to have an advantage, as it focuses directly on features used in WF attacks, and it seeks explicitly to create collisions. Indeed, Walkie-Talkie performed much better than WTF-PAD against CNN, which would seem to make it a strong candidate for Tor. More importantly, though, there are several downsides to deploying Walkie-Talkie that require further investigation to overcome:

• It requires the directory server to collect and distribute to all clients a database of website patterns that can be used to set the padding patterns. The patterns need to be kept up to date to provide an effective "cover story."

- Half-duplex communication adds to the latency of fetching a site, 31% according to Wang and Goldberg [36], which is a direct cost to end-user performance in a system that is already slower than regular browsing.
- According to Wang and Goldberg, the browser is expected to pair sensitive and non-sensitive pages and, ideally, pay attention to issues such as language to select realistic cover pages. To be most effective, then, the browser has to have a lot of context about the user and the nature of her activity, which is hard to build into the system.

To improve effectiveness against CNN without requiring extensive interaction with the browser, defenses could apply *adversarial machine learning* [11, 7] to generate the adversarial website traces to confuse the classifier. This is challenging to do compared to adversarial machine learning in image processing tasks, since the web trace is happening live, where the Tor client does not know the full picture of the trace in advance. Further, Tor is limited in how it can manipulate the trace—it can add dummy packets and delay packets but not delete packets and or speed them up. Addressing these challenges would be interesting for future work.

7 Conclusion

In this study, we investigated the performance of WF using deep learning techniques in both the closed-world scenario and the more realistic open-world scenario. We proposed a WF attack using CNN for extracting features and classification. Our closed-world results show that the CNN WF attack outperforms other state-of-the-art WF attacks, including better than 90% accuracy on traffic defended by WTF-PAD. We also performed open-world experiments, including the first open-world evaluation of WF attacks using deep learning against defended traffic. On undefended traffic, the CNN WF attack attains 93% TPR with less than 1% FPR (over 98% precision), while against WTF-PAD, it reaches over 60% TPR with less than 1% FPR (over 89% precision). Additionally, we compared a model trained on unmonitored sites in the open-world setting with a model without that training, and we found that both models are promising. Finally, we provided a discussion on our results along with suggestions for further investigation.

Overall, our study reveals the need to improve WF defenses to be more robust against attacks using deep learning, as attacks only get better, and we have already identified several directions to improve the CNN attack further.

References

- [1] Keras. https://keras.io/, 2017.
- [2] Users Tor metrics. https://metrics.torproject.org/ userstats-relay-country.html, 2017.
- [3] ABE, K., AND GOTO, S. Fingerprinting attack on tor anonymity using deep learning. In *in the Asia Pacific Advanced Network* (APAN) (2016).
- [4] CAI, X., NITHYANAND, R., AND JOHNSON, R. CS-BuFLO: A congestion sensitive website fingerprinting defense. In Workshop on Privacy in the Electronic Society (WPES) (2014), ACM, pp. 121–130.
- [5] CAI, X., NITHYANAND, R., WANG, T., JOHNSON, R., AND GOLDBERG, I. A systematic approach to developing and evaluating website fingerprinting defenses. In ACM Conference on Computer and Communications Security (CCS) (2014), ACM, pp. 227–238.
- [6] CAI, X., ZHANG, X. C., JOSHI, B., AND JOHNSON, R. Touching from a distance: Website fingerprinting attacks and defenses. In ACM Conference on Computer and Communications Security (CCS) (2012), ACM, pp. 605–616.
- [7] CARLINI, N., AND WAGNER, D. Towards evaluating the robustness of neural networks. In 2017 IEEE Symposium on Security and Privacy (SP) (May 2017), pp. 39–57.
- [8] CHENG, H., AND AVNUR, R. Traffic analysis of SSL encrypted web browsing. Project paper, University of Berkeley (1998). Available at http://www.cs.berkeley.edu/ \$\sim\$daw/teaching/cs261-f98/projects/final-reports/ronathan-heyning.ps.
- [9] CLEVERT, D.-A., UNTERTHINER, T., AND HOCHREITER, S. Fast and accurate deep networks learning by exponential linear units (elus). In *in the International Conference on Computer Vision (ICCV15))* (2015).
- [10] DYER, K. P., COULL, S. E., RISTENPART, T., AND SHRIMP-TON, T. Peek-a-Boo, I still see you: Why efficient traffic analysis countermeasures fail. In *IEEE Symposium on Security and Privacy* (S&P) (2012), IEEE, pp. 332–346.
- [11] GOODFELLOW, I., POUGET-ABADIE, J., MIRZA, M., XU, B., WARDE-FARLEY, D., OZAIR, S., COURVILLE, A., AND BEN-GIO, Y. Generative adversarial nets. In Advances in Neural Information Processing Systems 27, Z. Ghahramani, M. Welling, C. Cortes, N. D. Lawrence, and K. Q. Weinberger, Eds. Curran Associates, Inc., 2014, pp. 2672–2680.
- [12] HAYES, J., AND DANEZIS, G. k-fingerprinting: A robust scalable website fingerprinting technique. In USENIX Security Symposium (2016), USENIX Association, pp. 1–17.
- [13] HERRMANN, D., WENDOLSKY, R., AND FEDERRATH, H. Website fingerprinting: attacking popular privacy enhancing technologies with the multinomial Naïve-Bayes classifier. In ACM Workshop on Cloud Computing Security (2009), ACM, pp. 31–42.
- [14] HINTZ, A. Fingerprinting websites using traffic analysis. In Privacy Enhancing Technologies (PETs) (2003), Springer, pp. 171– 178.
- [15] JUAREZ, M., AFROZ, S., ACAR, G., DIAZ, C., AND GREEN-STADT, R. A critical evaluation of website fingerprinting attacks. In ACM Conference on Computer and Communications Security (CCS) (2014), ACM, pp. 263–274.
- [16] JUAREZ, M., IMANI, M., PERRY, M., DIAZ, C., AND WRIGHT, M. Toward an efficient website fingerprinting defense. In *European Symposium on Research in Computer Security (ESORICS)* (2016), Springer, pp. 27–46.

- [17] KAREN, S., AND ANDREW, Z. Very deep convolutional networks for large-scale image recognition.
- [18] KRIZHEVSKY, A., SUTSKEVER, I., AND HINTON, G. E. Imagenet classification with deep convolutional neural networks. In *Advances in Neural Information Processing Systems*. Curran Associates, Inc., 2012, pp. 1097–1105.
- [19] LECUN, Y., BENGIO, Y., AND HINTON, G. Deep learning. *Nature*, 4 (2015), 436–444.
- [20] LECUN, Y., BOTTOU, L., BENGIO, Y., AND HAFFNER, P. Gradient-based learning applied to document recognition. 2278– 2324.
- [21] MISHKIN, D., SERGIEVSKIY, N., AND MATAS, J. Systematic evaluation of cnn advances on the imagenet. *CoRR abs/1606.02228* (2016).
- [22] PANCHENKO, A., LANZE, F., ZINNEN, A., HENZE, M., PEN-NEKAMP, J., WEHRLE, K., AND ENGEL, T. Website fingerprinting at internet scale. In *Network & Distributed System Security Symposium (NDSS)* (2016), IEEE Computer Society, pp. 1–15.
- [23] PANCHENKO, A., NIESSEN, L., ZINNEN, A., AND ENGEL, T. Website fingerprinting in onion routing based anonymization networks. In ACM Workshop on Privacy in the Electronic Society (WPES) (2011), ACM, pp. 103–114.
- [24] PERRY, M. A critique of website traffic fingerprinting attacks. Tor Project Blog. https://blog.torproject.org/blog/ critique-website-traffic-fingerprinting-attacks, 2013. (accessed: December 15, 2015).
- [25] PERRY, M. Padding negotiation. Tor Protocol Specification Proposal. "https://gitweb.torproject.org/torspec.git/ tree/proposals/254-padding-negotiation.txt", 2015. (accessed: October 1, 2017).
- [26] RIMMER, V., PREUVENEERS, D., JUAREZ, M., GOETHEM, T. V., AND JOOSEN, W. Automated feature extraction for website fingerprinting through deep learning. "https://arxiv. org/abs/1708.06376", 2017. (accessed: September, 2017).
- [27] SCHUSTER, R., SHMATIKOV, V., AND TROMER, E. Beauty and the burst: Remote identification of encrypted video streams. In USENIX Security Symposium (2017), USENIX Association, pp. 1357–1374.
- [28] SHMATIKOV, V., AND WANG, M. Timing analysis in lowlatency mix networks: Attacks and defenses. In *European Symposium on Research in Computer Security (ESORIC)* (2006), Springer, pp. 18–33.
- [29] SRIVASTAVA, N., HINTON, G., KRIZHEVSKY, A., SUTSKEVER, I., AND SALAKHUTDINOV, R. Dropout: A simple way to prevent neural networks from overfitting. *Journal* of Machine Learning Research 15 (2014), 1929–1958.
- [30] SUN, Q., SIMON, D. R., AND WANG, Y. M. Statistical identification of encrypted web browsing traffic. In *IEEE Symposium on Security and Privacy (S&P)* (2002), IEEE, pp. 19–30.
- [31] SZEGEDY, C., LIU, W., JIA, Y., SERMANET, P., REED, S., ANGUELOV, D., ERHAN, D., VANHOUCKE, V., AND RABI-NOVICH, A. Going deeper with convolutions.
- [32] VINCENT, P., LAROCHELLE, H., LAJOIE, I., BENGIO, Y., AND MANZAGOL, P. Stacked denoising autoencoders: Learning useful representations in a deep network with a local denoising criterion. *Journal of Machine Learning Research*, 11 (2010), 3371– 3408.
- [33] WANG, T., CAI, X., NITHYANAND, R., JOHNSON, R., AND GOLDBERG, I. Effective attacks and provable defenses for website fingerprinting. In USENIX Security Symposium (2014), USENIX Association, pp. 143–157.

- [34] WANG, T., AND GOLDBERG, I. Improved website fingerprinting on Tor. In ACM Workshop on Privacy in the Electronic Society (WPES) (2013), ACM, pp. 201–212.
- [35] WANG, T., AND GOLDBERG, I. On realistically attacking tor with website fingerprinting. In *Proceedings on Privacy Enhanc*ing Technologies (PoPETs) (2016), De Gruyter Open, pp. 21–36.
- [36] WANG, T., AND GOLDBERG, I. Walkie-talkie: An efficient defense against passive website fingerprinting attacks. In USENIX Security Symposium (2017), USENIX Association, pp. 1375– 1390.