Band dependence of charge density wave in quasi-one-dimensional Ta₂NiSe₇ probed by orbital magnetoresistance

Jiaming He,¹ Yiran Zhang,¹ Libin Wen,¹ Yusen Yang,¹ Jinyu Liu,² Yueshen Wu,¹ Hailong Lian,¹ Hui Xing,^{1, a)} Shun Wang,¹ Zhiqiang Mao,² and Ying Liu^{1,3,4, b)}

¹⁾Key Laboratory of Artificial Structures and Quantum Control and Shanghai Center for Complex Physics,

School of Physics and Astronomy, Shanghai Jiao Tong University, Shanghai 200240, China

²⁾Department of Physics, Tulane University, New Orleans, LA 70118, USA

³⁾Collaborative Innovation Center of Advanced Microstructures, Nanjing 210093, China

⁴⁾ Department of Physics and Materials Research Institute, Pennsylvania State University, University Park, Pennsylvania 16802. USA

Ta₂NiSe₇ is a quasi-one-dimensional (quasi-1D) transition-metal chalcogenide with Ta and Ni chain structure. An incommensurate charge-density wave (CDW) in this quasi-1D structure was well studied previously using tunnelling spectrum, X-ray and electron diffraction, whereas its transport property and the relation to the underlying electronic states remain to be explored. Here we report our results of magnetoresistance (MR) on Ta₂NiSe₇. A breakdown of the Kohler's rule is found upon entering the CDW state. Concomitantly, a clear change of curvature in the field dependence of MR is observed. We show that the curvature change is well described by two-band orbital MR, with the hole density being strongly suppressed in the CDW state, indicating that the p orbitals from Se atoms dominate the change in transport through the CDW transition.

Low-dimensional transition-metal chalcogenides (TMC) garnered great interests due to their rich physical properties^{1,2}, including the recent discovery of valley dependent transport³ and superconductivity⁴ in MoS_2 , extremely large MR in WTe_2^5 and the stunning topological phases⁶. The low dimensionality and high structural symmetry makes TMC ideal for studying the structure-property relation. Uniquely, the electron-electron interaction in 1D metals causes strong perturbations, in sharp contrast to the case in the 2D and 3D Fermi-liquid counter parts, and leads to Luttinger liquid (LL) behavior⁷. On the other hand, CDW in the quasi-1D metal can be viewed as a classical analogue of a LL state⁸. These facts raise special interests in the study of CDW in 1D metallic systems for exploring emergent behaviours. In addition, strong nonlinear electrical transport due to CDW sliding in 1D chain systems leads to high dielectric constants⁹ and narrow-band noise¹⁰, both of which may find interesting use in applications.

Ta₂NiSe₇ is a quasi-1D ternary TMC showing an incommensurate CDW¹¹. Its quasi-1D structure is illustrated in Fig. 1(a). Similar to FeNb₃Se₁₀¹², the unit cell of Ta₂NiSe₇ consists of double rows of tantalum atoms (Ta1) in bicapped trigonal prismatic selenium coordination, and the other double rows of tantalum atoms (Ta2) in octahedral selenium coordination; nickel atoms are in highly distorted octahedral coordination. Band structure calculations showed that the Fermi surface consists of contribution from Ta2 *d* orbitals in the octahedral chains and Se2 *p* orbitals from trigonal prismatic columns¹³. At around 52 K, an incommensurate CDW occurs. Interestingly, the CDW formation mechanism was suggested not to be the Fermi surface nesting effect, but rather, through the charge transfer between the two Ta2 chains¹⁴. However, X-ray diffraction experiment pointed out that all Ta2 atoms are equivalent in symmetry in the CDW state¹⁵. So far, this discrepancy is not fully resolved, but is mitigated by the observation of two independent CDWs, with modulation wave vector $2k_{\rm F}$ and $4k_{\rm F}$, each corresponding to the transverse displacement of Ni and Se2¹⁵, and the longitudinal modulation of Ta2¹⁶, respectively.

The CDW in Ta₂NiSe₇ is found to be sensitive to defects^{11,17}. The typical role of defects on CDW includes scattering carriers, pinning the CDW domains and jeopardising the formation of long-range structural order. In 1D systems, the situation can be more complicated. The spacial distribution of defects can be driven by the CDW order to show a spacial distribution with the same modulation wave vector, which is the so-called defect quasiregularity induced by CDW¹⁸. The consequence, such as the thermal hysteresis of the CDW transition¹⁹, was indeed found in Ta₂NiSe₇¹¹. CDW gap only removes part of the Fermi surface, so that the system remains semimetallic below CDW transition temperature $(T_{\rm CDW})^{13,14}$.

Regarding the transport property of Ta₂NiSe₇, so far only a small kink in the temperature dependence of resistivity R(T) was found to correspond to the CDW¹¹. The transport related to the 1D character, and the underlying electronic states are not explored. Here, we report the result of MR measurement on high-quality Ta₂NiSe₇ single crystals. In addition to a sizable MR up to 35% at low temperatures, we find that the Kohler's scaling is valid at high temperatures but fails in the CDW state. A clear change of curvature in the field dependence of MR upon entering the CDW state is also observed. The behavior is well interpreted using a two-band orbital MR model, which shows that the hole density is strongly suppressed in the CDW state, while the electron density is less affected. Our results provide transport evidences showing

^{a)}Electronic mail: huixing@sjtu.edu.cn

^{b)}Electronic mail: yingl@sjtu.edu.cn

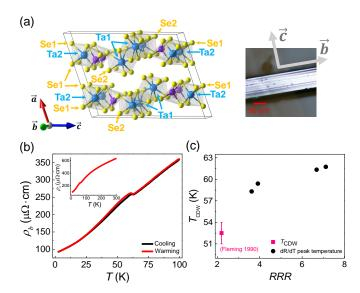


FIG. 1. (a) Left: a schematic of Ta₂NiSe₇ unit cell. Right: an optical image of a Ta₂NiSe₇ crystal showing a naturally cleaved *bc* surface. (b) Temperature dependence of resistivity from 2 to 100 K, red (black) curve is measured during warming (cooling). Inset shows the temperature dependence of resistivity from 2 to 300 K. (c) *RRR* versus the CDW transition temperature $T_{\rm CDW}$. $T_{\rm CDW}$ is determined using the peak temperature of dR/dT curve.

that CDW occurs mostly in hole-like band from Se p orbitals.

Ta₂NiSe₇ single crystals were prepared by flux method. X-ray diffraction (XRD) were performed in Bruker D8 diffractometer. XRD on selected samples showed a space group of (C2/m), and lattice constants of a = 13.84 Å, $b = 3.48 \text{ Å}, c = 18.60 \text{ Å}, \alpha = \gamma = 90^{\circ}, \beta = 108.8^{\circ},$ consistent with earlier report²⁰. Single crystal morphology and elemental analysis were carried out by scanning electron microscope and energy dispersive X-ray spectroscopy. Crystals used in our measurement are highly selected, with a residual resistance ratio RRR > 7, which is the highest among those reported in literature. Typical size of the crystal is $200 \times 50 \times 20 \ \mu m^3$. R_b , the resistance along the b axis, was measured by standard four terminal method in a Quantum Design PPMS system with a 14 Tesla magnet, with a rotator for controlling the relative orientation between magnetic field and crystal.

Ta₂NiSe₇ shows a metallic behavior in the temperature range of 2 to 300 K, as shown in Fig. 1(b). $T_{\rm CDW}$, defined by the peak temperature in dR/dT, is at around 62.5 K. This value is nearly 10 K higher than the 52.5 K reported in earlier literatures^{11,14,15} and comparable to the highest reported so far¹⁷. The large difference in $T_{\rm CDW}$ is attributed to different sample qualities due to the existence of impurities. Typically, this can be characterised using RRR. We studied several samples grown in different batches and obtained the relation between $T_{\rm CDW}$ and RRR in Fig. 1(c). The value from an earlier study¹¹ is also included in the plot. It is clear to see

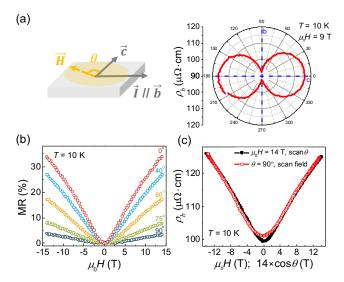


FIG. 2. (a) Left: a schematic of measurement configuration. The magnetic field is rotating in the bc plane, θ was defined by the angle between magnetic field and c axis. Right: polar plot of MR vs. θ in a 9 T field rotating in bc plane. (b) Field dependence of MR at 10 K with field applied along different directions in the bc plane. (c) Black dots: the field dependence of $\rho_b(H)$; Red circles: ρ_b vs. $14 \times \cos\theta$ which is the perpendicular component of a 14 T field. Both are measured at 10 K.

that $T_{\rm CDW}$ increase monotonically with increasing *RRR*. In this paper, we focus on the sample with the highest $T_{\rm CDW}$ of 62.5 K, which corresponds to the lowest impurity concentration. Another interesting feature in R(T) is the hysteresis loop below $T_{\rm CDW}$. One should note that the resistivity upon warming is higher than that upon cooling. This feature was attributed to the defect quasi regularity induced by CDW, as described above.

Now we focus on the MR of Ta₂NiSe₇. Shown in Fig. 2 are the MR measured along the b axis under a rotating magnetic field in the *bc* plane. The polar plot of $R(\theta)$ in Fig. 2(a), measured at 10 K under a 9 T field, shows a pronounced two-fold symmetry, with symmetry axis along b/c direction. In this configuration, different part of the Fermi surface is probed when the magnetic field rotates along different directions. To explore the nature of the MR at low temperatures, the field dependence of MR at 10 K is shown in Fig. 2(b). MR is largest with field perpendicular to the current ($\theta = 0$), reaching 35% at 14 T, and decreases progressively to below 4% when the field is parallel to the current. Clearly the orbital MR (also know as the ordinary MR) is dominating. We further illustrate this point in Fig. 2(c) by comparing two curves: $\rho_b(H)$ for field along c axis and $\rho_b vs. 14 \times$ $\cos(\theta)$ under a rotating field of 14 T. For the latter, 14 × $\cos(\theta)$ is essentially the field component perpendicular to the current direction. The two curves overlap rather well, meaning that the field perpendicular to current is critical, which further proves that the effect is dominated

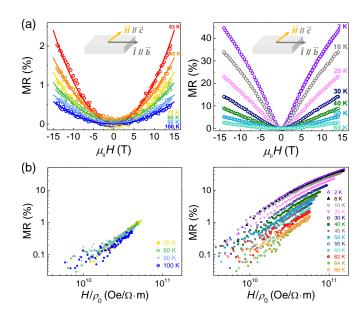


FIG. 3. (a) Field dependence of MR measured along the b axis in a magnetic field along the c axis at different temperatures. Solid lines in left panel are fittings using parabolic field dependence. (b) The Kohler's plot for temperatures above and below the CDW transition temperature.

by orbital MR. For large θ region in $\rho_b vs. 14 \times \cos(\theta)$ curve, the field is oriented close to the *b* axis, which in turn probe a different area of Fermi surface, as shown in Fig. 2(a). This leads naturally to the difference between the two curves in the large θ region (small field region in $\rho_b(H)$ curve).

In an in-plane magnetic field perpendicular to current, the field dependence of MR at different temperatures is shown in Fig. 3(a). One major observation is that MR(H) shows concave and convex curvature for temperatures above and below $T_{\rm CDW}$, respectively. The slope change in the field dependence of ordinary MR signifies a multiband effect, consist with the semimetallic band structure found in earlier calculation¹³. At high temperatures MR features a parabolic field dependence, again indicating that orbital MR is dominating, a mechanism the same with that at low temperatures.

We find that MR data above T_{CDW} follows the Kohler's rule²¹, namely, $\Delta \rho / \rho_0 = f(H/\rho_0)$. Here ρ_0 is the zero-field resistivity at a given temperature, and $f(H/\rho_0)$ stands for a function of H/ρ_0 . The Kohler's rule typically holds well for materials with carrier density insensitive to temperature and with isotropic scattering. In Fig. 3(b), data in Ta₂NiSe₇ for $T > T_{\text{CDW}}$ falls on a master curve of Kohler scaling, with an exponent of 1.99, as expected for an orbital MR. However, when the temperature is lowered through T_{CDW} , significant deviation develops, leading to the scattered curves in the Kohler's plot, as shown in the right panel of Fig. 3(b). In this multi-band system, the breakdown of Kohler's rule in the CDW states indicate that either the ratio of electron and hole carrier changes strongly, or the scattering becomes anisotropic.

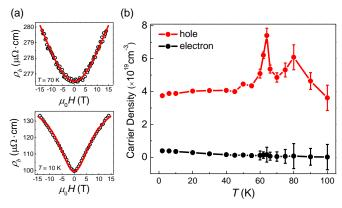


FIG. 4. (a) Field dependence of MR at 10 and 70 K, showing different curvature. Red lines are fitting curves using the twoband resistivity model. (b) Hole and electron density as a function of temperature, obtained from the fitting (see main text).

While both possibilities may be relevant, the former appears to be more tempting since a direct consequence of a CDW order is the removal of carriers.

Here we attempt to provide a more quantitative understanding of the MR using the semiclassical two-band resistivity,

$$\rho_{xx} = \operatorname{Re}(\rho) = \frac{1}{e} \frac{(n_h \mu_h + n_e \mu_e) + (n_h \mu_e + n_e \mu_h) \mu_h \mu_e B^2}{(n_h \mu_h + n_e \mu_e)^2 + (n_h - n_e)^2 \mu_h^2 \mu_e^2 B^2}$$

Here, e is the electron charge, n_e and n_h are the electron and hole density, μ_e and μ_h are the electron and hole mobility, respectively. With this equation, we can fit the MR at different temperatures and extract the transport quantities. Unfortunately, because of the inclusion of four parameters, it is difficult to get a reliable fitting if we set all the four parameters independent. Now with the implication of the above discussions, especially the clue we obtained in the Kohler scaling, we intentionally set the mobility μ of electron and hole to be identical to facilitate an easier fitting. Fig. 4(a) shows the representative MR data and the fitting curve. One can see that the two-band ordinary MR equation describes the data quite well, for temperatures both above and below $T_{\rm CDW}$. The resultant fitting parameters are summarized in Fig. 4(b). One will also note that electron and hole are entirely symmetric in the two-band resistivity model, therefore it is impossible to differentiate the two solely from the model. For this we rely on the Hall resistivity data of Ta₂NiSe₇, and found that the hole dominates over the entire temperature range (data not shown here), which allows us to distinguish n_e and n_h in Fig. 4(b). Consistently the resultant hole density is several times higher than the electron density over the entire temperature range. We see that the carrier density shows clearly different behavior for electron-like and hole-like bands: the electron density increases only slightly upon cooling, while the hole density decreases significantly when entering the CDW state. This contrasting behavior shows unambiguously that the CDW gap open predominately in the hole-like band. Recall that the Fermi surface of Ta₂NiSe₇ consists of an electron-like band from Ta2 *d* orbitals in the octahedral chains, and a hole-like band Se2 *p* orbitals from trigonal prismatic columns¹³, our results indicate that the carrier transport is dominated by holelike band from the *p* orbitals from Se2 atoms, which finds good consistency with earlier synchrotron X-ray diffraction result that the primary part of CDW resides on Se2 and Ni¹⁵.

In summary, we report our magneto resistivity measurement on the quasi-1D transition-metal chalcogenide Ta₂NiSe₇. The Kohler's rule is valid at high temperatures, but breaks down in the CDW state. A clear change of curvature in the field dependence of magnetoresistivity upon entering the CDW state is observed, which is fully accounted for by a two-band ordinary magnetoresistivity model. The two-band fitting shows that the hole carrier density is strongly suppressed in the CDW state, indicating that CDW takes place in hole-like band, mostly the p orbitals from Se2 atoms.

The work at SJTU is supported by MOST (Grant No. 2015CB921104) and NSFC (Grant Nos. 91421304 and 11474198), at Penn State by NSF (Grant No. EFMA1433378), at Tulane supported by the U.S. Department of Energy under EPSCoR Grant No. desc0012432 with additional support from the Louisiana Board of Regents (support for a graduate student, materials, travel to NHMFL).

- ¹Q. H. Wang, K. Kalantar-Zadeh, A. Kis, J. N. Coleman, and M. S. Strano, "Electronics and optoelectronics of two-dimensional transition metal dichalcogenides," Nat Nano **7**, 699712 (2012).
- ²H. Wang, H. Yuan, S. Sae Hong, Y. Li, and Y. Cui, "Physical and chemical tuning of two-dimensional transition metal dichalcogenides," Chem. Soc. Rev. 44, 26642680 (2015).
- ³K. F. Mak, K. He, J. Shan, and T. F. Heinz, "Control of valley polarization in monolayer MoS2 by optical helicity," Nat Nano 7, 494498 (2012).
- ⁴J. M. Lu, O. Zheliuk, I. Leermakers, N. F. Q. Yuan, U. Zeitler, K. T. Law, and J. T. Ye, "Evidence for two-dimensional Ising superconductivity in gated MoS2," Science **350**, 13531357 (2015).
- ⁵M. N. Ali, J. Xiong, S. Flynn, J. Tao, Q. D. Gibson, L. M. Schoop, T. Liang, N. Haldolaarachchige, M. Hirschberger, N. P. Ong, and R. J. Cava, "Large, non-saturating magnetoresistance in WTe2," Nature **514**, 205 (2014).
- ⁶X.-L. Qi and S.-C. Zhang, "Topological insulators and superconductors," Rev. Mod. Phys. 83, 10571110 (2011).

- ⁷J. M. Luttinger, "An Exactly Soluble Model of a ManyFermion System," Journal of Mathematical Physics **4**, 11541162 (1963).
- ⁸E. Slot, M. A. Holst, H. S. J. van der Zant, and S. V. Zaitsev-Zotov, "One-Dimensional Conduction in Charge-Density-Wave Nanowires," Phys. Rev. Lett. **93**, 176602 (2004).
- ⁹H. S. J. van der Zant and O. C. Mantel and C. Dekker and J. E. Mooij and C. Træholt, "Thinfilm growth of the chargedensitywave oxide Rb0.30MoO3," Applied Physics Letters **68**, 38233825 (1996).
- ¹⁰S. G. Zybtsev, V. Y. Pokrovskii, V. F. Nasretdinova, and S. V. Zaitsev-Zotov, "Gigahertz-range synchronization at room temperature and other features of charge-density wave transport in the quasi-one-dimensional conductor NbS3," Applied Physics Letters **94**, 152112 (2009).
- ¹¹R. M. Fleming, S. A. Sunshine, C. H. Chen, L. F. Schneemeyer, and J. V. Waszczak, "Defect-inhibited incommensurate distortion in Ta2NiSe7," Physical Review B 42, 4954 (1990).
- ¹²A. Meerschaut, P. Gressier, L. Guemas, and J. Rouxel, "Structural determination of a new one-dimensional niobium chalcogenide: FeNb3Se10," Materials Research Bulletin 16, 10351040 (1981).
- ¹³E. Canadell and M. H. Whangbo, "Metallic versus nonmetallic properties of ternary chalcogenides: tantalum metal selenide, Ta2MSe7 (M= nickel, platinum), and tantalum nickel chalcogenide, Ta2NiX5 (X= sulfide, selenide),"Inorganic Chemistry 26, 39743976 (1987).
- ¹⁴Z. Dai, C. G. Slough, W. W. McNairy, and R. V. Coleman, "Charge-density-wave formation in Ta2NiSe7 studied by scanning tunneling microscopy," Physical review letters **69**, 17691772 (1992).
- ¹⁵A. Spijkerman, A. Meetsma, J. L. de Boer, Y. Gao, and S. van Smaalen, "Modulated structure of NiTa 2 Se 7 in its incommensurate charge-density-wave state at 16 K," Physical Review B **52**, 3892 (1995).
- ¹⁶J. Lüdecke, M. Schneider, and S. van Smaalen, "Independent q and 2q Distortions in the Incommensurately Modulated Low-Temperature Structure of NiTa2Se7," Journal of Solid State Chemistry **153**, 152–157 (2000).
- 17 J. Lüdecke, E. Riedl, M. Dierl, K. Hosseini, and S. van Smaalen, "Influence of niobium on the charge-density-wave transition of Ni(Ta_{1-x}Nb_x)₂Se₇,"Phys. Rev. B **62**, 70577062 (2000).
- ¹⁸I. Bâldea and M. Bădescu, "Quasiregular impurity distribution driven by a charge-density wave," Phys. Rev. B 48, 86198628 (1993).
- ¹⁹I. Bâldea, "Reentrant charge-density wave in the one-dimensional system with impurities - a self-consistent approach," Physica Scripta **42**, 749 (1990).
- ²⁰S. A. Sunshine and J. A. Ibers, "Synthesis, structure, and transport properties of tantalum nickel selenide (Ta2NiSe7) and tantalum platinum selenide (Ta2PtSe7),"Inorganic Chemistry 25, 43554358 (1986).
- ²¹J. Ziman, Principles of the Theory of Solids (Cambridge University Press, 1972).