GRADIENT REGULARIZATION IMPROVES ACCURACY OF DISCIMINATIVE MODELS

Dániel Varga, Adrián Csiszárik, Zsolt Zombori Alfréd Rényi Institute of Mathematics Hungarian Academy of Sciences Budapest, Hungary {daniel,csadrian,zombori}@renyi.hu

ABSTRACT

Regularizing the gradient norm of the output of a neural network with respect to its inputs is a powerful technique, rediscovered several times. This paper presents evidence that gradient regularization can consistently improve classification accuracy on vision tasks, using modern deep neural networks, especially when the amount of training data is small. We introduce our regularizers as members of a broader class of Jacobian-based regularizers. We demonstrate empirically on real and synthetic data that the learning process leads to gradients controlled beyond the training points, and results in solutions that generalize well.

1 Introduction

Regularizing the gradient norm of a neural network's output with respect to its inputs is an old idea, going back to *Double Backpropagation* (Drucker & LeCun, 1991). Variants of this core idea have been independently rediscovered several times since 1991 (Sokolic et al., 2017; Ororbia II et al., 2017; Czarnecki et al., 2017; Gulrajani et al., 2017), most recently by the authors of this paper. Outside the domain of neural networks, *Sobolev regularization* (Rosasco et al., 2013) is essentially the same concept, a special case of the very general, classic method of approximating functions in Sobolev space (Györfi et al., 2002). Smoothing splines (Wahba, 1990) are another important special case.

Most recent applications (Gu & Rigazio, 2014; Sokolic et al., 2017; Ororbia II et al., 2017; Slavin Ross & Doshi-Velez, 2017) focus on robustness against adversarial sampling (Szegedy et al., 2013). Here we argue that gradient regularization can be used for the more fundamental task of increasing classification accuracy, especially when the training set is small. Calculating and implementing gradient regularization terms is made easy and fast by modern tensor libraries (see Appendix A), making our proposed approach readily available for networks that are hundreds of layers deep.

Gradient regularization penalizes large changes in the output of some neural network layer, to enforce a smoothness prior. Our work explores a broad class of of Jacobian-based regularizers, providing a unified framework for various gradient regularization approaches. Part of our contribution is to demonstrate that this approach increases classification accuracy for models trained on relatively small datasets. After introducing the general framework, we focus on the two most promising variants:

- Double Backpropagation, which was discovered long ago, but its value as a regularizer on modern deep architectures has not yet been appreciated.
- Spectral Regularizer, which is our own contribution and which seems to be the best variant for more complex datasets.

A possible objection against gradient regularization is that it focuses its attention on the metric of the input space, as opposed to the latent spaces emerging during training. However, recent success of techniques with the same limitation, such as *mixup* (Zhang et al., 2017) and *Gradient Penalty* (Gulrajani et al., 2017), weakens this objection. Nevertheless, overcoming this limitation is a promising future research direction, possibly by regularizing gradients with respect to hidden layers.

A more fundamental objection against minimizing the gradient norm at the training points is that this constraint can be satisfied locally, without any globally preferred behavior. We demonstrate through

experiments on real and synthetic tasks that such locally optimal but globally unproductive solutions are hard to find with stochastic gradient descent. Instead, we obtain solutions that generalize well.

2 Analysis

We consider feed-forward classifier networks with a loss function $L(x,y,\Theta)=M(f(x,\Theta),y)=M(\operatorname{softmax}(g(x,\Theta)),y)$, where x is the input, y is the one-hot encoded desired output, f represents the network with a softmax layer on top, Θ are the network parameters and M is the categorical cross-entropy function. The inputs and outputs of the softmax layer are called logits and probabilities, respectively. The central object of our investigation is the Jacobian of the logits $J_g(x)=\frac{\partial}{\partial x}g(x)$ and probabilities $J_f(x)=\frac{\partial}{\partial x}f(x)$ with respect to the inputs.

2.1 Gradient Regularization Schemes

The general idea of penalizing large gradients can be applied in different variations, depending on where gradients are computed (logits, probabilities, loss term), with respect to what (inputs or some hidden activations), what loss function is used to create a scalar loss (in our investigation, we use the squared L2 norm). We summarize the most promising approaches:

Double Backpropagation (DoubleBack) (Drucker & LeCun, 1991) Also called *DataGrad* after Ororbia II et al. (2017). Take the original loss term and penalize the squared L2 norm of its gradient.

$$L_{DG}(x, y, \Theta) = L(x, y, \Theta) + \lambda \| (\frac{\partial}{\partial x} L(x, y, \Theta)) \|_{2}^{2}$$

Although not obvious from its definition, DoubleBack can be interpreted as applying a particular projection to the Jacobian of the logits and regularizing it. We prove this in Subsection 2.3.

Jacobian Regularizer (JacReg) (Sokolic et al., 2017) Penalize the squared Frobenius norm of the Jacobian of the softmax output (probabilities) with respect to the input.

$$L_{JacReg}(x, y, \Theta) = L(x, y, \Theta) + \lambda ||J_f||_F^2$$

Symbolically computing the Jacobian is expensive as computation scales linearly with the number of output labels. To alleviate this, a layer-wise approximation is employed in Gu & Rigazio (2014) and Sokolic et al. (2017).

Frobenius Regularizer (FrobReg) (Our contribution, also introduced by Jakubovitz & Giryes (2018).) Penalize the squared Frobenius norm of the Jacobian of the logits with respect to the input.

$$L_{FrobReg}(x, y, \Theta) = L(x, y, \Theta) + \lambda ||J_g||_F^2$$

FrobReg only differs from JacReg in that the Jacobian is computed on the logits instead of the probabilities. Computation is equally expensive, however, diminishing gradients due to the softmax transformation are less of a concern.

Spectral Regularization (SpectReg) (Our contribution.) Apply a random projection to the Jacobian of the logits, and penalize the squared L2 norm of the result:

$$L_{SpectReg}(x, y, \Theta) = L(x, y, \Theta) + \lambda ||P_{rnd}(J_g)||_2^2$$

where
$$P_{rnd}(J_g) = J_g^T r$$
 and $r \in \mathcal{N}(0, I_m)$.

When the projector is normalized onto the unit sphere (*spherical SpectReg*), the norm of the random projection can be interpreted as a lower bound to the (hard to compute) spectral norm of the Jacobian. We show in Subsection 2.4 that spherical SpectReg is an unbiased estimator of the squared Frobenius norm of the Jacobian. The same is true for the unnormalized variant, up to a constant scaling. ¹

¹We have not observed any empirical differences between the spherical and the unnormalized variants.

2.2 STARTING FROM THE LINEAR CASE

It is instructive to first consider the toy edge case when the neural network consists of a single dense linear layer. Here the weight matrix and the Jacobian coincide. Thus, for this network, FrobReg is identical to L2 weight decay and SpectReg is an estimator for weight decay.

The Frobenius norm is submultiplicative, and the gradient of the ReLU is upper bounded by 1. Thus, for a dense ReLU network the product of layer-wise weight norms is an upper bound for the FrobReg loss term. Applying the inequality of arithmetic and geometric means, we can see that the total weight norm can be used to upper bound the FrobReg loss term. Penalizing the Frobenius norm of the Jacobian seems to be closely connected to weight decay, however, the former is more targeted to the data distribution.

The Frobenius norm also serves as a proxy for the spectral norm, as they are equivalent matrix norms. For multi-valued functions, calculating, or even approximating the spectral norm is infeasible. Hence, Frobenius norm regularization is a reasonable approach to enforce a Lipschitz-like property. Note, however, that the example of L1 vs. L2 weight regularization reminds us that optimizing different regularization terms can lead to very different behavior even when they are equivalent norms.

2.3 Choosing where the gradient is computed

Penalizing gradients computed at different vectors (logits, probabilities or loss) leads to different regularizing effects, worth comparing theoretically.

Logits vs. probabilities The Jacobian matrix of the softmax transformation is $J_{softmax} = (p\mathbf{1}^T) \odot (I - p\mathbf{1}^T)^T$, where p is the probability vector and $\mathbf{1}$ denotes the all-one vector. Consequently:

$$J_f = J_{softmax} J_g = \left[(p\mathbf{1}^T) \odot (I - p\mathbf{1}^T)^T \right] J_g \tag{1}$$

One can easily verify that as p tends to a one-hot vector, $J_{softmax}$ tends to the zero matrix. This results in a vanishing effect: once the network starts to converge, JacReg disappears, while FrobReg and SpectReg does not.

JacReg does not punish big changes in the logits when they do not affect class probabilities. This can lead to less robust predictions. Indeed, as our experiments confirm, FrobReg and SpectReg consistently outperform JacReg.

Probabilities vs. loss The Jacobian of the cross-entropy function is $J_{xent} = -\left[\frac{y}{p}\right]^T$, hence:

$$J_{loss} = J_{xent}J_f = \left[-\frac{y}{p}\right]^T J_f \tag{2}$$

Assuming that y is a one-hot vector, the gradient at the loss is obtained from the Jacobian at the probabilities by selecting row t of J_f corresponding to the true label and multiplying it with $-\frac{1}{p_t}$. Most importantly, we no longer optimize the full Jacobian J_f , only a single row.

Logits vs. loss Composing the softmax and cross-entropy Jacobians, we obtain:

$$J_{loss} = J_{xent}J_{softmax}J_g = \left[-\frac{y}{p}\right]^T \left[(p\mathbf{1}^T) \odot (I - p\mathbf{1}^T)^T \right] J_g$$
 (3)

$$J_{loss} = \left[-\frac{1}{p_t} \right] \left[(p_t \mathbf{1}^T) \odot (y^T - p^T) \right] J_g \tag{4}$$

$$J_{loss} = (p - y)^T J_g \tag{5}$$

Equation 5 shows that calculating the gradient at the loss corresponds to applying a particular projection to the Jacobian of the logits, revealing a close connection between DoubleBack and SpectReg. DoubleBack applies a projection in a particular direction, while SpectReg selects a uniformly random direction, hence aims to control the gradients in all directions.

As both our analysis and experiments show, the gradient norms computed after the softmax layer quickly vanish during training, which indicates that the weights of such regularizers (JacReg, DoubleBack) require careful tuning. Indeed, our experiments confirm this hypothesis. Regularization based on the logits (FrobReg, SpectReg) is significantly more robust to choice of hyperparameter.

2.4 COMPUTATIONALLY EFFICIENT REGULARIZATION OF THE JACOBIAN

Some of the variants presented in Subsection 2.1 compute gradients on a vector (FrobReg, JacReg), while others first apply a projection (DoubleBack, SpectReg) and hence we compute the gradient of a single scalar. Due to the linearity of the gradient, both scenarios can be interpreted as regularizing the Jacobian matrix. If our regularizer is of the form $\|J_g^Tw\|^2$, then

$$\|\frac{\partial}{\partial x}\langle g(x), w\rangle\| = \|(\frac{\partial}{\partial x}g(x))^T w\|$$

While in theory the projection should yield a negligible increase of computational burden, current tensor libraries all employ backwards automatic differentiation, which means that they do not reuse shared intermediate results when calculating the vector gradients, i.e. the rows of the Jacobian. Consequently, FrobReg/JacReg is vastly slower and vastly more memory-hungry than their peers that use projection, the performance ratio scaling with the number of class labels.

The following Claim is an easy consequence of the linearity of expectation:

Claim 1. If R is a distribution of row vectors with covariance matrix I_m , then $E_{r\sim R}[\|rJ\|_2^2] = \|J\|_F^2$.

Consequently, spherical SpectReg is an unbiased estimator of the squared Frobenius norm of the Jacobian and so is SpectReg, up to constant scaling.

3 RELATED WORK

The idea to control gradient norms with respect to the inputs first appeared in Drucker & LeCun (1991) who called it *Double Backpropagation*. However, due to slow hardware and a missing technical apparatus for symbolic differentiation at that time, they only evaluated the idea on networks with two hidden layers. The *TangentProp* variant was introduced in Simard et al. (1991) where the magnitude of change is controlled only in some input space directions, corresponding to selected invariances. This, for example, can be used to promote rotational invariance by using the direction of infinitesimal rotation in pixel space.

Jacobian Regularization The *Jacobian Regularizer* introduced by Sokolic et al. (2017) works by regularizing the Frobenius norm of the Jacobian of the softmax output with respect to the input. For smaller networks the authors symbolically compute the Jacobian. For larger networks they employ a Frobenius norm based regularization for each layer individually, for performance reasons. Such layer-wise regularization of the Frobenius norm was also employed in Gu & Rigazio (2014).

Robustness to adversarial examples The Double Backpropagation formula was rediscovered by Ororbia II et al. (2017) who named it *DataGrad*. However, the authors do not actually implement the formula, rather, a finite difference approximation is used: after finding adversarial samples by gradient descent, they penalize large changes in the loss function between the data point and its adversarially perturbed version. This approximation improves robustness to adversarial sampling. Recently, Slavin Ross & Doshi-Velez (2017) use symbolically computed Double Backpropagation to improve model *interpretability* as well as robustness against adversarial noise.

Sobolev training A generalized form of the Double Backpropagation idea is when an oracle gives information about the gradients (or even the Hessian) of the target function, and we incorporate this into a loss term. This is investigated in Czarnecki et al. (2017), focusing on *distillation* and *synthetic gradients*, applications where such an oracle is available. In contrast to this approach, we demonstrate the counter-intuitive fact that in the absence of such an oracle, simply pushing gradient norms toward zero at the data points can already have a beneficial regularization effect.

Spectral norm regularization Concurrent with our work Yoshida & Miyato (2017) enforce smoothness by penalizing an upper bound to the spectral norm of the neural network at all points of the input space. The price of this global effect is that the upper bound is potentially very far from the actual spectral norm. Our approach, on the other hand, focuses on the data manifold and provides input specific regularization effect.

Sensitivity and generalization Very recently, Novak et al. (2018) perform a large scale empirical study that shows correlation between sensitivity to input perturbations and generalization. They find that for networks that generalize well, the Frobenius norm of the Jacobian tends to have smaller norm. Their findings strengthen the motivation for gradient regularization.

4 EXPERIMENTS

Our experiments compare gradient-based regularization with various other methods in order to position this technique on the landscape. Our results show that SpectReg and DoubleBack consistently increase accuracy of baselines on a wide variety of image classification datasets when the amount of training data is restricted. DoubleBack performs better on MNIST, however, on more complex datasets SpectReg takes the upper hand.

We present results on MNIST, CIFAR-10, CIFAR-100, TinyImageNet-200 and a simple synthetic dataset. Implementation details can be found in Appendix B. Optimal hyperparameters of the particular experiments can be found in Appendix C.

We emphasize that our experiments use reduced training sets as we found that gradient regularization is particularly useful in such scenarios. By *small MNIST* and *small CIFAR-10 / CIFAR-100* we refer to these datasets restricted to 200 randomly selected training points per class. We also run experiments on TinyImageNet-200 ², a standard reduced version of the ImageNet dataset containing 500 training images per class, for a total of 100000 data points. None of our experiments employ data augmentation, to enforce the model to generalize from limited data.

An individual experiment consists of 10 runs of the same setup, each time with a different randomly chosen training set. All reported numbers are the mean of these runs evaluated on 10000 test points, accompanied with the standard deviation in parentheses. Hyperparameters are tuned on 10000 validation points. The hyperparameters that are not explicitly discussed are all tuned for the baseline model, but our experiments suggest that they are good choices for the regularized models as well.

4.1 WEIGHT DECAY AND GRADIENT REGULARIZATION

Weight decay is probably still the most widespread regularization method. On small MNIST, gradient regularization yields more accuracy gain than weight decay. For small CIFAR-10/100, weight decay is more important than gradient regularization, but the latter still brings significant benefit. In our exploratory experiments, DoubleBack slightly outperformed other variants on MNIST, however, we could not tune it on CIFAR to rival SpectReg. Overall, we found SpectReg to be the most robust regularizer and here we only present accuracy results for this variant. Table 1 shows our results.

Table 1: Gradient regularization alongside weight decay.

	without weight decay		with weight		
Dataset	Baseline	SpectReg	Baseline	SpectReg	WD
small MNIST	97.25 (0.22)	97.69 (0.11)	97.40 (0.15)	97.73 (0.13)	0.0005
small CIFAR-10	48.27 (0.82)	50.41 (0.65)	55.63 (2.06)	59.24 (1.48)	0.003
small CIFAR-100	37.81 (0.33)	41.80 (0.70)	49.56 (2.96)	52.49 (0.65)	0.003

4.2 GRADIENT REGULARIZATION COMPARED WITH DROPOUT AND BATCH NORMALIZATION

On small MNIST, we find that both DoubleBack and SpectReg outperform both Dropout (Srivastava et al., 2014) and Batch Normalization (Ioffe & Szegedy, 2015), two well established techniques.

²https://tiny-imagenet.herokuapp.com

We observe further accuracy gain when Dropout and DoubleBack/SpectReg is combined. Table 2 summarizes our results. While in all other experiments the MNIST baseline includes dropout, here the baseline is only regularized with weight decay.

Table 2: Comparison of Dropout and Batch Normalization versus DoubleBack and SpectReg on small MNIST. Both DoubleBack and SpectReg achieve higher accuracy than either Dropout or Batchnorm in itself. We obtain the best result by combining Dropout and DoubleBack.

	Dataset	NoGR	SpectReg	DoubleBack
Baseline	small MNIST	96.99 (0.15)	97.59 (0.13)	97.56 (0.24)
Batchnorm	small MNIST	96.89 (0.23)	96.94 (0.27)	96.89 (0.22)
Dropout	small MNIST	97.29 (0.19)	97.65 (0.14)	97.98 (0.12)

4.3 GRADIENT REGULARIZATION VERSUS CONFIDENCE PENALTY

One recently introduced regularization technique is *Confidence Penalty (CP)* (Pereyra et al., 2017). It directly penalizes the negentropy of the softmax output, thus preventing model overconfidence at the training points. It is closely related to the technique of *label smoothing* (Szegedy et al., 2016), and brings small but consistent accuracy improvements on many tasks.

We find that gradient regularization performs better than CP on small MNIST. They seem to perform orthogonal tasks and can be combined to obtain further improvements. Table 3 shows our results.

Table 3: Confidence Penalty versus SpectReg and DoubleBack on small MNIST. While all regularizers improve upon the baseline model, DoubleBack performs best. Furthermore, the benefits of gradient regularization and confidence penalty add up when used together.

	Dataset	Baseline	SpectReg	DoubleBack
No CP	small MNIST	97.39 (0.11)	97.79 (0.12)	97.89 (0.12)
CP	small MNIST	97.57 (0.15)	97.89 (0.12)	98.07 (0.09)

We also make these comparisons on small CIFAR-10 and small CIFAR-100, using a medium sized residual network (see Appendix B) that is representative of modern vision models. As Table 4 shows, SpectReg clearly dominates. Note again that hyperparameters were tuned carefully.

Table 4: Comparing SpectReg, DoubleBack and Confidence Penalty on small CIFAR-10/100.

Dataset	Baseline	SpectReg	DoubleBack	CP
small CIFAR-10	55.63 (2.06)	59.24 (1.48)	57.45 (1.79)	58.30 (1.79)
small CIFAR-100	49.56 (2.96)	52.49 (0.65)	48.72 (2.84)	51.04 (1.29)

4.4 The effect of training set size

The effect of regularizers is more significant for smaller training sets, however, as we show in Figure 1 they maintain a significant benefit even for as much as 20000 training points on MNIST. DoubleBack performs best for all sizes. SpectReg is better than CP for smaller sizes, but its advantage evaporates with more training data. JacReg is consistently worse than its peers.

4.5 SCALING WITH THE NUMBER OF LABELS

As Table 5 shows, gradient regularization works well even for the significantly more complex TinyImageNet-200 dataset.

Note that in our various experiments the number of class labels range from 10 to 200, and the effect of gradient regularization does not fade with increased label count. This is noteworthy especially in the case of SpectReg, which is beneficial regardless of whether the number of matrix rows projected is 10 or 200.

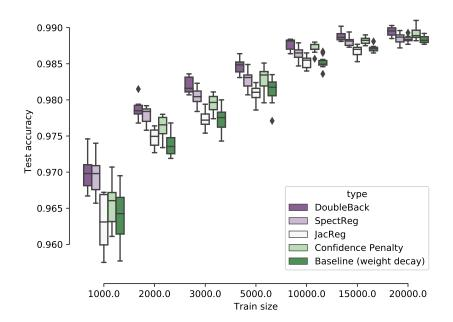


Figure 1: Comparison of various regularization methods on MNIST using different training set sizes. DoubleBack (DataGrad) performs best consistently for all sizes.

Table 5: Results on the TinyImageNet-200 dataset.

		Top-1 accura	cy	Top-5 accuracy
Dataset	Baseline	SpectReg	Baseline	SpectReg
TinyImageNet-200	44.62 (0.58)	50.76 (0.59)	70.20 (0.58)	75.93 (0.40)

4.6 APPROXIMATING THE FROBENIUS NORM OF THE JACOBIAN DOES NOT DECREASE ACCURACY

As discussed in Subsection 2.4, directly minimizing the Frobenius norm of the Jacobian is an expensive operation. We demonstrate that applying a random projection to the Jacobian does not reduce the efficiency of the regularization while significantly reducing the computational burden.

We compare SpectReg, which applies a random projection to the Jacobian of the logits, JacReg which minimizes the full Frobenius norm of the Jacobian of the probabilities, and FrobReg which minimizes the full Frobenius norm of the Jacobian of the logits. We can see from Table 6 (and especially from Figure 1) that it is more beneficial to control the Jacobian on the logits, rather than on the probabilities. We also conclude that minimizing a random projection of the Jacobian does not lead to a loss in accuracy, compared with the full calculation of the Jacobian.

Table 6: Comparing SpectReg, FrobReg and JacReg on small MNIST. SpectReg performs best, but the differences are small: after Bonferroni correction, the only statistically significant difference is between SpectReg and JacReg.

Dataset	SpectReg	JacReg	FrobReg
small MNIST	97.79 % (0.12)	97.63% (0.15)	97.76% (0.13)

4.7 LOCAL GRADIENT CONTROL DOES NOT LEAD TO PATHOLOGICAL GRADIENT LANDSCAPE

A reasonable objection to gradient regularization methods is that they control the gradients only in the training points. A highly overparametrized network is capable of representing a "step function" that is extremely flat around the training points and contains unwanted sudden jumps elsewhere. Such a

solution results in low gradient loss with high actual gradient norms in some points. However, all our experiments indicate that the learning process of neural networks struggles to find such pathological solutions and instead smoothens the function on its whole domain. We emphasize that in all of our experiments except for TinyImagenet, the datasets are so small that the models are inevitably overfitting, yielding close to 100% train accuracy. In such setting, it is remarkable that the gradient control does not overfit.

We demonstrate this on the SIN dataset. Note that our training set is small and noisy, so a good fit is likely to be curvy and steep. Figure 2 shows our training set and the functions learned by the network regularized with SpectReg using different λ weights. We observe that increasing λ makes the output smoother, not only around the training points, but globally as well.

Note that the bandwidth of the network does not limit its ability to learn the aforementioned step-function. We verified this by training a modified version of the dataset: we have two datapoints (x,y) and (x+0.001,y) for each (x,y) element of the original SIN. The network managed to reconstruct this many-plateau function, demonstrating that it is the optimization process rather than the network's bandwidth that prevents the model from reaching a step-function like solution.

Somewhat counterintuitively, on the synthetic dataset, too large λ weights manifest in learning sawtooth-shaped functions rather than step functions. In other words, SGD gets stuck at local optima with a very high SpectReg loss, exactly when the SpectReg loss term gets more emphasis.

While too strong regularization degrades the approximation, a well tuned SpectReg yields much better fit to our target function. This is demonstrated in Figure 3, where we zoom into a small portion of the domain. Table 7 shows the mean squared error on the test set for various values of SpectReg λ . SpectReg can reduce the mean squared error of the baseline model by a factor of 10.

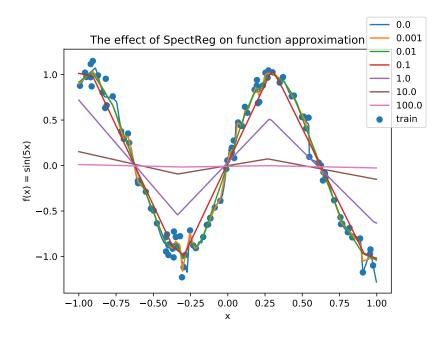


Figure 2: Increasing the weight of the SpectReg regularizer on SIN forces the network to learn an increasingly flat function. Although the gradient is controlled only on 100 training points, the whole manifold becomes smoother.

³Using DoubleBack produces very similar graphs.

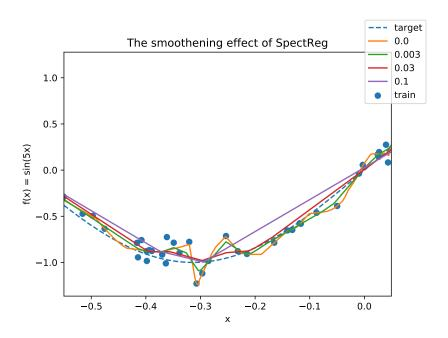


Figure 3: Zooming into a small portion of the domain, we observe that SpectReg allows for achieving a better fit to the target function.

Table 7: Mean squared error (MSE) on SIN for various SpectReg weights. The optimal weight is 0.03 which yields a reduction in MSE by a factor of 10.

SpectReg λ	0	0.001	0.003	0.01	0.03	0.1	0.3	1	3	10
MSE (1e-5)	16.6	24.5	2.5	2.3	1.6	3.4	74.9	497.7	1264.4	2002.2

5 CONCLUSION, FUTURE WORK

Our paper presents evidence that gradient regularization can increase classification accuracy, especially for smaller training set sizes. We introduce *Spectral Regularization* and after comparing it with other gradient regularization schemes, we find that SpectReg is the most promising variant.

Despite the fact that gradient control is applied only at the training points, we find that stochastic gradient descent converges to a solution where gradients are globally controlled. Even for very small training set sizes, the regularized models become smoother on the whole data manifold.

Below we list some of what we see as promising further research on gradient regularization:

- The experiments we present control gradients at labeled training points, but we note that SpectReg makes no use of labels and can be applied to unlabeled inputs in a semi-supervised setting.
- We considered gradients calculated with respect to inputs. In the future, we plan to investigate gradients calculated with respect to hidden activations.
- Our understanding of the counterintuitive interaction between gradient regularization and stochastic gradient descent is still limited. A full-blown theory may yet be out of sight, but it is reasonable to expect that well-chosen experiments on synthetic benchmarks will lead to important new insights.

ACKNOWLEDGEMENT

The research leading to these results has received funding from the European Research Council under the European Union's Seventh Framework Programme (FP7/2007-2013) / ERC grant agreement

617747. The research was also supported by the MTA Rényi Institute Lendület Limits of Structures Research Group. We thank Csaba Szepesvári and Christian Szegedy for helpful discussions.

REFERENCES

- Wojciech M. Czarnecki, Simon Osindero, Max Jaderberg, Grzegorz Swirszcz, and Razvan Pascanu. Sobolev training for neural networks. In *NIPS*, pp. 4281–4290, 2017.
- H. Drucker and Y LeCun. Double backpropagation: Increasing generalization performance. In Proceedings of the International Joint Conference on Neural Networks, volume 2, pp. 145–150, Seattle, WA, July 1991. IEEE Press.
- Shixiang Gu and Luca Rigazio. Towards deep neural network architectures robust to adversarial examples. *CoRR*, abs/1412.5068, 2014. URL http://arxiv.org/abs/1412.5068.
- Ishaan Gulrajani, Faruk Ahmed, Martin Arjovsky, Vincent Dumoulin, and Aaron Courville. Improved training of wasserstein gans. In *Advances in Neural Information Processing Systems 30 (NIPS 2017)*. Curran Associates, Inc., December 2017. URL https://arxiv.org/abs/1704.00028.arxiv: 1704.00028.
- László Györfi, Michael Kohler, Adam Krzyzak, and Harro Walk. A Distribution-Free Theory of Nonparametric Regression. Springer series in statistics. Springer, 2002.
- Kaiming He, Xiangyu Zhang, Shaoqing Ren, and Jian Sun. Deep residual learning for image recognition. *CoRR*, abs/1512.03385, 2015. URL http://arxiv.org/abs/1512.03385.
- Sergey Ioffe and Christian Szegedy. Batch normalization: Accelerating deep network training by reducing internal covariate shift. In Francis R. Bach and David M. Blei (eds.), *Proceedings of the 32nd International Conference on Machine Learning, ICML 2015, Lille, France, 6-11 July 2015*, volume 37 of *JMLR Workshop and Conference Proceedings*, pp. 448–456. JMLR.org, 2015. URL http://jmlr.org/proceedings/papers/v37/ioffe15.html.
- Daniel Jakubovitz and Raja Giryes. Improving DNN robustness to adversarial attacks using jacobian regularization. *CoRR*, abs/1803.08680, 2018. URL http://arxiv.org/abs/1803.08680.
- A. Krizhevsky and G. Hinton. Learning multiple layers of features from tiny images. *Master's thesis, Department of Computer Science, University of Toronto*, 2009.
- Yann LeCun, Léon Bottou, Yoshua Bengio, and Patrick Haffner. Gradient-based learning applied to document recognition. *Proceedings of the IEEE*, 86(11):2278–2324, 1998.
- Roman Novak, Yasaman Bahri, Daniel A. Abolafia, Jeffrey Pennington, and Jascha Sohl-Dickstein. Sensitivity and generalization in neural networks: an empirical study. In *International Conference on Learning Representations*, 2018. URL https://openreview.net/forum?id=HJC2SzZCW.
- Alexander G. Ororbia II, Daniel Kifer, and C. Lee Giles. Unifying adversarial training algorithms with data gradient regularization. *Neural Computation*, 29(4):867–887, 2017.
- Gabriel Pereyra, George Tucker, Jan Chorowski, Lukasz Kaiser, and Geoffrey E. Hinton. Regularizing neural networks by penalizing confident output distributions. *CoRR*, abs/1701.06548, 2017. URL http://arxiv.org/abs/1701.06548.
- Lorenzo Rosasco, Silvia Villa, Sofia Mosci, Matteo Santoro, and Alessandro Verri. Nonparametric sparsity and regularization. *Journal of Machine Learning Research*, 14(1):1665–1714, 2013.
- Patrice Y. Simard, Bernard Victorri, Yann LeCun, and John S. Denker. Tangent prop A formalism for specifying selected invariances in an adaptive network. In NIPS, pp. 895–903. Morgan Kaufmann, 1991.
- A. Slavin Ross and F. Doshi-Velez. Improving the Adversarial Robustness and Interpretability of Deep Neural Networks by Regularizing their Input Gradients. *ArXiv e-prints*, November 2017.

- Jure Sokolic, Raja Giryes, Guillermo Sapiro, and Miguel R. D. Rodrigues. Robust large margin deep neural networks. *IEEE Trans. Signal Processing*, 65(16):4265–4280, 2017. doi: 10.1109/TSP. 2017.2708039. URL https://doi.org/10.1109/TSP.2017.2708039.
- Nitish Srivastava, Geoffrey Hinton, Alex Krizhevsky, Ilya Sutskever, and Ruslan Salakhutdinov. Dropout: A simple way to prevent neural networks from overfitting. *Journal of Machine Learning Research*, 15:1929–1958, 2014. URL http://jmlr.org/papers/v15/srivastaval4a.html.
- Christian Szegedy, Wojciech Zaremba, Ilya Sutskever, Joan Bruna, Dumitru Erhan, Ian J. Goodfellow, and Rob Fergus. Intriguing properties of neural networks. *CoRR*, abs/1312.6199, 2013. URL http://dblp.uni-trier.de/db/journals/corr/corr1312.html.
- Christian Szegedy, Vincent Vanhoucke, Sergey Ioffe, Jonathon Shlens, and Zbigniew Wojna. Rethinking the inception architecture for computer vision. In 2016 IEEE Conference on Computer Vision and Pattern Recognition, CVPR 2016, Las Vegas, NV, USA, June 27-30, 2016, pp. 2818–2826. IEEE Computer Society, 2016. ISBN 978-1-4673-8851-1. doi: 10.1109/CVPR.2016.308. URL https://doi.org/10.1109/CVPR.2016.308.
- G. Wahba. *Spline Models for Observational Data*. Society for Industrial and Applied Mathematics, Philadelphia, 1990.
- Yuichi Yoshida and Takeru Miyato. Spectral norm regularization for improving the generalizability of deep learning. *CoRR*, abs/1705.10941, 2017. URL http://arxiv.org/abs/1705.10941.
- Hongyi Zhang, Moustapha Cissé, Yann N. Dauphin, and David Lopez-Paz. mixup: Beyond empirical risk minimization. *CoRR*, abs/1710.09412, 2017.

APPENDIX A TENSORFLOW IMPLEMENTATION OF DOUBLEBACK AND SPECTREG

Calculating gradient regularization terms is made easy and fast by modern tensor libraries. Figure 4 shows the full Tensorflow implementation of the two regularizers that we focus on.

```
doubleback_loss = tf.reduce_sum(
    tf.square(tf.gradients(loss, [x])[0]), axis=1)

gradients = tf.gradients(
    logits * tf.random_normal((OUTPUT_DIM,)), [x])[0]
spectreg_loss = tf.reduce_sum(tf.square(gradients), axis=1)
```

Figure 4: TensorFlow implementations for the DoubleBack and SpectReg regularizers

APPENDIX B IMPLEMENTED NETWORKS

For each regularizer, dataset and training set size, the optimal weight is selected based on a grid search from the following intervals: DataGrad [0.0003, 100], SpectReg [0.0001, 1], JacReg [0.0001, 1], CP [0.0001, 1]. All other hyperparameters are tuned by gridsearch for the baseline model, but our experiments suggest that they are good choices for the regularized models as well.

B.1 MNIST

For the MNIST handwritten digits recognition task, we implement a standard modern incarnation of the classic LeNet-5 architecture (LeCun et al., 1998), with maxpooling, ReLU activations and dropout after the dense hidden layer. The total parameter count of the used baseline model is 61706. On the full MNIST dataset, this model achieves 99.1% test accuracy without data augmentation.

We train our models using Adam optimizer ($\beta_1=0.9,\,\beta_2=0.999$) with a batch size of 50. The learning rate is 0.1, which is divided by a factor of 10 at 50% and 75% of the training iterations. We use a weight decay of 0.0005 and a dropout rate of 0.5. Training is stopped after 10000 minibatches. 10000 points from the training set are set aside as a held-out development set for hyperparameter tuning.

B.2 CIFAR-10, CIFAR-100

We use a residual network (ResNet) architecture (He et al., 2015) for the CIFAR-10 and CIFAR-100 (Krizhevsky & Hinton, 2009) classification tasks, which consists of three levels, each containing stacked residual blocks. The structure of a residual block is conv-batchnorm-ReLU-conv-batchnorm, followed by elementwise addition and a ReLU nonlinearity. The three levels differ only in the number of filters and feature map sizes, which are 48, 96 and 192, respectively. The network has around 2.5 million parameters. On the full (augmented) CIFAR-10 training set, this model achieves 93.71% test accuracy.

The models are trained for 50000 iterations using SGD, with a momentum of 0.9 and Nesterov momentum with dampening of 0. Mini-batch size is 128. The initial learning rate is 0.1, which is divided by a factor of 10 at 50% and 75% of the training iterations. Weight decay is 0.003.

B.3 TINYIMAGENET-200

We use the ResNet-18 architecture that has been used for the ImageNet training in He et al. (2015) with the appropriate modification for 200 labels: the output dimensions of the fully connected layer at the top of the network is 200. The filter numbers for the four levels are 64, 128, 256, 512. The network has around 11.3 million parameters.

The models are trained for 75 epochs using Adam optimizer with parameters $\beta_1 = 0.9, \beta_2 = 0.999, \epsilon = 10^{-8}$. Mini-batch size is 64. The initial learning rate is 0.001, which is divided by a factor

of 10 at the end of the 25th and 50th training epochs. Weight decay is set to 0.0001 for the baseline model.

B.4 SIN

We use a synthetic dataset SIN generated from the function $f(x) = \sin(5x)$ which allows for visualizing the function learned by the neural network. We use a small training set of 100 points sampled uniformly from [-1,1] and add some Gaussian noise $(\sigma=0.1)$ to the output. For evaluation, we use a fixed grid of 900 points from the same [-1,1] domain with uncorrupted outputs. The added noise highlights the need for regularization since overfitting on the training set can severely damage performance on the test set.

As a baseline model, we use an MLP network with 5 dense layers of 64 neurons and ReLU nonlinearity, followed by a single linear neuron that produces the output of the network.

APPENDIX C EXPERIMENT SPECIFIC HYPERPARAMETERS

Here we provide the optimal weights of the various regularizers in our experiments.

C.1 4.1

On MNIST, without weight decay, optimal weights are: SpectReg = 0.03, Datagrad = 50. With weight decay (0.0005), optimal weights are: SpectReg = 0.05, DataGrad = 50.

On CIFAR-10, without weight decay, optimal SpectReg weight is 0.001. With weight decay (0.0005), optimal SpectReg weight is 0.03.

On CIFAR-100, without weight decay, optimal SpectReg weight is 0.001. With weight decay (0.003), optimal SpectReg weight is 0.0003.

C.2 4.2

Optimal DoubleBack/SpectReg weights are: Batchnorm 0.001/0.001, Dropout 50/0.01, Baseline 50/0.01.

C.3 4.3

Optimal weights on MNIST for DoubleBack, SpectReg and CP are 50, 0.03 and 0.01, respectively, and when CP and DoubleBack and used in conjunction, the optimal DoubleBack weight is 10.

Optimal weights on CIFAR-10 for CP, SpectReg and DoubleBack are 0.003, 0.03 and 1, respectively.

Optimal weights on CIFAR-100 for CP, SpectReg and DoubleBack are 0.00001, 0.00003 and 0.003, respectively.

C.4 4.4

In Table 8 we give the weight of each regularizer for each training set size.

C.5 4.5

On TinyImageNet-200 we use SpectReg = 20000.0. When used, weight decay is set to 0.0001.

C.6 4.6

Optimal weights for SpectReg, JacReg and FrobReg are 0.03, 1 and 0.03, respectively.

TE 11 0	O 1		c 1	1 .	1 1		
Toble V	(Intimal	Watchte :	tor anch	ragularizar	and and	a training	COT CITO
Table o.	Continual	WEIZHIS	IOI CACII	regularizer	and bac	1 (1411111112	SCL SIZE.

Train size	DoubleBack	SpectReg	JacReg	CP
500	50	0.03	0.3	0.01
1000	50	0.03	0.03	0.01
2000	50	0.03	1	0.01
3000	20	0.03	1	0.01
4000	20	0.03	1	0.01
5000	20	0.003	1	0.1
10000	5	0.01	1	0.1
15000	2	0.01	1	0.01
20000	2	0.001	0.3	0.03

APPENDIX D GRADIENT REGULARIZATION'S EFFECT ON THE MAGNITUDE OF NETWORK PARAMETERS

Figure 5 shows the effect of DoubleBack weight λ on accuracy, and on the squared L2 weight norm. There is a positive correlation between λ and accuracy until a phase transition point where accuracy collapses. For small MNIST, this phase transition point is around DoubleBack $\lambda=20$, regardless of the amount of weight decay.

Without weight decay, DoubleBack acts as a kind of weight decay itself, inasmuch as increasing the DoubleBack weight decreases the weight loss of the trained network. For models with weight decay, the relationship is more complex: below the phase transition, DoubleBack counteracts weight decay, above the phase transition it reinforces its effect.

The fact that DoubleBack affects a global attribute of the network such as total weight loss supports the hypothesis that its effect is global, not limited to the immediate neighborhood of the training points where the gradient norm is regularized. In the next subsection we give a clear demonstration of this phenomenon on our synthetic task.

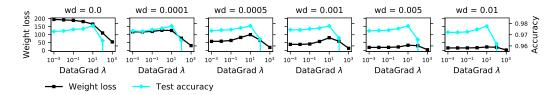


Figure 5: Black: weight loss, primary y-axis. Blue: accuracy, secondary y-axis. Each chart uses different weight decay. Increasing λ increases accuracy, until a phase transition where accuracy collapses. Below this transition point, the weight loss of the trained network increases with λ , except for the case of zero weight decay, where DoubleBack takes the role of weight decay.