THE K2-HERMES SURVEY. I. PLANET CANDIDATE PROPERTIES FROM K2 CAMPAIGNS 1-3

Robert A. Wittenmyer

University of Southern Queensland, Computational Engineering and Science Research Centre, Toowoomba, Queensland 4350, Australia and

Australian Centre for Astrobiology, University of New South Wales, Sydney, NSW 2052, Australia

SANJIB SHARMA

Sydney Institute for Astronomy, School of Physics, University of Sydney, NSW 2006, Australia

Dennis Stello

School of Physics, University of New South Wales, Sydney, NSW 2052, Australia

Stellar Astrophysics Centre, Department of Physics and Astronomy, Aarhus University, DK-8000 Aarhus C, Denmark and

Sydney Institute for Astronomy, School of Physics, University of Sydney, NSW 2006, Australia

SVEN BUDER

Max Planck Institute for Astronomy (MPIA), Koenigstuhl 17, D-69117 Heidelberg

and

Fellow of the International Max Planck Research School for Astronomy & Cosmic Physics at the University of Heidelberg

JANEZ KOS

Sydney Institute for Astronomy, School of Physics, University of Sydney, NSW 2006, Australia

Martin Asplund

Research School of Astronomy & Astrophysics, Australian National University, ACT 2611, Australia

Ly Duong

Research School of Astronomy & Astrophysics, Australian National University, ACT 2611, Australia

JANE LIN

Research School of Astronomy & Astrophysics, Australian National University, ACT 2611, Australia

Karin Lind

Max Planck Institute for Astronomy (MPIA), Koenigstuhl 17, D-69117 Heidelberg and Department of Physics and Astronomy, Uppsala University, Box 516, SE-751 20 Uppsala, Sweden

MELISSA NESS Max Planck Institute for Astronomy (MPIA), Koenigstuhl 17, D-69117 Heidelberg

Tomaz Zwitter

Faculty of Mathematics and Physics, University of Ljubljana, Jadranska 19, 1000 Ljubljana, Slovenia

JONATHAN HORNER

University of Southern Queensland, Computational Engineering and Science Research Centre, Toowoomba, Queensland 4350, Australia

JAKE CLARK

University of Southern Queensland, Computational Engineering and Science Research Centre, Toowoomba, Queensland 4350, Australia

Stephen R. Kane

Department of Earth Sciences, University of California, Riverside, CA 92521, USA

DANIEL HUBER

Institute for Astronomy, University of Hawai'i, 2680 Woodlawn Drive, Honolulu, HI 96822, USA

Sydney Institute for Astronomy (SIfA), School of Physics, University of Sydney, NSW 2006, Australia

SETI Institute, 189 Bernardo Avenue, Mountain View, CA 94043, USA

and

Stellar Astrophysics Centre, Department of Physics and Astronomy, Aarhus University, Ny Munkegade 120, DK-8000 Aarhus C,

Denmark

JOSS BLAND-HAWTHORN Sydney Institute for Astronomy, School of Physics, University of Sydney, NSW 2006, Australia

ANDREW R. CASEY

Monash Centre for Astrophysics, School of Physics & Astronomy, Monash University, Clayton 3800, Victoria, Australia

Gayandhi M. De Silva

Sydney Institute for Astronomy, School of Physics, University of Sydney, NSW 2006, Australia and Australian Astronomical Observatory, 105 Delhi Rd, North Ryde, NSW 2113, Australia

VALENTINA D'ORAZI INAF Osservatorio Astronomico di Padova, vicolo dell'Osservatorio 5, 35122, Padova, Italy

KEN FREEMAN Research School of Astronomy & Astrophysics, Australian National University, ACT 2611, Australia

SARAH MARTELL School of Physics, University of New South Wales, Sydney, NSW 2052, Australia

JEFFREY D. SIMPSON Australian Astronomical Observatory, 105 Delhi Rd, North Ryde, NSW 2113, Australia

DANIEL B. ZUCKER Department of Physics & Astronomy, Macquarie University, Sydney, NSW 2109, Australia

Research Centre in Astronomy, Astrophysics & Astrophotonics, Macquarie University, Sydney, NSW 2109, Australia and

Australian Astronomical Observatory, 105 Delhi Rd, North Ryde, NSW 2113, Australia

BORJA ANGUIANO Department of Astronomy, University of Virginia, Charlottesville, VA 22904-4325, USA and Department of Physics & Astronomy, Macquarie University, Sydney, NSW 2109, Australia

LUCA CASAGRANDE

Research School of Astronomy & Astrophysics, Australian National University, Cotter Road, Weston Creek, ACT 2611 Australia

JAMES ESDAILE School of Physics, University of New South Wales, Sydney, NSW 2052, Australia

MARC HON School of Physics, University of New South Wales, Sydney, NSW 2052, Australia

MICHAEL IRELAND Research School of Astronomy & Astrophysics, Australian National University, Cotter Road, Weston Creek, ACT 2611 Australia

PRAJWAL R. KAFLE International Centre for Radio Astronomy Research (ICRAR), The University of Western Australia, 35 Stirling Highway, Crawley, WA 6009, Australia

> SHOURYA KHANNA Sydney Institute for Astronomy, School of Physics, University of Sydney, NSW 2006, Australia

J.P. MARSHALL Academia Sinica, Institute of Astronomy and Astrophysics, Taipei 10617, Taiwan and School of Physics, University of New South Wales, Sydney, NSW 2052, Australia

MOHD HAFIZ MOHD SADDON School of Physics, University of New South Wales, Sydney, NSW 2052, Australia

GREGOR TRAVEN Faculty of Mathematics and Physics, University of Ljubljana, Jadranska 19, 1000 Ljubljana, Slovenia

DUNCAN WRIGHT School of Physics, University of New South Wales, Sydney, NSW 2052, Australia and Australian Astronomical Observatory, 105 Delhi Rd, North Ryde, NSW 2113, Australia

ABSTRACT

Accurate and precise radius estimates of transiting exoplanets are critical for understanding their compositions and formation mechanisms. To know the planet, we must know the host star in as much detail as possible. We present first results from the K2-HERMES project, which uses the HERMES multi-object spectrograph on the Anglo-Australian Telescope to obtain $R\sim28,000$ spectra of up to 360 stars in one exposure. This ongoing project aims to derive self-consistent spectroscopic parameters for about half of K2 target stars. We present complete stellar parameters and isochrone-derived masses and radii for 46 stars hosting 57 K2 candidate planets in Campaigns 1-3. Our revised host-star radii cast severe doubt on three candidate planets: EPIC 201407812.01, EPIC 203070421.01, and EPIC 202843107.01, all of which now have inferred radii well in excess of the largest known inflated Jovian planets.

Keywords: stars: fundamental parameters – planets and satellites: fundamental parameters – techniques: spectroscopic

1. INTRODUCTION

A little over two decades ago, the first planets were discovered orbiting Sun-like stars (Mayor & Queloz 1995; Marcy & Butler 1996; Butler & Marcy 1996), and humanity entered the exoplanet era. Those first planets revolutionised our understanding of planet formation, and offered a tantalising hint to the uniqueness of the architecture of our Solar system.

In the years that followed, the number of known exoplanets grew - and the surprises continued to come. Some systems contained planets moving on highly eccentric orbits (e.g. Tamuz et al. 2008; Wittenmyer et al. 2009; Kane et al. 2016). Others had multiple planets on highly compact orbits, far closer to their host stars than the distance between Mercury and the Sun (e.g. Lissauer et al. 2011; Campante et al. 2015; Gillon et al. 2017), or planets on highly inclined orbits (e.g. Triaud et al. 2010; Addison et al. 2013; Huber et al. 2013).

However, the techniques used to discover these myriad planets are all strongly biased - towards more massive planets, and typically towards planets with short orbital periods (e.g. O'Toole et al. 2009; Vanderburg et al. 2016b; Kipping & Sandford 2016). To begin searching for true Solar system analogues requires either a search for massive long-period planets (e.g. Bedell et al. 2015; Endl et al. 2016; Wittenmyer et al. 2016, 2017), or a search for small worlds analogous to the terrestrial planets (e.g. Howard et al. 2012; Wittenmyer et al. 2011; Swift et al. 2015).

The first real information on the frequency of planets that resemble the Solar system's rocky worlds came from the Kepler spacecraft (Borucki et al. 2010), which stared continuously at a single patch of the sky for just over four years. By observing over 100,000 stars, Kepler discovered an unprecedented number of planets (Coughlin et al. 2016) - including objects as small as the planet Mercury (Barclay et al. 2013). From Kepler's great census, it has become

clear that small planets are common - which might be the first hint that our Solar system is far from unique.

In 2014, the second of Kepler's four reaction wheels, used to orient the spacecraft and keep it pointing at its target field of view, failed. As a result, the first phase of Kepler's mission came to an end, and the spacecraft was repurposed to carry out the K2 survey (Howell et al. 2014). The telescope was re-oriented to point in the plane of the ecliptic - a position it could maintain without requiring the use of the broken reaction wheels.

To avoid pointing directly at the Sun, the K2 mission points at any given patch of the ecliptic for a period of about 80 days. At the end of that observing cycle, it pivots further away from the Sun, to point at a new field, and repeat the process. Where the original *Kepler* survey searched for planets out to orbital periods of around one year, K2 can find only those planets with the shortest orbital periods. However, to counterbalance this, through the full K2 mission, the spacecraft will be able to observe a diverse multitude of community-selected stars, and thereby yield a new treasure trove of short period planets to add to the original survey's grand census (e.g. Vanderburg et al. 2016a; Crossfield et al. 2016).

To fully understand the nature of the planets found orbiting those stars, it is critically important that the stars themselves are well characterised and understood (e.g. Huber et al. 2014; Ren et al. 2016; Petigura et al. 2017). As a result, there is a need for the target stars to be observed spectroscopically from the ground. With such a large number of stars to be targeted, it would be grossly inefficient to observe them one at a time - but fortunately, in Australia, the 2dF/HERMES instrument on the Anglo-Australian Telescope is ideally suited to such a survey.

Built to perform 'Galactic Archaeology' (e.g. Martell et al. 2017; Traven et al. 2017; Kos et al. 2017), the 2dF/HERMES instrument allows observers to obtain high-quality and high-resolution ($R \sim 28,000$) spectra of several hundred stars in a single observation - typically of around an hour's duration. Observations with HERMES allow the abundances of a number of species in the target stars to be determined, as well as enabling us to obtain relatively precise values for the stellar parameters (mass, radius, and age) - information critical to the understanding of the plethora of planets that will be found by the K2 mission.

In this paper, we present the first observations from the K2-HERMES survey. In Section 2, we describe the observing setup for our survey, and give more detail on the 2dF/HERMES instrument. In section 3, we describe how the stellar parameters have been calculated from the HERMES spectra, before detailing the physical properties of the K2 planet candidates orbiting those stars in section 4. Finally, in section 5, we present our conclusions, and discuss our plans for future work.

2. OBSERVATIONS AND DATA ANALYSIS

The observations were obtained with the 3.9m Anglo-Australian Telescope located at Siding Spring Observatory in Australia. We use the High Efficiency and Resolution Multi-Element Spectrograph (HERMES), which can obtain spectra of up to 360 science targets simultaneously (Sheinis et al. 2015; Heijmans et al. 2012; Brzeski et al. 2011; Barden et al. 2010)

2.1. Observational strategy

A single 2dF/HERMES exposure covers most of a *Kepler* CCD module (Figure 1), enabling relatively efficient observations of K2 fields. Our objective is simply to gather spectra for as many K2 targets as possible, without introducing biases driven by the relative probability of hosting a planet. As with the related TESS-HERMES program (Sharma et al. 2017), we favour bright stars to obtain targets of most interest for asteroseismic and exoplanetary science. Owing to fibre "cross talk" in the instrument, we follow the procedure implemented by the GALAH survey (Martell et al. 2017), where the fields are chosen such that the brightest and faintest stars observed do not differ in brightness by more than three magnitudes. Balancing this against the desire for most efficient use of the 360 HERMES science fibres results in a strategy whereby we observe each *Kepler* CCD module twice: once as a bright visit (10 < V < 13) and again as a faint visit (13 < V < 15). Bright visits consist of a single 30-minute exposure, while faint visits consist of three 30-minute exposures. In the bright visits, HERMES typically observes all of the available bright stars in a single pass. The total number of stars per 2dF field in this range is typically less than 360, so we can observe all of them in one 2dF pointing. In the faint visits, the total number of stars per 2dF field is greater than 400 but the number of K2 targets is 210 on average. This means all K2 targets lying within a 2dF circle can be observed in just one telescope pointing (consisting of a "bright" and a "faint" exposure).

2.2. Raw reduction

The K2-HERMES survey uses the same instrument as the GALAH survey (De Silva et al. 2015; Martell et al. 2017), and follows a similar observing strategy. Hence, we use the same reduction pipeline as GALAH to perform the data

reduction from the raw CCD images to the final calibrated spectra. The procedure, described fully in Kos et al. (2017) and Sharma et al. (2017), is in brief: (1) raw reduction is performed with a custom IRAF-based pipeline, (2) four basic parameters (T_{eff} , log g, [Fe/H], and radial velocity) and continuum normalisation are calculated with a custom pipeline "GUESS" by matching the observed normalized spectra to synthetic templates. A grid of AMBRE synthetic spectra is used for this purpose de Laverny et al. (2012). Figure 2 shows a histogram of the signal-to-noise (S/N) for our K2-HERMES spectra in each of the four HERMES bandpasses.

3. DETERMINATION OF STELLAR PARAMETERS

The spectroscopic stellar parameters have been estimated with a combination of classical spectrum synthesis for a representative reference set of stars and a data-driven approach to propagate the high-fidelity parameter information with higher precision onto all the stars in the K2-HERMES survey. The method is identical to that used by the TESS-HERMES survey (Sharma et al. 2017), and is briefly outlined as follows. First, we use the spectrum synthesis code Spectroscopy Made Easy (SME) by Piskunov & Valenti (2017) to analyse the reference set. This training set includes samples of stars with external parameter estimates, Gaia benchmark FGK stars, and stars with asteroseismic information from K2 Campaign 1 (Stello et al. 2017). Next, we use these SME results as training labels of the training set as input for *The Cannon* (Ness et al. 2015) to propagate the analysis to all stars. As shown by Sharma et al. (2017), the comparison with benchmark stars shows trends and systematic offsets for the hottest/coolest dwarfs and turnoff/subgiant stars of our survey, which are however below 250 K (for $T_{\rm eff}$) and 0.25 dex (for log g). Similar shortcomings have been noted by Torres et al. (2012) as well as Bensby et al. (2014). With new data provided by Gaia, we will however be able to overcome such shortcomings of purely spectroscopic analyses in future data releases for the joint GALAH/K2/TESS pipeline for HERMES. A more detailed explanation will be given by Buder et al. (in prep), who include e.g. Gaia parallaxes to constrain log g for the training set of the GALAH Data Release 2.

Derived stellar properties such as mass, radius, and age are then computed via the Bayesian Stellar Parameters estimator (BSTEP), described fully in Sharma et al. (2017). The input observables J, $J - K_s$, T_{eff} , log g, [Fe/H] are brought to bear on a grid of about 5×10^6 points in [Fe/H], age, initial mass, outputting the intrinsic parameters [Fe/H], age, initial mass, distance, E(B-V) and their probabilities. The output is then used to compute other derived parameters, like stellar mass and radius, which are functions of the intrinsic parameters. In Table 1 we report our results for the 46 planet-candidate host stars observed by K2-HERMES during C1-C3. Figure 3 gives a comparison of our derived radii and masses with those obtained by the empirical method of Torres et al. (2010). There is good agreement within uncertainties, and no systematic trends are evident.

While none of the planet candidate host stars discussed here are *a priori* known to be binaries, five are flagged as possible binaries from the t-SNE classification as described in Traven et al. (2017). Closer inspection of the spectra reveals that four of these stars display evidence for a second set of lines: EPIC 201407812, 202634963, 202688980, and 203753577. These stars have been marked as binaries in Table 1, and the presence of a weak secondary set of lines may have affected *The Cannon* analysis. Hence we caution that those stellar parameters, while not obviously erroneous, are potentially unreliable. The fifth, EPIC 206024342, is flagged but the spectrum S/N is too low to visually detect any features of a second set of lines.

Huber et al. (2016) presented a catalog of stellar parameters for 138,600 stars in K2 campaigns 1-8. For the vast majority of those stars, parameters were derived from photometry; here we compare those results with our spectroscopically-derived parameters. Figure 4 shows the difference in log g derived here with that from Huber et al. (2016), as a function of the difference in T_{eff} from the two works. The centre and right panels of Figure 4 show similar comparisons, but for [Fe/H] and the derived stellar radii, respectively. No systematic trends are apparent, apart from the expected anticorrelation between log g (panel a) and the stellar radius (panel c). That is, stars for which we obtain a smaller log g will have a larger derived radius. The median parameter offsets, in the sense of (this work - H16), are as follows: $\Delta T_{eff} = -39\pm287$ K, $\Delta \log g = -0.06\pm0.54$ dex, $\Delta [Fe/H] = -0.025\pm0.392$, and $\Delta R_* = 0.04\pm2.38 R_{\odot}$.

The right panels of Figure 4 give a comparison of our derived stellar radii with those of H16. Some stars do exhibit significant differences in derived radii, which is mainly due to the difference in log g. Huber et al. (2016) measured log g from photometry and proper motions, introducing substantial uncertainty (as evidenced by the large error bars in Figure 4). We find four stars with log g (H16) - log g (this work) < -0.7. These are all red giants in H16 but we classify them as dwarfs. We also find two stars with large differences in the opposite direction: log g (H16) - log g (this work) > 0.7. They are EPIC 201516974 and EPIC 203070421. The first was classified as a low-luminosity giant in H16, but our results place it in the red clump region with log $g = 2.66\pm0.12$. The second was a hot dwarf but now sits in an odd position in the (log g, T_{eff}) plane. In our spectroscopic pipeline it is flagged as being too far away from the training set, and so we caution the reader that the results for that star may be suspect.

4. PLANET CANDIDATE PARAMETERS

Table 2 gives the properties of the 57 planet candidates from C1-C3 for which the K2-HERMES program has obtained spectra of their host stars. The planet data (orbital period and R_p/R_*) have been obtained from the NASA Exoplanet Archive. We derived the planetary radii by multiplying R_p/R_* by the stellar radii obtained by our grid-based modelling as described above. Uncertainties in the planetary radii result from the propagated uncertainties in R_* and R_p/R_* ; for those planet candidates from Vanderburg et al. (2016a) without published uncertainties in R_p/R_* , we adopted the median fractional uncertainty of 0.0025 obtained by Crossfield et al. (2016). Figure 5 shows our newly-derived planet radii against published values (Table 2).

For the majority of planets, our newly-derived radii agree with the published values, though we do find that for six planet candidates, our results show radii that are more than $> 3\sigma$ larger than the published values. Of these, five orbit somewhat evolved stars with radii in the range 1.9-8 R_{\odot} , resulting in larger inferred planetary radii, turning some potentially terrestrial worlds into gas giants. The most dramatic change is candidate super-Earth EPIC 203070421.01 (Vanderburg et al. 2016a), now approaching 3 Jupiter radii. Given that the largest inflated planets are $\sim 2 R_{\rm Jup}$, our revised host star parameters suggest that this candidate is a false positive.

The various catalogs of K2 planet candidates contain some fraction of stars with spectroscopically derived parameters and others with photometrically derived parameters only. In Figure 6, we reprise Figure 5 comparing our results with published values, but showing only those for which the published values were derived from spectroscopic measurements. Notably, all the candidates identified in Vanderburg et al. (2016a) had only photometric host-star radii, and that catalog was the source of all of the discrepant results discussed above. The remaining planets shown in Figure 6 are in excellent agreement with the published spectroscopic results.

As noted in Section 3, four stars in this sample are found to be binaries. We thus caution that the following (as-yet unconfirmed) planet candidates may be false positives: EPIC 201407812, 202634963, 202688980, and 203753577.

Most of the 57 planet candidates examined here remain within the range of reasonable planet radii (i.e. smaller than a few tens of Earth radii). However, EPIC 202843107.01 now has a radius of 216.6 R_{\oplus} (approximately 2 solar radii). That candidate has an exceptionally deep transit ($R_p/R_* = 0.6032$), again unphysically large for a planet, particularly given that the host star appears to be a main-sequence A star (Table 1). We thus strongly suspect EPIC 202843107.01 is a false positive. Similarly, EPIC 201407812 hosts a candidate 84.7 R_{\oplus} planet, (nearly 8 Jupiter radii); given that the host is now confirmed as a binary, this candidate also appears to be a false positive.

Our revised stellar parameters bring to light some interesting individual planets in this sample. One metal-poor star hosts a candidate giant planet: EPIC 206311743 ($[Fe/H] = -0.42\pm0.10$). A second star, EPIC 202634963, also hosts a candidate planet but we confirm it to be a double-lined spectroscopic binary, and hence is likely to be a false positive. Such planets are rare by virtue of the well-known planet-metallicity correlation (Gonzalez 1997; Fischer & Valenti 2005), whereby giant planets have difficulty forming by core accretion from metal-poor protoplanetary disks. While both remain candidates, if they were to be confirmed, they would be extremely interesting counterexamples.

Close-in planets orbiting evolved stars are also known to be rare, with only 12 known within 0.5 au from the various radial velocity surveys of so-called "retired A stars" (e.g. Bowler et al. 2010; Jones et al. 2015; Wittenmyer et al. 2015). Our sample contains two giants (log g < 3.5) each hosting one planet candidate. They are EPIC 201516974 and EPIC 203070421, neither of which is flagged as a binary star. Caution is warranted, however, since giant stars are intrinsically more noisy (due to granulation), and hence the false-positive rate of detecting transit signals is higher (Sliski & Kipping 2014).

The California-Kepler Survey (CKS) team have noted that *Kepler* planets exhibit a gap in their radius distribution (Fulton et al. 2017), with planets of $1.5-2.0R_{\oplus}$ apparently depleted by more than a factor of two. In light of this finding, we examine the radius distribution for the 38 small ($R_p < 5R_{\oplus}$) K2 planets featured herein (Figure 7). As perhaps expected with the low numbers involved, no compelling pattern is yet evident; future papers extending this work to further K2 campaigns will provide the necessary data to fill in this distribution. Figure 8 shows the planetary radii versus orbital period, with lines connecting the updated radii to their previously-published counterparts.

The incident flux levels and equilibrium temperatures of the planet candidates are also shown in Table 2. For completeness, we give two values of equilibrium temperature: "hot dayside" and "well-mixed," corresponding to reradiation over 2π and 4π steradians, respectively. The former would be most suitable for close-in planets presumed to be tidally locked. Figure 9 shows the relation of the planet radii and their incident fluxes for the 57 planet candidates considered here. Lundkvist et al. (2016) identified a "hot super-Earth desert": a lack of planets between 2.2-3.8 R_{\oplus} receiving incident flux more than 650 times that of Earth. The envelopes of these planets have been stripped by photoevaporation. From the *Kepler* planet sample for which the host stars have been characterised by

asteroseismology, Lundkvist et al. (2016) found no planets in that range; in our sample of K2 planet candidates, we find one object falling within the dashed rectangle in Figure 9. That candidate, EPIC 203518244b, orbits a star we characterise as a slightly evolved F subgiant ($T_{eff} = 6205 \pm 125 \text{ K}$, log $g = 3.8 \pm 0.2$, and $M_* = 1.37 \pm 0.21 M_{\odot}$). Our parameters for this star are in excellent agreement with those of Huber et al. (2016), who derived $T_{eff} = 6349 \,\mathrm{K}$, log g = 3.9, and $M_* = 1.42 M_{\odot}$.

Though none of the planet candidates discussed here are even remotely considered habitable, for completeness we show the stellar habitable zone boundaries in Table 3, which may prove relevant for any outer planets subsequently found to reside in these systems.

5. SUMMARY AND CONCLUSION

We note that K2 Campaigns 1-3 have more than 100 identified planet host stars (Vanderburg et al. 2016a; Crossfield et al. 2016; Adams et al. 2016), whereas this work currently presents spectroscopically-derived stellar properties for 57 planets orbiting 46 stars. The "missed" planet hosts can be accounted for primarily by (1) targets falling on the corners of the Kepler CCD modules and hence not currently covered by the K2-HERMES survey, and (2) host stars fainter than the faint limit of the K2-HERMES survey. The 2dF field is two degrees in diameter, for an area of 3.14 square degrees, while a single CCD module has an area of 5 square degrees. This means that K2-HERMES only observes $\sim 54\%$ of (assumed uniformly distributed) stars falling on K2 detectors. K2 targets are skewed in favour of cooler, fainter stars (Huber et al. 2016), but our observed sample contains very few stars cooler than ~ 4300 K, and our spectroscopic analysis pipeline is currently not equipped to handle very cool stars. Hence, we expect to miss out the coolest targets, accounting for about 25% of the total planet candidates (Crossfield et al. 2016). Those stars are most likely to be characterised by surveys using near-infrared spectroscopy (e.g. Muirhead et al. 2014; Dressing et al. 2017a,b).

The precision of our planetary radii is comparable to the published values. The CKS results permitted a significant improvement in the precision of radii for *Kepler* prime mission KOIs (Johnson et al. 2017), primarily because those objects, as a sample, had very few prior spectroscopic observations. On the other hand, the K2 planet candidates described here are small enough in number, and their host stars sufficiently bright, that the discovery teams have obtained spectra of sufficient resolution and S/N to derive reasonably precise stellar (and hence planetary) radii. The primary value of our work is that we have presented a *fully self-consistent* set of spectroscopic and model-derived parameters for the K2 planet candidate sample. Applying this uniformly-derived set of host-star parameters to the planet candidate sample thus yields a set of self-consistent planetary properties, which is critically important for informing population studies of small exoplanets. Future papers in this series will extend our analysis to additional K2 campaigns. The K2-HERMES first data release paper (Sharma et al., in prep) will provide precise stellar parameters for thousands of K2 targets, including those without planet detections, facilitating studies of occurrence rates and planetary properties as functions of host-star properties and their relative position in the Galaxy.

DS is supported by Australian Research Council Future Fellowship FT1400147. SS is funded by University of Sydney Senior Fellowship made possible by the office of the Deputy Vice Chancellor of Research, and partial funding from Bland-Hawthorn's Laureate Fellowship from the Australian Research Council. SLM acknowledges support from the Australian Research Council through DECRA fellowship DE140100598. LC is supported by Australian Research Council Future Fellowship FT160100402. This research has made use of NASA's Astrophysics Data System (ADS). and the SIMBAD database, operated at CDS, Strasbourg, France. This research has also made use of the Exoplanet Orbit Database and the Exoplanet Data Explorer at exoplanets.org (Wright et al. 2011; Han et al. 2014). We thank the Australian Time Allocation Committee for their generous allocation of AAT time which made this work possible.

Software: SME (Piskunov & Valenti 2017), The Cannon (Ness et al. 2015)

REFERENCES

Adams, E. R., Jackson, B., & Endl, M. 2016, AJ, 152, 47

- Addison, B. C., Tinney, C. G., Wright, D. J., et al. 2013, ApJL, 774, L9
- Barclay, T., Rowe, J. F., Lissauer, J. J., et al. 2013, Nature, 494, 452
- Barden, S. C., Jones, D. J., Barnes, S. I., et al. 2010, Proc. SPIE, 7735, 773509
- Barros, S. C. C., Demangeon, O., & Deleuil, M. 2016, A&A, 594, A100
- Bedell, M., Meléndez, J., Bean, J. L., et al. 2015, A&A, 581, A34 Bensby, T., Feltzing, S., & Oey, M. S. 2014, A&A, 562, A71
- Borucki, W. J., Koch, D., Basri, G., et al. 2010, Science, 327, 977
- Bowler, B. P., Johnson, J. A., Marcy, G. W., et al. 2010, ApJ, 709, 396

- Brzeski, J., Case, S., & Gers, L. 2011, Proc. SPIE, 8125, 812504
- Butler, R. P., & Marcy, G. W. 1996, ApJL, 464, L153
- Campante, T. L., Barclay, T., Swift, J. J., et al. 2015, ApJ, 799, 170
- Coughlin, J. L., Mullally, F., Thompson, S. E., et al. 2016, ApJS, 224, 12
- Crossfield, I. J. M., Ciardi, D. R., Petigura, E. A., et al. 2016, ApJS, 226, 7
- de Laverny, P., Recio-Blanco, A., Worley, C. C., & Plez, B. 2012, A&A, 544, A126
- De Silva, G. M., Freeman, K. C., Bland-Hawthorn, J., et al. 2015, MNRAS, 449, 2604
- Dressing, C. D., Newton, E. R., Schlieder, J. E., et al. 2017a, ApJ, 836, 167
- Dressing, C. D., Vanderburg, A., Schlieder, J. E., et al. 2017b, arXiv:1703.07416
- Endl, M., Brugamyer, E. J., Cochran, W. D., et al. 2016, ApJ, 818, 34
- Fischer, D. A., & Valenti, J. 2005, ApJ, 622, 1102
- Fulton, B. J., Petigura, E. A., Howard, A. W., et al. 2017, arXiv:1703.10375
- Gillon, M., Triaud, A. H. M. J., Demory, B.-O., et al. 2017, Nature, 542, 456
- Gonzalez, G. 1997, MNRAS, 285, 403
- Han, E., Wang, S. X., Wright, J. T., et al. 2014, PASP, 126, 827
- Heijmans, J., Asplund, M., Barden, S., et al. 2012, Proc. SPIE, 8446, 84460W
- Howard, A. W., Marcy, G. W., Bryson, S. T., et al. 2012, ApJS, 201, 15
- Howell, S. B., Sobeck, C., Haas, M., et al. 2014, PASP, 126, 398
- Huber, D., Carter, J. A., Barbieri, M., et al. 2013, Science, 342, 331
- Huber, D., Silva Aguirre, V., Matthews, J. M., et al. 2014, ApJS, 211, 2
- Huber, D., Bryson, S. T., Haas, M. R., et al. 2016, ApJS, 224, 2
- Johnson, J. A., Petigura, E. A., Fulton, B. J., et al. 2017, arXiv:1703.10402
- Jones, M. I., Jenkins, J. S., Rojo, P., Melo, C. H. F., & Bluhm, P. 2015, A&A, 573, A3
- Kane, S. R., Wittenmyer, R. A., Hinkel, N. R., et al. 2016, ApJ, 821, 65
- Kipping, D. M., & Sandford, E. 2016, MNRAS, 463, 1323
- Kos, J., Lin, J., Zwitter, T., et al. 2017, MNRAS, 464, 1259
- Lissauer, J. J., Fabrycky, D. C., Ford, E. B., et al. 2011, Nature, 470, 53
- Lundkvist, M. S., Kjeldsen, H., Albrecht, S., et al. 2016, Nature Communications, 7, 11201

- Marcy, G. W., & Butler, R. P. 1996, ApJL, 464, L147
- Martell, S. L., Sharma, S., Buder, S., et al. 2017, MNRAS, 465, 3203
- Mayor, M., & Queloz, D. 1995, Nature, 378, 355
- Muirhead, P. S., Becker, J., Feiden, G. A., et al. 2014, ApJS, 213, 5
- Ness, M., Hogg, D. W., Rix, H.-W., Ho, A. Y. Q., & Zasowski, G. 2015, ApJ, 808, 16
- O'Toole, S. J., Tinney, C. G., Jones, H. R. A., et al. 2009, MNRAS, 392, 641
- Petigura, E. A., Howard, A. W., Marcy, G. W., et al. 2017, arXiv:1703.10400
- Piskunov, N., & Valenti, J. A. 2017, A&A, 597, A16
- Ren, A., Fu, J., De Cat, P., et al. 2016, ApJS, 225, 28
- Sharma, S., Stello, D., Buder, S., et al. 2017, arXiv:1707.05753 Sheinis, A., Anguiano, B., Asplund, M., et al. 2015, Journal of
- Astronomical Telescopes, Instruments, and Systems, 1, 035002 Sliski, D. H., & Kipping, D. M. 2014, ApJ, 788, 148
- Stello, D., Zinn, J., Elsworth, Y., et al. 2017, ApJ, 835, 83
- Swift, J. J., Bottom, M., Johnson, J. A., et al. 2015, Journal of Astronomical Telescopes, Instruments, and Systems, 1, 027002
- Tamuz, O., Ségransan, D., Udry, S., et al. 2008, A&A, 480, L33
- Torres, G., Andersen, J., & Giménez, A. 2010, A&A Rv, 18, 67
- Torres, G., Fischer, D. A., Sozzetti, A., et al. 2012, ApJ, 757, 161
- Traven, G., Matijevič, G., Zwitter, T., et al. 2017, ApJS, 228, 24
 Triaud, A. H. M. J., Collier Cameron, A., Queloz, D., et al. 2010, A&A, 524, A25
- Vanderburg, A., Latham, D. W., Buchhave, L. A., et al. 2016a, ApJS, 222, 14
- Vanderburg, A., Plavchan, P., Johnson, J. A., et al. 2016b, MNRAS, 459, 3565
- Wittenmyer, R. A., Endl, M., Cochran, W. D., Levison, H. F., & Henry, G. W. 2009, ApJS, 182, 97
- Wittenmyer, R. A., Tinney, C. G., Butler, R. P., et al. 2011, ApJ, 738, 81
- Wittenmyer, R. A., Wang, L., Liu, F., et al. 2015, ApJ, 800, 74
- Wittenmyer, R. A., Butler, R. P., Tinney, C. G., et al. 2016, ApJ, 819, 28
- Wittenmyer, R. A., Horner, J., Mengel, M. W., et al. 2017, AJ, 153, 167
- Wittenmyer, R. A., Jones, M., Horner, J., Kane, S. R., et al. 2017, AJ, submitted
- Wright, J. T., Fakhouri, O., Marcy, G. W., et al. 2011, PASP, 123, 412
- Wright, J. T., Marcy, G. W., Howard, A. W., et al. 2012, ApJ, 753, 160

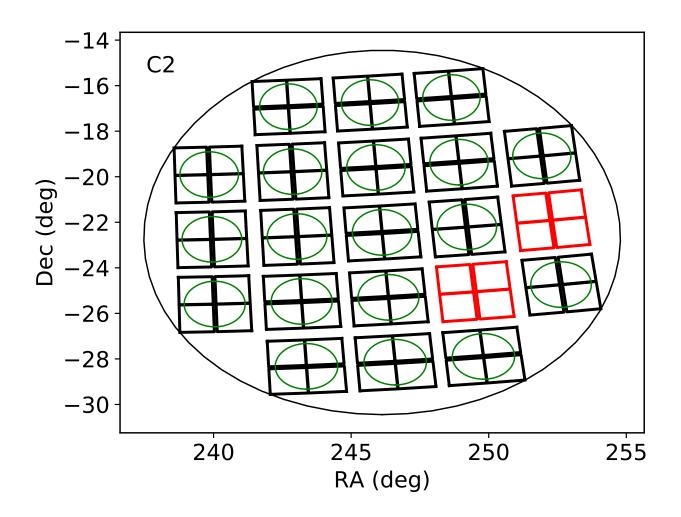


Figure 1. The *Kepler* field of view and the layout of its CCD modules, overlaid with the HERMES field of view (green circles). The red modules are inoperative.

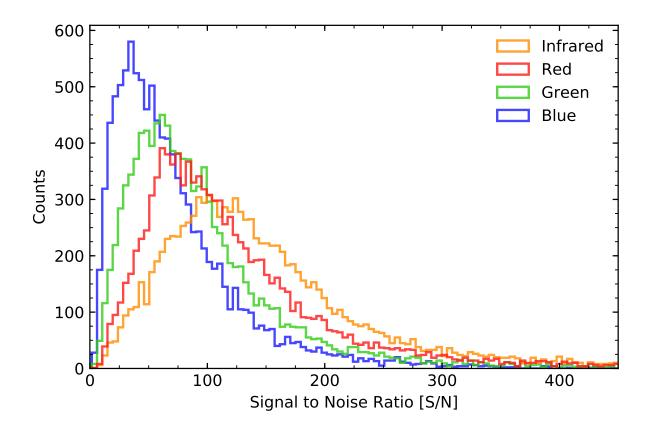


Figure 2. Signal to noise per resolution element for the four HERMES bandpasses.

 Table 1. Parameters for Planet Candidate Host Stars

EPIC ID T_{eff} log g[Fe/H]Mass (M_{\odot}) Radius (R_{\odot}) 201155177469542004.62±0.0-0.17±0.260.69±0.050.65±0.042013930985625±1253.90±0.20-0.25±0.100.97±0.121.75±0.392014034466110±764.06±0.16-0.42±0.080.94±0.071.38±0.28201407812°5951±1254.03±0.15-1.02±0.060.82±0.051.70±0.24201566235256±604.54±0.14+0.22±0.060.90±0.030.87±0.042016065425355±734.63±0.15+0.24±0.070.93±0.030.90±0.05201855371440±2004.62±0.20-0.69±0.260.51±0.050.63±0.04201263493°635±1254.07±0.20-0.99±0.101.90±0.061.18±0.212026753895719±1254.07±0.20+0.49±0.101.13±0.131.53±0.3620268890°645±1174.29±0.18-0.55±0.101.00±0.061.18±0.212028518446205±1253.91±0.20+0.39±0.101.42±0.202.10±0.60203843077439±653.69±0.15-0.19±0.061.33±0.142.21±0.58203573312640±454.01±0.11+0.05±0.051.27±0.111.83±0.2920375357″a617±473.66±0.12-0.15±0.051.29±0.141.84±0.2820375357″a617±473.66±0.12-0.15±0.051.39±0.142.23±0.56203826455379±1254.55±0.20-0.01±0.100.85±0.050.84±0.06203826145535±1254.55±0.20 <t< th=""><th></th><th></th><th></th><th></th><th></th><th></th></t<>						
2012918434146±2006.62±0020.47±0.260.53±0.040.53±0.042013930985625±1253.90±0.200.25±0.100.97±0.121.75±0.39201407812*5951±1254.03±0.15-1.02±0.060.82±0.051.70±0.242015169744912±452.66±0.12-0.60±0.051.07±0.218.19±1.60201568245256±604.54±0.14+0.22±0.060.90±0.030.87±0.042016065425355±734.63±0.15+0.24±0.070.93±0.030.90±0.05201855371440±2004.62±0.20-0.69±0.100.96±0.061.16±0.22202645084*6385±1254.30±0.20-0.59±0.100.96±0.061.18±0.21202634964*6385±1254.30±0.20-0.59±0.101.00±0.061.18±0.21202843077493±653.69±0.15-0.19±0.061.93±0.163.29±0.632030704216157±1252.79±0.20-0.99±0.101.37±0.212.21±0.5820353312640±454.01±0.12-0.15±0.051.27±0.111.83±0.292037537*617±474.01±0.11+0.5±0.051.39±0.142.23±0.342038645126363±1254.55±0.200.00±0.100.87±0.031.12±0.122038645126363±044.35±0.17-0.5±0.051.39±0.142.23±0.5420375085654±404.35±0.17-0.5±0.051.39±0.142.23±0.54203864512636±0.444.30±0.11+0.3±0.051.03±0.021.12±0.12203864512636±0.444.30±0.11+0.3±0.05<	EPIC ID	T_{eff}	$\log g$	[Fe/H]	Mass (M_{\odot})	Radius (R_{\odot})
2013930985625±1253.09±0.20-0.25±0.100.97±0.121.75±0.392014034466110±764.06±0.16-0.42±0.080.94±0.071.38±0.28201407812*5951±1254.06±0.12-0.60±0.051.07±0.218.19±1.602015462835256±004.54±0.14+0.22±0.060.90±0.030.87±0.042016064245355±734.63±0.15+0.24±0.070.93±0.030.90±0.05201855371440±2004.62±0.20-0.69±0.260.51±0.050.50±0.05202638463*635±1254.03±0.20-0.69±0.260.51±0.051.16±0.21202684963*6456±1174.29±0.18-0.55±0.101.00±0.061.18±0.2120268430*6456±1174.29±0.18-0.55±0.101.00±0.061.18±0.212028431077493±553.69±0.12-0.19±0.061.93±0.163.29±0.63203704216157±1252.99±0.20-0.18±0.102.82±0.5411.16±3.9420353321640±454.01±0.12-0.15±0.051.02±0.111.83±0.2920375357*617±473.69±0.12-0.15±0.051.03±0.021.12±0.12203864365379±1254.59±0.200.00±0.100.87±0.050.84±0.06203867512636±404.33±0.12-0.52±0.051.09±0.031.20±0.14203929178629±1453.99±0.17-0.52±0.051.03±0.021.18±0.14203929174550±1254.14±0.20-0.12±0.100.88±0.071.18±0.14203929174550±1254.34±0.12-0.	201155177	$4695{\pm}200$	$4.56{\pm}0.20$	$-0.17 {\pm} 0.26$	$0.69{\pm}0.05$	$0.66 {\pm} 0.04$
2014034466110±764.06±0.16-0.42±0.080.94±0.071.38±0.28201407812*5951±1254.03±0.15-1.02±0.060.82±0.051.70±0.212015169744912±452.66±0.12-0.60±0.051.07±0.218.19±1.60201562835256±604.54±0.14+0.22±0.060.99±0.030.87±0.04201605215355±734.63±0.15+0.24±0.070.93±0.030.90±0.05202634963*6385±1254.00±0.20-0.17±0.260.65±0.050.63±0.042026758395719±1254.07±0.20+0.46±0.101.13±0.131.53±0.3620288890*6024±1253.91±0.20+0.30±0.101.42±0.202.10±0.602028413077493±653.69±0.15-0.19±0.061.93±0.163.29±0.632030704216157±1252.79±0.20-0.18±0.102.82±0.5411.16±3.9420353312640±454.01±0.12-0.15±0.051.27±0.111.83±0.2920375377*617±474.01±0.11+0.5±0.051.39±0.142.23±0.43203864165379±1254.55±0.200.09±0.100.87±0.050.84±0.06203820171636±473.86±0.12-0.15±0.051.39±0.142.23±0.43203920178632±0.444.34±0.12-0.62±0.051.09±0.031.20±0.142045263535±1254.5±0.20-0.01±0.100.88±0.050.86±0.0720557049555±1254.5±0.20-0.01±0.100.88±0.050.86±0.0720557049555±1254.14±0.20-0.1±0.10 </td <td>201291843</td> <td>$4146{\pm}200$</td> <td>$4.62{\pm}0.20$</td> <td>-0.47 ± 0.26</td> <td>$0.59{\pm}0.04$</td> <td>$0.59{\pm}0.04$</td>	201291843	$4146{\pm}200$	$4.62{\pm}0.20$	-0.47 ± 0.26	$0.59{\pm}0.04$	$0.59{\pm}0.04$
201407812*5951±1254.03±0.15-1.02±0.060.82±0.051.70±0.218.19±1.602015169744912±452.66±0.12-0.60±0.051.07±0.218.19±1.602015462835256±604.54±0.14+0.22±0.060.90±0.030.90±0.052018553714440±2004.60±0.20-0.17±0.260.65±0.050.50±0.05202634963*6385±1254.30±0.20-0.69±0.600.51±0.050.50±0.05202634963*6385±1254.07±0.20+0.46±0.101.13±0.131.53±0.36202688986*645±1174.29±0.18-0.55±0.101.00±0.061.18±0.2120281989602±1253.69±0.15-0.19±0.061.93±0.163.29±0.632030704216157±1252.79±0.20-0.18±0.102.82±0.541.1.6±3.942035182446205±1253.80±0.20-0.09±0.101.37±0.212.21±0.58203533312640±454.01±0.12-0.15±0.051.29±0.111.84±0.28203707108564±404.35±0.11+0.05±0.051.09±0.031.20±0.142038264365379±1254.55±0.200.00±0.100.87±0.050.84±0.062038267126367±473.86±0.12-0.15±0.051.09±0.031.20±0.14203826713634±044.39±0.11+0.34±0.050.86±0.0720382644537±1254.55±0.20+0.01±0.100.88±0.050.66±0.0620507148535±1254.54±0.20+0.1±0.100.91±0.081.38±0.47205570849550±1254.25±0.20+0	201393098	$5625{\pm}125$	$3.90{\pm}0.20$	-0.25 ± 0.10	$0.97 {\pm} 0.12$	$1.75 {\pm} 0.39$
2015169744912±452.66±0.12-0.60±0.051.07±0.218.19±1.602015462835256±604.54±0.14+0.22±0.060.90±0.030.87±0.042016065425355±734.63±0.15+0.24±0.070.93±0.030.90±0.052018553714440±2004.60±0.20-0.17±0.260.65±0.050.63±0.042019125524180±2004.62±0.20-0.64±0.101.13±0.131.53±0.362026758395719±1254.07±0.20+0.46±0.101.13±0.131.53±0.36202688980*6456±1174.29±0.18-0.55±0.101.00±0.061.18±0.21202813096024±1253.91±0.20+0.30±0.101.42±0.202.10±0.602028431077493±653.69±0.15-0.19±0.061.33±0.163.29±0.632030704216157±1252.79±0.20-0.18±0.102.82±0.541.16±3.94203533126400454.01±0.12-0.15±0.051.27±0.111.88±0.2920375357*6171±474.01±0.11+0.05±0.051.03±0.021.12±0.122038264365379±1254.55±0.200.00±0.100.87±0.050.84±0.06203826152632±444.35±0.11-0.15±0.051.03±0.021.18±0.1420421263663±6.444.34±0.12-0.62±0.051.09±0.031.20±0.1420421263634±44.30±0.11+0.3±0.051.03±0.021.18±0.1420421263634±44.30±0.11+0.3±0.051.03±0.021.18±0.142042126363±444.30±0.1+0.1±0.10<	201403446	$6110{\pm}76$	$4.06{\pm}0.16$	-0.42 ± 0.08	$0.94 {\pm} 0.07$	$1.38 {\pm} 0.28$
2015462835256±004.54±0.14+0.22±0.060.90±0.030.87±0.042016065425355±734.63±0.15+0.24±0.070.93±0.030.90±0.052018553714440±2004.62±0.20-0.69±0.260.51±0.050.50±0.05202634963*635±1254.30±0.20-0.69±0.260.51±0.050.50±0.052026758395719±1254.07±0.20+0.46±0.101.13±0.131.53±0.36202688980*6456±1174.29±0.18-0.55±0.101.00±0.061.18±0.21202813096024±1253.91±0.20+0.39±0.101.42±0.202.10±0.602028431077493±653.69±0.15-0.19±0.061.93±0.163.29±0.632030704216157±1252.79±0.20-0.18±0.102.82±0.5411.16±3.94203533126400±454.01±0.12-0.15±0.051.27±0.111.84±0.28203737108564±404.35±0.11+0.50±0.051.03±0.021.12±0.12203826435379±1254.55±0.200.00±0.100.87±0.050.84±0.06203875126367±473.86±0.12-0.15±0.051.39±0.142.23±0.432039291786820±644.30±0.11+0.34±0.051.03±0.021.18±0.14204212635643±04.30±0.11+0.34±0.051.03±0.071.88±0.47205507184551±1254.50±0.20+0.11±0.100.88±0.071.88±0.47205507184550±1254.27±0.20-0.14±0.100.84±0.050.63±0.0520591264.27±0.20-0.11±0.260.65	$201407812^{\rm a}$	$5951{\pm}125$	$4.03{\pm}0.15$	-1.02 ± 0.06	$0.82 {\pm} 0.05$	$1.70 {\pm} 0.24$
201606542 535573 4.63±0.15 +0.24±0.07 0.03±0.03 0.09±0.05 201855371 4440±200 4.60±0.20 -0.69±0.26 0.51±0.05 0.63±0.04 201912552 4180±200 4.62±0.20 -0.69±0.26 0.51±0.05 0.50±0.05 202634963 ^a 6385±125 4.30±0.20 +0.46±0.10 1.13±0.13 1.53±0.36 202683890 ^a 6456±117 4.29±0.18 -0.55±0.10 1.00±0.06 1.18±0.21 202831807 7493±65 3.69±0.15 -0.19±0.06 1.33±0.31 3.29±0.63 203830107 7493±65 3.69±0.20 -0.09±0.10 1.37±0.21 2.21±0.58 20353312 6400±45 4.01±0.12 -0.15±0.05 1.39±0.11 1.84±0.28 203771098 564±40 4.35±0.11 +0.05±0.05 1.03±0.02 1.12±0.12 20382612 6367±17 3.86±0.12 -0.15±0.05 1.39±0.14 2.23±0.43 203929178 6820±64 4.34±0.12 +0.62±0.05 1.09±0.03 1.20±0.14 205050711 707±1.13 </td <td>201516974</td> <td>$4912{\pm}45$</td> <td>$2.66{\pm}0.12$</td> <td>-0.60 ± 0.05</td> <td>$1.07{\pm}0.21$</td> <td>$8.19 {\pm} 1.60$</td>	201516974	$4912{\pm}45$	$2.66{\pm}0.12$	-0.60 ± 0.05	$1.07{\pm}0.21$	$8.19 {\pm} 1.60$
201855371 4440±00 4.60±00 -0.17±0.26 0.65±0.05 0.63±0.04 201912552 4180±200 4.62±0.20 -0.69±0.26 0.51±0.05 0.50±0.05 202634963* 6385±125 4.30±0.20 -0.59±0.10 0.96±0.06 1.16±0.22 202675839 5719±125 4.07±0.20 +0.46±0.10 1.13±0.13 1.53±0.36 202683896* 6456±117 4.29±0.18 -0.55±0.10 1.00±0.06 1.18±0.21 202843107 7493±65 3.69±0.15 -0.19±0.06 1.33±0.16 3.29±0.63 20307021 6157±125 2.79±0.20 -0.18±0.10 2.82±0.54 1.16±3.94 203518244 6205±125 3.80±0.20 -0.09±0.10 1.37±0.21 2.21±0.58 20357537* 6171±47 4.01±0.11 +0.05±0.05 1.39±0.14 2.23±0.43 20371098 564±40 4.35±0.12 -0.15±0.05 1.39±0.14 2.23±0.43 203929178 6820±64 4.30±0.11 +0.41±0.15 1.03±0.20 1.18±0.14 20421263 5643±0	201546283	$5256{\pm}60$	$4.54{\pm}0.14$	$+0.22{\pm}0.06$	$0.90{\pm}0.03$	$0.87{\pm}0.04$
2019125524180-2004.62±0.20-0.69±0.260.51±0.050.50±0.05202634963*6385±1254.30±0.20-0.59±0.100.96±0.061.16±0.222026758395719±1254.07±0.20+0.46±0.101.13±0.131.53±0.36202688980*6456±1174.29±0.18-0.55±0.101.00±0.061.18±0.212028218996024±1253.91±0.20+0.30±0.101.42±0.202.10±0.602028431077493±653.69±0.15-0.19±0.061.93±0.163.29±0.632030704216157±1252.79±0.20-0.18±0.102.82±0.5411.16±3.942035332126400±454.01±0.12-0.15±0.051.27±0.111.83±0.29203735577*6171±474.01±0.11+0.05±0.051.29±0.111.84±0.2820371098564±404.35±0.11+0.50±0.051.03±0.021.12±0.122038264365379±1254.55±0.200.00±0.100.87±0.050.84±0.062038675126367±473.86±0.12-0.15±0.051.39±0.142.23±0.43203921786820±644.34±0.12-0.62±0.051.09±0.031.20±0.14204212635643±404.30±0.11+0.34±0.050.84±0.040.84±0.04205071845351±1254.50±0.20-0.11±0.100.88±0.050.86±0.07205071845351±1254.27±0.20-0.11±0.100.88±0.050.86±0.0520597845595±1254.27±0.20-0.11±0.100.88±0.050.83±0.0520597845595±1254.29±0.20-0	201606542	5355 ± 73	$4.63{\pm}0.15$	$+0.24{\pm}0.07$	$0.93{\pm}0.03$	$0.90{\pm}0.05$
202634963"6385+1254.30±0.00-0.59±0.100.96±0.061.16±0.222026758395719±1254.07±0.20+0.46±0.101.13±0.131.53±0.36202688980"6456±1174.29±0.18-0.55±0.101.00±0.061.18±0.212028218996024±1253.91±0.20+0.30±0.101.42±0.202.10±0.602028431077493±653.69±0.15-0.19±0.061.93±0.163.29±0.632030704216157±1252.79±0.20-0.18±0.102.82±0.5411.16±3.942035333126400±454.01±0.12-0.15±0.051.27±0.111.83±0.29203753577"6171±474.01±0.11+0.05±0.051.39±0.111.84±0.28203871326367±473.86±0.12-0.15±0.051.39±0.142.23±0.432038264365379±1254.55±0.200.00±0.100.87±0.050.84±0.062038675126367±473.86±0.12-0.15±0.051.39±0.142.23±0.432039291786820±644.34±0.12-0.62±0.051.09±0.031.20±0.142042212635643±404.30±0.11+0.34±0.050.88±0.050.86±0.0720507114707±1133.92±0.17-0.05±0.091.62±0.172.25±0.562050719845351±1254.50±0.20-0.11±0.100.88±0.050.86±0.04205950745535±1±1254.36±0.20-0.11±0.100.88±0.050.83±0.0520595454542±1254.36±0.20-0.11±0.100.84±0.050.33±0.07205950545542±1254.36±0.20<	201855371	$4440{\pm}200$	$4.60{\pm}0.20$	$-0.17 {\pm} 0.26$	$0.65{\pm}0.05$	$0.63{\pm}0.04$
2026758395719±1254.07±0.20+0.46±0.101.13±0.131.53±0.3620288980°6456±1174.29±0.18-0.55±0.101.00±0.061.18±0.212028218996024±1253.91±0.20+0.30±0.101.42±0.202.10±0.602028431077493±653.69±0.15-0.19±0.061.93±0.163.29±0.632030704216157±1252.79±0.20-0.18±0.102.82±0.5411.16±3.942035182446205±1253.80±0.20-0.09±0.101.37±0.212.21±0.58203533126400±454.01±0.12-0.15±0.051.29±0.111.83±0.2920375357°6171±474.01±0.11+0.05±0.051.39±0.142.23±0.432038264365379±1254.55±0.200.00±0.100.87±0.050.84±0.0620382675126367±473.86±0.12-0.15±0.051.39±0.142.23±0.432039291786820±644.34±0.12-0.62±0.051.09±0.031.20±0.142042212635643±404.30±0.11+0.34±0.051.03±0.021.18±0.14205050711707±1133.92±0.17-0.05±0.091.62±0.172.25±0.562050719845351±1254.50±0.20+0.01±0.100.88±0.050.86±0.072051116645577±1254.14±0.20-0.19±0.100.98±0.071.18±0.2420595454542±1254.36±0.20-0.11±0.100.84±0.050.63±0.0520595454542±1254.36±0.20-0.11±0.100.84±0.050.63±0.0520595454542±1254.36±0.20-	201912552	$4180{\pm}200$	$4.62{\pm}0.20$	$-0.69 {\pm} 0.26$	$0.51{\pm}0.05$	$0.50{\pm}0.05$
202688980°6456±1174.29±0.18-0.55±0.101.00±0.061.18±0.212028218996024±1253.91±0.20+0.30±0.101.42±0.202.10±0.602028431077493±653.69±0.15-0.19±0.061.93±0.163.29±0.632030704216157±1252.79±0.20-0.09±0.101.37±0.212.21±0.582035333126400±454.01±0.12-0.15±0.051.27±0.111.83±0.29203753577°6171±474.01±0.11+0.05±0.051.03±0.021.12±0.12203864365379±1254.55±0.200.00±0.100.87±0.050.84±0.062038675126867±473.86±0.12-0.15±0.051.39±0.142.23±0.43203921786820±644.34±0.12-0.62±0.051.09±0.031.18±0.14204212635643±404.30±0.11+0.34±0.051.03±0.021.18±0.142050711845351±1254.50±0.20+0.01±0.100.88±0.050.86±0.07205116645577±1254.14±0.20-0.19±0.100.91±0.081.38±0.472055708495950±1254.27±0.20-0.11±0.100.86±0.040.83±0.0520595854542±1254.36±0.20-0.17±0.100.86±0.040.83±0.05205957328529±764.74±0.15+0.13±0.070.88±0.030.84±0.042060243425801±1254.20±0.20-0.24±0.100.90±0.061.14±0.28206024134559±774.12±0.16+0.26±0.081.02±0.050.66±0.05206057381545±204.58±0.20-0.12	$202634963^{\rm a}$	$6385{\pm}125$	$4.30{\pm}0.20$	$-0.59 {\pm} 0.10$	$0.96{\pm}0.06$	$1.16{\pm}0.22$
202821899 6024±125 3.91±0.20 +0.30±0.10 1.42±0.20 2.10±0.60 202843107 7493±65 3.69±0.15 -0.19±0.06 1.93±0.16 3.29±0.63 203070421 6157±125 2.79±0.20 -0.18±0.10 2.82±0.54 11.16±3.94 203518244 6205±125 3.80±0.20 -0.09±0.10 1.37±0.21 2.21±0.58 203573577* 6171±47 4.01±0.11 +0.05±0.05 1.29±0.11 1.84±0.28 203771098 5644±40 4.35±0.11 +0.50±0.05 1.03±0.02 1.12±0.12 203826436 5379±125 4.55±0.20 0.00±0.10 0.87±0.05 0.84±0.06 203829178 6820±64 4.34±0.12 -0.62±0.05 1.09±0.03 1.20±0.14 204221263 5643±40 4.30±0.11 +0.34±0.05 1.03±0.02 1.18±0.14 20550711 7072±113 3.92±0.17 -0.05±0.09 1.62±0.17 2.25±0.56 205507184 5351±125 4.27±0.20 -0.14±0.10 0.88±0.05 0.83±0.07 205507544 5351±125 </td <td>202675839</td> <td>$5719{\pm}125$</td> <td>$4.07{\pm}0.20$</td> <td>$+0.46 {\pm} 0.10$</td> <td>$1.13{\pm}0.13$</td> <td>$1.53{\pm}0.36$</td>	202675839	$5719{\pm}125$	$4.07{\pm}0.20$	$+0.46 {\pm} 0.10$	$1.13{\pm}0.13$	$1.53{\pm}0.36$
2028431077493±653.69±0.15-0.19±0.061.93±0.163.29±0.632030704216157±1252.79±0.20-0.18±0.102.82±0.5411.16±3.942035182446205±1253.80±0.20-0.09±0.101.37±0.212.21±0.58203753577*6171±474.01±0.11+0.05±0.051.27±0.111.83±0.29203753577*6171±474.01±0.11+0.05±0.051.03±0.021.12±0.122038264365379±1254.55±0.200.00±0.100.87±0.050.84±0.062038675126367±473.86±0.12-0.15±0.051.39±0.142.23±0.432039291786820±644.34±0.12-0.62±0.051.09±0.031.20±0.142042212635643±404.30±0.11+0.34±0.051.03±0.021.18±0.142050507117072±1133.92±0.17-0.05±0.091.62±0.172.25±0.562050719845351±1254.50±0.20+0.01±0.100.88±0.050.86±0.072051116645577±1254.14±0.20-0.11±0.100.98±0.071.18±0.242059246144310±2004.61±0.20-0.11±0.260.65±0.060.63±0.052059508545422±1254.36±0.20-0.11±0.100.88±0.050.83±0.052059508545422±1254.36±0.20-0.12±0.100.88±0.030.84±0.04206024342580±1254.74±0.15+0.13±0.070.88±0.050.66±0.0420604342580±1254.74±0.15+0.14±0.100.90±0.661.14±0.28206026136454±2004.58±0.20	$202688980^{\rm a}$	$6456{\pm}117$	$4.29{\pm}0.18$	$-0.55 {\pm} 0.10$	$1.00{\pm}0.06$	$1.18{\pm}0.21$
2030704216157±1252.79±0.20-0.18±0.102.82±0.5411.16±3.942035182446205±1253.80±0.20-0.09±0.101.37±0.212.21±0.582035333126400±454.01±0.12-0.15±0.051.27±0.111.83±0.29203753577*6171±474.01±0.11+0.05±0.051.29±0.111.84±0.282037710985644±404.35±0.11+0.50±0.051.03±0.021.12±0.122038264365379±1254.55±0.200.00±0.100.87±0.050.84±0.062038675126367±473.86±0.12-0.15±0.051.39±0.142.23±0.432039291786820±644.34±0.12-0.62±0.051.09±0.031.20±0.142042212635643±404.30±0.11+0.34±0.051.03±0.021.18±0.142050507117072±1133.92±0.17-0.05±0.091.62±0.172.25±0.562050719845351±1254.50±0.20+0.01±0.100.88±0.050.86±0.07205111645577±1254.14±0.20-0.19±0.100.91±0.081.38±0.472055708495950±1254.27±0.20-0.14±0.100.98±0.071.18±0.242059246144310±2004.61±0.20-0.11±0.260.65±0.060.63±0.052059573285295±764.74±0.15+0.13±0.070.88±0.030.88±0.032059573285295±764.74±0.15+0.13±0.070.88±0.050.63±0.052060243425501±1254.29±0.20-0.24±0.100.90±0.061.14±0.28206026136454±2004.58±0.20<	202821899	$6024{\pm}125$	$3.91{\pm}0.20$	$+0.30 {\pm} 0.10$	$1.42{\pm}0.20$	$2.10{\pm}0.60$
203518244 6205 ± 125 3.80 ± 0.20 -0.09 ± 0.10 1.37 ± 0.21 2.21 ± 0.58 203533312 6400 ± 45 4.01 ± 0.12 -0.15 ± 0.05 1.27 ± 0.11 1.83 ± 0.29 203753577* 6171 ± 47 4.01 ± 0.11 $+0.05\pm0.05$ 1.29 ± 0.11 1.84 ± 0.28 203771098 564 ± 44 4.35 ± 0.11 $+0.50\pm0.05$ 1.03 ± 0.02 1.12 ± 0.12 203826436 5379 ± 125 4.55 ± 0.20 0.00 ± 0.10 0.87 ± 0.05 0.84 ± 0.06 203867512 6367 ± 47 3.86 ± 0.12 -0.15 ± 0.05 1.39 ± 0.14 2.23 ± 0.43 203929178 6820 ± 64 4.34 ± 0.12 -0.62 ± 0.05 1.09 ± 0.03 1.20 ± 0.14 204221263 5643 ± 40 4.30 ± 0.11 $+0.34\pm0.05$ 1.03 ± 0.02 1.18 ± 0.14 205050711 7072 ± 113 3.92 ± 0.17 -0.05 ± 0.09 1.62 ± 0.17 2.25 ± 0.56 205071984 5351 ± 125 4.50 ± 0.20 $+0.01\pm0.10$ 0.88 ± 0.05 0.86 ± 0.07 205111664 5577 ± 125 4.14 ± 0.20 -0.19 ± 0.10 0.91 ± 0.08 1.38 ± 0.47 205570849 5950 ± 125 4.27 ± 0.20 -0.14 ± 0.10 0.88 ± 0.05 0.86 ± 0.07 205950854 542 ± 125 4.36 ± 0.20 -0.17 ± 0.10 0.86 ± 0.04 0.83 ± 0.05 205957328 5295 ± 76 4.74 ± 0.15 $+0.13\pm0.07$ 0.88 ± 0.03 0.84 ± 0.04 206024342 5801 ± 125 4.20 ± 0.20 -0.27 ± 0.26 0.65 ± 0.05 0.66 ± 0.04 206024342 580 ± 1226 4.59 ± 0.20 -0.27 ± 0.26 0.65 ± 0.05 0.63 ± 0.05 206059	202843107	$7493{\pm}65$	$3.69{\pm}0.15$	$-0.19 {\pm} 0.06$	$1.93{\pm}0.16$	$3.29{\pm}0.63$
20353312 6400±45 4.01±0.12 -0.15±0.05 1.27±0.11 1.83±0.29 203753577* 6171±47 4.01±0.11 +0.05±0.05 1.29±0.11 1.84±0.28 203771098 564±40 4.35±0.11 +0.50±0.05 1.03±0.02 1.12±0.12 203826363 5379±125 4.55±0.20 0.00±0.10 0.87±0.05 0.84±0.06 203826436 5379±125 4.55±0.20 0.00±0.10 0.87±0.05 0.84±0.04 203929178 6820±64 4.34±0.12 -0.62±0.05 1.03±0.02 1.18±0.14 204221263 5643±40 4.30±0.11 +0.34±0.05 1.03±0.02 1.18±0.14 205050711 7072±113 3.92±0.17 -0.05±0.09 1.62±0.17 2.25±0.56 205050714 5351±125 4.50±0.20 +0.01±0.10 0.88±0.05 0.86±0.07 205570849 5950±125 4.27±0.20 -0.1±0.10 0.91±0.08 1.38±0.47 205597328 5295±76 4.74±0.20 +0.05±0.10 0.86±0.04 0.83±0.05 206026136 454±200	203070421	$6157{\pm}125$	$2.79{\pm}0.20$	$-0.18 {\pm} 0.10$	$2.82{\pm}0.54$	$11.16 {\pm} 3.94$
203753577 ^a 6171 \pm 474.01 \pm 0.11+0.05 \pm 0.051.29 \pm 0.111.84 \pm 0.282037710985644 \pm 404.35 \pm 0.11+0.50 \pm 0.051.03 \pm 0.021.12 \pm 0.122038264365379 \pm 1254.55 \pm 0.200.00 \pm 0.100.87 \pm 0.050.84 \pm 0.062038675126367 \pm 473.86 \pm 0.12-0.15 \pm 0.051.09 \pm 0.031.20 \pm 0.14203291786820 \pm 644.34 \pm 0.12-0.62 \pm 0.051.09 \pm 0.031.20 \pm 0.142042212635643 \pm 404.30 \pm 0.11+0.34 \pm 0.051.03 \pm 0.021.18 \pm 0.142050507117072 \pm 1133.92 \pm 0.17-0.05 \pm 0.091.62 \pm 0.172.25 \pm 0.562050719845351 \pm 1254.50 \pm 0.20+0.01 \pm 0.100.88 \pm 0.050.86 \pm 0.072051116645577 \pm 1254.14 \pm 0.20-0.19 \pm 0.100.91 \pm 0.081.38 \pm 0.472059246144310 \pm 2004.61 \pm 0.20-0.11 \pm 0.260.65 \pm 0.060.63 \pm 0.05205973285295 \pm 764.74 \pm 015+0.13 \pm 0.070.88 \pm 0.030.84 \pm 0.042060243425801 \pm 1254.20 \pm 02-0.14 \pm 0.100.90 \pm 0.061.14 \pm 0.282060261364548 \pm 2004.58 \pm 0.20-0.16 \pm 0.081.02 \pm 0.061.63 \pm 0.072060494524447 \pm 2004.58 \pm 0.20-0.27 \pm 0.260.65 \pm 0.060.63 \pm 0.052060559814544 \pm 2004.58 \pm 0.20-0.36 \pm 0.260.69 \pm 0.050.63 \pm 0.0520604244557 \pm 1254.79 \pm 0.20-0.18 \pm 0.260.69 \pm 0.050.63 \pm 0.0520605598	203518244	$6205{\pm}125$	$3.80{\pm}0.20$	-0.09 ± 0.10	$1.37{\pm}0.21$	$2.21{\pm}0.58$
203771098 5644 ± 40 4.35 ± 0.11 $+0.50\pm0.05$ 1.03 ± 0.02 1.12 ± 0.12 203826436 5379 ± 125 4.55 ± 0.20 0.00 ± 0.10 0.87 ± 0.05 0.84 ± 0.06 203867512 6367 ± 47 3.86 ± 0.12 -0.15 ± 0.05 1.39 ± 0.14 2.23 ± 0.43 203929178 6820 ± 64 4.34 ± 0.12 -0.62 ± 0.05 1.09 ± 0.03 1.20 ± 0.14 204221263 5643 ± 40 4.30 ± 0.11 $+0.34\pm0.05$ 1.03 ± 0.02 1.18 ± 0.14 205050711 7072 ± 113 3.92 ± 0.17 -0.05 ± 0.09 1.62 ± 0.17 2.25 ± 0.56 205071984 5351 ± 125 4.50 ± 0.20 $+0.01\pm0.10$ 0.88 ± 0.05 0.86 ± 0.07 205111664 5577 ± 125 4.14 ± 0.20 -0.19 ± 0.10 0.91 ± 0.08 1.38 ± 0.47 205570849 5950 ± 125 4.27 ± 0.20 -0.14 ± 0.10 0.98 ± 0.07 1.18 ± 0.24 205924614 4310 ± 200 4.61 ± 0.20 -0.17 ± 0.10 0.86 ± 0.04 0.83 ± 0.05 20597328 5295 ± 76 4.74 ± 0.15 $+0.13\pm0.07$ 0.88 ± 0.33 0.84 ± 0.04 206026136 4548 ± 200 4.58 ± 0.20 -0.10 ± 0.26 0.69 ± 0.05 0.66 ± 0.04 206038483 5597 ± 77 4.12 ± 0.16 $+0.26\pm0.08$ 1.02 ± 0.66 1.3 ± 0.27 206049452 4447 ± 200 4.58 ± 0.20 -0.30 ± 0.26 0.65 ± 0.06 0.63 ± 0.05 206055981 454 ± 200 4.58 ± 0.20 -0.30 ± 0.26 0.69 ± 0.05 0.63 ± 0.07 206049452 4561 ± 20 4.58 ± 0.20 -0.18 ± 0.26 0.69 ± 0.06 0.66 ± 0.05 20605598	203533312	$6400{\pm}45$	$4.01{\pm}0.12$	-0.15 ± 0.05	$1.27{\pm}0.11$	$1.83 {\pm} 0.29$
2038264365379±1254.55±0.200.00±0.100.87±0.050.84±0.062038675126367±473.86±0.12-0.15±0.051.39±0.142.23±0.432039291786820±644.34±0.12-0.62±0.051.09±0.031.20±0.142042212635643±404.30±0.11+0.34±0.051.03±0.021.18±0.142050507117072±1133.92±0.17-0.05±0.091.62±0.172.25±0.562050719845351±1254.50±0.20+0.01±0.100.88±0.050.86±0.072051116645577±1254.14±0.20-0.19±0.100.91±0.081.38±0.472055708495950±1254.27±0.20-0.14±0.100.98±0.071.18±0.242059246144310±2004.61±0.20-0.11±0.260.65±0.060.63±0.052059508545422±1254.36±0.20+0.05±0.100.86±0.040.83±0.082059573285295±764.74±0.15+0.13±0.070.88±0.030.84±0.042060243425801±1254.20±0.20-0.24±0.100.90±0.061.14±0.28206026136454±2004.58±0.20-0.10±0.260.65±0.050.63±0.052060494524447±2004.59±0.20-0.27±0.260.65±0.050.63±0.052060559814561±204.58±0.20-0.18±0.260.69±0.060.66±0.052061031505392±1254.08±0.20+0.34±0.101.00±0.081.39±0.372061146305097±444.53±0.11+0.06±0.050.82±0.020.78±0.022061256185351±1254.37±0.20	$203753577^{\rm a}$	$6171{\pm}47$	$4.01{\pm}0.11$	$+0.05 {\pm} 0.05$	$1.29{\pm}0.11$	$1.84{\pm}0.28$
203867512 6367 ± 47 3.86 ± 0.12 -0.15 ± 0.05 1.39 ± 0.14 2.23 ± 0.43 203929178 6820 ± 64 4.34 ± 0.12 -0.62 ± 0.05 1.09 ± 0.03 1.20 ± 0.14 204221263 5643 ± 40 4.30 ± 0.11 $+0.34\pm0.05$ 1.03 ± 0.02 1.18 ± 0.14 205050711 707 ± 113 3.92 ± 0.17 -0.05 ± 0.09 1.62 ± 0.17 2.25 ± 0.56 205071984 5351 ± 125 4.50 ± 0.20 $+0.01\pm0.10$ 0.88 ± 0.05 0.86 ± 0.07 205111664 5577 ± 125 4.14 ± 0.20 -0.19 ± 0.10 0.91 ± 0.08 1.38 ± 0.47 205570849 5950 ± 125 4.27 ± 0.20 -0.14 ± 0.10 0.98 ± 0.07 1.18 ± 0.24 205924614 4310 ± 200 4.61 ± 0.20 -0.11 ± 0.26 0.65 ± 0.06 0.63 ± 0.05 205954181 5250 ± 125 4.48 ± 0.20 $+0.05\pm0.10$ 0.86 ± 0.04 0.83 ± 0.05 205957328 5295 ± 76 4.74 ± 0.15 $+0.13\pm0.07$ 0.88 ± 0.03 0.84 ± 0.04 206026136 454 ± 200 4.58 ± 0.20 -0.10 ± 0.26 0.69 ± 0.05 0.66 ± 0.04 206026136 454 ± 200 4.58 ± 0.20 -0.27 ± 0.26 0.65 ± 0.05 0.63 ± 0.05 206038483 5597 ± 77 4.12 ± 0.16 $+0.26\pm0.08$ 1.02 ± 0.06 1.35 ± 0.27 206049452 4447 ± 200 4.58 ± 0.20 -0.3 ± 0.26 0.65 ± 0.05 0.63 ± 0.05 206055981 454 ± 200 4.58 ± 0.20 -0.3 ± 0.26 0.65 ± 0.06 0.63 ± 0.05 206103150 5392 ± 125 4.08 ± 0.20 -0.18 ± 0.26 0.69 ± 0.06 0.66 ± 0.05 20613150	203771098	$5644{\pm}40$	$4.35{\pm}0.11$	$+0.50 {\pm} 0.05$	$1.03{\pm}0.02$	$1.12{\pm}0.12$
203929178 6820 ± 64 4.34 ± 0.12 -0.62 ± 0.05 1.09 ± 0.03 1.20 ± 0.14 204221263 5643 ± 40 4.30 ± 0.11 $+0.34\pm 0.05$ 1.03 ± 0.02 1.18 ± 0.14 205050711 7072 ± 113 3.92 ± 0.17 -0.05 ± 0.09 1.62 ± 0.17 2.25 ± 0.56 205071984 5351 ± 125 4.50 ± 0.20 $+0.01\pm 0.10$ 0.88 ± 0.05 0.86 ± 0.07 205111664 5577 ± 125 4.14 ± 0.20 -0.19 ± 0.10 0.91 ± 0.08 1.38 ± 0.47 205570849 5950 ± 125 4.27 ± 0.20 -0.14 ± 0.10 0.98 ± 0.07 1.18 ± 0.24 205924614 4310 ± 200 4.61 ± 0.20 -0.11 ± 0.26 0.65 ± 0.06 0.63 ± 0.05 205950854 5422 ± 125 4.36 ± 0.20 -0.17 ± 0.10 0.88 ± 0.03 0.84 ± 0.04 206024342 5801 ± 125 4.20 ± 0.20 -0.24 ± 0.10 0.90 ± 0.06 1.14 ± 0.28 206026136 4548 ± 200 4.58 ± 0.20 -0.10 ± 0.26 0.69 ± 0.05 0.66 ± 0.04 206028483 5597 ± 77 4.12 ± 0.16 $+0.26\pm 0.08$ 1.02 ± 0.06 1.35 ± 0.27 206049452 4447 ± 200 4.58 ± 0.20 -0.30 ± 0.26 0.65 ± 0.05 0.63 ± 0.05 206055981 454 ± 200 4.58 ± 0.20 -0.30 ± 0.26 0.65 ± 0.06 0.63 ± 0.05 206052613 5573 ± 125 4.79 ± 0.20 -0.18 ± 0.26 0.69 ± 0.06 0.66 ± 0.05 206055981 454 ± 200 4.58 ± 0.20 -0.30 ± 0.26 0.69 ± 0.06 0.66 ± 0.05 20613150 5392 ± 125 4.08 ± 0.20	203826436	$5379{\pm}125$	$4.55{\pm}0.20$	$0.00{\pm}0.10$	$0.87{\pm}0.05$	$0.84{\pm}0.06$
2042212635643±404.30±0.11+0.34±0.051.03±0.021.18±0.142050507117072±1133.92±0.17-0.05±0.091.62±0.172.25±0.562050719845351±1254.50±0.20+0.01±0.100.88±0.050.86±0.072051116645577±1254.14±0.20-0.19±0.100.91±0.081.38±0.472055708495950±1254.27±0.20-0.14±0.100.98±0.071.18±0.242059246144310±2004.61±0.20-0.11±0.260.65±0.060.63±0.052059508545422±1254.36±0.20-0.17±0.100.84±0.050.83±0.082059573285295±764.74±0.15+0.13±0.070.88±0.030.84±0.042060243425801±1254.20±0.20-0.24±0.100.90±0.061.14±0.282060261364548±2004.58±0.20-0.10±0.260.65±0.050.66±0.042060384835597±774.12±0.16+0.26±0.081.02±0.061.35±0.272060494524447±2004.58±0.20-0.30±0.260.65±0.050.63±0.05206055981454±2004.58±0.20-0.30±0.260.65±0.060.63±0.052060824545573±1254.79±0.20+0.11±0.100.95±0.050.93±0.072060966024561±2004.58±0.20-0.18±0.260.69±0.060.66±0.05206131505392±1254.08±0.20+0.04±0.100.88±0.050.87±0.08206135624838±424.74±0.20-0.12±0.100.73±0.030.70±0.03206245535819±424.35±0.11<	203867512	$6367{\pm}47$	$3.86{\pm}0.12$	$-0.15 {\pm} 0.05$	$1.39{\pm}0.14$	$2.23{\pm}0.43$
205050711 7072 ± 113 3.92 ± 0.17 -0.05 ± 0.09 1.62 ± 0.17 2.25 ± 0.56 205071984 5351 ± 125 4.50 ± 0.20 $+0.01\pm0.10$ 0.88 ± 0.05 0.86 ± 0.07 205111664 5577 ± 125 4.14 ± 0.20 -0.19 ± 0.10 0.91 ± 0.08 1.38 ± 0.47 205570849 5950 ± 125 4.27 ± 0.20 -0.14 ± 0.10 0.98 ± 0.07 1.18 ± 0.24 205924614 4310 ± 200 4.61 ± 0.20 -0.11 ± 0.26 0.65 ± 0.06 0.63 ± 0.05 20594181 5250 ± 125 4.48 ± 0.20 $+0.05\pm0.10$ 0.86 ± 0.04 0.83 ± 0.05 205950854 5422 ± 125 4.36 ± 0.20 -0.17 ± 0.10 0.84 ± 0.05 0.83 ± 0.08 205957328 5295 ± 76 4.74 ± 0.15 $+0.13\pm0.07$ 0.88 ± 0.03 0.84 ± 0.04 206026136 4548 ± 200 4.58 ± 0.20 -0.10 ± 0.26 0.69 ± 0.05 0.66 ± 0.04 206038483 5597 ± 77 4.12 ± 0.16 $+0.26\pm0.08$ 1.02 ± 0.06 1.35 ± 0.27 206049452 4447 ± 200 4.59 ± 0.20 -0.27 ± 0.26 0.65 ± 0.05 0.63 ± 0.05 206082454 5573 ± 125 4.79 ± 0.20 -0.18 ± 0.26 0.69 ± 0.05 0.66 ± 0.05 206096602 4561 ± 200 4.58 ± 0.20 -0.18 ± 0.26 0.69 ± 0.05 0.66 ± 0.05 20613150 5392 ± 125 4.08 ± 0.20 $+0.34\pm0.10$ 1.00 ± 0.88 1.39 ± 0.37 206114630 5097 ± 44 4.53 ± 0.11 $+0.06\pm0.55$ 0.82 ± 0.20 0.78 ± 0.02 206125618 5351 ± 125 4.37 ± 0.20 $+0.04\pm0.10$ 0.88 ± 0.05 <td< td=""><td>203929178</td><td>$6820{\pm}64$</td><td>$4.34{\pm}0.12$</td><td>$-0.62 {\pm} 0.05$</td><td>$1.09{\pm}0.03$</td><td>$1.20 {\pm} 0.14$</td></td<>	203929178	$6820{\pm}64$	$4.34{\pm}0.12$	$-0.62 {\pm} 0.05$	$1.09{\pm}0.03$	$1.20 {\pm} 0.14$
2050719845351±1254.50±0.20+0.01±0.100.88±0.050.86±0.072051116645577±1254.14±0.20-0.19±0.100.91±0.081.38±0.472055708495950±1254.27±0.20-0.14±0.100.98±0.071.18±0.242059246144310±2004.61±0.20-0.11±0.260.65±0.060.63±0.052059541815250±1254.48±0.20+0.05±0.100.86±0.040.83±0.052059508545422±1254.36±0.20-0.17±0.100.84±0.050.83±0.082059573285295±764.74±0.15+0.13±0.070.88±0.030.84±0.042060261364548±2004.58±0.20-0.10±0.260.69±0.050.66±0.042060261364548±2004.58±0.20-0.10±0.260.65±0.050.63±0.052060494524447±2004.59±0.20-0.27±0.260.65±0.050.63±0.052060824545573±1254.79±0.20+0.11±0.100.95±0.050.93±0.072060966024561±2004.58±0.20+0.34±0.101.00±0.081.39±0.372061146305097±444.53±0.11+0.06±0.050.82±0.020.78±0.022061256185351±1254.37±0.20+0.4±0.100.88±0.050.87±0.082061356824838±424.74±0.20-0.12±0.100.73±0.030.70±0.032062455535819±424.35±0.11+0.08±0.051.02±0.031.12±0.132063117435146±1254.04±0.20-0.42±0.100.93±0.092.38±0.42	204221263	$5643{\pm}40$	$4.30{\pm}0.11$	$+0.34{\pm}0.05$	$1.03{\pm}0.02$	$1.18{\pm}0.14$
2051116645577±1254.14±0.20-0.19±0.100.91±0.081.38±0.472055708495950±1254.27±0.20-0.14±0.100.98±0.071.18±0.242059246144310±2004.61±0.20-0.11±0.260.65±0.060.63±0.052059441815250±1254.48±0.20+0.05±0.100.86±0.040.83±0.052059508545422±1254.36±0.20-0.17±0.100.84±0.050.83±0.082059573285295±764.74±0.15+0.13±0.070.88±0.030.84±0.042060243425801±1254.20±0.20-0.24±0.100.90±0.061.14±0.282060261364548±2004.58±0.20-0.10±0.260.69±0.050.66±0.042060384835597±774.12±0.16+0.26±0.081.02±0.061.35±0.272060494524447±2004.59±0.20-0.27±0.260.65±0.050.63±0.052060824545573±1254.79±0.20+0.11±0.100.95±0.050.93±0.072060966024561±2004.58±0.20-0.18±0.260.69±0.060.66±0.05206131505392±1254.08±0.20+0.34±0.101.00±0.081.39±0.372061146305097±444.53±0.11+0.06±0.050.82±0.020.78±0.022061256185351±1254.37±0.20+0.12±0.100.73±0.030.70±0.032061356824838±424.74±0.20-0.12±0.100.73±0.031.12±0.132062455535819±424.35±0.11+0.08±0.051.02±0.031.12±0.132063117435146±1254.04±0.20 <td>205050711</td> <td>$7072{\pm}113$</td> <td>$3.92{\pm}0.17$</td> <td>-0.05 ± 0.09</td> <td>$1.62{\pm}0.17$</td> <td>$2.25{\pm}0.56$</td>	205050711	$7072{\pm}113$	$3.92{\pm}0.17$	-0.05 ± 0.09	$1.62{\pm}0.17$	$2.25{\pm}0.56$
205570849 5950±125 4.27±0.20 -0.14±0.10 0.98±0.07 1.18±0.24 205924614 4310±200 4.61±0.20 -0.11±0.26 0.65±0.06 0.63±0.05 205944181 5250±125 4.48±0.20 +0.05±0.10 0.86±0.04 0.83±0.05 205950854 5422±125 4.36±0.20 -0.17±0.10 0.84±0.05 0.83±0.08 205957328 5295±76 4.74±0.15 +0.13±0.07 0.88±0.03 0.84±0.04 206026136 4548±200 4.58±0.20 -0.10±0.26 0.69±0.05 0.66±0.04 206038483 5597±77 4.12±0.16 +0.26±0.08 1.02±0.06 1.35±0.27 206049452 4447±200 4.59±0.20 -0.27±0.26 0.65±0.05 0.63±0.05 206082454 5573±125 4.79±0.20 +0.11±0.10 0.95±0.05 0.93±0.07 206096602 4561±200 4.58±0.20 -0.18±0.26 0.69±0.06 0.66±0.05 206113150 5392±125 4.08±0.20 +0.34±0.10 1.00±0.08 1.39±0.37 2061125618 5351±1	205071984	$5351 {\pm} 125$	$4.50{\pm}0.20$	$+0.01{\pm}0.10$	$0.88{\pm}0.05$	$0.86{\pm}0.07$
205924614 4310±200 4.61±0.20 -0.11±0.26 0.65±0.06 0.63±0.05 205944181 5250±125 4.48±0.20 +0.05±0.10 0.86±0.04 0.83±0.05 205950854 5422±125 4.36±0.20 -0.17±0.10 0.84±0.05 0.83±0.08 205957328 5295±76 4.74±0.15 +0.13±0.07 0.88±0.03 0.84±0.04 206024342 5801±125 4.20±0.20 -0.24±0.10 0.90±0.06 1.14±0.28 206026136 4548±200 4.58±0.20 -0.10±0.26 0.69±0.05 0.66±0.04 206038483 5597±77 4.12±0.16 +0.26±0.08 1.02±0.06 1.35±0.27 206049452 4447±200 4.59±0.20 -0.27±0.26 0.65±0.05 0.63±0.05 206055981 454±200 4.58±0.20 -0.30±0.26 0.65±0.06 0.63±0.05 206096602 4561±200 4.58±0.20 +0.11±0.10 0.95±0.05 0.93±0.07 206103150 5392±125 4.08±0.20 +0.34±0.10 1.00±0.08 1.39±0.37 2061125618 5351±12	205111664	5577 ± 125	$4.14{\pm}0.20$	$-0.19 {\pm} 0.10$	$0.91{\pm}0.08$	$1.38{\pm}0.47$
205944181 5250±125 4.48±0.20 +0.05±0.10 0.86±0.04 0.83±0.05 205950854 5422±125 4.36±0.20 -0.17±0.10 0.84±0.05 0.83±0.08 205957328 5295±76 4.74±0.15 +0.13±0.07 0.88±0.03 0.84±0.04 206024342 5801±125 4.20±0.20 -0.24±0.10 0.90±0.06 1.14±0.28 206026136 4548±200 4.58±0.20 -0.10±0.26 0.69±0.05 0.66±0.04 206038483 5597±77 4.12±0.16 +0.26±0.08 1.02±0.06 1.35±0.27 206049452 4447±200 4.59±0.20 -0.27±0.26 0.65±0.05 0.63±0.05 206082454 5573±125 4.79±0.20 +0.11±0.10 0.95±0.05 0.93±0.07 206096602 4561±200 4.58±0.20 -0.18±0.26 0.69±0.06 0.66±0.05 206103150 5392±125 4.08±0.20 +0.34±0.10 1.00±0.08 1.39±0.37 206114630 5097±44 4.53±0.11 +0.06±0.05 0.82±0.02 0.78±0.02 2061125618 5351±12	205570849	$5950{\pm}125$	$4.27{\pm}0.20$	-0.14 ± 0.10	$0.98{\pm}0.07$	$1.18 {\pm} 0.24$
205950854 5422±125 4.36±0.20 -0.17±0.10 0.84±0.05 0.83±0.08 205957328 5295±76 4.74±0.15 +0.13±0.07 0.88±0.03 0.84±0.04 206024342 5801±125 4.20±0.20 -0.24±0.10 0.90±0.06 1.14±0.28 206026136 4548±200 4.58±0.20 -0.10±0.26 0.69±0.05 0.66±0.04 206038483 5597±77 4.12±0.16 +0.26±0.08 1.02±0.06 1.35±0.27 206049452 4447±200 4.59±0.20 -0.27±0.26 0.65±0.05 0.63±0.05 206082454 5573±125 4.79±0.20 +0.11±0.10 0.95±0.05 0.93±0.07 206096602 4561±200 4.58±0.20 +0.18±0.26 0.69±0.06 0.66±0.05 206103150 5392±125 4.08±0.20 +0.34±0.10 1.00±0.08 1.39±0.37 206114630 5097±44 4.53±0.11 +0.06±0.05 0.82±0.02 0.78±0.02 206125618 5351±125 4.37±0.20 +0.14±0.10 0.88±0.05 0.87±0.03 206135682 4838±42<	205924614	$4310{\pm}200$	$4.61{\pm}0.20$	-0.11 ± 0.26	$0.65{\pm}0.06$	$0.63{\pm}0.05$
205957328 5295 ± 76 4.74 ± 0.15 $+0.13\pm0.07$ 0.88 ± 0.03 0.84 ± 0.04 206024342 5801 ± 125 4.20 ± 0.20 -0.24 ± 0.10 0.90 ± 0.06 1.14 ± 0.28 206026136 4548 ± 200 4.58 ± 0.20 -0.10 ± 0.26 0.69 ± 0.05 0.66 ± 0.04 206038483 5597 ± 77 4.12 ± 0.16 $+0.26\pm0.08$ 1.02 ± 0.06 1.35 ± 0.27 206049452 4447 ± 200 4.59 ± 0.20 -0.27 ± 0.26 0.65 ± 0.05 0.63 ± 0.05 206055981 4544 ± 200 4.58 ± 0.20 -0.30 ± 0.26 0.65 ± 0.06 0.63 ± 0.05 206082454 5573 ± 125 4.79 ± 0.20 $+0.11\pm0.10$ 0.95 ± 0.05 0.93 ± 0.07 206096602 4561 ± 200 4.58 ± 0.20 -0.18 ± 0.26 0.69 ± 0.06 0.66 ± 0.05 20613150 5392 ± 125 4.08 ± 0.20 $+0.34\pm0.10$ 1.00 ± 0.08 1.39 ± 0.37 206114630 5097 ± 44 4.53 ± 0.11 $+0.06\pm0.05$ 0.82 ± 0.02 0.78 ± 0.02 206125618 5351 ± 125 4.37 ± 0.20 $+0.04\pm0.10$ 0.88 ± 0.05 0.87 ± 0.08 206135682 4838 ± 42 4.74 ± 0.20 -0.12 ± 0.10 0.73 ± 0.03 0.70 ± 0.03 206245553 5819 ± 42 4.35 ± 0.11 $+0.08\pm0.05$ 1.02 ± 0.03 1.12 ± 0.13 206311743 5146 ± 125 4.04 ± 0.20 -0.42 ± 0.10 0.93 ± 0.09 2.38 ± 0.42	205944181	$5250{\pm}125$	$4.48{\pm}0.20$	$+0.05 {\pm} 0.10$	$0.86{\pm}0.04$	$0.83{\pm}0.05$
206024342 5801 ± 125 4.20 ± 0.20 -0.24 ± 0.10 0.90 ± 0.06 1.14 ± 0.28 206026136 4548 ± 200 4.58 ± 0.20 -0.10 ± 0.26 0.69 ± 0.05 0.66 ± 0.04 206038483 5597 ± 77 4.12 ± 0.16 $+0.26\pm0.08$ 1.02 ± 0.06 1.35 ± 0.27 206049452 4447 ± 200 4.59 ± 0.20 -0.27 ± 0.26 0.65 ± 0.05 0.63 ± 0.05 206055981 4544 ± 200 4.58 ± 0.20 -0.30 ± 0.26 0.65 ± 0.06 0.63 ± 0.05 206082454 5573 ± 125 4.79 ± 0.20 $+0.11\pm0.10$ 0.95 ± 0.05 0.93 ± 0.07 206096602 4561 ± 200 4.58 ± 0.20 -0.18 ± 0.26 0.69 ± 0.06 0.66 ± 0.05 20613150 5392 ± 125 4.08 ± 0.20 $+0.34\pm0.10$ 1.00 ± 0.08 1.39 ± 0.37 206114630 5097 ± 44 4.53 ± 0.11 $+0.06\pm0.05$ 0.82 ± 0.02 0.78 ± 0.02 206125618 5351 ± 125 4.37 ± 0.20 $+0.04\pm0.10$ 0.88 ± 0.05 0.87 ± 0.08 206135682 4838 ± 42 4.74 ± 0.20 -0.12 ± 0.10 0.73 ± 0.03 1.70 ± 0.03 206245553 5819 ± 42 4.35 ± 0.11 $+0.08\pm0.05$ 1.02 ± 0.03 1.12 ± 0.13 206311743 5146 ± 125 4.04 ± 0.20 -0.42 ± 0.10 0.93 ± 0.09 2.38 ± 0.42	205950854	5422 ± 125	$4.36{\pm}0.20$	-0.17 ± 0.10	$0.84{\pm}0.05$	$0.83{\pm}0.08$
206026136 454 ± 200 4.58 ± 0.20 -0.10 ± 0.26 0.69 ± 0.05 0.66 ± 0.04 206038483 5597 ± 77 4.12 ± 0.16 $+0.26\pm0.08$ 1.02 ± 0.06 1.35 ± 0.27 206049452 4447 ± 200 4.59 ± 0.20 -0.27 ± 0.26 0.65 ± 0.05 0.63 ± 0.05 206055981 4544 ± 200 4.58 ± 0.20 -0.30 ± 0.26 0.65 ± 0.06 0.63 ± 0.05 206082454 5573 ± 125 4.79 ± 0.20 $+0.11\pm0.10$ 0.95 ± 0.05 0.93 ± 0.07 206096602 4561 ± 200 4.58 ± 0.20 -0.18 ± 0.26 0.69 ± 0.06 0.66 ± 0.05 206103150 5392 ± 125 4.08 ± 0.20 $+0.34\pm0.10$ 1.00 ± 0.08 1.39 ± 0.37 206125618 5351 ± 125 4.37 ± 0.20 $+0.04\pm0.10$ 0.88 ± 0.05 0.87 ± 0.02 206125618 5351 ± 125 4.37 ± 0.20 $+0.04\pm0.10$ 0.73 ± 0.03 0.70 ± 0.03 206135682 4838 ± 42 4.74 ± 0.20 -0.12 ± 0.10 0.73 ± 0.03 1.12 ± 0.13 206245553 5819 ± 42 4.35 ± 0.11 $+0.08\pm0.05$ 1.02 ± 0.03 1.12 ± 0.13 206311743 5146 ± 125 4.04 ± 0.20 -0.42 ± 0.10 0.93 ± 0.09 2.38 ± 0.42	205957328	5295 ± 76	$4.74{\pm}0.15$	$+0.13 {\pm} 0.07$	$0.88{\pm}0.03$	$0.84{\pm}0.04$
206038483 5597±77 4.12±0.16 +0.26±0.08 1.02±0.06 1.35±0.27 206049452 4447±200 4.59±0.20 -0.27±0.26 0.65±0.05 0.63±0.05 206055981 4544±200 4.58±0.20 -0.30±0.26 0.65±0.06 0.63±0.05 206082454 5573±125 4.79±0.20 +0.11±0.10 0.95±0.05 0.93±0.07 206096602 4561±200 4.58±0.20 -0.18±0.26 0.69±0.06 0.66±0.05 206103150 5392±125 4.08±0.20 +0.34±0.10 1.00±0.08 1.39±0.37 206114630 5097±44 4.53±0.11 +0.06±0.05 0.82±0.02 0.78±0.02 206125618 5351±125 4.37±0.20 +0.04±0.10 0.88±0.05 0.87±0.08 206135682 4838±42 4.74±0.20 -0.12±0.10 0.73±0.03 0.70±0.03 206245553 5819±42 4.35±0.11 +0.08±0.05 1.02±0.03 1.12±0.13 206311743 5146±125 4.04±0.20 -0.42±0.10 0.93±0.09 2.38±0.42	206024342	$5801{\pm}125$	$4.20{\pm}0.20$	-0.24 ± 0.10	$0.90{\pm}0.06$	$1.14{\pm}0.28$
206049452 4447±200 4.59±0.20 -0.27±0.26 0.65±0.05 0.63±0.05 206055981 4544±200 4.58±0.20 -0.30±0.26 0.65±0.06 0.63±0.05 206082454 5573±125 4.79±0.20 +0.11±0.10 0.95±0.05 0.93±0.07 206096602 4561±200 4.58±0.20 -0.18±0.26 0.69±0.06 0.66±0.05 206103150 5392±125 4.08±0.20 +0.34±0.10 1.00±0.08 1.39±0.37 206114630 5097±44 4.53±0.11 +0.06±0.05 0.82±0.02 0.78±0.02 206125618 5351±125 4.37±0.20 +0.04±0.10 0.88±0.05 0.87±0.08 206135682 4838±42 4.74±0.20 -0.12±0.10 0.73±0.03 0.70±0.03 206245553 5819±42 4.35±0.11 +0.08±0.05 1.02±0.03 1.12±0.13 206311743 5146±125 4.04±0.20 -0.42±0.10 0.93±0.09 2.38±0.42	206026136	$4548{\pm}200$	$4.58{\pm}0.20$	$-0.10 {\pm} 0.26$	$0.69{\pm}0.05$	$0.66{\pm}0.04$
206055981 4544±200 4.58±0.20 -0.30±0.26 0.65±0.06 0.63±0.05 206082454 5573±125 4.79±0.20 +0.11±0.10 0.95±0.05 0.93±0.07 206096602 4561±200 4.58±0.20 -0.18±0.26 0.69±0.06 0.66±0.05 206103150 5392±125 4.08±0.20 +0.34±0.10 1.00±0.08 1.39±0.37 206114630 5097±44 4.53±0.11 +0.06±0.05 0.82±0.02 0.78±0.02 206125618 5351±125 4.37±0.20 +0.04±0.10 0.88±0.05 0.87±0.08 206135682 4838±42 4.74±0.20 -0.12±0.10 0.73±0.03 0.70±0.03 206245553 5819±42 4.35±0.11 +0.08±0.05 1.02±0.03 1.12±0.13 206311743 5146±125 4.04±0.20 -0.42±0.10 0.93±0.09 2.38±0.42	206038483	5597 ± 77	$4.12{\pm}0.16$	$+0.26 {\pm} 0.08$	$1.02{\pm}0.06$	$1.35 {\pm} 0.27$
206082454 5573±125 4.79±0.20 +0.11±0.10 0.95±0.05 0.93±0.07 206096602 4561±200 4.58±0.20 -0.18±0.26 0.69±0.06 0.66±0.05 206103150 5392±125 4.08±0.20 +0.34±0.10 1.00±0.08 1.39±0.37 206114630 5097±44 4.53±0.11 +0.06±0.05 0.82±0.02 0.78±0.02 206125618 5351±125 4.37±0.20 +0.04±0.10 0.88±0.05 0.87±0.08 206135682 4838±42 4.74±0.20 -0.12±0.10 0.73±0.03 0.70±0.03 206245553 5819±42 4.35±0.11 +0.08±0.05 1.02±0.03 1.12±0.13 206311743 5146±125 4.04±0.20 -0.42±0.10 0.93±0.09 2.38±0.42	206049452	$4447{\pm}200$	$4.59{\pm}0.20$	-0.27 ± 0.26	$0.65{\pm}0.05$	$0.63{\pm}0.05$
206096602 4561±200 4.58±0.20 -0.18±0.26 0.69±0.06 0.66±0.05 206103150 5392±125 4.08±0.20 +0.34±0.10 1.00±0.08 1.39±0.37 206114630 5097±44 4.53±0.11 +0.06±0.05 0.82±0.02 0.78±0.02 206125618 5351±125 4.37±0.20 +0.04±0.10 0.88±0.05 0.87±0.08 206135682 4838±42 4.74±0.20 -0.12±0.10 0.73±0.03 0.70±0.03 206245553 5819±42 4.35±0.11 +0.08±0.05 1.02±0.03 1.12±0.13 206311743 5146±125 4.04±0.20 -0.42±0.10 0.93±0.09 2.38±0.42	206055981	$4544{\pm}200$	$4.58{\pm}0.20$	-0.30 ± 0.26	$0.65{\pm}0.06$	$0.63 {\pm} 0.05$
206103150 5392±125 4.08±0.20 +0.34±0.10 1.00±0.08 1.39±0.37 206114630 5097±44 4.53±0.11 +0.06±0.05 0.82±0.02 0.78±0.02 206125618 5351±125 4.37±0.20 +0.04±0.10 0.88±0.05 0.87±0.08 206135682 4838±42 4.74±0.20 -0.12±0.10 0.73±0.03 0.70±0.03 206245553 5819±42 4.35±0.11 +0.08±0.05 1.02±0.03 1.12±0.13 206311743 5146±125 4.04±0.20 -0.42±0.10 0.93±0.09 2.38±0.42	206082454	$5573{\pm}125$	$4.79{\pm}0.20$	$+0.11 {\pm} 0.10$	$0.95{\pm}0.05$	$0.93{\pm}0.07$
206114630 5097±44 4.53±0.11 +0.06±0.05 0.82±0.02 0.78±0.02 206125618 5351±125 4.37±0.20 +0.04±0.10 0.88±0.05 0.87±0.08 206135682 4838±42 4.74±0.20 -0.12±0.10 0.73±0.03 0.70±0.03 206245553 5819±42 4.35±0.11 +0.08±0.05 1.02±0.03 1.12±0.13 206311743 5146±125 4.04±0.20 -0.42±0.10 0.93±0.09 2.38±0.42	206096602	$4561{\pm}200$	$4.58{\pm}0.20$	-0.18 ± 0.26	$0.69{\pm}0.06$	$0.66 {\pm} 0.05$
206125618 5351±125 4.37±0.20 +0.04±0.10 0.88±0.05 0.87±0.08 206135682 4838±42 4.74±0.20 -0.12±0.10 0.73±0.03 0.70±0.03 206245553 5819±42 4.35±0.11 +0.08±0.05 1.02±0.03 1.12±0.13 206311743 5146±125 4.04±0.20 -0.42±0.10 0.93±0.09 2.38±0.42	206103150	$5392{\pm}125$	$4.08{\pm}0.20$	$+0.34{\pm}0.10$	$1.00{\pm}0.08$	$1.39 {\pm} 0.37$
206135682 4838±42 4.74±0.20 -0.12±0.10 0.73±0.03 0.70±0.03 206245553 5819±42 4.35±0.11 +0.08±0.05 1.02±0.03 1.12±0.13 206311743 5146±125 4.04±0.20 -0.42±0.10 0.93±0.09 2.38±0.42	206114630	5097 ± 44	$4.53{\pm}0.11$	$+0.06 {\pm} 0.05$	$0.82{\pm}0.02$	$0.78{\pm}0.02$
206245553 5819±42 4.35±0.11 +0.08±0.05 1.02±0.03 1.12±0.13 206311743 5146±125 4.04±0.20 -0.42±0.10 0.93±0.09 2.38±0.42	206125618	$5351{\pm}125$	$4.37{\pm}0.20$	$+0.04 {\pm} 0.10$	$0.88{\pm}0.05$	$0.87 {\pm} 0.08$
$206311743 5146 \pm 125 4.04 \pm 0.20 -0.42 \pm 0.10 0.93 \pm 0.09 2.38 \pm 0.42$	206135682	$4838{\pm}42$	$4.74{\pm}0.20$	-0.12 ± 0.10	$0.73{\pm}0.03$	$0.70 {\pm} 0.03$
	206245553	$5819{\pm}42$	$4.35{\pm}0.11$	$+0.08 {\pm} 0.05$	$1.02{\pm}0.03$	$1.12 {\pm} 0.13$
$206417197 5111 \pm 125 4.61 \pm 0.20 0.00 \pm 0.10 0.81 \pm 0.04 0.77 \pm 0.04$	206311743	$5146{\pm}125$	$4.04 {\pm} 0.20$	-0.42 ± 0.10	$0.93{\pm}0.09$	$2.38 {\pm} 0.42$
	206417197	5111 ± 125	4.61 ± 0.20	0.00 ± 0.10	0.81 ± 0.04	0.77 ± 0.04

 $^a\,\mathrm{Double-lined}$ spectroscopic binary.

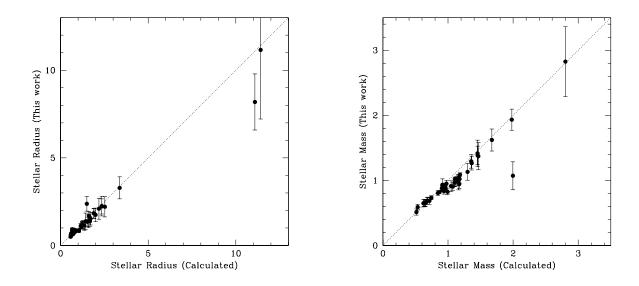


Figure 3. Comparison of our derived stellar radii (left) and masses (right) with those estimated from the empirical relations of Torres et al. (2010).

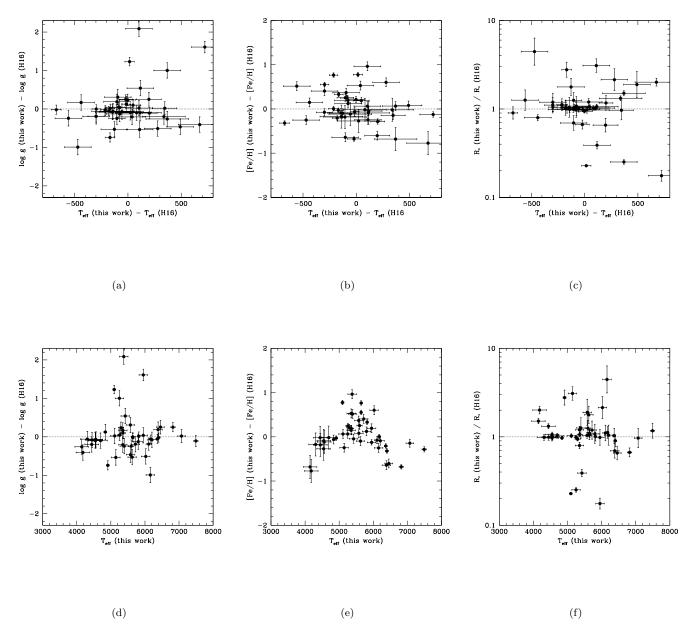


Figure 4. Comparison of our spectroscopic stellar parameters with those of Huber et al. (2016), as a function of the differences in T_{eff} (top row) and the T_{eff} derived herein (bottom row). Error bars shown are those from this work. Panels (a),(d): log g, panels (b),(e): [Fe/H], panels (c),(f): stellar radius.

 Table 2. Planet Candidate Properties

EPIC ID	K2 ID	P (d)	a (au)	R_p/R_*	$R_p \ (R_\oplus)$	S_{inc} F_{\oplus}	T_{eq} (K) hot dayside	T_{eq} (K) well-mixed
201155177	K2-42b	6.68796 ± 0.00093	0.061	$0.0304 \pm 0.0028^{\rm a}$	2.19 ± 0.25	47.229	868.5	730.
201100111	112-120	40.70206194	0.194	$0.00536 \pm 0.00028^{\text{b}}$	0.34 ± 0.03	2.556	418.9	352.
201291045 201393098	K2-7b	28.6777 ± 0.0086	0.182	0.00330 ± 0.00023 0.0177 ± 0.0018^{a}	3.38 ± 0.84	84.638	1004.8	845.
201393098 201403446	K2-46b	19.1541 ± 0.0041	0.182	0.0177 ± 0.0018 0.0145 ± 0.001^{a}	2.18 ± 0.47			931.
	K2-400		0.140 0.037	0.0145 ± 0.001 0.4560^{c}		125.074	1107.9	
201407812^{e} 201516974		2.8268121			84.68 ± 12.00 33.21 ± 6.84	2419.735	2323.5	1953.
	V9.975	36.762337	0.221	$0.03712^{\rm c}$ $0.0474\pm0.00093^{\rm a}$		719.553	1715.8	1442.
201546283	K2-27b	6.771315 ± 0.000079	0.068		4.53 ± 0.24	115.165	1085.3	912
201606542	K0 171	0.444372 ± 0.000042	0.011	0.0136 ± 0.002^{d}	1.33 ± 0.21	4796.510	2757.0	2318
201855371	K2-17b	17.9654 ± 0.0017	0.116	0.029 ± 0.0025^{a}	2.00 ± 0.22	9.692	584.5	491
201912552	K2-18b	32.9418 ± 0.0021	0.161	0.0517 ± 0.0021^{a}	2.82 ± 0.32	2.453	414.6	348
202634963 ^e		28.707623	0.181	0.2136 ^c	27.05 ± 5.14	61.455	927.6	780
202675839		15.4715 ± 0.0036	0.127	0.044 ± 0.075^{a}	7.35 ± 12.64	144.466	1148.5	965
202688980 ^e		1.45566370	0.025	$0.02958 \pm 0.00036^{\text{b}}$	3.82 ± 0.67	3438.517	2536.9	2133
202821899		4.4743465	0.060	0.03229 ^c	7.40 ± 2.18	1449.133	2044.0	1718
202843107		2.1989041	0.041	0.6032 ^c	216.57 ± 41.66	17909.266	3832.4	3222
203070421		1.7359447	0.040	0.02551°	31.08 ± 11.40	100522.547	5898.9	4960
203518244		0.84112570	0.019	0.01098 ^c	2.65 ± 0.92	17425.977	3806.3	3200
203533312		$0.17566 {\pm} 0.000183$	0.007	$0.0248 \pm 0.001^{\rm d}$	4.95 ± 0.82	113835.766	6085.2	5117
203753577 ^e		3.4007758	0.050	0.06863^{c}	13.78 ± 2.16	1886.993	2183.5	1836
203771098.1	K2-24c	$42.36301 {\pm} 0.00072$	0.241	$0.05913 \pm 0.00053^{\mathrm{a}}$	7.25 ± 0.75	19.848	699.3	588
203771098.2	K2-24b	$20.88526 {\pm} 0.00042$	0.150	$0.04264{\pm}0.00081^{\rm a}$	$5.23 {\pm} 0.55$	50.962	885.1	744
203826436.1	K2-37b	$4.44118 {\pm} 0.00074$	0.050	$0.0174{\pm}0.0015^{\rm a}$	$1.60 {\pm} 0.18$	210.138	1261.3	1060
203826436.2	K2-37c	$6.42973 {\pm} 0.00043$	0.065	$0.0276{\pm}0.0018^{\rm a}$	$2.54{\pm}0.25$	128.305	1115.0	937
203826436.3	K2-37d	$14.0919{\pm}0.0015$	0.109	$0.0271{\pm}0.0021^{\rm a}$	$2.50 {\pm} 0.27$	45.069	858.4	721
203867512		28.465633	0.203	0.1642^{c}	$39.98 {\pm} 7.70$	175.975	1206.6	1014
203929178		$1.153886 {\pm} 0.000028$	0.022	$0.53{\pm}0.23^{\rm a}$	69.23 ± 31.17	5693.021	2877.7	2419
204221263.1	K2-38b	$4.01628 {\pm} 0.00044$	0.050	$0.01329{\pm}0.00099^{\rm a}$	$1.72 {\pm} 0.24$	508.436	1573.1	1322
204221263.2	K2-38c	$10.56098 {\pm} 0.00081$	0.095	$0.0195{\pm}0.0014^{\rm a}$	$2.52 {\pm} 0.35$	140.087	1139.7	958
205050711		4.30221683	0.061	$0.02613 {\pm} 0.00074^{\rm b}$	6.41 ± 1.62	3029.473	2457.8	2066
205071984.1	K2-32b	$8.99213 {\pm} 0.00015$	0.081	$0.0556{\pm}0.0014^{\rm a}$	$5.24 {\pm} 0.43$	86.520	1010.4	849
205071984.2	K2-32c	20.6602 ± 0.0016	0.141	$0.0326 \pm 0.0021^{\rm a}$	$3.07 {\pm} 0.31$	28.538	765.7	643
205071984.3	K2-32d	31.7154 ± 0.0020	0.188	$0.0371 \pm 0.0031^{\rm a}$	$3.50 {\pm} 0.40$	16.115	663.8	558
205111664		15.937378	0.120	0.02135°	3.22 ± 1.16	125.627	1109.1	932
205570849		$16.8580 {\pm} 0.0011$	0.128	$0.047 \pm 0.057^{\rm a}$	$6.04{\pm}7.43$	96.813	1039.2	873
205924614	K2-55b	$2.849258 {\pm} 0.000033$	0.034	$0.0552 {\pm} 0.0013^{\mathrm{a}}$	$3.81 {\pm} 0.30$	107.097	1065.7	896
205944181		2.475527 ± 0.000083	0.034	0.38 ± 0.35^{a}	34.55 ± 31.89	412.831	1493.3	1255
205950854		15.854120	0.116	0.02208°	2.00 ± 0.29	41.132	839.0	705
205957328		14.353347	0.111	0.02383 ^c	2.19 ± 0.25	40.436	835.4	702
206024342.1		14.6370 ± 0.0021	0.113	0.0249 ± 0.0015^{a}	3.09 ± 0.79	107.512	1066.8	897
206024342.2		0.91165670	0.018	0.01593 ^c	1.98 ± 0.58	4354.620	2691.2	2263
206024342.2	K2-57b	9.0063 ± 0.0013	0.018	0.01000 ± 0.0028^{a}		4334.020 30.411	778.0	654
					2.23 ± 0.25			
206038483	K2-60b	3.002627 ± 0.000018	0.041	0.06191 ± 0.00035^{a}	9.12 ± 1.80	959.652 14.250	1843.9	1550
206049452		14.454495	0.101	0.02923°	2.01 ± 0.23	14.350	644.8	542
206055981		20.643928	0.128	0.03129 ^c	2.16 ± 0.24	9.585	582.9	490
206082454.1		14.317001	0.113	0.01714 ^c	1.73 ± 0.29	57.351	911.7	766
206082454.2		29.626402	0.184	0.03282 ^c	3.32 ± 0.36	21.749	715.4	601
206096602.1	K2-62b	6.67202 ± 0.00028	0.061	0.0271 ± 0.0017^{a}	1.95 ± 0.18	47.468	869.6	731
206096602.2	K2-62c	$16.1966 {\pm} 0.0012$	0.111	$0.0269 \pm 0.0019^{\mathrm{a}}$	$1.94{\pm}0.19$	14.549	647.0	544

 $Table \ 2 \ continued \ on \ next \ page$

Table 2 (continued)

EPIC ID	K2 ID	<i>P</i> (d)	a (au)	R_p/R_*	$R_p \; (R_\oplus)$	S_{inc} F $_{\oplus}$	T_{eq} (K) hot dayside	T_{eq} (K) well-mixed
206103150.1	WASP-47b	4.159221 ± 0.000015	0.051	$0.10214 \pm 0.0003^{\rm a}$	$15.54{\pm}4.08$	627.497	1658.1	1394.3
206103150.2	WASP-47d	$9.03164 {\pm} 0.00064$	0.085	$0.026{\pm}0.0015^{\rm a}$	$3.96{\pm}1.06$	223.155	1280.4	1076.7
206103150.3	WASP-47e	$0.789518 {\pm} 0.000060$	0.017	$0.01344{\pm}0.00088^{\rm a}$	$2.04{\pm}0.55$	5751.909	2885.1	2426.0
206114630		7.4448754	0.070	$2.65 \pm 0.23^{\circ}$	$2.65 {\pm} 0.23$	75.689	977.2	821.7
206125618	K2-64b	$6.53044 {\pm} 0.00067$	0.065	$0.0259{\pm}0.0017^{\rm a}$	$2.47 {\pm} 0.27$	132.337	1123.6	944.9
206135682		5.0258310	0.052	0.01961^{c}	$1.49 {\pm} 0.20$	91.188	1023.7	860.9
206245553	K2-73b	$7.49543 {\pm} 0.00059$	0.075	$0.021{\pm}0.0012^{\rm a}$	$2.56 {\pm} 0.33$	223.737	1281.3	1077.4
206311743		4.31444335	0.051	$0.03877 {\pm} 0.00040^{\rm b}$	$10.06 {\pm} 1.79$	1404.529	2028.1	1705.4
206417197		$0.442094 {\pm} 0.000086$	0.011	$0.0138 {\pm} 0.001^{\rm d}$	$1.15 {\pm} 0.10$	3122.265	2476.4	2082.4

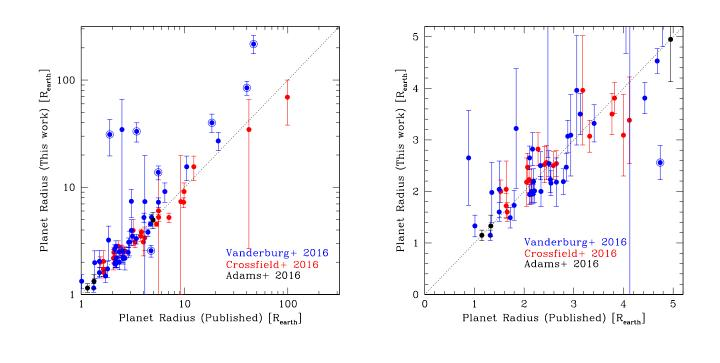
 $a_{\text{Crossfield et al. (2016)}}$

 $b_{\text{Barros et al. (2016)}}$

c Vanderburg et al. (2016a)

 $d_{\text{Adams et al. (2016)}}$

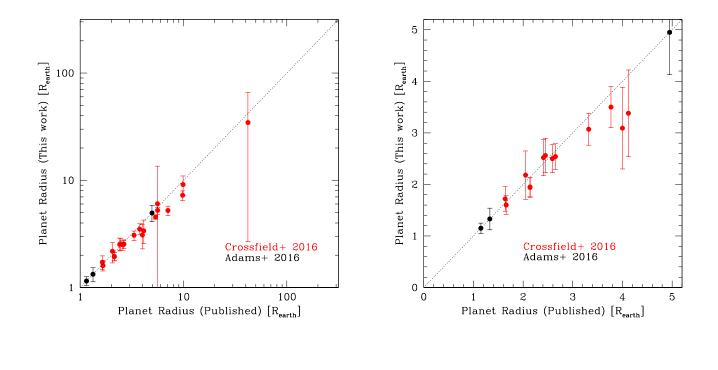
 e Double-lined spectroscopic binary star.



(a)

(b)

Figure 5. Left panel: Radii of K2 planet candidates from C1-C3, as derived in this work using K2-HERMES spectra, compared with the radii as reported in their discovery works. Blue: Vanderburg et al. (2016a) – Red: Crossfield et al. (2016) – Black: Adams et al. (2016). Error bars on previously published values are omitted for clarity. Right panel: Same, but for planets smaller than $5R_{\oplus}$. For the majority of planets, our results agree with the published radii, though we now find six planets with radii more than 3σ larger than their published values, all from the Vanderburg et al. (2016a) catalog. Planets differing from their published values by more than 3σ are shown as encircled points.



(a)

(b)

Figure 6. Same as Figure 5, but only showing those planets for which the previously published radii were derived using spectroscopic measurements of their host stars.

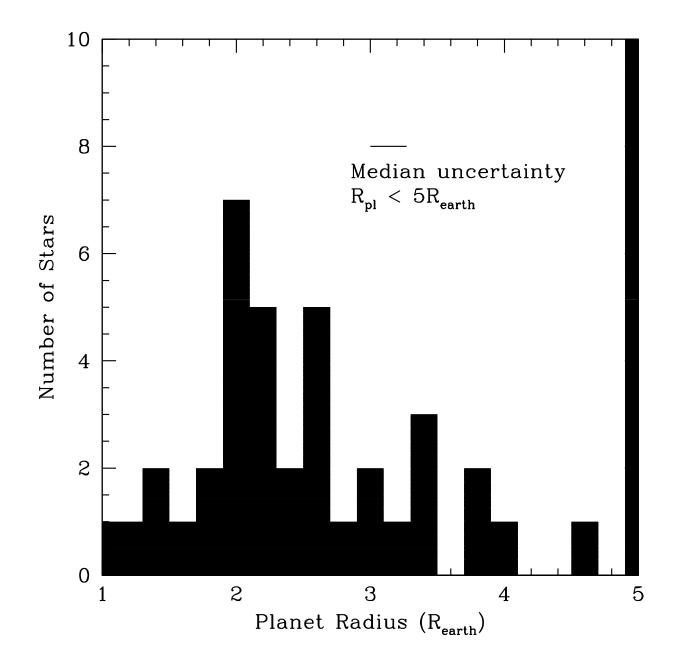


Figure 7. Histogram of our derived radii for 38 K2 planet candidates smaller than $5R_{\oplus}$. The median uncertainty in radius for these planets is shown as a horizontal bar $(0.27 R_{\oplus})$. This distribution peaks at $\sim 2.0 R_{\oplus}$ with a secondary peak near $2.6 R_{\oplus}$.

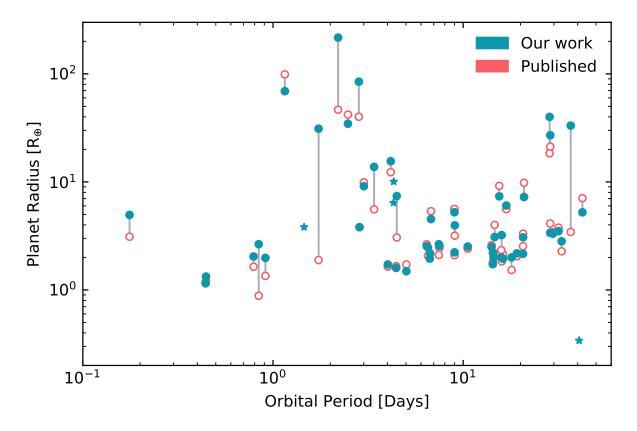


Figure 8. Planet radius versus orbital period for the 57 planets examined here. Filled circles indicate our newly-derived radii, connected to open circles denoting the previously-published radii.

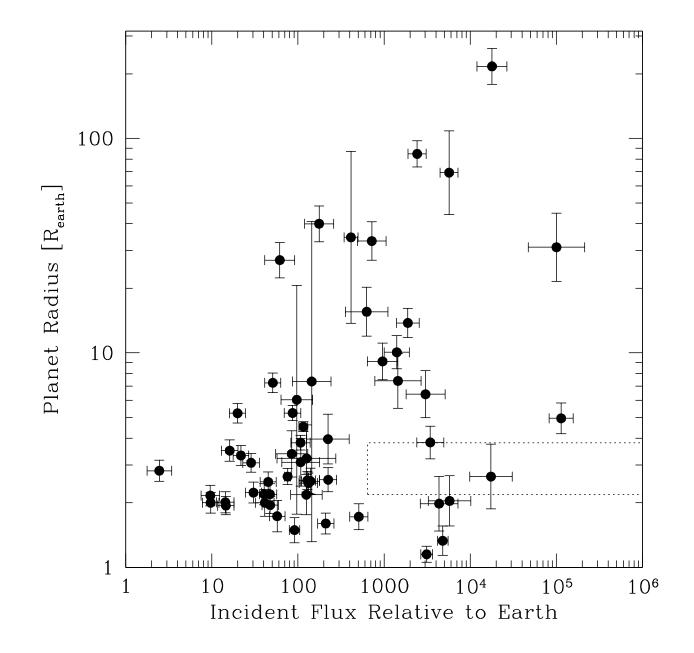


Figure 9. Planet radii versus incident flux for our 57 planets. The dashed lines enclose the "hot super-earth desert" postulated by Lundkvist et al. (2016), denoting planets receiving more than 650 times Earth's incident flux, and radii from 2.2 to 3.8 R_{\oplus} . We find only one planet falling in this region: EPIC 203518244b.

EPIC ID	Inner HZ (au)	Inner HZ (au)	Outer HZ (au)	Outer HZ (au)	
	optimistic	conservative	optimistic	conservative	
201155177	0.33	0.42	0.78	0.82	
201291843	0.25	0.32	0.60	0.63	
201393098	1.27	1.60	2.84	2.99	
201403446	1.13	1.43	2.50	2.64	
201407812	1.34	1.70	2.98	3.14	
201516974	4.67	5.91	10.74	11.33	
201546283	0.56	0.71	1.27	1.34	
201606542	0.59	0.75	1.34	1.41	
201855371	0.29	0.37	0.68	0.72	
201912552	0.20	0.26	0.48	0.51	
202634963	1.03	1.30	2.26	2.39	
202675839	1.15	1.45	2.56	2.70	
202688980	1.06	1.34	2.34	2.46	
202821899	1.68	2.13	3.73	3.93	
202843107	3.78	4.79	8.26	8.71	
203070421	9.29	11.76	20.56	21.69	
203518244	1.87	2.37	4.13	4.36	
203533312	1.62	2.05	3.57	3.76	
203753577	1.53	1.94	3.40	3.58	
203771098	0.81	1.03	1.82	1.92	
203826436	0.56	0.71	1.27	1.34	
203867512	1.95	2.47	4.31	4.54	
203929178	1.18	1.49	2.59	2.73	
204221263	0.85	1.08	1.91	2.01	
205050711	2.33	2.95	5.10	5.38	
205071984	0.58	0.73	1.31	1.38	
205111664	1.02	1.30	2.30	2.42	
205570849	0.93	1.18	2.08	2.19	
205924614	0.28	0.36	0.67	0.71	
205944181	0.53	0.68	1.21	1.28	
205950854	0.57	0.72	1.29	1.36	
205957328	0.54	0.69	1.23	1.30	
206024342	0.88	1.11	1.96	2.07	
206026136	0.33	0.42	0.77	0.81	
206038483	0.96	1.22	2.16	2.28	
206049452	0.31	0.39	0.72	0.76	
206055981	0.32	0.40	0.74	0.78	
206082454	0.65	0.83	1.47	1.55	
206096602	0.34	0.43	0.79	0.83	
206103150	0.97	1.23	2.20	2.32	
206114630	0.47	0.60	1.08	1.14	
206125618	0.58	0.73	1.31	1.38	
206135682	0.39	0.49	0.90	0.95	
206245553	0.84	1.07	1.88	1.99	
206210000	1.48	1.87	3.37	3.55	
206417197	0.46	0.58	1.05	1.11	

 ${\bf Table \ 3. \ Habitable \ Zone \ Boundaries \ for \ Planet \ Candidate \ Host \ Stars}$