TIMERS: Error-Bounded SVD Restart on Dynamic Networks

Ziwei Zhang¹, Peng Cui¹, Jian Pei², Xiao Wang¹, Wenwu Zhu¹

Department of Computer Science and Technology, Tsinghua University, China ² School of Computing Science, Simon Fraser University, Canada zw-zhang16@mails.tsinghua.edu.cn, cuip@tsinghua.edu.cn, jpei@cs.sfu.ca wangxiao007@mail.tsinghua.edu.cn,wwzhu@tsinghua.edu.cn

Abstract

Singular Value Decomposition (SVD) is a popular approach in various network applications, such as link prediction and network parameter characterization. Incremental SVD approaches are proposed to process newly changed nodes and edges in dynamic networks. However, incremental SVD approaches suffer from serious error accumulation inevitably due to approximation on incremental updates. SVD restart is an effective approach to reset the aggregated error, but when to restart SVD for dynamic networks is not addressed in literature. In this paper, we propose TIMERS, Theoretically Instructed Maximum-Error-bounded Restart of SVD, a novel approach which optimally sets the restart time in order to reduce error accumulation in time. Specifically, we monitor the margin between reconstruction loss of incremental updates and the minimum loss in SVD model. To reduce the complexity of monitoring, we theoretically develop a lower bound of SVD minimum loss for dynamic networks and use the bound to replace the minimum loss in monitoring. By setting a maximum tolerated error as a threshold, we can trigger SVD restart automatically when the margin exceeds this threshold. We prove that the time complexity of our method is linear with respect to the number of local dynamic changes, and our method is general across different types of dynamic networks. We conduct extensive experiments on several synthetic and real dynamic networks. The experimental results demonstrate that our proposed method significantly outperforms the existing methods by reducing 27% to 42% in terms of the maximum error for dynamic network reconstruction when fixing the number of restarts. Our method reduces the number of restarts by 25% to 50% when fixing the maximum error tolerated.

1 Introduction

Many methods have been proposed for network analysis, aiming to unlock the power of network data. Among them, Singular Value Decomposition (SVD) (Eckart and Young 1936) is a major player and proven to be successful in various network applications, such as link prediction (Ou et al. 2016) and network parameter characterization (Chen and Tong 2015).

Most of the existing SVD methods, such as the widely used Lanczos Algorithm (Lanczos 1950), are designed for

Copyright © 2018, Association for the Advancement of Artificial Intelligence (www.aaai.org). All rights reserved.

static networks. In real world, however, networks are dynamic in nature. New nodes and edges may be added and existing nodes and edges may be deleted at any time. These dynamic changes make the previous SVD results unreliable. Incremental SVD methods (Brand 2006; Chen and Tong 2015) are proposed to update previous SVD results to incorporate the changes without restarting the algorithm. However, as they all make some approximations in the incremental updating process, error accumulation is inevitable as the number of dynamic changes keeps increasing. In order to overcome serious deviation from the optimal SVD, incremental SVD methods still need to restart SVD at some points (Chen and Candan 2014; Chen and Tong 2015). Surprisingly, the problem of when to restart SVD for dynamic networks largely remains open in literature. This problem is critical because the effectiveness and efficiency of SVD restarts heavily depend on the restart timing. On the one hand, a too early restart results in redundant calculation and a severe waste of computation resources. On the other hand. a too late restart leads to serious error accumulation.

How to optimally conduct SVD restart for dynamic networks is a challenging problem. The main reason is that dynamic changes of networks per se are sophisticated, and different changes have different impacts on SVD results, causing non-uniform error accumulation in different time periods or different batches of changes (as shown in Figure 1). Therefore, this problem cannot be straightforwardly settled by heuristic methods, such as restarting after a certain time interval or a certain number of changes (as shown in Figure 2). (Chen and Candan 2014) propose to monitor the reconstruction loss and restart SVD when the loss exceeds a preset threshold. However, the reconstruction loss is constituted by both the intrinsic loss in SVD model and the accumulated error caused by approximations in incremental updates. Because the intrinsic loss in SVD model is not related to incremental updates and still exists even after restarting, it is the second part of the loss that should be used to instruct SVD restart, rather than the whole reconstruction loss.

To solve this problem, we propose TIMERS¹ (for Theoretically Instructed Maximum-Error-bounded Restart of SVD), a novel approach to optimally set the restart time in order to reduce error accumulation in time. Instead of

¹The code is available at http://nrl.thumedia.org/

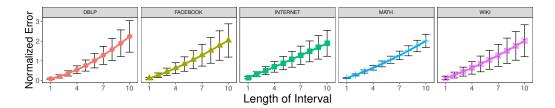


Figure 1: Preliminary study results. We calculate error accumulation in different time periods given the length of interval for calculating the error is fixed. Colored lines are the average and black error bars indicate the standard derivation. The results show that while the average error increases monotonously with the length of the interval, the variation also increases dramatically, suggesting non-uniform error accumulation in different time periods. See Section 3.1 for details.




Figure 2: Preliminary study results. We reproduce the real evolving process of the network and restart SVD using the true error. Three measurements used in baselines are calculated between two consecutive restart time points: the number of edge changes, the time interval and the change of reconstruction loss. No obvious pattern is observed, suggesting that no simple correlation between the baselines and the true error can be induced. See Section 3.1 for details.

monitoring the overall reconstruction loss (Chen and Candan 2014), we propose a novel framework to monitor the margin between the reconstruction loss and the minimum loss in SVD model. We term this margin as error, which exactly measures the extra loss caused by incremental updates if we do not restart SVD. In order to avoid computing SVD minimum loss at each time slice as its complexity is the same as SVD restart, we theoretically explore a lower bound of the minimum loss based on matrix perturbation, and use the bound to calculate the error. In this way, the complexity of monitoring error is only linear with respect to the number of local dynamic changes. Finally, we implement the maximum-error-bounded restart by setting a threshold to trigger SVD restarts automatically if the margin exceeds this threshold. We show that TIMERS has several desired merits including scalability, general applicability on different types of dynamic networks and flexibility to cooperate with current incremental SVD methods.

We demonstrate the effectiveness and efficiency of our method by conducting extensive experiments on several real and synthetic networks of different types, including weighted/unweighted, signed/unsigned ones. The results in dynamic network reconstruction demonstrate that, when fixing the number of restarts, TIMERS has a much lower maximum error (27% to 42%) and, when fixing the maximum error, TIMERS can significantly reduce the number of restarts (25% to 50%) over the existing methods. We also demonstrate that these improvements subsequently boost performance in dynamic network applications, such as link prediction and network parameter characterization.

The contributions of our paper are summarized as follows:

• We solve the critical open problem of when to restart SVD

for dynamic networks by proposing TIMERS, a novel approach to optimally set the restart time in order to reduce error accumulation in time.

- We theoretically explore a lower bound of SVD minimum loss on dynamic networks based on matrix perturbation, which can be efficiently calculated in linear time complexity. Based on the bound and setting a maximum tolerated error as a threshold, we implement TIMERS with theoretical foundation.
- The experimental results demonstrate that our proposed method reduces 27% to 42% in terms of the maximum error when fixing the number of restarts, and reduces the number of restarts by 25% to 50% when fixing the maximum error tolerated.

The rest of the paper is organized as follows. In Section 2, we briefly review related works. We report observations of preliminary studies and formulate the problem in Section 3. In Section 4, we introduce TIMERS, our proposed approach. The experimental results are reported in Section 5. Finally, we conclude our findings in Section 6.

2 Related Work

Many methods have been proposed for network analysis (Ou et al. 2015; Wang, Cui, and Zhu 2016; Wang et al. 2017). Among them, Singular Value Decomposition (SVD) is proven to be successful in many important network applications. For example, the singular vectors of an adjacency matrix or its variations, such as the transition matrix, can be used to represent nodes in the network (Ou et al. 2016). Spectral analysis usually involves calculating SVD on the Laplacian matrix of a network (Belkin and Niyogi 2001).

The singular values, or the equivalent eigenvalues for undirected networks, are associated with the network parameters (Chen and Tong 2015).

Incremental SVD methods have been proposed in matrix perturbation literature for decades and a brief summary of early works can be found in (Brand 2006). Basically, all early methods suffered from the problem of high time complexity or low accuracy. Later, more specific methods are proposed, for example, the algorithm to process data with low-rank modifications (Brand 2006). Until now, incremental SVD remains an active research direction. Incremental SVD has been applied to multiple areas, such as recommendation (Sarwar et al. 2002), image processing (Brand 2002) and network analysis (Chen and Tong 2015). However, all methods accumulate error inevitably because some approximations have to be made in the incremental updating process (Chen and Candan 2014; Chen and Tong 2015).

When to restart SVD, which is critical to incremental SVD, largely remains open in literature. Besides some heuristic methods that are commonly used in industry, such as restarting after a certain time interval or a certain number of changes, (Chen and Candan 2014) propose to restart SVD based on the overall reconstruction loss. As the overall construction loss includes the loss caused by the SVD model itself, this method is not suitable to set the SVD restart time.

Matrix sketching is another series of studies aiming to reduce the dimensionality of dynamic matrices (Liberty 2013; Cohen et al. 2015). The essential idea is to maintain a low dimensional "sketch" matrix to approximate the original matrix in certain properties. However, they usually require the dimensionality strictly much larger than the rank of the original matrix for theoretical guarantee (Cohen et al. 2015), which is not suitable for network data because the rank of the adjacency matrix is not rigorously low due to the powerlaw distribution (Xu, Tao, and Xu 2016). In addition, most matrix sketching methods are based on the row-model (i.e. rows of the matrix come in stream) and thus cannot be applied to the setting of dynamic networks, whose elements change in arbitrary order (Liberty 2013). Our method, to the contrary, is especially designed for SVD restart problem on dynamic networks.

3 Observations and Problem Formulation

3.1 Preliminary Study and Observations

In this section, we report some preliminary study results to investigate whether the existing approaches can solve the problem of SVD restart for dynamic networks. We summarize all currently available SVD restart methods, including two heuristic methods and one previously proposed method:

- Heu-FL: restart SVD after a fixed number of edges changed
- Heu-FT: restart SVD after a fixed amount of time passed
- LWI2 (Chen and Candan 2014): restart SVD whenever the reconstruction loss exceeds a preset threshold

First, we show the fact that error accumulation is not uniform in different time periods in a dynamic network. Five

real networks (see Section 5.1 for detail) are used. For each network, we divide the dynamic changes into T=100 time slices with an equal number of changes. Then, we set a starting time slice t_0 to run SVD and calculate error accumulation after a fixed interval Δ of time slices, i.e. restart at time slice t_0 and calculate the error at time slice $t_0+\Delta$ (refer Eqn (1) for error calculation). We slide t_0 from 1 to $T-\Delta$ to get the error in different time periods and report its mean value and standard deviation. The results of varying Δ from 1 to 10 are plotted in Figure 1. While the average error increases monotonously with the interval length, the variation also increases dramatically, suggesting that error tends to vary greatly in different time periods. We get similar observations when using equal time duration in dividing time slices.

Next, we show that the problem of setting SVD restart time for dynamic networks cannot be well solved by the aforementioned methods. Specifically, we first run SVD in each time slice as the ground truth. Then, we reproduce the real evolving process of the network by gradually adding the dynamic changes into the static network and restart SVD using the ground truth, i.e. when the true error exceeds a threshold. Three measurements are calculated between two consecutive restarts: the number of edges changed, the time interval and the change of reconstruction loss, corresponding to three baselines. From Figure 2, no obvious pattern can be induced for any measurement. For example, for the number of edges, three networks (FACEBOOK, INTERNET, WIKI) have a clear ascending pattern while one (DBLP) is descending and the other one (MATH) is unstable. For the time interval, outlier values appear in two networks (INTERNET, WIKI). The reconstruction loss also fails and vibrates vio-

The above observations suggest that the existing methods cannot work well in finding the appropriate restart time for dynamic networks. The results also reveal that it is technically challenging to solve the problem because different dynamic networks have completely different dynamic patterns.

3.2 Problem Formulation

Notations Suppose we have an undirected network G with N nodes and M edges. Following the commonly used notations, we use \mathbf{A} to denote its adjacency matrix. $\mathbf{A}(i,:)$ and $\mathbf{A}(:,i)$ stand for its i^{th} row and column respectively. $\mathbf{A}(i,j)$ is the weight of the edge between i and j. For undirected networks, \mathbf{A} is symmetric and $\mathbf{A}(i,j) = \mathbf{A}(j,i)$. $\mathbf{A}(i,j)$ is 0 or 1 for unweighted networks and any nonnegative number for weighted networks. Negative values are allowed for signed networks. \mathbf{A}^T denotes the transpose of \mathbf{A} and $tr(\mathbf{A})$ is the trace. For dynamic networks, we use subscript on the right to denote the time slice, e.g. \mathbf{A}_{t_0} , and the changed part of the network at time slice t is denoted as $\Delta \mathbf{A}_t = \mathbf{A}_t - \mathbf{A}_{t-1}$.

Maximum-Error-Bounded SVD Restart SVD for networks aims to find the low rank decomposition of the similarity matrix $\mathbf{S} = \mathcal{S}(\mathbf{A})$ by minimizing the following reconstruction loss function:

$$\mathcal{J} = \|\mathbf{S} - \mathbf{U} \cdot \mathbf{\Sigma} \cdot \mathbf{V}^T\|_F^2, \tag{1}$$

where $S(\cdot)$ is a symmetric similarity function, $\mathbf{U}, \mathbf{V} \in \mathbf{R}^{N \times k}$ are unitary matrices, $\mathbf{\Sigma} \in \mathbf{R}^{k \times k}$ is a non-negative diagonal matrix and k is the dimensionality of the low-rank space. Some commonly used similarity functions include the high-order proximity, the Laplacian matrix, etc. The minimum loss, which is a function of \mathbf{S} and k and denoted as $\mathcal{L}(\mathbf{S},k)$, is proven to be (Stewart 1990)

$$\mathcal{L}(\mathbf{S}, k) = \min_{\mathbf{U}, \mathbf{\Sigma}, \mathbf{V}} \mathcal{J} = \sum_{l=k+1}^{N} \lambda_l^2,$$
 (2)

where λ_l are eigenvalues of **S** in descending magnitude.

For dynamic networks, we have a static network A_0 and its evolving data in T time slices. The evolution of dynamic networks includes the phenomena of adding or deleting nodes and edges. As adding or deleting nodes can be simply incorporated by setting empty rows/columns in the matrix as in (Li et al. 2017), here we focus more on adding or deleting edges, and thus formulate the evolving process as the change of a fixed-dimension adjacency matrix ΔA_t , $1 \le t \le T$.

The goal of SVD on dynamic networks is to efficiently calculate the low rank decomposition results as networks evolve, which contains two indispensable parts: incremental updates and SVD restart (i.e. recalculate optimal SVD). The former part usually focuses on designing a function $\mathcal{F}(\cdot)$ to efficiently update the results of previous time slice under certain approximations. Denote the change of the similarity matrix at time slice t as ΔS_t and we have:

$$[\mathbf{U}_t, \mathbf{\Sigma}_t, \mathbf{V}_t] = \mathcal{F}([\mathbf{U}_{t-1}, \mathbf{\Sigma}_{t-1}, \mathbf{V}_{t-1}], \mathbf{S}_{t-1}, \Delta \mathbf{S}_t).$$
(3)

When the network evolves over time, the previous SVD results need to be updated accordingly. Although incremental SVD methods are proposed to address this issue by inducing approximations, error aggregation is inevitable in these methods, which necessitates restarting SVD at certain points.

The most important question of SVD restart on dynamic networks is: what are the appropriate time points. Intuitively, we hope to reduce the number of restarts while keeping a low aggregated error. Here we transform the goal into a constrainted optimization problem. We set a tolerance threshold Θ on the error and then minimize the total number of restarts. Formally, we denote the error evaluation function as $\mathcal{G}(\cdot)$ and whether to restart at time slice t as $c_t \in \{0,1\}$. Then the optimization objective is:

$$\min_{c_{1},\dots,c_{T}} \sum_{t=1}^{T} c_{t}$$

$$s.t. \ \mathcal{G}\left(\mathbf{S}_{0}...\mathbf{S}_{T}, \left[\mathbf{U}_{t}, \boldsymbol{\Sigma}_{t}, \mathbf{V}_{t}\right], 1 \leq t \leq T\right) \leq \Theta$$

$$\left[\mathbf{U}_{t}, \boldsymbol{\Sigma}_{t}, \mathbf{V}_{t}\right] = \begin{cases} Results \ of \ SVD \ on \ \mathbf{S}_{t} & if \ c_{t} = 1\\ \mathcal{F}\left(\left[\mathbf{U}_{t-1}, \boldsymbol{\Sigma}_{t-1}, \mathbf{V}_{t-1}\right], \mathbf{S}_{t-1}, \Delta \mathbf{S}_{t}\right) \ else, \end{cases} \tag{4}$$

where $\mathcal{F}(\cdot)$ is the updating function derived from incremental SVD methods. For the function $\mathcal{G}(\cdot)$, one approach is to directly use $\mathcal{J}(t)$, the reconstruction loss at time slice t. However, $\mathcal{J}(t)$ is constituted by both the minimum loss in SVD $\mathcal{L}(\mathbf{S},k)$, and the aggregated error induced by incremental updates. Since $\mathcal{L}(\mathbf{S},k)$ is intrinsic in SVD and cannot be reduced by SVD restart, $\mathcal{L}(\mathbf{S},k)$ should not be counted to guide SVD restart. Instead, the error induced by incremental SVD methods, i.e. the margin between the reconstruction

loss and the SVD minimum loss, should be the right measure to guide SVD restart. As most applications are sensitive to the maximum error, here we define $\mathcal{G}(\cdot)$ as:

$$\mathcal{G} = \max_{1 \le t \le T} \frac{\mathcal{J}(t) - \mathcal{L}(\mathbf{S}_t, k)}{\mathcal{L}(\mathbf{S}_t, k)},$$
 (5)

where $\mathcal{J}(t)$ is the reconstruction loss at time slice t. Putting Eqs. (4)(5) together, we have the formulation of maximum-error-bounded SVD restart on dynamic networks.

4 TIMERS: The Proposed Method

1.1 The Framework for Error Monitoring

It is easy to see that

$$\max_{1 \le t \le T} \frac{\mathcal{J}(t) - \mathcal{L}(\mathbf{S}_{t}, k)}{\mathcal{L}(\mathbf{S}_{t}, k)} \le \Theta$$

$$\Leftrightarrow \frac{\mathcal{J}(t) - \mathcal{L}(\mathbf{S}_{t}, k)}{\mathcal{L}(\mathbf{S}_{t}, k)} \le \Theta \quad \forall 1 \le t \le T.$$
(6)

To ensure the above equation satisfied, one straightforward way is to monitor the error and restart whenever the error exceeds Θ . Intuitively, the total number of restarts is reduced because we only restart when the error reaches the threshold. However, this is still problematic because directly calculating $\mathcal{L}(\mathbf{S}_t,k)$ has the same time complexity as SVD restart. Alternatively, if we can find a lower bound B(t)>0 so that

$$\mathcal{L}(\mathbf{S}_t, k) \ge B(t) \Rightarrow \frac{\mathcal{J}(t) - \mathcal{L}(\mathbf{S}_t, k)}{\mathcal{L}(\mathbf{S}_t, k)} \le \frac{\mathcal{J}(t) - B(t)}{B(t)}.$$
 (7)

Then, we can relax Eq. (6) to

$$\frac{\mathcal{J}(t) - B(t)}{B(t)} \le \Theta \quad \forall 1 \le t \le T.$$
 (8)

After that, we can monitor Eq. (8) instead and restart SVD whenever it is not satisfied. The remaining question is how to find B(t) that can be efficiently calculated.

4.2 A Lower Bound of SVD Minimum Loss

Next, we derive the lower bound based on matrix perturba-

Theorem 1 (A Lower Bound of SVD Minimum Loss). *If* S *and* ΔS *are symmetric matrices, then:*

$$\mathcal{L}(\mathbf{S} + \Delta \mathbf{S}, k) \ge \mathcal{L}(\mathbf{S}, k) + \Delta t r^2 (\mathbf{S} + \Delta \mathbf{S}, \mathbf{S}) - \sum_{l=1}^{k} \lambda_l,$$
 (9)

where $\lambda_1 \geq \lambda_2 ... \geq \lambda_k$ are the top-k eigenvalues of $\nabla_{S^2} = \mathbf{S} \cdot \Delta \mathbf{S} + \Delta \mathbf{S} \cdot \mathbf{S} + \Delta \mathbf{S} \cdot \Delta \mathbf{S}$, and

$$\Delta tr^{2}(\mathbf{S} + \Delta \mathbf{S}, \mathbf{S}) = tr\left((\mathbf{S} + \Delta \mathbf{S}) \cdot (\mathbf{S} + \Delta \mathbf{S})\right) - tr(\mathbf{S} \cdot \mathbf{S}).$$

Proof. Denote $\Lambda^k(\mathbf{Q})$ as the sum of the top-k eigenvalues for any symmetric matrix \mathbf{Q} , i.e.

$$\Lambda^k(\mathbf{Q}) = \sum_{l=1}^k \lambda_l',\tag{10}$$

where $\lambda_1' \geq \lambda_2' \dots \geq \lambda_k'$ are the top-k eigenvalues of **Q**. Then, we can rewrite $\mathcal{L}(\mathbf{S}, k)$, defined in Eq. (2), as:

$$\mathcal{L}(\mathbf{S}, k) = \sum_{l=1}^{N} \lambda_l^2 - \sum_{l=1}^{k} \lambda_l^2 = tr(\mathbf{S} \cdot \mathbf{S}^T) - \Lambda^k(\mathbf{S} \cdot \mathbf{S}^T).$$
 (11)

According to matrix perturbation theory (Stewart 1990), for any two symmetric matrices **P** and **Q**, we have

$$\Lambda^{k}(\mathbf{P} + \mathbf{Q}) \le \Lambda^{k}(\mathbf{P}) + \Lambda^{k}(\mathbf{Q}). \tag{12}$$

Let
$$P = S \cdot S$$
, $P + Q = (S + \Delta S) \cdot (S + \Delta S)$. By putting Eq. (11) and Eq. (12) together, we finish the proof.

The theorem shows if we have calculated the minimum loss for S, without calculating SVD on $S + \Delta S$, matrix perturbation can lead to a lower bound on the new minimum loss by treating ΔS as a perturbation of the original similarity S. From the theorem, we can set:

$$B(t) = \mathcal{L}(\mathbf{S}_{t'}, k) + \Delta t r^2(\mathbf{S}_t, \mathbf{S}_{t'}) - \Lambda^k(\nabla_{S^2}), \quad (13)$$

where $\Delta \mathbf{S} = \mathbf{S}_t - \mathbf{S}_{t'}$, $\nabla_{S^2} = \mathbf{S}_{t'} \cdot \Delta \mathbf{S} + \Delta \mathbf{S} \cdot \mathbf{S}_{t'} + \Delta \mathbf{S} \cdot \Delta \mathbf{S}$ and t' is the last time when we calculated SVD.

As discussed earlier, efficiency is a key issue. Here we analyze the time complexity of calculating the bound. First, we have the following two lemmas (the proofs are omitted due to limited space):

Lemma 1. The time complexity of calculating $\mathcal{L}(\mathbf{S}, k)$ after obtaining the optimal $\mathbf{U}, \mathbf{\Sigma}, \mathbf{V}$ in SVD is O(M + k), where M in the number of non-zero elements in \mathbf{S} .

Lemma 2. Calculating the change of the reconstruction loss has the following time complexities:

- $O(kM_S)$, if the similarity matrix changes ΔS and M_S is the number of non-zero elements in ΔS ;
- $O(kd_i+k^2)$, if vectors of node i change and d_i is its degree.

Lemma 1 shows it takes little additional time to compute the minimum loss if we have calculated the results of SVD. Lemma 2 shows we can efficiently compute the change of the reconstruction loss when the network evolves and the SVD results are incrementally updated. These lemmas ensure calculating $\mathcal{J}(t)$ is not time-consuming. Then, we analyze the time complexity of calculating B(t).

Theorem 2. The time complexity of calculating B(t) in Eq. (13) is $O(M_S + M_L k + N_L k^2)$, where M_S is the number of the non-zero elements in ΔS , and N_L, M_L are the number of the non-zero rows and elements in ∇_{S^2} respectively.

Proof. Because all matrices are symmetric, we have

$$\Delta tr^2(\mathbf{S} + \Delta \mathbf{S}, \mathbf{S}) = \sum_{\Delta \mathbf{S}(i,j) \neq 0} \left[(\mathbf{S} + \Delta \mathbf{S})(i,j)^2 - \mathbf{S}(i,j)^2 \right].$$

Then, we can use numeric methods, such as the Lanczos algorithm (Lanczos 1950), to calculate the top-k eigenvalues of ∇_{S^2} , which is known to be $O(M_Lk+N_Lk^2)$. Putting them together leads to the result.

This time complexity includes two parts. The first part is equal to the number of changed elements in the similarity matrix. The second part shows that, instead of calculating the top-k eigenvalues of $\mathbf{S} + \Delta \mathbf{S}$, we only need to calculate the top-k eigenvalues of ∇_{S^2} which has the same scale of non-zero elements as $\mathbf{S} \cdot \Delta \mathbf{S}$. When the changed parts only occupy a tiny fraction of the whole network, $\mathbf{S} \cdot \Delta \mathbf{S}$ will be local and have much fewer non-zero elements than $\mathbf{S} + \Delta \mathbf{S}$. To make it more clear, we calculate the exact results for two typical types of networks:

Algorithm 1 TIMERS: Theoretically Instructed Maximum Error-bounded Restart of SVD

Require: Static Adjacency Matrix A_0 , Dynamic Changes $\Delta A_1...\Delta A_T$, Similarity Function $S(\cdot)$, Dimensionality k, Error Threshold Θ , Incremental SVD method $\mathcal{F}(\cdot)$

Ensure: SVD results in each time slice $[\mathbf{U}_t, \mathbf{\Sigma}_t, \mathbf{V}_t]$

- 1: Calculate the initial similarity $\mathbf{S}_0 = \mathcal{S}(\mathbf{A}_0)$
- 2: Calculate SVD on S_0 to obtain $[U_0, \Sigma_0, V_0]$
- 3: **for** t in 1:T **do**
- 4: Calculate the similarity change in that time slice ΔS_t
- 5: Use $\mathcal{F}(\cdot)$ to get updated SVD results $[\mathbf{U}_t, \mathbf{\Sigma}_t, \mathbf{V}_t]$
- 6: Compute loss $\mathcal{J}(t)$ and bound B(t) using (13)
- 7: **if** $\frac{\mathcal{J}(t) B(t)}{B(t)} > \Theta$ **then**
- 8: Calculate SVD on S_t to obtain new $[U_t, \Sigma_t, V_t]$
- 9: end if
- 10: Return $[\mathbf{U}_t, \mathbf{\Sigma}_t, \mathbf{V}_t]$
- 11: end for
- If every node has a equal probability of adding new edges, we have: $M_L \approx 2 d_{avg} M_S$, where d_{avg} is the average degree of the network .
- For Barabasi Albert model (Barabási and Albert 1999), a typical example of preferential attachment networks, we have: $M_L \approx \frac{12}{\pi^2} \left[log(d_{max}) + \gamma \right] M_S$, where d_{max} is the maximum degree of the network and $\gamma \approx 0.6$ is a constant.

In short, the complexity of calculating B(t) is only related to the local dynamic changes but does not involve the whole network for calculation.

In these theorems, we only require the matrices to be symmetric and sparse. Therefore, the lower bound is general across different types of networks (e.g. weighted or unweighted, signed or unsigned), and different dynamic scenarios (e.g. add or delete edges, adjust edge weights).

Algorithm 1 shows the overall method. It is straightforward to see that our method has no specific requirement on the updating method, i.e. TIMERS is flexible to cooperate with any incremental SVD method. The overall time complexity includes the piecewise linear complexities between restarts and the complexity of SVD restarts.

5 Experiments

In this section, we conduct extensive experiments to evaluate our method and demonstrate its advantages through comparative study. Note that the baselines have been introduced in Section 3.1.

5.1 Datasets

To comprehensively evaluate the effectiveness of TIMERS, we apply it to five real dynamic networks² from different domains: three social networks, one co-author network and one Internet topology network. These networks are of different types including weighted or unweighted, signed or unsigned ones, and all of them have real timestamps.

²All networks are publicly available at http://snap.stanford.edu/ or http://konect.uni-koblenz.de/

- FACEBOOK, MATH, WIKI: they are online social networks in Facebook, MathOverflow and Wikipedia. A node represents a user and an edge represents the social link between two users. The edges are unweighted and unsigned in FACEBOOK, weighted in MATH and signed in WIKI. Negative edges exist for representing conflicts between users, e.g. edit-wars.
- DBLP is a collaboration network of computer science researchers. Since authors can have multiple common publications, the network is weighted.
- INTERNET is a network of autonomous system connections. The edges are weighted to indicate the number of connections between two systems.

To compare the effectiveness of different methods, SVD has to be conducted in each time slice as the ground truth, which is very time consuming. Therefore, we sample subsets of the original networks and the sizes of the sampled networks are listed in Table 1. For each network, we divide the edges into static and evolving part according to their timestamp order. We further divide the evolving edges into 50 time slices with an equal number of edges to simulate its evolving process.

To get insightful understanding, we also experiment on three synthetic networks whose structures are controllable. We simulate some important dynamic characteristics of real networks with the following methods:

- RANDOM is generated by random graph model (Erdos and Rényi 1960) where nodes form edges randomly.
- RANDOM-Cel is a variant of RANDOM by simulating the appearance of celebrities in online social networks. Specifically, we randomly select a time and a node as the celebrity. Then, we randomly sample a proportion of all nodes that connect to the celebrity node, i.e. simulating that someone suddenly gets the attention of many others.
- RANDOM-Com is another variant of RANDOM where community structures suddenly form, which often happens in real world triggered by off-line events. Specifically, we randomly select a time and assign a proportion of nodes to some communities, within which the nodes will have a high probability to form edges. The model is tuned by three parameters: the proportion of nodes, the number of communities and the edge forming probability.

We tune the parameters to control the percentage of edges generated by celebrities and communities to simulate different degrees of changes in the network structures.

The statistics of all datasets are summarized in Table 1. All experiments are conducted in a single PC with 2 i7-6700 CPU and 24GB memory in MATLAB language.

5.2 Dynamic Network Reconstruction

Experimental Setting The primal objective of SVD on dynamic networks is to reconstruct the given similarity matrix at each time slice. First, we validate different methods in terms of reconstruction. The procedure of reconstruction is as follows. At first, all methods calculate SVD on the static network to get the initial results. After that, the evolving

Table 1: The Statistics of Datasets						
Dataset	Nodes	Static E	Evolving E	Type		
FACEBOOK	52804	962654	632188	SN		
MATH	13586	600000	138408	W		
WIKI	28223	1000000	375270	W,S		
DBLP	28331	200000	79436	W		
INTERNET	32077	111644	196270	W,SN		
RANDOM	5000	60000	210000	-		
RANDOM-Cel	5000	60000	210000	-		
RANDOM-Com	5000	60000	210000	-		

W = Weighted, S = Signed, SN = Static Network marked

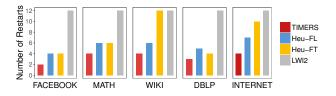


Figure 3: Dynamic network reconstruction. The number of restarts needed when fixing the same maximum error.

edges of the network come in time slices and different methods decide whether to restart SVD individually. The loss at time slice t can be calculated using Eq. (1). Specifically, in our experiment, we set the similarity matrix to be the adjacency matrix for simplicity, and k to be 100 as commonly used. To purely compare the effectiveness of the restart time, no incremental updating between time slices is adopted unless stated otherwise. For the evaluation metric, we use relative error defined as:

$$r_{t} = \frac{Loss \ at \ t - Minimum \ Loss \ at \ t}{Minimum \ Loss \ at \ t} = \frac{\mathcal{J}(t) - \mathcal{L}(\mathbf{S}_{t}, k)}{\mathcal{L}(\mathbf{S}_{t}, k)}.$$
(14)

 $\mathcal{L}(\mathbf{S}_t, k)$ is defined in Eq. (2) and calculated by SVD as ground truth. We further take two measurements: the maximum error over all time slices $max(r) = \max_{1 \leq t \leq T} r_t$ and the average error $avg(r) = \frac{1}{T} \sum_{t=1}^{T} r_t$.

Fixing the Number of Restarts First, we report the results when fixing the number of restarts for all methods. Specifically, we directly set the number of restarts for two heuristic methods. For our method and LWI2, we adjust the threshold on error, so that all methods have the same number of restarts. From Table 2, we can observe that our method outperforms all the baselines on all dynamic networks. For example, in the largest network FACEBOOK, TIMERS can reduce the average error by 41.2% and the maximum error by 39.8%. These results demonstrate that the timing of SVD restart is indeed crucial for dynamic networks, and our method has better performance capturing the appropriate restart timing than heuristic methods. LWI2 fails because the overall reconstruction loss is not a good measurement.

Fixing the Maximum Error We further report the number of restarts of each method when the maximum error is fixed, i.e. we control the threshold in TIMERS and LWI2, and adjust the number of restarts for heuristic methods, so that all methods achieve the same maximum error. As

Table 2: Dynamic network reconstruction. Relative error when fixing the number of restarts.

Dataset	avg(r)			max(r)				
	TIMERS	LWI2	Heu-FL	Heu-FT	TIMERS	LWI2	Heu-FL	Heu-FT
FACEBOOK	0.005	0.020	0.009	0.011	0.014	0.038	0.025	0.023
MATH	0.037	0.057	0.044	0.051	0.085	0.226	0.117	0.179
WIKI	0.053	0.086	0.071	0.281	0.139	0.332	0.240	0.825
DBLP	0.042	0.110	0.053	0.064	0.121	0.386	0.198	0.238
INTERNET	0.152	0.218	0.196	0.961	0.385	0.806	0.647	1.897

The best results are marked bold for each dataset in both measurements.

Table 3: Link Prediction Relative Error of MSE (%)

(,,)					
Dataset	TIMERS	LWI2	Heu-FL	Heu-FT	
FACEBOOK	1.54^{*}	4.27	2.21	2.81	
MATH	1.14^{*}	2.68	1.31	1.29	
WIKI	1.06*	3.44	1.63	4.13	
DBLP	0.18*	0.32	0.22	0.27	
INTERNET	11.27^{*}	23.36	16.98	34.30	

^{*:} outperform other methods at 0.005 level paired t-test in 10 runs.

shown in Figure 3, TIMERS greatly reduces the number of restarts while maintaining the same maximum error. In FACEBOOK, the reducing rate achieves 50%. This demonstrates that our method could save lots of computation resources while maintaining similar SVD accuracy as other methods.

5.3 Dynamic Network Applications

The effectiveness of TIMERS in reconstruction lays the foundation of its gains in applications of dynamic networks. Next, we conduct experiments on two typical applications: link prediction and network parameter characterization. The former focuses on predicting individual edges while the latter focuses on macroscopical indexes of the network.

Link Prediction Link Prediction is an important dynamic network application using SVD. Specifically, we randomly hide 10% of the network and test whether SVD on the rest of the network can recover them. For the evaluation metric, because both weighted and signed networks exist and the dynamic changes include adding new edges and changing edge weights, some standard metrics in link prediction, such as precision or AUC, do not fit in our experiment. Here, we use Mean Square Error (MSE) (Levinson 1946) as a replacement. In addition, what we aim to evaluate is how well different methods can approximate the performance of the optimal SVD. So we calculate the relative error in a similar way as Eq. (14) using MSE. We report the average results of 10 runs in Table 3. We can see that TIMERS consistently outperforms baseline methods.

Network Parameter Characterization Some important network parameters can be characterized by the top-k eigenvalues of the network. When networks evolve over time, these parameters need to be tracked. Here, we choose one state-of-the-art incremental SVD method Trip (Chen and Tong 2015) to incrementally update SVD results between two time slices. Following their work, the largest eigenvalue of the adjacency matrix is selected as the target value

Table 4: First Eigenvalue Tracking Error in RMSE

			0	
Dataset	TIMERS	LWI2	Heu-FL	Heu-FT
FACEBOOK	0.66	0.94	1.11	1.53
MATH	2.27	5.03	4.92	4.80
WIKI	15.45	18.42	17.73	97.08
DBLP	8.31	11.42	13.92	24.66
INTERNET	4.18	12.56	7.95	57.38

The best result is marked bold for each dataset.

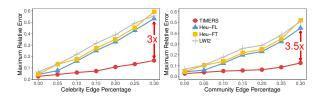


Figure 4: Robustness analysis. Reconstruction error on synthetic networks with varying network structures.

and rooted mean square error (RMSE) (Levinson 1946) is adopted as the measurement. For fair comparison, we fix the number of restarts for all methods. From Table 4, we can see that TIMERS achieves the best results on all networks, demonstrating the effectiveness of our proposed method. On MATH and INTERNET, we can reduce RMSE by 50%.

5.4 Analysis

Robustness Analysis Next, we conduct experiments in synthetic datasets to analyze whether TIMERS is robust and under what circumstances can it gain more. We vary the percentage of edges generated by celebrities and communities to simulate different network evolving scenarios. From Figure 4, we can observe that the improvement of TIMERS has a positive correlation with the percentage of celebrity and community edges. When 30% of the new edges are caused by celebrities or communities, TIMERS reports more than 3 times improvement in terms of the maximum error. Similar results are observed in link prediction and network parameter characterization tasks but are omitted for brevity.

The generation of celebrities or communities often lays dramatic influence on the network structure and thus SVD restart is more demanded to capture such changes. The experimental results show TIMERS is able to detect this change and then instructs the algorithm to restart in time. It also suggests TIMERS is robust and able to prevent error accumulation in unusual situations of network evolution.

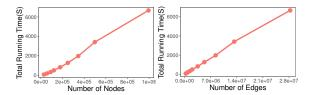


Figure 5: Scalability analysis. The total running time of TIMERS w.r.t. the number of nodes and edges on DBLP.

Scalability Analysis Now, we analyze the scalability of TIMERS. We use the same experimental setting and record the running time when the size of the network grows. Results of DBLP, whose original size is the largest among our datasets, are reported in Figure 5. The running time grows linearly with the network size (number of nodes and number of edges respectively), showing that our method is scalable.

Parameter Analysis In our experiments, we fix the dimensionality of the low-rank space as k=100, which is widely used in the existing works. Similar results are observed for different k but are omitted for the lack of space. The other important parameter is the error threshold Θ . Qualitatively, larger Θ will tolerate more error and leads to fewer number of restarts. The setting of Θ depends on application scenarios. How to rigorously set Θ to precisely control the number of restart is left as future work.

6 Conclusion

In this paper, we tackle the problem of SVD restart time for dynamic networks and propose TIMERS, a novel approach based on monitoring and bounding the maximum error. By exploring a lower bound of the SVD minimum loss on dynamic networks, we can trigger SVD restart automatically when the margin between the reconstruction loss and the lower bound exceeds a preset threshold. We show that our method is scalable and general across different types of networks. Extensive experimental results on synthetic and real dynamic networks show that TIMERS outperforms the existing methods in all tasks. One future direction is to generalize this idea to directed networks and non-square matrices.

7 Acknowledgments

This work was supported in part by National Program on Key Basic Research Project (No. 2015CB352300), National Natural Science Foundation of China (No. 61772304, No. 61521002, No. 61531006, No. 61702296), National Natural Science Foundation of China Major Project (No. U1611461), the NSERC Discovery Grant program, the Canada Research Chair program, the NSERC Strategic Grant program, the research fund of Tsinghua-Tencent Joint Laboratory for Internet Innovation Technology, and the Young Elite Scientist Sponsorship Program by CAST. Peng Cui, Xiao Wang and Wenwu Zhu are the corresponding authors. All opinions, findings, conclusions and recommendations in this paper are those of the authors and do not necessarily reflect the views of the funding agencies.

References

- [Barabási and Albert 1999] Barabási, A.-L., and Albert, R. 1999. Emergence of scaling in random networks. *Science* 286(5439):509–512.
- [Belkin and Niyogi 2001] Belkin, M., and Niyogi, P. 2001. Laplacian eigenmaps and spectral techniques for embedding and clustering. In *Advances in Neural Information Processing Systems*, volume 14, 585–591.
- [Brand 2002] Brand, M. 2002. Incremental singular value decomposition of uncertain data with missing values. In *European Conference on Computer Vision*, 707–720. Springer.
- [Brand 2006] Brand, M. 2006. Fast low-rank modifications of the thin singular value decomposition. *Linear algebra and its applications* 415(1):20–30.
- [Chen and Candan 2014] Chen, X., and Candan, K. S. 2014. Lwisvd: low-rank, windowed, incremental singular value decompositions on time-evolving data sets. In *Proceedings of the 20th ACM SIGKDD international conference on Knowledge Discovery and Data mining*, 987–996. ACM.
- [Chen and Tong 2015] Chen, C., and Tong, H. 2015. Fast eigenfunctions tracking on dynamic graphs. In *Society for Industrial and Applied Mathematics Publications*, 559–567. SIAM.
- [Cohen et al. 2015] Cohen, M. B.; Elder, S.; Musco, C.; Musco, C.; and Persu, M. 2015. Dimensionality reduction for k-means clustering and low rank approximation. In *Proceedings of the forty-seventh annual ACM symposium on Theory of computing*, 163–172. ACM.
- [Eckart and Young 1936] Eckart, C., and Young, G. 1936. The approximation of one matrix by another of lower rank. *Psychometrika* 1(3):211–218.
- [Erdos and Rényi 1960] Erdos, P., and Rényi, A. 1960. On the evolution of random graphs. *Publ. Math. Inst. Hung. Acad. Sci* 5(1):17–60.
- [Lanczos 1950] Lanczos, C. 1950. An iteration method for the solution of the eigenvalue problem of linear differential and integral operators1. *Journal of Research of the National Bureau of Standards* 45(4).
- [Levinson 1946] Levinson, N. 1946. The wiener (root mean square) error criterion in filter design and prediction. *Studies in Applied Mathematics* 25(1-4):261–278.
- [Li et al. 2017] Li, J.; Dani, H.; Hu, X.; Tang, J.; Chang, Y.; and Liu, H. 2017. Attributed network embedding for learning in a dynamic environment. *arXiv preprint arXiv:1706.01860*.
- [Liberty 2013] Liberty, E. 2013. Simple and deterministic matrix sketching. In *Proceedings of the 19th ACM SIGKDD International Conference on Knowledge Discovery and Data Mining*, 581–588. ACM.
- [Ou et al. 2015] Ou, M.; Cui, P.; Wang, F.; Wang, J.; and Zhu, W. 2015. Non-transitive hashing with latent similarity components. In *Proceedings of the 21th ACM SIGKDD International Conference on Knowledge Discovery and Data Mining*, 895–904. ACM.
- [Ou et al. 2016] Ou, M.; Cui, P.; Pei, J.; Zhang, Z.; and Zhu, W. 2016. Asymmetric transitivity preserving graph embedding. In *Proceedings of the 22nd ACM SIGKDD International Conference on Knowledge Discovery and Data Mining*, 1105–1114. ACM.
- [Sarwar et al. 2002] Sarwar, B.; Karypis, G.; Konstan, J.; and Riedl, J. 2002. Incremental singular value decomposition algorithms for highly scalable recommender systems. In *Fifth International Conference on Computer and Information Science*, 27–28. Citeseer.
- [Stewart 1990] Stewart, G. W. 1990. *Matrix perturbation theory*. Citeseer.

- [Wang et al. 2017] Wang, X.; Cui, P.; Wang, J.; Pei, J.; Zhu, W.; and Yang, S. 2017. Community preserving network embedding. In *Proceedings of the Thirty-First AAAI Conference on Artificial Intelligence*, 203–209.
- [Wang, Cui, and Zhu 2016] Wang, D.; Cui, P.; and Zhu, W. 2016. Structural deep network embedding. In *Proceedings of the 22nd ACM SIGKDD international conference on Knowledge discovery and data mining*, 1225–1234. ACM.
- [Xu, Tao, and Xu 2016] Xu, C.; Tao, D.; and Xu, C. 2016. Robust extreme multi-label learning. In *Proceedings of the 22nd ACM SIGKDD International Conference on Knowledge Discovery and Data Mining*, 1275–1284.