Learning to Organize Knowledge and Answer Questions with N-Gram Machines

Fan Yang^{*} Jiazhong Nie William W. Cohen Ni Lao[†] Carnegie Mellon University, Pittsburgh, PA Google LLC, Mountain View, CA SayMosaic Inc., Palo Alto, CA {fanyang1,wcohen}@cs.cmu.edu, niejiazhong@google.com, ni.lao@mosaix.ai

Abstract

Though deep neural networks have great success in natural language processing, they are limited at more knowledge intensive AI tasks, such as open-domain Question Answering (QA). Existing end-to-end deep QA models need to process the *entire* text after observing the question, and therefore their complexity in responding a question is linear in the text size. This is prohibitive for practical tasks such as QA from Wikipedia, a novel, or the Web. We propose to solve this scalability issue by using symbolic meaning representations, which can be indexed and retrieved efficiently with complexity that is independent of the text size. We apply our approach, called the N-Gram Machine (NGM), to three representative tasks. First as proof-of-concept, we demonstrate that NGM scales to large corpus by experimenting on "life-long bAbI", a special version of bAbI that contains millions of sentences. Lastly on the WIKIMOVIES dataset, we use NGM to induce latent structure (i.e. schema) and answer questions from natural language Wikipedia text, with only QA pairs as weak supervision.

1 Introduction

Knowledge management and reasoning is an important task in Artificial Intelligence. It involves organizing information in the environment into structured object (e.g. knowledge storage). Moreover, the structured object is designed to enable complex querying by agents. In this paper, we focus on the case where information is represented in text. An exemplar task is question answering from large corpus. Traditionally, the study of knowledge management and reasoning is divided into independent subtasks, such as Information Extraction [7, 22] and Semantic Parsing [6, 13, 16]. Though great progress has been made on each *individual* tasks, dividing the tasks upfront (i.e. designing the structure or schema) is costly, as it heavily relies on human experts, and sub-optimal, as it cannot adapt to the query statistics. To remove the bottleneck of dividing the task, *end-to-end* models have been proposed for question answering, such as Memory Networks [21, 31]. However, these networks lack scalability– the complexity of reasoning with the learned memory is linear of the corpus size, which prohibits applying them to large web-scale corpus.

We present a new QA system that treats both the schema and the content of a structured storage as discrete hidden variables, and infers these structures automatically from weak supervisions (such as QA pair examples). The structured storage we consider is simply a set of "n-grams", which we show can represent a wide range of semantics, and can be indexed for efficient computations at scale. We present an end-to-end trainable system which combines a text auto-encoding component for encoding

^{*} Part of the work was done while the author was interning at Google

[†] Part of the work was done while the author was working at Google

knowledge, and a memory enhanced sequence to sequence component for answering questions from the encoded knowledge. The system we present illustrates how end-to-end learning and scalability can be made possible through a symbolic knowledge storage.

1.1 Question Answering: Definition and Challenges

We first define question answering as producing the answer *a* given a corpus $T = \mathbf{t}_1, \ldots, \mathbf{t}_{|T|}$, which is a sequence of text piece's, and a question \mathbf{q} . Both $\mathbf{t}_i = \mathbf{t}_{i,1}, \ldots, \mathbf{t}_{i,|\mathbf{t}_i|}$ and $\mathbf{q} = \mathbf{q}_1, \ldots, \mathbf{q}_{|\mathbf{q}|}$ are sequences of words. We focus on extractive question answering, where the answer *a* is always a word in one of the sentences. In Section 4 we illustrate how this assumption can be relaxed by named entity annotations. Despite its simple form, question answering can be incredibly challenging. We identify three main challenges in this process, which our new framework is designed to meet.

Scalability A typical QA system, such as Watson [8] or any of the commercial search engines [4], processes millions or even billions of documents for answering a question. Yet the response time is restricted to a few seconds or even fraction of seconds. Answering any possible question that is answerable from a large corpus with limited time means that the information need to be organized and indexed for fast access and reasoning.

Representation A fundamental building block for text understanding is paraphrasing. Consider answering the question "Who was Adam Smith's wife?' from the Web. There exists the following snippet from a reputable website "*Smith was born in Kirkcaldy, ... (skipped 35 words) ... In 1720, he married Margaret Douglas*". An ideal system needs to identify that "Smith" in this text is equivalent to "Adam Smith" in the question; "he" is referencing "Smith"; and text expressions of the form "X married Y" answer questions of the form "Who was X's wife?".

By observing users' interactions, a system may capture certain equivalence relationships among expressions in questions [3]. However, given these observations, there is still a wide range of choices for how the meaning of expressions can be represented. *Open information extraction* approaches [1] represent expressions by themselves, and rely on corpus statistics to calculate their similarities. This approach leads to data sparsity, and brittleness on out-of-domain text. *Vector space* approaches [20, 31, 24, 21] embeds text expressions into latent *continuous* spaces. They allow flexible matching of semantics for arbitrary expressions, but are hard to scale to knowledge intensive tasks, which require inference with large amount of data.

Reasoning The essence of reasoning is to combine pieces of information together. For example, from *co-reference*("He", "Adam Smith") and *has_spouse*("He", "Margaret Douglas") to *has_spouse*("Adam Smith", "Margaret Douglas"). As the number of relevant pieces grows, the search space grows exponentially – making it a hard search problem [15]. Since reasoning is closely *coupled* with how the text meaning is stored, an optimal representation should be learned end-to-end (i.e. jointly) in the process of knowledge storing and reasoning.

1.2 N-Gram Machines: A Scalable End-to-End Approach

We propose to solve the scalability issue of neural network text understanding models by learning to represent the meaning of text as a *symbolic* knowledge storage. Because the storage can be indexed before being used for question answering, the inference step can be done very efficiently with complexity that is independent of the original text size. More specifically the structured storage we consider is simply a set of "n-grams", which we show can represent complex semantics presented in bAbI tasks [30] and can be indexed for efficient computations at scale. Each n-gram consists of a sequence of tokens, and each token can be a word, or any predefined special

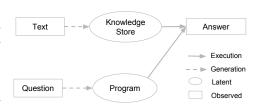


Figure 1: An end-to-end QA system. Both the knowledge store and the program are non-differentiable and hidden.

symbol. Different from conventional n-grams, which are contiguous chunks of text, the "n-grams" considered here can be any combination of arbitrary words and symbols. The whole system (Figure 1) consists of learnable components which convert text into symbolic knowledge storage and questions

into programs (details in Section 2.1). A deterministic executor executes the programs against the knowledge storage and produces answers. The whole system is trained end-to-end with no human annotation other than the expected answers to a set of question-text pairs.

2 N-Gram Machines

In this section we first describe the N-Gram Machine (NGM) model structure, which contains three sequence to sequence modules, and an executor that executes programs against knowledge storage. Then we describe how this model can be trained end-to-end with reinforcement learning. We use the bAbI dataset [30] as running examples.

2.1 Model Structure

Knowledge storage Given a corpus $T = \mathbf{t}_1, \ldots, \mathbf{t}_{|T|}$ NGM produces a knowledge storage $G = \mathbf{g}_1, \ldots, \mathbf{g}_{|T|}$, which is a list of n-grams. An n-gram $\mathbf{g}_i = \mathbf{g}_{i,1}, \ldots, \mathbf{g}_{i,N}$ is a sequence of symbols, where each symbol $\mathbf{g}_{i,j}$ is either a word from text piece \mathbf{t}_i or a symbol from the model vocabulary. The knowledge storage is probabilistic – each text piece \mathbf{t}_i produces a distribution over n-grams, and the probability of a knowledge storage can be factorized as the product of n-gram probabilities(Equation 1). Example knowledge storages are shown in Table 2 and Table 5. For certain tasks the model needs to reason over time. So we associate each n-gram \mathbf{g}_i with a time stamp $\tau(\mathbf{g}_i) := i$ with is simply its id in corpus T.

Programs The programs in NGM are similar to those introduced in Neural Symbolic Machines [16], except that NGM functions operate on n-grams instead of Freebase triples. NGM functions specify how symbols can be retrieved from a knowledge storage as in Table 1. Pref and Suff return symbols from all the matched n-grams, while PrefMax and SuffMax return from the latest matches.

Table 1: Functions in NGMs. *G* is the knowledge storage (will be implicit in the actual program), and the input n-gram is $\mathbf{v} = v_1, \ldots, v_L$. We use $\mathbf{g}_{i,:L}$ to denote the first *L* symbols in \mathbf{g}_i , and $\mathbf{g}_{i,-L}$: to denote the last *L* symbols of \mathbf{g}_i in reverse order.

| $\mathtt{Pref}(\mathbf{v}, G) = \{\mathbf{g}_{i,L+1} \mid \mathbf{g}_{i,:L} = \mathbf{v}, \forall \mathbf{g}_i \in G\}$ |
|--|
| $\operatorname{Suff}(\mathbf{v}, G) = \{ \mathbf{g}_{i-L-1} \mid \mathbf{g}_{i-L} = \mathbf{v}, \forall \mathbf{g}_i \in G \}$ |
| $\mathtt{PrefMax}(\mathbf{v}, G) = \{ \mathtt{argmax}_{g \in \mathtt{Pref}(\mathbf{v}, G)} \tau(g) \}$ |
| $\texttt{SuffMax}(\mathbf{v},G) = \{\texttt{argmax}_{g \in \texttt{Suff}(\mathbf{v},G)} \tau(g)\}$ |

More formally a program p is a list of state-

ment $p_1, ..., p_{|\mathbf{p}|}$, where p_i is either a special expression Return indicating the end of the program, or is of the form $fv_1...v_L$ where f is a function in Table 1 and $v_1...v_L$ are L input arguments of f. When an expression is executed, it returns a set of symbols by matching its arguments in G, and stores the result in a new variable symbol (e.g., V1) to reference the result (see Table 2 for an example). Though executing a program on a knowledge storage as described above is deterministic, probabilities are assigned to the execution results, which are the products of probabilities of the corresponding program and knowledge storage. Since the knowledge storage can be indexed using data structures such as hash tables, the program execution time is independent of the size of the knowledge storage.

Seq2Seq components NGM uses three sequence-to-sequence [28] neural network models to define probability distributions over n-grams and programs:

• A knowledge encoder that converts text pieces to n-grams and defines a distribution $P(\mathbf{g}|\mathbf{t}, \mathbf{c}; \theta_{enc})$. It is also conditioned on context \mathbf{c} which helps to capture long range dependencies such as document title or co-references³. The probability of a knowledge storage $G = \mathbf{g}_1 \dots \mathbf{g}_{|T|}$ is defined as the product of its n-grams' probabilities:

$$P(G|T;\theta_{\text{enc}}) = \Pi_{\mathbf{g}_i \in G} P(\mathbf{g}_i | \mathbf{t}_i, \mathbf{c}_i; \theta_{\text{enc}})$$
(1)

• A knowledge decoder that converts n-grams back to text pieces and defines a distribution $P(\mathbf{t}|\mathbf{g}, \mathbf{c}; \theta_{dec})$. It enables auto-encoding training, which is crucial for efficiently finding good knowledge representations (See Section 2.2).

³Ideally it should condition on the partially constructed G at time i, but that makes it hard to do LSTM batch training and is beyond the scope of this work.

• A programmer that converts questions to programs and defines a distribution $P(\mathbf{p}|\mathbf{q}, G; \theta_{\text{prog}})$. It is conditioned on the knowledge storage G for code assistance [16] – before generating each token the programmer can query G for valid next tokens given a n-gram prefix, and therefore avoid writing invalid programs.

We use the CopyNet [9] architecture, which has copy [29] and attention [2] mechanisms. The programmer is also enhanced with a key-variable memory [16] for compositing semantics.

2.2 Optimization

Given an example (T, \mathbf{q}, a) from the training set, NGM maximizes the expected reward

$$O^{QA}(\theta_{\text{enc}}, \theta_{\text{prog}}) = \sum_{G} \sum_{\mathbf{p}} P(G|T; \theta_{\text{enc}}) P(\mathbf{p}|\mathbf{q}, G; \theta_{\text{prog}}) R(G, \mathbf{p}, a),$$
(2)

where the reward function $R(\cdot)$ returns 1 if executing **p** on *G* produces *a* and 0 otherwise. Since the training explores an exponentially large latent spaces, it is very challenging to optimize O^{QA} . To reduce the variance of inference we approximate the expectations with beam searches instead of sampling. The summation over all programs is approximated by summing over programs found by a beam search according to $P(\mathbf{p}|\mathbf{q}, G; \theta_{\text{prog}})$. For the summation over knowledge storages *G*, we first run beam search for each text piece based on $P(\mathbf{g}_i|\mathbf{t}_i, \mathbf{c}_i; \theta_{\text{enc}})$, and then sample a set of knowledge storages by independently sampling from the n-grams of each text piece. We further introduce two techniques to iteratively reduce and improve the search space:

Stabilized Auto-Encoding (AE) We add an auto-encoding objective to NGM, similar to the text summarization model proposed by Miao et al [19]. The auto-encoding objective can be optimized by variational inference [14, 23]:

$$O^{\text{VAE}}(\theta_{\text{enc}}, \theta_{\text{dec}}) = \mathbb{E}_{p(z|x;\theta_{\text{enc}})}[\log p(x|z;\theta_{\text{dec}}) + \log p(z) - \log p(z|x;\theta_{\text{enc}})], \tag{3}$$

where x is text, and z is the hidden discrete structure. However, it suffers from instability due to the strong coupling between encoder and decoder – the training of the decoder θ_{dec} relies solely on a distribution parameterized by the encoder θ_{enc} , which changes throughout the course of training. To improve the training stability, we propose to augment the decoder training with a more stable objective – predict the data x back from noisy partial observations of x, which are independent of θ_{enc} . More specifically, for NGM we force the knowledge decoder to decode from a fixed set of hidden sequences $z \in \mathbb{Z}^N(x)$, which includes all n-gram of length N that consist only words from text x:

$$O^{\text{AE}}(\theta_{\text{enc}}, \theta_{\text{dec}}) = \mathbb{E}_{p(z|x;\theta_{\text{enc}})}[\log p(x|z;\theta_{\text{dec}})] + \sum_{z \in \mathbf{Z}^{N}(x)} \log p(x|z;\theta_{\text{dec}}), \tag{4}$$

The knowledge decoder θ_{dec} converts knowledge tuples back to sentences and the reconstruction log-likelihoods approximate how informative the tuples are, which can be used as reward for the knowledge encoder. We also drop the KL divergence (last two terms in Equation 3) between language model p(z) and the encoder, since the z's are produced for NGM computations instead of human reading, and does not need to be in fluent natural language. Sequential Denoising Autoencoder [11].

Structure Tweaking (ST) NGM contains two discrete hidden variables – the knowledge storage G, and the program **p**. The training procedure only gets rewarded if these two representations agree on the symbols used to represent certain concept (e.g., "X is the producer of a movie Y"). To help exploring the huge search space more efficiently, we apply *structure tweak*, a procedure which is similar to code assist [16], but works in an opposite direction – while code assist uses the knowledge storage to inform the programmer, structure tweak adjusts the knowledge encoder to cooperate with an uninformed programmer. Together they allow the decisions in one part of

Algorithm 1 Structure tweak.

Input: knowledge storage G; statement $fv_1 \dots v_L$ from an uninformed programmer. **Initialize** $G' = \emptyset$ **if** $f(v_1 \dots v_L, G) \neq \emptyset$ or $f(v_1, G) = \emptyset$ **then return** Let $p = v_1 \dots v_m$ be the longest n-gram prefix/suffix matched in GLet G_p be the set of n-grams matching p. **for** $\mathbf{g} = s_1 \dots s_N \in G_p$ **do** Add $v_1 \dots v_m v_{m+1} s_{m+2} \dots s_N$ to G'**Output** tweaked n-grams G'.

the model to be influence by the decisions from other parts – similar to Gibbs sampling.

More specifically, during training the programmer always performs an extra beam search with code assist turned off. If the result programs lead to execution failure, the programs can be used to propose tweaked n-grams (Algorithm 1). For example, when executing Pref john journeyed on the knowledge storage in Table 2 matching the prefix john journeyed fails at symbol journeyed and returns empty result. At this point, journeyed can be used to replace inconsistent symbols in the partially matched n-grams (i.e. john to bedroom), and produces john journeyed bathroom. These tweaked tuples are then added into the replay buffer for the knowledge encoder (Appendix A.1.2), which helps it to adopt a vocabulary which is consistent with the programmer.

Now the whole model has parameters $\theta = [\theta_{enc}, \theta_{dec}, \theta_{prog}]$, and the training objective function is

$$O(\theta) = O^{AE}(\theta_{\text{enc}}, \theta_{\text{dec}}) + O^{QA}(\theta_{\text{enc}}, \theta_{\text{prog}})$$
(5)

Because the knowledge storage and the program are non-differentiable discrete structures, we optimize our objective by a coordinate ascent approach – optimizing the three components in alternation with REINFORCE [32]. See Appendix A.1.2 for detailed training update rules.

3 bAbI Reasoning Tasks

We apply the N-Gram Machine (NGM) to solve a set of text reasoning tasks in the Facebook bAbI dataset [30]. We first demonstrate that the model can learn to build knowledge storage and generate programs that accurately answer the questions. Then we show the scalability advantage of NGMs by applying it to longer stories up to 10 million sentences.

The Seq2Seq components are implemented as one-layer recurrent neural networks with Gated Recurrent Unit [5]. The hidden dimension and the vocabulary embedding dimension are both 8. We use beam size 2 for the knowledge encoder, sample size 5 for the knowledge store, and beam size 30 for the programmer. We take

| Sentences | Knowledge Tuples |
|------------------------------|------------------|
| Mary went to the kitchen | mary to kitchen |
| She picked up the milk | mary the milk |
| John went to the bedroom | john to bedroom |
| Mary journeyed to the garden | mary to garden |

Table 2: Example knowledge storage for bAbI tasks. To deal with coreference resolution we alway append the previous sentence as extra context to the left of the current sentence during encoding. assuming that variable V1 stores {mary} from previous executions. Executing the expression Pref V1 to returns a set of two symbols {kitchen, garden}. Similarly, executing PrefMax V1 to would instead produces {garden}.

a staged training procedure by first train with only the auto-encoding objective for 1k epochs, then add the question answering objective for 1k epochs, and finally add the structured tweak for 1k epochs. For all tasks, we set the n-gram length to 3.

3.1 Extractive bAbI Tasks

The bAbI dataset contains 20 tasks in total. We consider the subset of them that are extractive question answering tasks (as defined in Section1.1). Each task is learned separately. In Table 3, we report results on the test sets. NGM outperforms MemN2N [27] on all tasks listed. The results show that auto-encoding is essential to bootstrap learning– without auto-

| | T1 | T2 | T11 | T15 | T16 |
|--------------|-------|------|-------|-------|-------|
| MemN2N | 0.0 | 83.0 | 84.0 | 0.0 | 44.0 |
| QA | 0.7 | 2.7 | 0.0 | 0.0 | 9.8 |
| QA + AE | 70.9 | 55.1 | 100.0 | 24.6 | 100.0 |
| QA + AE + ST | 100.0 | 85.3 | 100.0 | 100.0 | 100.0 |

Table 3: Test accuracy on bAbI tasks with auto-encoding (AE) and structure tweak (ST)

encoding the expected rewards are near zero; but auto-encoding alone is not sufficient to achieve high rewards (See Section 2.2). Since multiple discrete latent structures (i.e. knowledge tuples and programs) need to agree with each other over the choice of their representations for QA to succeed, the search becomes combinatorially hard. Structure tweaking is an effective way to refine the search space – improving the performance of more than half of the tasks. Appendix A.2 gives detailed analysis of auto-encoding and structure tweaks.

3.2 Life-long bAbI

To demonstrate the scalability advantage of NGM we conduct experiments on question answering from large synthetic corpus. More specifically we generated longer bAbI stories using the open-source

script from Facebook⁴. We measure the answering time and answer quality of MemN2N [27]⁵ and NGM at different scales. The answering time is measured by the amount of time used to produce an answer when a question is given. For MemN2N, this is the neural network inference time. For NGM, because the knowledge storage can be built and indexed in advance, the response time is dominated by LSTM decoding.

Figure 2 compares query response time of MemN2N and NGM. We can see that MemN2N scales poorly – the inference time increases linearly as the story length increases. In comparison the answering time of NGM is not affected by story length. ⁶ To compare the answer quality at scale, we apply MemN2N and NGM to solve three life-long bAbI tasks (Task 1, 2, and 11). For each life-long task, MemN2N is run for 10 trials and the test accuracy of the trial with the best validation accuracy is used. For NGM, we use the same models trained on regular bAbI tasks. We compute the average and standard deviation of test accuracy

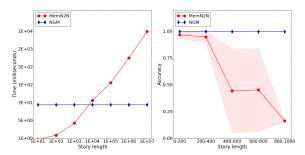


Figure 2: Scalability comparison. Story length is the number of sentences in each QA pair.

from these three tasks. MemN2N performance is competitive with NGM when story length is no greater than 400, but decreases drastically when story length further increases. On the other hand, NGM answering quality is the same for all story lengths. These scalability advantages of NGM are due to its "machine" nature – the symbolic knowledge storage can be computed and indexed in advance, and the program execution is robust on stories of various lengths.

4 Schema Induction from Wikipedia

We conduct experiments on the WIKIMOVIES dataset to test NGM's ability to induce an relatively simple schema from natural language text (Wikipedia) with only weak supervision (question-answer pairs), and correctly answer question from the constructed schema.

The WIKIMOVIES benchmark [21] consists of question-answer pairs in the domain of movies. It is designed to compare the performance of various knowledge sources. For this study we focus on the document QA setup, for which no predefined schema is given, and the learning algorithm is required to form an internal representation of the knowledge expressed in Wikipedia text in order to answer questions correctly. It consists of 17k Wikipedia articles about movies. These questions are created ensuring that they are answerable from the Wikipedia pages. In total there are more than 100,000 questions which fall into 13 general classes. See Table 4 for an example document and related questions. Following previous work [21] we split the questions into disjoint training, development and test sets with 96k, 10k and 10k examples, respectively.

4.1 Text Representation

The WIKIMOVIES dataset comes with a list of entities (movie titles, dates, locations, persons, etc.), and we use Stanford CoreNLP [18] to annotate these entities in text. Following previous practices in semantic parsing [6, 16] we leverage the annotations, and replaced named entity tokens with their tags for LSTM encoders, which significantly reduces the vocabulary size of LSTM models, and improves their generalization ability. Different than those of the bAbI tasks, the sentences in Wikipedia are generally very long, and their semantics cannot fit into a single tuple. Therefore, following the practices in [21], instead of treating a full sentence as a text piece, we treat each annotated entity (we call it the anchor entity) plus a small window of 3 words in front of it as a text piece. We expect this small window to encode the relationship between the central entity (i.e. the movie title of the Wikipedia page) and the anchor entity. So we skip annotated entities in front of the anchor entity

⁴https://github.com/facebook/bAbI-tasks

⁵https://github.com/domluna/memn2n

⁶The crossover of the two lines is when the story length is around 1000, which is due to the difference in neural network architectures – NGM uses recurrent networks while MemN2N uses feed-forward networks.

Example document: Blade Runner

Blade Runner is a 1982 American neo-noir dystopian science fiction film directed by Ridley Scott and starring Harrison Ford, Rutger Hauer, Sean Young, and Edward James Olmos. The screenplay, written by Hampton Fancher and David Peoples, is a modified film adaptation of the 1968 ...

Example questions and answers

Ridley Scott directed which films? Gladiator, Alien, Prometheus, Blade Runner, ... (19 films in total) What year was the movie Blade Runner released? 1982

What films can be described by android? Blade Runner, A.I. Artificial Intelligence

Table 4: Example document and question-answer pairs from the WikiMovies task.

| Annotated Text Windows(size=4): Blade Runner | Knowledge Tuples |
|---|---|
| is a [1982] DATE | [Blade Runner] when [1982] |
| film directed by [Ridley Scott] PERSON | [Blade Runner] director [Ridley Scott] |
| by and starring [Harrison Ford] PERSON | [Blade Runner] acted [Harrison Ford] |
| | |
| and starring and [Edward James Olmos] PERSON | [Blade Runner] acted [Edward James Olmos] |
| screenplay written by [Hampton Fancher] PERSON | [Blade Runner] writer [Hampton Fancher] |
| written by and [David Peoples] PERSON | [Blade Runner] writer [David Peoples] |
| Annotated Questions | Programs |
| [Ridley Scott] PERSON directed which films | Suff [Ridley Scott] director |
| What year was the movie [Blade Runner] MOVIE released | Pref [Blade Runner] when |
| What is movie written by [Hampton Fancher] PERSON | Suff [Hampton Fancher] writer |

Table 5: Annotated document and questions (left), and corresponding knowledge tuples and programs generated by NGM (right). We always append the tagged movie title ([Blade Runner]_{MOVIE}) to the left of text windows as context during LSTM encoding.

when creating the text windows. We also append the movie title as the context during encoding. Table 5 gives examples of the final document and query representation after annotation and window creation.

4.2 Experiment Setup

Each training example (T, \mathbf{q}, a) consists of T the first paragraph of a movie Wikipedia page; a question q from the WIKIMOVIES for which its answer a appears in the paragraph⁸. We applied the same staged training procedure as we did for the bAbI tasks, but use LSTMs with larger capacities (with 200 dimensions). 100 dimension GloVe embeddings [25] are used as the input layer. After training we apply knowledge encoder to all Wikipedia text with greedy decoding, and then aggregate all the ngrams into a single knowledge storage G^* . Then we apply programmer with G^* to every test question and greedy decode a program to execute and calculate F1 measure using the expected answers.

| Question Type | KB | IE | DOC | NGM | U.B. |
|--|------|------|-------------|------|------|
| Director To Movie | 0.90 | 0.78 | 0.91 | 0.90 | 0.91 |
| Writer To Movie | 0.97 | 0.72 | 0.91 | 0.85 | 0.89 |
| Actor To Movie | 0.93 | 0.66 | 0.83 | 0.77 | 0.86 |
| Movie To Director | 0.93 | 0.76 | 0.79 | 0.82 | 0.91 |
| Movie To Actors | 0.91 | 0.64 | 0.64 | 0.63 | 0.74 |
| Movie To Writer | 0.95 | 0.61 | 0.64 | 0.53 | 0.86 |
| Movie To Year | 0.95 | 0.75 | 0.89 | 0.84 | 0.92 |
| Avg (extractive) | 0.93 | 0.80 | 0.70 | 0.76 | 0.87 |
| Movie To Genre | 0.97 | 0.84 | 0.86 | 0.72 | 0.75 |
| Movie To Language | 0.96 | 0.62 | 0.84 | 0.68 | 0.74 |
| Movie To Tags | 0.94 | 0.47 | 0.48 | 0.43 | 0.59 |
| Tag To Movie | 0.85 | 0.35 | 0.49 | 0.30 | 0.59 |
| Movie To Ratings | 0.94 | 0.75 | 0.92 | - | - |
| Movie To Votes | 0.92 | 0.92 | 0.92 | - | - |
| Avg (non-extractive) | 0.93 | 0.75 | 0.66 | 0.36 | 0.42 |
| No schema design No data curation Scalable inference | | | $\sqrt[]{}$ | | |

4.3 Results

We compare NGM with other approaches with different knowledge representations [21]. **KB** is the least scal-

Table 6: Scalability and test accuracy on WikiMovie tasks.⁷U.B. is the recall upper bound for NGM, which assumes that the answer appears in the relevant text, and has been identified by certain named entity annotator.

⁷We calculate macro average, which is not weighted by the number of queries per type.

⁸To speedup training we only consider the first answer of a question if there are multiple answers to this question. E.g., only consider "Gladiator" for the question "Ridley Scott directed which films?"

able approach among all-needing human to provide both the schema and the contents of the structured knowledge. **IE** is more scalable populating the contents of the structured knowledge, using information extractors pre-trained by human annotated examples. **DOC** represents end-to-end deep models, which do not require any supervision other than question answer pairs, but are not scalable at answering time, because of the differentiable knowledge representations.

Table 6 shows the performance of different approaches. We separate the questions into two categories. The first category consists of questions which are extractive – assuming that the answer appears in the relevant Wikipedia text, and has been identified by Stanford CoreNLP⁹ named entity annotator. NGM performance is comparable to IE and DOC approaches, but there is still a gap from the KB approach. This is because the NGM learned schema might not be perfect – e.g., mixing writer and director as the same relation. The second category consists of questions which are not extractive (e.g., for IMDB rating or vote predictions, the answers never appear in the Wikipedia page.), or we don't have a good entity annotator to identify potential answers. Here we implemented simple annotators for genre and language which have 59% and 74% coverage respectively. We don't have a tag annotator, but the tags can be partially covered by other annotators such as language or genre. It remains as a challenging open question of how to expand NGM's capability to deal with non-extractive questions, and define text pieces without good coverage entity annotators.

5 Related Work

Training highly expressive discrete latent variable models on large datasets is a challenging problem due to the difficulties posed by inference [12, 23]–specifically the huge variance in the gradient estimation. Mnih et al[23] applies REINFORCE [32] to optimize a variational lower-bound of the data log-likelihood, but relies on complex schemes to reduce variance in the gradient estimation. We use a different set of techniques to learn N-Gram Machines, which are simpler and with less model assumptions. Instead of Monte Carlo integration, which is known for high variance and low data efficiency, we apply *beam search*. Beam search is very effective for deterministic environments with sparse reward [16, 10], but it leads to a search problem. At inference time, since only a few top hypotheses are kept in the beam, search could get stuck and not receive any reward, preventing learning. We solve this hard search problem by having 1) a stabilized auto-encoding objective to bias the knowledge encoder to more interesting hypotheses; and 2) a structural tweak procedure which retrospectively corrects the inconsistency among multiple hypotheses so that reward can be achieved.

The question answering part of NGM our model (Figure 3) is similar to the Neural Symbolic Machine (NSM) [16], which is a memory enhanced sequence-to-sequence model that translates questions into programs in λ -calculus [17]. The programs, when executed on a knowledge graph, can produce answers to the questions. Our work extends NSM by removing the assumption of a given knowledge bases or schema, and instead learns to generate storage by end-to-end training to answer questions.

6 Conclusion

We present an end-to-end trainable system for efficiently answering questions from large corpus of text. The system combines an text auto-encoding component for encoding the meaning of text into symbolic representations, and a memory enhanced sequence-to-sequence component that translates questions into programs. We show that the method achieves good scaling properties and robust inference on syntactic and natural language text. The system we present here illustrates how a bottleneck in knowledge management and reasoning can be by alleviated by end-to-end learning of a symbolic knowledge storage.

References

- Gabor Angeli, Melvin Jose Johnson Premkumar, and Christopher D. Manning. Leveraging linguistic structure for open domain information extraction. In ACL (1), pages 344–354. The Association for Computer Linguistics, 2015.
- [2] Dzmitry Bahdanau, Kyunghyun Cho, and Yoshua Bengio. Neural machine translation by jointly learning to align and translate. *arXiv preprint arXiv:1409.0473*, 2014.

⁹https://stanfordnlp.github.io/CoreNLP/

- [3] Steven Baker. Helping computers understand language. Official Google Blog, 2010.
- [4] Sergey Brin and Lawrence Page. The anatomy of a large-scale hypertextual web search engine. *Comput. Netw. ISDN Syst.*, 30(1-7):107–117, April 1998.
- [5] Junyoung Chung, Caglar Gulcehre, KyungHyun Cho, and Yoshua Bengio. Empirical evaluation of gated recurrent neural networks on sequence modeling. arXiv preprint arXiv:1412.3555, 2014.
- [6] Li Dong and Mirella Lapata. Language to logical form with neural attention. In Association for Computational Linguistics (ACL), 2016.
- [7] Xin Dong, Evgeniy Gabrilovich, Geremy Heitz, Wilko Horn, Ni Lao, Kevin Murphy, Thomas Strohmann, Shaohua Sun, and Wei Zhang. Knowledge vault: A web-scale approach to probabilistic knowledge fusion. In *Proceedings of the 20th ACM SIGKDD International Conference on Knowledge Discovery and Data Mining*, KDD '14, pages 601–610, New York, NY, USA, 2014. ACM.
- [8] David A. Ferrucci, Eric W. Brown, Jennifer Chu-Carroll, James Fan, David Gondek, Aditya Kalyanpur, Adam Lally, J. William Murdock, Eric Nyberg, John M. Prager, Nico Schlaefer, and Christopher A. Welty. Building watson: An overview of the deepqa project. *AI Magazine*, 31(3):59–79, 2010.
- [9] Jiatao Gu, Zhengdong Lu, Hang Li, and Victor OK Li. Incorporating copying mechanism in sequence-to-sequence learning. *arXiv preprint arXiv:1603.06393*, 2016.
- [10] Kelvin Guu, Panupong Pasupat, Evan Zheran Liu, and Percy Liang. From language to programs: Bridging reinforcement learning and maximum marginal likelihood. In ACL (1), pages 1051– 1062. Association for Computational Linguistics, 2017.
- [11] Felix Hill, Kyunghyun Cho, and Anna Korhonen. Learning distributed representations of sentences from unlabelled data. In *Proceedings of the 2016 Conference of the North American Chapter of the Association for Computational Linguistics: Human Language Technologies*, pages 1367–1377. Association for Computational Linguistics, 2016.
- [12] Geoffrey E. Hinton, Simon Osindero, and Yee-Whye Teh. A fast learning algorithm for deep belief nets. *Neural Comput.*, 18(7):1527–1554, July 2006.
- [13] Robin Jia and Percy Liang. Data recombination for neural semantic parsing. In Association for Computational Linguistics (ACL), 2016.
- [14] Diederik P. Kingma and Max Welling. Auto-encoding variational bayes. ICLR, 2014.
- [15] Ni Lao, Tom Mitchell, and William W Cohen. Random walk inference and learning in a large scale knowledge base. In *Proceedings of the Conference on Empirical Methods in Natural Language Processing*, pages 529–539. Association for Computational Linguistics, 2011.
- [16] Chen Liang, Jonathan Berant, Quoc Le, Kenneth D. Forbus, and Ni Lao. Neural symbolic machines: Learning semantic parsers on freebase with weak supervision. In *Proceedings of the* 55th Annual Meeting of the Association for Computational Linguistics (Volume 1: Long Papers), pages 23–33, Vancouver, Canada, July 2017. Association for Computational Linguistics.
- [17] P. Liang, M. I. Jordan, and D. Klein. Learning dependency-based compositional semantics. In Association for Computational Linguistics (ACL), pages 590–599, 2011.
- [18] Christopher D. Manning, Mihai Surdeanu, John Bauer, Jenny Finkel, Steven J. Bethard, and David McClosky. The Stanford CoreNLP natural language processing toolkit. In *Association for Computational Linguistics (ACL) System Demonstrations*, pages 55–60, 2014.
- [19] Yishu Miao and Phil Blunsom. Language as a latent variable: Discrete generative models for sentence compression. *the 2016 Conference on Empirical Methods in Natural Language Processing (EMNLP)*, 2016.
- [20] Tomas Mikolov, Ilya Sutskever, Kai Chen, Greg S Corrado, and Jeff Dean. Distributed representations of words and phrases and their compositionality. In C. J. C. Burges, L. Bottou, M. Welling, Z. Ghahramani, and K. Q. Weinberger, editors, *Advances in Neural Information Processing Systems* 26, pages 3111–3119. Curran Associates, Inc., 2013.
- [21] Alexander Miller, Adam Fisch, Jesse Dodge, Amir-Hossein Karimi, Antoine Bordes, and Jason Weston. Key-value memory networks for directly reading documents. *arXiv preprint arXiv:1606.03126*, 2016.

- [22] Tom M. Mitchell, William W. Cohen, Estevam R. Hruschka Jr., Partha Pratim Talukdar, Justin Betteridge, Andrew Carlson, Bhavana Dalvi Mishra, Matthew Gardner, Bryan Kisiel, Jayant Krishnamurthy, Ni Lao, Kathryn Mazaitis, Thahir Mohamed, Ndapandula Nakashole, Emmanouil Antonios Platanios, Alan Ritter, Mehdi Samadi, Burr Settles, Richard C. Wang, Derry Tanti Wijaya, Abhinav Gupta, Xinlei Chen, Abulhair Saparov, Malcolm Greaves, and Joel Welling. Never-ending learning. In *Proceedings of the Twenty-Ninth AAAI Conference on Artificial Intelligence, January 25-30, 2015, Austin, Texas, USA.*, pages 2302–2310, 2015.
- [23] Andriy Mnih and Karol Gregor. Neural variational inference and learning in belief networks. In Proceedings of the 31st International Conference on International Conference on Machine Learning - Volume 32, ICML'14, pages II–1791–II–1799. JMLR.org, 2014.
- [24] Arvind Neelakantan, Quoc V Le, and Ilya Sutskever. Neural programmer: Inducing latent programs with gradient descent. *arXiv preprint arXiv:1511.04834*, 2015.
- [25] Jeffrey Pennington, Richard Socher, and Christopher D. Manning. Glove: Global vectors for word representation. In *EMNLP*, 2014.
- [26] Tom Schaul, John Quan, Ioannis Antonoglou, and David Silver. Prioritized experience replay. In *International Conference on Learning Representations*, Puerto Rico, 2016.
- [27] Sainbayar Sukhbaatar, Jason Weston, Rob Fergus, et al. End-to-end memory networks. In *Advances in neural information processing systems*, pages 2440–2448, 2015.
- [28] Ilya Sutskever, Oriol Vinyals, and Quoc V Le. Sequence to sequence learning with neural networks. In Advances in neural information processing systems, pages 3104–3112, 2014.
- [29] Oriol Vinyals, Meire Fortunato, and Navdeep Jaitly. Pointer networks. In Advances in Neural Information Processing Systems, pages 2692–2700, 2015.
- [30] Jason Weston, Antoine Bordes, Sumit Chopra, Alexander M Rush, Bart van Merriënboer, Armand Joulin, and Tomas Mikolov. Towards ai-complete question answering: A set of prerequisite toy tasks. arXiv preprint arXiv:1502.05698, 2015.
- [31] Jason Weston, Sumit Chopra, and Antoine Bordes. Memory networks. *arXiv preprint arXiv:1410.3916*, 2014.
- [32] Ronald J Williams. Simple statistical gradient-following algorithms for connectionist reinforcement learning. *Machine learning*, 8(3-4):229–256, 1992.

A Supplementary Material

A.1 N-Gram Machines Details

A.1.1 Model Structure Details

Figure 3 shows the overall model structure of an n-gram machine.

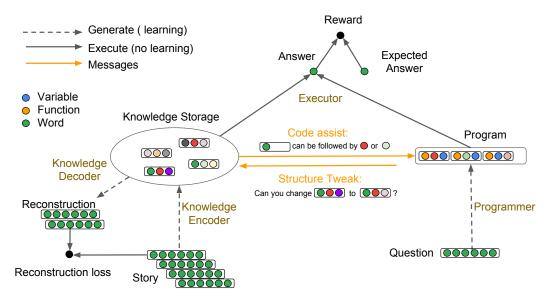


Figure 3: N-Gram Machine. The model contains two discrete hidden structures, the knowledge storage and the program, which are generated from the story and the question respectively. The executor executes programs against the knowledge storage to produce answers. The three learnable components, knowledge encoder, knowledge decoder, and programmer, are trained to maximize the answer accuracy as well as minimize the reconstruction loss of the story. Code assist and structure tweak help the knowledge encoder and programmer to communicate and cooperate with each other.

A.1.2 Optimization Details

The training objective function is

$$O(\theta) = O^{AE}(\theta_{\rm enc}, \theta_{\rm dec}) + O^{QA}(\theta_{\rm enc}, \theta_{\rm prog})$$
⁽⁶⁾

$$= \sum_{i} \sum_{\mathbf{g}_{i}} [\beta(\mathbf{g}_{i}) + P(\mathbf{g}_{i}|\mathbf{t}_{i}, \mathbf{c}_{i}; \theta_{enc})] \log P(\mathbf{t}_{i}|\mathbf{g}_{i}, \mathbf{c}_{i}; \theta_{dec})$$
(7)

$$+\sum_{j}\sum_{G}\sum_{\mathbf{p}}P(G|T;\theta_{\text{enc}})P(\mathbf{p}|\mathbf{q}^{(j)},G;\theta_{\text{prog}})R(G,\mathbf{p},a^{(j)})$$
(8)

where *i* is the index to text unit and *j* is the index to question answer pairs. $\beta(\mathbf{g}_i)$ is 1 if \mathbf{g}_i only contains tokens from \mathbf{t}_i and 0 otherwise.

For training stability and to overcome search failures, we augment this objective with experience replay [26], and the gradients with respect to each set of parameters are:

$$\nabla_{\theta_{\text{dec}}} O'(\theta) = \sum_{i} \sum_{\mathbf{g}_{i}} [\beta(\mathbf{g}_{i}) + P(\mathbf{g}_{i} | \mathbf{t}_{i}, \mathbf{c}_{i}; \theta_{\text{enc}})] \nabla_{\theta_{\text{dec}}} \log P(\mathbf{t}_{i} | \mathbf{g}_{i}, \mathbf{c}_{i}; \theta_{\text{dec}}), \tag{9}$$

$$\nabla_{\theta_{\text{enc}}} O'(\theta) = \sum_{i} \sum_{\mathbf{g}_{i}} [P(\mathbf{g}_{i} | \mathbf{t}_{i}, \mathbf{c}_{i}; \theta_{\text{enc}}) \log P(\mathbf{t}_{i} | \mathbf{g}_{i}, \mathbf{c}_{i}; \theta_{\text{dec}})$$
(10)

$$+ \mathcal{R}(\mathcal{G}'(\mathbf{g}_i)) + \mathcal{R}(\mathcal{G}(\mathbf{g}_i))] \nabla_{\theta_{enc}} \log P(\mathbf{g}_i | \mathbf{t}_i, \mathbf{c}_i; \theta_{enc}),$$
(11)

where

$$R(\mathcal{G}) = \sum_{j} \sum_{G \in \mathcal{G}} \sum_{\mathbf{p}} P(G|T; \theta_{\text{enc}}) P(\mathbf{p}|\mathbf{q}^{(j)}, G; \theta_{\text{prog}}) R(G, \mathbf{p}, a^{(j)})$$
(12)

is the total expected reward for a set of valid knowledge stores $\mathcal{G}, \mathcal{G}(\mathbf{g}_i)$ is the set of knowledge stores which contain the tuple \mathbf{g}_i , and $\mathcal{G}'(\mathbf{g}_i)$ is the set of knowledge stores which contains the tuple \mathbf{g}_i through tweaking.

$$\nabla_{\theta_{\text{prog}}} O'(\theta) = \sum_{j} \sum_{G} \sum_{\mathbf{p}} \left[\alpha I \left[\mathbf{p} \in \mathcal{B}^{(j)} \right] + P(\mathbf{p} | \mathbf{q}^{(j)}, G; \theta_{\text{prog}}) \right]$$
(13)

$$P(G|T;\theta_{\text{enc}})R(G,\mathbf{p},a^{(j)})\nabla_{\theta_{\text{prog}}}\log P(\mathbf{p}|\mathbf{q}^{(j)},G;\theta_{\text{prog}}),\tag{14}$$

where $\mathcal{B}^{(j)}$ is the experience replay buffer for $\mathbf{q}^{(j)}$. $\alpha = 0.1$ is a constant. During training, the program with the highest weighted reward (i.e. $P(G|T; \theta_{enc})R(G, \mathbf{p}, a^{(j)})$) is added to the replay buffer.

A.2 Details of bAbI Tasks

A.2.1 Details of auto-encoding and structured tweak

To illustrate the effect of auto-encoding, we show in Figure 4 how informative the knowledge tuples are by computing the reconstruction log-likelihood using the knowledge decoder for the sentence "john went back to the garden". As expected, the tuple (john went garden) is the most informative. Other informative tuples include (john the garden) and (john to garden). Therefore, with auto-encoding training, useful hypotheses have large chance to be found by a small knowledge encoder beam size (2 in our case).

Figure 4: Visualization of the knowledge decoder's assessment of how informative the knowledge tuples are. Yellow means high and red means low.




Table 7 lists sampled knowledge storages learned with different objectives and procedures. Knowledge storages learned with auto-encoding are much more informative compared to the ones without. After structure tweaking, the knowledge tuples converge to use more consistent symbols – e.g., using went instead of back or travelled. Our experiment results show the tweaking procedure can help NGM to deal with various linguistic phenomenons such as singular/plural ("cats" vs "cat") and synonyms ("grabbed" vs "got"). More examples are included in the supplementary material A.2.2.

| QA | QA + AE | QA + AE + ST |
|-------------------|-------------------------|-------------------------|
| went went went | daniel went office | daniel went office |
| mary mary mary | mary <u>back</u> garden | mary <u>went</u> garden |
| john john john | john back kitchen | john went kitchen |
| mary mary mary | mary grabbed football | mary got football |
| there there there | sandra got apple | sandra got apple |
| cats cats cats | cats afraid wolves | cat afraid wolves |
| mice mice mice | mice afraid wolves | mouse afraid wolves |
| is is cat | gertrude is cat | gertrude is cat |

Table 7: Sampled knowledge storage with question answering (QA) objective, auto-encoding (AE) objective, and structure tweak (ST) procedure. Using AE alone produces similar tuples to QA+AE. The differences between the second and the third column are underlined.

A.2.2 Model generated knowledge storages and programs for bAbI tasks

The following tables show one example solution for each type of task. Only the tuple with the highest probability is shown for each sentence.

| Story | Knowledge Storage |
|--|--|
| Daniel travelled to the office. John moved to the bedroom. Sandra journeyed to the hallway. Mary travelled to the garden. John went back to the kitchen. Daniel went back to the hallway. | Daniel went office John went bedroom Sandra went hallway Mary went garden John went kitchen Daniel went hallway |
| Question | Program |
| Where is Daniel? | PrefMax Daniel went |

Table 8: Task 1 Single Supporting Fact

Table 9: Task 11 Basic Coreference

| Story | Knowledge Storage |
|--|---|
| John went to the bathroom. After that he went back to the hallway. Sandra journeyed to the bedroom After that she moved to the garden | John went bathroom John he hallway Sandra Sandra bedroom Sandra she garden |
| Question | Program |
| Where is Sandra? | PrefMax Sandra she |
| | |

Table 10: Task 15 Basic Deduction

| Story | Knowledge Storage |
|---|---|
| Sheep are afraid of cats. Cats are afraid of wolves. Jessica is a sheep. Mice are afraid of sheep. Wolves are afraid of mice. Emily is a sheep. Winona is a wolf. Gertrude is a mouse. | Sheep afraid cats Cat afraid wolves Jessica is sheep Mouse afraid sheep Wolf afraid mice Emily is sheep Winona is wolf Gertrude is mouse |
| Question | Program |
| What is Emily afraid of? | Pref Emily is Pref V1 afraid |

Table 11: Task 16 Basic Induction

| Story | Knowledge Storage |
|---------------------|-------------------|
| Berhard is a rhino. | Bernhard a rhino |
| Lily is a swan. | Lily a swan |
| Julius is a swan. | Julius a swan |
| Lily is white. | Lily is white |
| Greg is a rhino. | Greg a rhino |
| Julius is white. | Julius is white |
| Brian is a lion. | Brian a lion |
| Bernhard is gray. | Bernhard is gray |
| Brian is yellow. | Brian is yellow |
| Question | Program |
| What color is Greg? | Pref Greg a |
| C | Suff V1 a |
| | Pref V2 is |