X-rays from Radio Millisecond Pulsars

Slavko Bogdanov¹

¹Columbia Astrophysics Laboratory, Columbia University, 550 West 120th Street, New York, NY 10027, USA email: slavko@astro.columbia.edu

Abstract. The Galactic population of rotation-powered (aka radio) millisecond pulsars (MSPs) exhibits diverse X-ray properties. Energetic MSPs show pulsed non-thermal radiation from their magnetospheres. Eclipsing binary MSPs predominantly have X-ray emission from a pulsar wind driven intra-binary shock. Typical radio MSPs emit X-rays from their heated magnetic polar caps. These thermally emitting MSPs offer the opportunity to place interesting constraints on the long sought after dense matter equation of state, making them important targets of investigation of the recently deployed Neutron Star Interior Composition Explorer (NICER) X-ray mission.

Keywords. stars: neutron — X-rays: stars — dense matter — equation of state

1. Introduction

Rotation-powered MSPs were first identified as X-ray sources with ROSAT by Becker & Trümper (1993). Subsequent studies with ROSAT, BeppoSAX, RXTE, and ASCA in the 1990's were limited to a handful of the most luminous or nearest MSPs (see, e.g., Becker & Trümper 1999 and references therein). The launch of Chandra and XMM-Newton in 1999 enabled a quantum leap in our understanding of the X-ray emission properties of radio MSPs. A number of sensitive timing and spectroscopic studies of nearby MSPs in the field of the Galaxy have been carried out with XMM-Newton (e.g., Webb et al. 2004; Kuiper et al. 2004; Zavlin 2006; Bogdanov & Grindlay 2009; Bogdanov 2013; Spiewak et al. 2016). The superb angular resolution of Chandra has made possible complementary studies of globular clusters, where MSPs are abundant and can be studied efficiently in large numbers via deep exposures. To date, X-rays have been detected from numerous radio MSPs in the globular clusters 47 Tuc (see Fig. 1 and Bhattacharya et al. 2017), NGC 6397 (Bogdanov et al. 2010), M28 (Bogdanov et al. 2011a), M4 (Bassa et al. (2004)), M30 (Ransom et al. 2004), M71 (Elsner et al. 2008), Terzan 5 (Bogdanov 2008) and NGC 6752 (Forestell et al. 2014). These studies have established that radio MSPs tend to be relatively low luminosity X-ray emitters $(L_X \lesssim 10^{32} \text{ erg s}^{-1})$ in the soft X-ray band (0.1–10 keV) aside from three notable exceptions. The wealth of observational information collected over the past two decades has revealed that MSPs can be grouped into three broad categories based on the dominant X-ray production mechanism: i) non-thermal pulsed emission from the magnetosphere; ii) orbitally modulated emission from an intra-binary shock; iii) thermal emission from the magnetic polar caps. Herein, I provide a brief summary of the observational information gathered in X-rays on these categories of rotation-powered MSPs thus far and discuss future prospects.

2. The X-ray Properties of Rotation-powered MSPs

2.1. Non-thermal Pulsed X-ray Emission

Of the dozens of radio MSPs detected in X-rays to date, only three exhibit narrow pulses (Fig. 2) with power-law spectra: PSRs B1821-24, B1937+21, and J0218+4232 (see, e.g.,




Figure 1. A deep *Chandra* ACIS-S 0.3–8 keV image of the core of the globular cluster 47 Tuc. The 1" radius circles are centered on the 22 known radio MSPs in this cluster, all of which have faint X-ray counterparts. See Bhattacharya et al. (2017) for further details.

Zavlin 2007 and references therein), which happen to be the most energetic, youngest, and with the highest magnetic fields at the light cylinder. The non-thermal pulsed X-rays are likely generated by the same process as in young ordinary pulsars, namely, relativistic particles accelerated in the pulsar magnetosphere. Most recently, timing observations with NuSTAR have shown that the same pulsed emission extends well into the hard X-ray band, up to at least ~ 50 keV for PSR B1821-24 (Gotthelf & Bogdanov 2017), with no evidence of a spectral break or turnover.

2.2. Intra-binary Shock Emission

High-energy radiation due to a shock driven by the interaction of the pulsar wind with material from a close companion star had been predicted for eclipsing binary MSP systems (e.g., Arons & Tavani 1993) a decade before it was conclusively observed (Stappers et al. 2003; Bogdanov et al. 2005). Since then, it has been determined that some "black widow" and all "redback" MSP binaries show hard non-thermal X-ray emission with $\approx 10^{31-32}$ erg s⁻¹ (0.1–10 keV) and characteristic orbital phase dependence of the flux (e.g., Bogdanov et al. 2011b; Bogdanov et al. 2014; Gentile et al. 2014; Tendulkar et al. 2014; see also contribution by M. S. E. Roberts in this volume). Detailed modeling of this shock emission can, in principle, serve as a powerful diagnostic of rotaion-powered MSP winds and collisionless shocks (Romani & Sanchez 2016; Wadiasingh et al. 2017).

2.3. Surface Thermal X-ray Emission

The majority of known rotation-powered MSPs fall in the category of thermally-emitting X-ray sources. They exhibit broad X-ray pulsations (Fig. 3) with soft blackbody-like spectra and X-ray luminosity $\leq 10^{31}$ erg s⁻¹ (e.g., Zavlin & Pavlov 1998; Zavlin 2006), reaching down to $\sim 10^{29}$ erg s⁻¹ (Pavlov et al. 2007; Swiggum et al. 2017). This emission appears

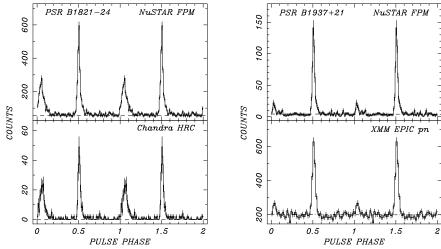


Figure 2. Non-thermal X-ray pulsations of the two most energetic radio MSPs, PSRs B1821–24 (*left*) and B1937+21 (*right*), in the hard (*top*) and soft (*bottom*) X-ray bands. Two rotational cycles are shown for clarity. Figure adapted from Gotthelf & Bogdanov (2017).

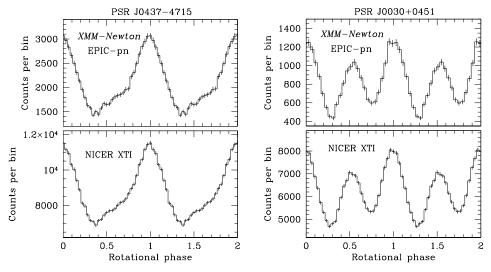


Figure 3. Thermal X-ray pulsations (0.3–2 keV) from two of the nearest MSPs, PSRs J0437–4715 (*left*) and J0030+0451 (*right*), from *XMM-Newton* data (top) and from a preliminary analysis of NICER XTI data (*bottom*) presented here courtesy of the NICER team.

to be localized in regions much smaller than the whole stellar surface and likely originates from the magnetic polar caps of the MSP, which are heated by a return flow of relativistic particles from the open field line region (see, e.g., Harding & Muslimov 2002). Thermal emission from neutron stars is of great interest since photons emitted from the surface carry valuable information about the stellar compactness, i.e., the mass and radius. By measuring the mass-radius relation of several neutron stars to $\lesssim 10\%$ it is possible to set strong constraints on the state of cold matter at densities exceeding those of atomic nuclei (e.g., Hebeler et al. 2013). As part of its core science program, NASA's NICER X-ray timing mission (see Arzoumanian et al. 2014 and contribution by P. S. Ray in this volume), which was deployed in June of 2017, will target several of the nearest thermally emitting rotation-powered MSPs in very deep exposures. Applying sophisticated models,

which take into account all practically important general and special relativistic effects, rotation-induced oblateness of the star, neutron star atmospheric emission properties, and geometric configuration, to the X-ray pulse profiles of these radio MSPs is expected to produce a $\sim 5\%$ measurement of the neutron star radius (see, e.g., Miller & Lamb 2015; Özel et al. 2016).

3. Future Prospects

To date, all detections of pulsed X-ray emission from rotation-powered MSPs have relied on previous determination of the pulsar spin period at radio wavelengths. With the future generation of high-throughput X-ray observatories such as ATHENA and Lynx it will be possible to undertake the first systematic sensitive blind pulsation searches that may uncover many previously unknown nearby field and globular cluster rotation-powered MSPs. This approach has the promise to yield a more complete census of MSPs, since it has recently come to light that some MSPs are undetectable in the radio due to faintness or perpetual eclipses.

References

Arons, J., & Tavani, M. 1993, ApJ, 403, 249

Arzoumanian, Z., Gendreau, K. C., Baker, C. L., et al. 2014, SPIE, 9144E, 20

Becker, W., & Trümper, J. 1993, Nature, 365, 528

Becker, W., & Trümper, J. 1999, A&A, 341, 803

Bhattacharya, S., 2017, MNRAS, in press (arXiv: 1709.01807)

Bogdanov, S., Esposito, P., Crawford, F., III, et al., 2014, ApJ, 781, 6

Bogdanov, S., & Grindlay, J. E., 2009, ApJ, 703, 1557

Bogdanov, S., Grindlay, J. E., & van den Berg, M. 2005, ApJ, 630, 1029

Bogdanov, S., van den Berg, M., Servillat, M., et al., 2011, ApJ, 730, 81

Bogdanov, S., Archibald, A. M., Hessels, J. W. T., et al. 2011, ApJ, 742, 97

Bogdanov, S., van den Berg, M., Heinke, C. O., et al., 2010, ApJ, 709, 241

Bogdanov, S., 2008, PhD Thesis, Harvard University

Bogdanov, S., 2013, ApJ, 762, 96

Elsner, R. F., Heinke, C. O., Cohn, H. N., et al., 2008, ApJ, 687, 1019

Forestell, L. M., Heinke, C. O., Cohn, H. N., et al., 2014, MNRAS, 441, 757

Gentile, P. A., Roberts, M. S. E., McLaughlin, M. A., 2014, ApJ, 783, 69

Gotthelf, E. V., & Bogdanov, S., 2017, ApJ, 845, 159

Harding, A. K., & Muslimov, A. G., 2002, 568, 862

Hebeler, K., Lattimer, J. M., Pethick, C. J., & Schwenk, A., 2013, ApJ, 773, 11

Kuiper, L., Hermsen, W., Stappers, B. 2004, AdSpR, 33, 507

Miller, M. C., & Lamb, F. K., 2015, ApJ, 808, 31

Özel, F., Psaltis, D., Arzoumanian, Z., Morsink, S, Bauöck, M., 2016, ApJ, 832, 92

Pavlov, G. G., Kargaltsev, O., Garmire, G. P., Wolszczan, A. 2007, ApJ, 664, 1072

Ransom, S. M., Stairs, I. H., Backer, D. C., et al., 2004, ApJ, 604, 328

Romani, R. W., & Sanchez, N., 2016, $ApJ,\,826,\,7$

Spiewak, R., Kaplan, D. L., Archibald, A., et al., 2016, ApJ, 822, 37

Stappers, B. W., Gaensler, B. M., Kaspi, V. M., et al., 2003, Science, 299, 1372

Swiggum, J. K., Kaplan, D. L., McLaughlin, M. A., et al. 2017, ApJ, 847, 25

Tendulkar, S. P., Yang, C., An, H., et al., 2014, ApJ, 791, 77

Wadiasingh, Z., Harding, A. K., Venter, C., Böttcher, M., Baring, M. G., 2017, ApJ, 839, 80

Webb, N. A., Olive, J. -F., & Barret, D. 2004, A&A, 417, 181

Zavlin, V. E., & Pavlov, G. G., 1998, $A \mathcal{C}A$, 329, 583

Zavlin, V. E. 2006, ApJ, 638, 951

Zavlin, V. E. 2007, Ap&SS, 308, 297