Isotopic fractionation in interstellar molecules

Kenji Furuya¹

¹Center for Computational Sciences, University of Tsukuba, 1-1-1 Tennoudai, 305-8577 Tsukuba, Japan

email: furuya@ccs.tsukuba.ac.jp

Abstract. The level of isotopic fractionation in molecules provides insights into their formation environments and how they formed. In this article, we review hydrogen and nitrogen isotopic fractionation in low-mass star-forming regions. Interstellar molecules are significantly enriched in deuterium. The importance of the nuclear spin states of light species on deuterium fractionation and the usefulness of singly and doubly deuterated molecules as chemical tracers are discussed. Observations have revealed that molecules in prestellar cores are enriched in or depleted in ¹⁵N depending on molecules. Compared with deuterium fractionation chemistry, our understanding of ¹⁵N fractionation chemistry is not well established. We briefly discuss potential ¹⁵N fractionation routes, i.e., isotopic-exchange reactions and isotopic selective photodissociation of N₂. In addition, the selective freeze-out of ¹⁵N atoms onto dust grains around the transition between N atoms and N₂ is discussed as a potential mechanism that causes the depletion of ¹⁵N in the gas phase.

Keywords. Astrochemistry, ISM: abundances, ISM: molecules, star: formation

1. Introduction

More than 150 different molecules have been detected in the interstellar medium (ISM). One of the significant features in interstellar molecules is that their isotope ratios for a given element, such as the D/H ratio, the $^{14}N/^{15}N$ ratio, and the $^{12}C/^{13}C$ ratio, significantly (up to several orders of magnitude for hydrogen and up to a factor of a few for nitrogen and carbon) deviate from their elemental abundance ratios. This is called isotopic fractionation. The level of isotopic fractionation in molecules depends on their formation environments and how they formed. Then isotope ratios in molecules have been widely used as tracers of physical and chemical conditions in the ISM. Primitive solar system materials, such as comets, also show isotopic fractionation (e.g., Mumma & Charnley 2011; Altwegg et al. 2015). By comparing isotope ratios in the interstellar materials and those in the solar system materials, their possible chemical link has been discussed (e.g., Caselli & Ceccarelli 2012; Cleeves et al. 2014; Furuya et al. 2017).

Isotopic fractionation in the ISM can be driven by a couple of mechanisms: isotopicexchange reactions in the gas phase, isotope selective UV photodissociation, and grain surface reactions. In addition to the local processes, the elemental abundance ratios depend on the galactocentric distance and are not constant with time, because of stellar nucleosynthesis over time (e.g., Wilson 1999). Then one should be careful about differences in elemental abundances when comparing the isotope fractionation ratios in different objects, for example cometary material versus interstellar material.

In this paper, we briefly review deuterium fractionation and nitrogen isotope fractionation in low-mass star-forming regions. Due to limitations of space, we mostly focus on basic processes of deuterium fractionation, including the nuclear spin chemistry of H_2

Kenji Furuya

(Section 2) and what information can be extracted from observationally derived deuterium fractionation ratios (Section 3). Nitrogen isotope fractionation is discussed in Section 4. More comprehensive reviews can be found in e.g., Caselli & Ceccarelli (2012), Bergin (2014), Ceccarelli et al. (2014), and Willacy et al. (2015).

2. Deuterium fractionation chemistry in star-forming regions

2.1. Deuterium fractionation mechanisms

Star formation takes place in molecular clouds. Molecular clouds are formed from diffuse atomic gas by gravitational collapse or by accretion caused by shock waves (e.g., Dobbs et al. 2014, Inutsuka et al. 2015). During the formation of molecular clouds, chemical transition from atomic hydrogen to H₂ occurs through recombination of H atoms on grain surfaces (e.g., Vidali 2013). The elemental abundance of deuterium with respect to hydrogen is $[D/H]_{elem} = 1.5 \times 10^{-5}$ in the local ISM (Linsky 2003). Chemical transition of atomic deuterium to HD occurs through the gas-phase reaction between D⁺ and H₂ and the grain surface reaction between H and D atoms (Watson 1973). Because HD is much less abundant than H₂, HD needs a higher column density of the ISM gas for self-shielding. Then the transition from D atoms to HD resides deeper into the cloud, compared to the H I/H₂ transition (van Dishoeck & Black 1986).

In molecular clouds and prestellar cores, hydrogen and deuterium are primary in H_2 and HD, respectively. Deuterium fractionation can be understood as the process that distributes deuterium in HD to other species. Deuterium fractionation in the gas phase is mainly triggered by isotope exchange reactions (e.g., Watson et al. 1976);

$$\mathrm{H}_{3}^{+} + \mathrm{HD} \rightleftharpoons \mathrm{H}_{2}\mathrm{D}^{+} + \mathrm{H}_{2}. \tag{2.1}$$

At a typical temperature of molecular clouds, ~ 10 K, the backward reaction is inefficient due to the endothermicity (but see below) and thus H_2D^+ becomes abundant with time with respect to H_3^+ . Since H_3^+ plays a central role in the production of various gaseous molecules (Herbst & Klemperer 1973), the deuterium enrichment in H_3^+ is transfered to other gaseous molecules. For example, the N_2D^+/N_2H^+ abundance ratio is >0.01 in prestellar cores (e.g., Crapsi et al. 2005). Even doubly and triply deuterated molecules, such as D_2CO and ND_3 , have been detected (e.g., Bacmann et al. 2003, Roueff et al. 2005). With increasing temperature, the rate of the backward reaction becomes significant, and thus deuterium fractionation becomes less efficient.

The enrichment of deuterium in H_3^+ leads to the increased atomic D/H ratio in the gas phase, since D atoms are formed via dissociative recombination of deuterated H_3^+ . The main components of interstellar ices, such as water, ammonia, methanol, and their deuterated forms, are formed via sequential hydrogenation/deuteration of atoms and molecules on dust grain surfaces (Hama & Watanabe 2013; Linnartz et al. 2015 for recent reviews). Then deuteration levels of icy molecules reflect the increased atomic D/H ratio in the gas phase (e.g., Tielens 1983; Brown & Millar 1989). Summary of the deuterium fractionation chemistry is shown in Figure 1.

On the other hand, H_2D^+ can further react with HD to form D_2H^+ and D_3^+ (e.g., Roberts et al. 2003; Vastel et al. 2004);

$$H_2D^+ + HD \rightleftharpoons D_2H^+ + H_2, \qquad (2.2)$$

$$D_2H^+ + HD \rightleftharpoons D_3^+ + H_2, \qquad (2.3)$$

Since D_3^+ is the end product of a series of Reactions (2.1)-(2.3) and does not react with HD, D_3^+ can be more abundant than H_3^+ in extreme conditions (complete depletion of

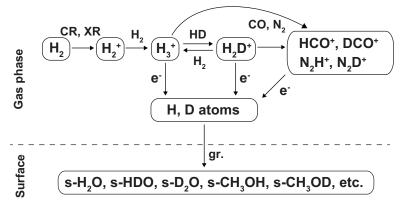


Figure 1. Summary of the main deuterium fractionation pathways of gas and icy molecules driven by Reaction (2.1). "gr." indicates adsorption of gas-phase species onto a grain surface followed by subsequent surface reactions. "s-X" indicates species X on a grain surface. In extreme condition, where most neutrals are frozen out and the H₂ OPR is lower than $\sim 6 \times 10^{-4}$, multiply deuterated H₃⁺, D₂H⁺ and D₃⁺, become more abundant than H₃⁺. Multiply deuterated H₃⁺ is not shown in this figure for simplicity (see e.g., Walmsley et al. 2004 for more information).

heavy elements, see e.g., Walmsley et al. 2004 and Ceccarelli & Dominik 2005). Other deuterium isotopic exchange reactions, such as $CH_3^+ + HD$, become more important than the H_2D^+ chemistry at warm temperatures ($\gtrsim 50$ K, e.g., Millar et al. 1989; Roueff et al. 2013), because of their higher exothermicity.

2.2. Ortho-to-para ratio of H_2

In addition to temperature, the level of deuterium fractionation depends on various parameters. Freeze-out of neutral species, such as CO and atomic oxygen, onto dust grains (i.e., ice formation) enhances deuterium fractionation, because the neutral species are the main destroyers of deuterated H_3^+ (e.g., Lepp et al. 1987). The rate of Reaction (2.1) in the backward direction strongly depends on the ortho-to-para ratios (OPRs) of H_2 and H_2D^+ (and also H_3^+). H_2 and H_2D^+ have two nuclear spin state isomers, the ortho-form and the para-form. For the ground states, $o-H_2$ and $o-H_2D^+$ have higher internal energy than their corresponding para forms by 170 K and 87 K, respectively, which are much higher than the typical temperature in molecular clouds (10-20 K). Since the high internal energy helps to overcome the endothermicity of the backward reaction, deuterium fractionation becomes less efficient as the ortho forms become abundant (e.g., Pagani et al. 1992; Gerlich et al. 2002; Flower et al. 2006; Hugo et al. 2009). The left panel of Figure 2 shows the steady-state H_2D^+/H_3^+ ratio as functions of gas temperature, varying the H_2 OPR. The steady-state H_2D^+/H_3^+ ratio is roughly in inverse proportion to the H₂ OPR at given temperature. It should also be noted that at ≤ 20 K, H₂ rather than CO is the key regulator of the H₂D⁺ chemistry as long as OPR(H₂) $\gtrsim 40x(CO)$, where x(CO) is the CO abundance with respect to hydrogen nuclei (Furuya et al. 2015). Then detailed understanding of the H_2 OPR is required for understanding the deuterium chemistry.

The H_2 OPR in molecular clouds and cores is not well-constrained; it requires detailed physical and chemical modeling to estimate the H_2 OPR from observations of molecules other than H_2 in cold clouds and cores. Observational studies in literature consistently suggest the H_2 OPR is lower than unity. (e.g., Pagani et al. 2009, 2011; Brünken et al. 2014; Le Gal et al. 2014).

Theoretically, the H_2 OPR in the ISM is determined by the competition between the

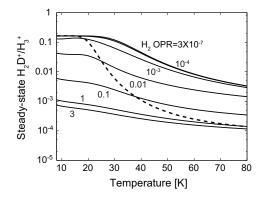


Figure 2. The steady-state H_2D^+/H_3^+ ratio at given H_2 OPR in the range of 3×10^{-7} -3 as functions of gas temperature (see Appendix of Furuya et al. 2015 for more information). In the black dotted line, H_2 OPR is assumed to be in thermal equilibrium. CO and electron abundances with respect to hydrogen nuclei are set to be 10^{-4} and 10^{-8} , respectively.

 H_2 formation on grain surfaces and the ortho-para spin conversion in the gas phase via the proton exchange reactions between H_2 and H^+ (or H_3^+) (Gerlich 1990; Le Bourlot 1991; Honvault et al. 2011). H_2 molecules form on grain surfaces with the statistical OPR of three (Watanabe et al. 2010). The o-p conversion in the gas phase reduces the H_2 OPR to be the thermal equilibrium (TE) value of $9 \exp(-170/T_{gas})$ (Gerlich 1990). Laboratory experiments have found that the o-p spin conversion also occurs on grain surfaces in a laboratory timescale (Watanabe et al. 2010; Ueta et al. 2016). It is not trivial to quantify the effect of the o-p conversion on surfaces in the ISM, because of the uncertainties of the o-p conversion rates and the residence time of H_2 on surfaces (see e.g., Hincelin et al. 2015 for the latter). We do not consider the o-p conversion on a surface in the following discussions.

In astrochemical simulations, it has been generally assumed that hydrogen is already locked in H_2 at the beginning of the simulations, and the focus is placed on the subsequent molecular evolution. In this approach, the initial H_2 OPR is treated as a free parameter, due to the lack of observational constraints. The resultant deuteration ratio of molecules in the simulations strongly depends on the initial H_2 OPR, since the time it takes for the H_2 OPR to reach steady state is longer than the free-fall timescale and the freeze-out timescale (e.g., Flower et al. 2006; Kong et al. 2015). Furuya et al. (2015) studied the evolution of the H_2 OPR in forming molecular clouds from diffuse atomic gas. They found that at the H I/H₂ transition, the H_2 OPR is already lower than the statistical value of three by a factor of 10 or even more, because the timescale of the o-p conversion in the gas phase is shorter than the timescale of H_2 formation. The exact value, however, depends on physical environments, gas-phase abundances of heavy metals (e.g., sulfur), and the PAH chemistry. More studies of the transition from atomic gas to H_2 gas (i.e., molecular cloud formation) are required for better understanding of the initial H_2 OPR.

Whatever the initial H_2 OPR is, the H_2 OPR approaches the steady-state value with time. The steady-state H_2 OPR is given as follows (Le Bourlot 1991; Furuya et al. 2015):

$$OPR(H_2)_{st} = \frac{9\exp(-170/T_{gas}) + b_o \tau_{o \to p}/\tau_{H_2}}{1 + (1 - b_o)\tau_{o \to p}/\tau_{H_2}},$$
(2.4)

where b_o is the branching ratio to form o-H₂ for H₂ formation on grain surfaces (0.75, Watanabe et al. 2010). $\tau_{o\rightarrow p}$ is the spin conversion timescale from o-H₂ to p-H₂ via the proton exchange reactions in the gas phase, while τ_{H_2} is the formation timescale of H₂ on grain surfaces. The important point here is that there is a critical temperature under which the steady state H₂ OPR is larger than the TE value (see e.g., Fig. 1 of Faure et al. 2013); the critical temperature is 20 K for typical molecular clouds, where $\xi_{\rm CR}/n_{\rm gas}$ is around 10^{-21} cm³ s⁻¹, and it becomes lower with decreasing $\xi_{\rm CR}/n_{\rm gas}$. Below the critical temperature, the steady state H₂ OPR is given by $b_o \tau_{o \to p}/\tau_{\rm H_2}$, that is a function of $\xi_{\rm CR}/n_{\rm gas}$. At $T_{\rm gas} = 10$ K and $\xi_{\rm CR}/n_{\rm gas} = 10^{-21}$ cm³ s⁻¹, the steady state H₂ OPR is ~10⁻³, i.e., much higher than the TE value of ~10⁻⁷ (e.g., Flower et al. 2006). Note that the enhanced H₂ OPR affects the H₂D⁺ OPR thorough the non-reactive collision between H₂ and H₂D⁺ (e.g., Pagani et al. 1992; Gerlich et al. 2002). This is the reason why the H₂D⁺ OPR is a good tracer of the H₂ OPR (Brünken et al. 2014; Harju et al. 2017).

3. What can we learn from deuteration of icy molecules?

In this section, we discuss what information can be extracted from deuteration of icy molecules. The reason why we focus on ices is that bulk ice mantle compositions preserve the past physical and chemical conditions which the materials experienced. Deuteration measurements of the ISM ices rely heavily on the gas observations toward inner warm ($\gtrsim 150$ K) regions in the deeply embedded protostars, where all ices have sublimated. High temperature gas-phase chemistry after ice sublimation could alter the original composition, but the chemical timescale is much longer ($\sim 10^5$ yr for the ionization rate of H₂ of 10^{-17} s⁻¹) than the infalling timescale of the warm gas onto the central star if the spherical collapse is assumed (e.g., Charnley et al. 1997; Aikawa et al. 2012; Taquet et al. 2014; Wakelam et al. 2014). Then the composition of the warm gas is most likely dominated by the ice composition, which was established in the cold prestellar stages.

3.1. Singly deuterated molecules

Ice formation in star-forming regions can be roughly divided into two stages (i.e., ice mantles have two layered structure in terms of their molecular compositions) as revealed by infrared ice observations (e.g., Pontoppidan 2006; Öberg et al. 2011); in the early stage, H₂O-dominated ice layers are formed. In the later stage, at higher extinction and density, the catastrophic CO freeze out happens, and ice layers which consist of CO and its hydrogenated species (H₂CO and CH₃OH) are formed.

Observations toward deeply embedded low mass protostars have revealed that the level of methanol deuteration, in particular the CH₃OD/CH₃OH ratio, is much higher than the HDO/H₂O ratio in the warm ($\gtrsim 150$ K) gas around the protostars, where ices have sublimated ($\sim 10^{-2}$ versus $\sim 10^{-3}$; Parise et al. 2006; Coutens et al. 2014; Persson et al. 2013, 2014). Since the deuteration levels of icy molecules reflect the atomic D/H ratio in the gas phase, this trend indicates that deuterium fractionation processes are more efficient in the later stage of the ice formation, most likely due to CO freeze out and the drop of the H₂ OPR (Cazaux et al. 2011; Taquet et al. 2012). Then, generally speaking, one can constrain the relative timing of the formation of icy molecules by comparing their D/H ratios.

Care is required when one applies the above discussion to other icy molecules, such as formaldehyde; the D/H ratio of icy molecules can be altered after their formation. Once water and ammonia are formed, they do not efficiently react with D atoms to be deuterated (Nagaoka et al. 2005). On the other hand, the deuteration levels of formaldehyde and methanol can be enhanced by the substitution and abstraction reactions of H and D atoms at low temperatures (~10 K) after their formation (Watanabe & Kouchi 2008; Hidaka et al. 2009). As another example, methylamine (CH₃NH₂) is also subject to the

Kenji Furuya

H/D substitution reactions (Oba et al. 2014). Moreover the efficiency of the substitution and abstraction reactions depend on a functional group in molecules, e.g., effective in the CH₃- group of methanol and not in its OH- group. Indeed, the observationally derived CH₂DOH/CH₃OD ratio is ~10 in the warm gas of embedded low-mass protostars, contrasting with the expectation that the ratio is unity, when methanol ices are simply formed via addition reactions of H and D atoms on CO ice (Parise et al. 2006; Taquet et al. 2012). The CH₂DOH/CH₃OD ratio is close to unity in high-mass hot cores (Ratajczak et al. 2011). These observations likely indicate that the substitution and abstraction reactions are efficient in low-mass star-forming regions, but not the high-mass sources (Taquet et al. 2012).

State-of-the-art astrochemical models, which take into account the dynamical evolution of gravitationally collapsing cores, the deuterium and nuclear spin state chemistry, and a layered ice structure, have reproduced these observations at least qualitatively (Taquet et al. 2014; Furuya et al. 2016). Figure 3 shows radial profiles of the molecular abundances (left panel) and the abundance ratios of the molecules (right panel) in the deeply embedded protostellar stage as functions of distance from a central low-mass protostar. Inside ~60 AU from the central star, dust temperature is high enough to sublimate all ices (≥ 150 K), and the gas composition is determined by the ice sublimation. At >150 K, the HDO/H₂O ratio is ~10⁻³ and CH₃OD/CH₃OH ratio is ~10⁻², reproducing the observations. The CH₂DOH/CH₃OD ratio is higher than unity due to the efficient abstraction reactions in the model, but the model still underestimates the ratio compared to the observationally derived value of ~10.

It is worth noting that the gaseous HDO/H₂O ratio is decreased from the cold outer envelopes to the inner warm ($\gtrsim 150$ K) regions by more than one order of magnitude, which has been confirmed both by observations and astrochemical models (Fig. 3; Coutens et al. 2012, Persson et al. 2013). Then interferometer observations are more suitable for the deuteration measurements of warm water than single dish observations, which provide the integrated emission from much larger spacial scales than the warm gas (Jørgensen & van Dishoeck 2010). According to astrochemical models, unlike water, methanol does not show the decrease of the D/H ratio from the outer envelopes to the inner warm regions, because methanol efficiently forms only on grain surfaces and in the later stage of the ice formation (Fig. 3; see also Taquet et al. 2014).

3.2. Doubly deuterated molecules

In addition to singly deuterated molecules, doubly deuterated molecules in the inner warm regions around protostars can provide more constrains on the physical and chemical evolution in the cold prestellar stages. Recently, Coutens et al. (2014) found that the gaseous D_2O/HDO ratio is much higher than the HDO/H₂O ratio ($\sim 10^{-2}$ versus $\sim 10^{-3}$) in the inner warm regions of deeply embedded protostar NGC 1333-IRAS 2A. This finding contrasts with the expectation that the ratio is 1/4 (i.e., the statistical ratio), when water ices are formed via addition reactions of H and D atoms with atomic oxygen (Rodgers & Charnley 2002).

This higher D_2O/HDO than HDO/H_2O can be understood by taking into account chemical evolution (see Furuya et al. 2016 for details). Like the HDO/H_2O ratio, the D_2O/HDO ratio depends on the atomic D/H ratio. Then the high D_2O/HDO ratio indicates that the water ice formation still continues when deuteration becomes more efficient due to CO freeze out and the drop of the H₂ OPR. Indeed, the D_2O/HDO ratio $(\sim 10^{-2})$ is similar to the CH₃OD/CH₃OH ratio. But, the amount of water ice formed in this late stage should be limited to keep the HDO/H₂O ratio low. This requires that free atomic oxygen in the gas phase should be mostly (>90 %) consumed before the epoch of

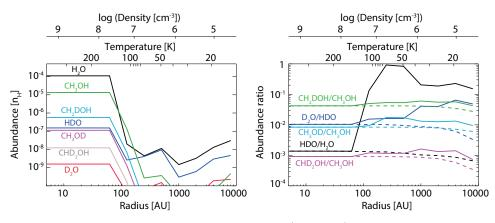


Figure 3. Radial profile of the molecular abundances (left panel) and the abundance ratios of the molecules (right panel) as functions of distance form the central low-mass protostar in the deeply embedded stage (Furuya et al. 2016 with some updates). The labels at the top represents the temperature and density structures. The solid lines represent gaseous molecules, while the dashed lines represent icy molecules in the bulk ice mantle.

CO freeze out. The low abundance of atomic oxygen is consistent with the low abundance of O_2 gas in a protostellar envelope (Yıldız et al. 2013). This scenario was confirmed by the gas-ice astrochemical model of Furuya et al. (2016) (see also Fig. 3). Then, multiple deuteration of water is a strong tool to constrain the past history of water ice formation and the amount of free oxygen that is available for water ice formation.

A similar idea can be applied to atomic nitrogen and ammonia ice. The primary reservoir of nitrogen in dense star-forming clouds is not well constrained. One of the potentially important reservoirs is atomic nitrogen (Maret et al. 2006), but it is not directly observable in the cold gas. By conducting astrochemical modelings of star-forming cores, it was shown that if atomic nitrogen is the primary reservoir of nitrogen even when the catastrophic CO freeze out happens, the $[ND_2H/NH_2D]/[NH_2D/NH_3]$ ratio is close to the statistical value of 1/3, whereas if atomic nitrogen is largely converted into gaseous N₂ or icy molecules, the ratio should be significantly larger than 1/3 (Furuya & Persson submitted). The similar method could be applied to other elements, such as sulfur, by observing e.g., H₂S, H₂CS and their deuterated forms in the warm gas.

Schematic view of gas and ice evolution in cold prestellar stages is summarized in Figure 4. The chemical and isotopic (at least for deuterium) compositions of the ISM ice are characterized not only by the bulk ice composition, but also by the differentiation within the ice mantle, reflecting the physical and chemical evolution during the prestellar stages. There are several numerical methods to take into account a layered ice structure in astrochemical simulations, see e.g., Hasegawa & Herbst (1993), Taquet et al. (2012), Vasyunin & Herbst (2013), and Furuya et al. (2017).

3.3. Caveat: H/D exchange reactions in warm ices

Laboratory experiments have shown that thermally activated H-D exchanges between hydrogen-bonded molecules in mixed ices occur efficiently at warm temperatures of $\gtrsim 70$ K before sublimation of polar ices (Ratajczak et al. 2009; Faure et al. 2015b; Lamberts et al. 2015). The examples of this type of reaction are as follows:

$$H_2O + D_2O \rightleftharpoons 2 HDO, \tag{3.1}$$

$$CH_3OD + H_2O \rightleftharpoons CH_3OH + HDO,$$
 (3.2)

Kenji Furuya

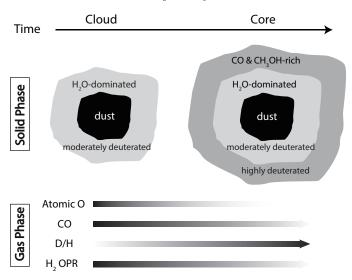


Figure 4. Schematic view of gas and ice evolution in cold prestellar stages, clouds and cores. Clouds) The main formation stage of H_2O ice. Deuteration in this stage is less efficient than in the later stage. The majority of oxygen is locked in O-bearing molecules in this stage. Cores) CO/CH_3OH -rich outer ice layers are formed, while the formation of water ice continues with much reduced efficiency, compared to the early stage. Deuteration is more efficient, because of CO freeze out and the drop of the ortho-to-para ratio of H_2 .

If these reactions are efficient, the original deuteration ratios established during the cold prestellar stages would be largely lost before ice sublimation (Faure et al. 2015a). It should be noted, however, that the H/D exchange occurs only between closely interacting molecules in ice, and the efficiency of the H/D exchange in the inhomogenous ISM ice is unclear (Ratajczak et al. 2009; Faure et al. 2015a).

4. Nitrogen isotope fractionation in prestellar cores

Nitrogen has two isotopes, ¹⁴N and ¹⁵N, with the elemental abundance ratio $[{}^{14}N/{}^{15}N]_{elem} \sim 300$ in the local ISM (Adande & Ziurys 2012; Ritchey et al. 2015). The dominant form of nitrogen in diffuse clouds is the atomic form with a small fraction of the molecular form (Viala et al. 1986; Knauth et al. 2004). In dense molecular clouds, atomic N is (at least in part) converted into gaseous and icy molecules (e.g., Herbst & Klemperer 1973; Hily-Blant et al. 2010), but the primary form of nitrogen is not well constrained. Gas-ice astrochemical models often predict most nitrogen is present as NH₃ ice and N₂ gas and ice (e.g., Daranlot et al. 2012; Chang & Herbst 2014).

Observations have revealed that N-bearing molecules in prestellar cores are enriched in or depleted in ¹⁵N depending on molecules. Figure 5 shows the observationally derived $N/^{15}N$ ratio taken from literature. N_2H^+ and ammonia are either depleted in ¹⁵N or not fractionated depending on source, while nitriles are either enriched in ¹⁵N or not fractionated. Note that some care is required for the interpretation of the enrichment of ¹⁵N in HCN and HNC as pointed out by Roueff et al. (2015); the $N/^{15}N$ ratios of these molecules were derived from ¹³C species assuming the elemental ¹²C/¹³C ratio. HCN and HNC can be depleted in ¹³C by a factor of up to a few (see Langer et al. 1984 for chemical fractionation of carbon isotope), and thus their $N/^{15}N$ ratios could be underestimated by the same factor.

It has been argued that this observed trend reflects the different gas-phase formation

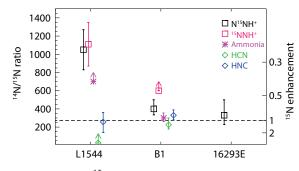


Figure 5. Observationally derived ¹⁵N fractionation in various molecules in prestellar cores, where the ¹⁵N isotopologues of N₂H⁺ were observed (taken from Bizzocchi et al. 2013; Daniel et al. 2013; Gerin et al. 2009; Hily-Blant et al. 2013; Milam & Charnley 2012). The N/¹⁵N ratios in ammonia are the values for NH₂D in L1544 and for NH₃ in Barnard 1. The black dashed line indicates the elemental abundance ratio $[N/^{15}N]_{elem}$ of ~300 in the local ISM.

pathways of these molecules; gaseous ammonia and N_2H^+ are formed from N_2 , while nitriles are formed from N atoms (Rodgers & Charnley 2008; Wirström et al. 2012; Hily-Blant et al. 2013). If so, then, the remaining question is what is the mechanism that causes the depletion of ¹⁵N in N₂ and the enrichment of ¹⁵N in N atoms.

There are several studies of astrochemical modeling of ¹⁵N fractionation via isotope exchange reactions in prestellar cores (e.g., Terzieva & Herbst 2000; Rodgers & Charnley 2008; Wirström et al. 2012). The model of Wirström et al. (2012) can explain the observed ¹⁵N fractionation in ammonia and nitriles, depending on the degree of CO freeze-out and the H₂ OPR, while their model predicts that N₂H⁺ is enriched in ¹⁵N, being inconsistent with the observations. Furthermore, recent quantum chemical calculations indicate the fractionation via isotope exchange reactions is not effective due to the presence of activation barriers for some key reactions (Roueff et al. 2015). See contribution by E. S. Wirström in this volume for more details.

Another mechanism that can cause ¹⁵N fractionation is isotope selective photodissociation of N₂ (Liang et al. 2007; Heays et al. 2014). Photodissociation of N₂ is subject to self-shielding. Because N¹⁵N is much less abundant than N₂, N¹⁵N needs a higher column density of the ISM gas for self-shielding. As a result, in some regions, N¹⁵N is selectively photodissociated and then N₂ is depleted in ¹⁵N, while atomic N is enriched in ¹⁵N. Heays et al. (2014) developed a gas-phase astrochemical model of a molecular cloud, considering both isotope selective photodissociation of N₂ and isotope exchange reactions for ¹⁵N fractionation. They found that the isotope selective photodissociation is at work only in the limited regions, where the interstellar UV radiation field is not significantly attenuated and the transition from atomic nitrogen to N₂ occurs. In these regions, N₂ and N₂H⁺ are depleted in ¹⁵N, while nitriles are enriched in ¹⁵N. Note, however, that prestellar cores typically have higher density (>10⁵ cm⁻³) and higher A_V (>10 mag for a dust continuum peak) compared to their cloud model. Thus it seems difficult to explain the depletion of ¹⁵N in N₂H⁺ in the framework of the present gas-phase chemical network.

On the other hand, the combination of gas and surface chemistry may cause the ¹⁵N fractionation. A potentially important mechanism is the freeze out of N atoms followed by the conversion into less volatile species (e.g., NH₃) in the regions where N atoms are enriched in ¹⁵N, i.e., the N I/N₂ transition (Furuya & Aikawa submitted; see also Bizzocchi et al. 2013). In this case, ¹⁵N is selectively depleted in the gas phase with respect to ¹⁴N. After the N I/N₂ transition, overall gas would be depleted in ¹⁵N compared

Kenji Furuya 1000 CO -5 N atoms N, N,H^{*} log (Abundance [n_H]) -6 500 N, -7 N/¹⁵N ratio overall gas -8 HCN 300 -9 HNC N aton -10 N_2H^* HCN HNC -11 -12 100 0.5 1.5 2 2.5 3 0 0.5 2 2.5 3 0 1.5 A_v[mag] A_v[mag]

Figure 6. Molecular abundances of selected N-bearing molecules (left panel) and the N/¹⁵N abundance ratios (right) as functions of visual extinction, A_V (i.e., larger A_V corresponds to the deeper regions into the cloud center) taken from a gas-ice astrochemical model of molecular cloud formation via converging flows. The model includes gas phase chemistry, interaction between gas and grain, and grain surface chemistry in addition to isotope exchange reactions for ¹⁵N fractionation chemistry and isotope selective photodissociation of N₂ (Furuya & Aikawa submitted). The black dashed line in the right panel indicates the elemental abundance ratio $[N/^{15}N]_{elem}$ of 300, while the black solid line indicates the N/¹⁵N ratio in the gas phase.

to $[N/^{15}N]_{elem}$, while ices would be enriched in ¹⁵N. Once the differential $N/^{15}N$ ratio between the gas-phase and the solid phase is established, it would remain as long as dust temperature is cold and ice sublimation is inefficient (until ≤ 150 K, if N atoms are mainly converted into ammonia ice). The $N/^{15}N$ ratios can vary among gaseous molecules, depending on the efficiency of ¹⁵N fractionation by isotope exchange reactions.

In order to test this scenario, Furuya & Aikawa (submitted) developed a gas-ice astrochemical model of a molecular cloud formation via converging flows of diffuse atomic gas, considering both the isotope selective photodissociation of N_2 (Heavs et al. 2014) and isotope exchange reactions for 15 N fractionation (Roueff et al. 2015). Figure 6 shows molecular abundances of N-bearing molecules in the model (left panel) and the $N/^{15}N$ abundance ratios (right) as functions of visual extinction, A_V (i.e., larger A_V represents the deeper regions into the cloud center). It was found that the isotope selective photo dissociation is efficient only around the $N I/N_2$ transition, consistent with Heavs et al. (2014) (1 mag $\leq A_V \leq 2$ mag in this model). Around the N I/N₂ transition, N₂H⁺ is significantly depleted in ¹⁵N, while nitriles are significantly enriched in ¹⁵N. In deeper regions into the cloud, at $A_V \gtrsim 2$ mag, the overall gas is somewhat depleted in ¹⁵N due to the selective freeze-out of ^{15}N followed by the $^{15}NH_3$ formation on grain surfaces at 1 mag $\leq A_V \leq 2$ mag. As a consequence, N₂H⁺ is somewhat depleted in ¹⁵N compared to $[N/^{15}N]_{elem}$ even in the regions where interstellar UV radiation is significantly attenuated. Nitriles have the similar $N/^{15}N$ ratios to $[N/^{15}N]_{elem}$ as a result of the local ^{15}N fractionation chemistry via isotope exchange reactions. The degree of ¹⁵N depletion in the overall gas by this mechanism depends on the amount of ^{15}N atoms that are frozen out onto grain surfaces around the N I/N₂ transition.

References

Adande, G. R., & Ziurys, L. M. 2012, ApJ, 744, 194

Aikawa, Y., Wakelam, V., Hersant, F., Garrod, R., & Herbst, E. 2012, ApJ, 760, 40

Altwegg, K., Balsiger, H., Bar-Nun, A., et al. 2015, Science, 347, 1261952

Bacmann A., Lefloch B., Ceccarelli C., Steinacker J., Castets A., Loinard L., 2003, ApJ, 585, L55

- Bergin, E. A. 2014. Astrobiology: An astronomer's perspective. American Institute of Physics Conference Series 1638, 5-34
- Bizzocchi, L., Caselli, P., Lenardo, E., & Dore, L. 2013, A&A, 555, 109
- Brown, P.D., & Millar, T. J. 1989, MNRAS, 237, 661
- Brünken, S., Sipilä, O., Chambers, E. T. et al. 2014, Nature, 516, 219
- Caselli, P., & Ceccarelli, C. 2012, ARA&A, 20, 56
- Cazaux, S., Caselli, P., & Spaans, M. 2011, ApJ, 741, L34
- Ceccarelli, C., Caselli, P., Bockelée-Morvan, D., Mousis, O., Pizzarello, S., Robert, F. & Semenov, D. 2014, Protostars & Planets VI (Tucson: Univ. Arizona Press), 859
- Ceccarelli, C., & Dominik, C. 2005, A&A, 440, 583
- Chang, Q., & Herbst, E. 2014, ApJ, 787, 135
- Charnley, S. B, Tielens, A. G. G. M, Rodgers, S. D. 1997, ApJ, 482, 203
- Cleeves, L. I., Bergin, E. A., Alexander, C. M. O., et al. 2014, Science, 345, 1590
- Coutens, A., Jørgensen, J. K., Persson, M., et al. 2014, ApJL, 792, L5
- Coutens, A., Vastel, C., & Caux, E., et al. 2012, A&A, 539, 132
- Crapsi, A., Caselli, P., Walmsley, C. M., et al. 2005, ApJ, 619, 379
- Dalgarno, A. 2006, PNAS, 103, 12269
- Daniel, F., Faure, A., Pagani, L., et al. 2016, A&A, 592, 45
- Daniel, F., Gérin, M., Roueff, E., et al. 2013, A&A, 560, 3
- Daranlot, J., Hincelin, U., Bergeat, A., et al. 2012, PNAS, 109, 10233
- Dobbs, C. L., Krumholz, M. R., Ballesteros-Paredes, J., et al. 2014, Protostars & Planets VI, 3
- Faure, A., Faure, M., Theulé, P., Quirico, E., & Schmitt, B. 2015, A&A, 584, A98
- Faure, M., Quirico, E., Faure, A., et al. 2015, *Icarus*, 261, 14
- Faure, A., Hily-Blant, P., Le Gal, R., Rist, C., & Pineau des Forêts, G. 2013, ApJ, 770, L2
- Fedoseev, G., Ioppolo, S., & Linnartz, H. 2015, MNRAS, 446, 449
- Flower, D. R., Pineau Des Forêts, G., Walmsley, C. M. 2006, A&A, 449, 621
- Furuya, K., Aikawa, Y., Hincelin, U., Hassel, G. E., Bergin, E. A., Vasyunin, A. I., & Herbst, E. 2015, A&A, 584, 124
- Furuya, K., van Dishoeck, E. F., Aikawa, Y. 2016, A&A, 586, 127
- Furuya, K., Drozdovskaya, M. N., Visser, R., van Dishoeck, E. F., Walsh, C., Harsono, D., Hincelin, U, Taquet, V. 2017, A&A, 599, 40
- Gerin, M., Marcelino, N., Biver, N., et al. 2009, A&A, 498, L9
- Gerlich, D. J. 1990, Chem. Phys., 92, 2377
- Gerlich, D., Herbst, E., & Roueff, E. 2002, Plan. Sp. Sci., 50, 1275
- Hama T., & Watanabe N., 2013, Chem. Rev., 113, 8783
- Hama, T., Kuwahata, K., Watanabe, N., et al. 2012, ApJ, 757, 185
- Harju, J., Sipilä, O., Brünken, S., et al. 2017, ApJ, 840, 63
- Hasegawa, T. I., & Herbst, E. 1993, MNRAS, 263, 589
- Heays, A. N., Visser, R., Gredel, R., et al. 2014, A&A, 562, 61
- Herbst, E., & Klemperer, W. 1973, ApJ, 185, 505
- Hidaka, H., Watanabe, M., Kouchi, A., & Watanabe, N. 2009, ApJ, 702, 291
- Hily-Blant, P., Bonal, L., Faure, A., & Quirico, E. 2013, Icarus, 223, 582
- Hily-Blant, P., Walmsley, M., Pineau des Forts, G., & Flower, D. 2010, A&A, 513, 41
- Hincelin, U., Chang, Q., & Herbst, E. 2015, A&A, 574, 24
- Honvault, P., Jorfi, M., González-Lezana, T., Faure, A., & Pagani, L. 2011, *Phys. Rev. Lett.*, 107, 023201
- Hugo, E., Asvany, O., & Schlemmer, S. 2009, J. Chem. Phys., 130, 164302
- Inutsuka, S.-I., Inoue, T., Iwasaki, K., & Hosokawa, T. 2015, A&A, 580, A49
- Jørgensen, J. K., & van Dishoeck, E. F. 2010, ApJ, 725, L172
- Kalvans, J., Shmeld, I., Kalnin, J. R., Hocuk, S. 2017 MNRAS, 467, 1763
- Kong, S., Caselli, P., Tan, J. C., Wakelam, V., & Sipilä, O. 2015, ApJ, 804, 98
- Knauth, D. C., Andersson, B.-G., McCandliss, S. R., & Warren Moos, H. 2004, Nature, 429, 636
- Lamberts, T., Ioppolo, S., Cuppen, H. M., Fedoseev, G., & Linnartz, H. 2015, MNRAS, 448, 3820
- Langer, W. D., Graedel, T. E., Frerking, M. A., & Armentrout, P. B. 1984, ApJ, 277, 581

- Le Bourlot, J. 1991, A&A, 242, 235
- Le Gal, R., Hily-Blant, P., Faure, A., et al. 2014, $A \ensuremath{\mathfrak{C}A}, \, 562, \, 83$
- Lepp, S., Dalgarno, A. & Sternberg, A. 1987, ApJ, 321, 383
- Liang, M.-C., Heays, A. N., Lewis, B. R., Gibson, S. T., & Yung, Y. L. 2007, ApJ, 664, L115
- Linnartz H., Ioppolo S., Fedoseev G., 2015, Int. Rev. Phys. Chem., 34, 205
- Linsky, J. L. 2003, Space Sci. Rev., 106, 49
- Maret, S., Bergin, E. A., & Lada, C. J. 2006, Nature, 442, 425
- Milam, S. N. & Charnley, S. B. 2012, in Lunar and Planetary Inst. Technical Report, Vol. 43, Lunar and Planetary Institute Science Conference Abstracts, 2618
- Millar, T. J., Bennet, A., & Herbst, E. 1989, ApJ, 340, 906
- Mumma, M. J., & Charnley, S. B. 2011, ARA&A, 49, 471
- Nagaoka, A., Watanabe, & N., Kouchi, A. 2005, $ApJ,\,624,\,L29$
- Oba, Y., Watanabe, N., Hama, T., et al. 2012, $ApJ,\,749,\,67$
- Oba Y., Chigai T., Osamura Y., Watanabe N., Kouchi A., 2014, Meteor. Planet. Sci., 49, 117
- Öberg, K. I., Boogert, A. C. A., Pontoppidan, K. M., et al. 2011, ApJ, 740, 109
- Pagani, L., Wannier, P. G., Frerking, M. A., et al. 1992, A&A, 258, 472
- Pagani, L., Vastel, C., Hugo, E., et al. 2009, $A \mathscr{C}\!A,\,494,\,623$
- Pagani, L., Roueff, E., & Lesaffre, P. 2011, A&A, 739, L35
- Parise, B., Ceccarelli, C., Tielens, A. G. G. M., et al. 2006, A&A, 453, 949
- Persson, M. V., Jørgensen, J. K., & van Dishoeck, E. F. 2013, A&A, 549, L3
- Persson, M. V., Jørgensen, J. K., van Dishoeck, E. & Harsono, D. 2014, ApJ, 563, 74
- Pontoppidan, K. M. 2006, A&A, 453, L47
- Ratajczak, A., Quirico, E., Faure, A., Schmitt, B., & Ceccarelli, C. 2009, A&A, 496, L21
- Ratajczak, A., Taquet, V., Kahane, C., et al. 2011, A&A, 528, L13
- Ritchey, A. M., Federman, S. R., & Lambert, D. L. 2015, ApJL, 804, L3
- Roberts, H., Herbst, E., & Millar, T. J. 2003, ApJ, 591, L41
- Rodgers, S. D., & Charnley, S. B. 2002, Planet. Space Sci., 50, 1125
- Rodgers, S. D., & Charnley, S. B. 2008, ApJ, 689, 1448
- Roueff, E., Gerin, M., Lis, D. C., et al. 2013, Journal of Physical Chemistry A, 117, 9959
- Roueff, E., Loison, J. C., & Hickson, K. M. 2015, A&A, 576, 99
- Roueff, E., Lis, D. C., van der Tak, F. F. S., Gerin, M., & Goldsmith, P. F. 2005, $A\mathscr{C}\!A,\,438,\,585$
- Taquet, V., Ceccarelli, C. & Kahane, C. 2012, $ApJ,\,748,\,\mathrm{L3}$
- Taquet, V., Charnley, S. B., & Sipilä, O. 2014, ApJ, 791, 1
- Taquet, V., Peters, P. S., Kahane, C., et al. 2013, A&A, 550, 127
- Terzieva, R., & Herbst, E. 2000, MNRAS, 317, 563
- Tielens, A. G. G. M. 1983, A&A, 119, 177
- Ueta, H., Watanabe, N., Hama, T., Kouchi, A., 2016, Phys. Rev. Lett., 116, 253201
- van Dishoeck, E. F., & Black, J. H. 1986, ApJS, 62, 109
- Vastel, C., Phillips, T. G., & Yoshida, H. 2004, ApJ, 606, L127
- Vasyunin, A. I., & Herbst, E. 2013, ApJ, 762, 86
- Viala, Y. P. 1986, A&AS, 64, 391
- Vidali, G. 2013, ChRv, 113, 8752
- Wakelam, V., Vastel, C., Aikawa, Y., et al. 2014, MNRAS, 445, 2854
- Walmsley, C. M., Flower, D. R., & Pineau Des Forêts, G. 2004, A&A, 418, 1035
- Watanabe, N., & Kouchi, A. 2008, Prog. Surf. Sci., 83, 439
- Watanabe, N., Kimura, Y., Kouchi, A., Chigai, T., Hama, T., & Pirronello, V. 2010, ApJ, 714, L233
- Watson, W. D. 1973, ApJL, 183, L17
- Watson, W. D. 1976, Reviews of Modern Physics, 48, 513
- Willacy, K., Alexander, C., Ali-Dib, M., et al. 2015, SSRv, 197, 151
- Wilson, T. L. 1999, Reports on Progress in Physics, 62, 143
- Wirström, E. S., Charnley, S. B., Cordiner, M. A., & Milam, S. N. 2012, ApJ, 757, L11
- Yıldız, U. A., Acharyya, K., Goldsmith, P. F. et al. 2013, A&A, 558, 58