Mode Selection Schemes for D2D Enabled Aerial Networks

Aymen Omri, Member, IEEE, Mazen O. Hasna, Senior Member, IEEE

and Muhammad Zeeshan Shakir, Senior Member, IEEE

Abstract—In this paper, we present and evaluate the effect of two mode selection schemes for device to device (D2D) enabled areal netwroks. The two schemes are based on a threshold received signal strength (RSS) and an average threshold D2D distance between two given users to select the D2D mode. While one scheme triggers the D2D mode based on distance values only, the other scheme can trigger D2D mode for larger distances if a minimum RSS value is received, for it to maximize connectivity regions. Numerical results show the advantage of the presented schemes in offloading traffic from aerial platforms and the effect of the environment on the performance of D2D enabled aerial networks.

Index Terms—Device-to-Device, Network Flying Platform, Performance Analysis, Stochastic Geometry.

I. INTRODUCTION

Network Flying Platforms (NFPs) such as drone and unmanned aerial vehicle (UAV) have been proposed as promising solutions for future cellular networks [1–3]. In particular, NFPs can be used to enhance the wireless capacity and expand the coverage for temporary events, where there is a high density of users in a limited area, e.g., sports events and concert gatherings. Furthermore, NFPs can be deployed for unexpected scenarios, such as in emergency situations to support disaster relief activities and to enable communications when conventional terrestrial networks are either damaged or crowded. In addition, owing to their mobility, NFPs can be quickly and efficiently deployed to support cellular networks and enhance network quality-of-service (QoS) [1], [2].

For the mentioned scenarios, where there is no infrastructure or it is difficult to deploy one due to limited resources/support, direct device-to-device (D2D) communication helps in offloading traffic from NFPs which is critical in many scenarios, especially when NFPs are assisting the ground users in maintaining their links and in establishing the D2D links. Considerable recent work have studied the use of D2D communications between wireless users over the licensed spectrum [4]. Different from NFP-based communications, the D2D transmission allows sources and target destinations which are close to each other to directly communicate without being relayed by the NFPs in the network. However, when the users are far from each other, the NFP-based aerial network may outperforms the D2D communication. As a result, proposing efficient mode selection schemes for D2D enabled aerial networks is of high importance.

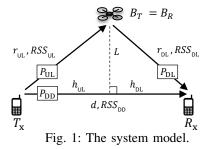
To the best of our knowledge, only few papers have addressed the analysis of mode selection in D2D enabled aerial networks. In [1], the authors have analyzed the coverage and rate performance of UAV-based wireless communication in the presence of underlaid D2D communication links. The advantage of alternative connectivity options, such as D2D links and drone-assisted access, have been evaluated in [2], where the authors have confirmed improvements of up to 40 percent in link availability and reliability with the use of proximate connections on top of the cellular-only baseline. In [3], a drone-assisted multi-hop device-to-device (D2D) communication scheme has been proposed as a means to extend the network coverage over regions where it is difficult to deploy a terrestrial relay. All the above work have been focusing on evaluating the performance of D2D enabled aerial network without proposing mode selection techniques, which is a critical issue for D2D-enabled mobile networks in general.

In light of the aforementioned related work, our main contributions can be summarized as follows:

- We propose two mode selection schemes for D2D enabled aerial networks. To reduce the signaling overhead between the different nodes in the network, the proposed schemes use predefined threshold received signal strength (RSS) and an average threshold D2D distance between a given two users, where the D2D mode can be established. More details about the proposed mode selections are presented in Section III.
- To describe the system model, and different than the work in [1–3], stochastic geometry is used in this paper, where we derive the expressions of the average threshold D2D distance, and the probability of using D2D mode to evaluate and investigate the two mode selection schemes.

II. SYSTEM MODEL A. Network Model

We consider a flying platform based wireless communication network. The network consists of randomly located users, and a number of flying platforms as shown in Fig. 1. The users are randomly located in the network, where the active transmitters are distributed according to a Poisson point process (PPP) Φ_T with density λ_T , and the receivers are located according to a PPP Φ_R with density λ_R . The locations of the flying platforms are assumed to be distributed according to a Matérn hard-core process (MHCP) of Type II Φ_B , with density λ_B , and a minimum inter-distance δ between each two platforms¹. Φ_R is based on a parent PPP Φ_P of density



¹We are not considering the NFP placement problem in this paper, but rather we are looking at a snapshot of the network following the placement of NFPs.

A. Omri and M. O. Hasna are with the Department of Electrical Engineering, Qatar University, Qatar. E-Mail Address: omriaymen@qu.edu.qa, hasna@qu.edu.qa.

M. Z. Shakir is with the School of Engineering and Computing, University of the West of Scotland, Paisley, Scotland, UK, E-Mail Address: Muhammad.Shakir@uws.ac.uk

 λ_{P} . In MHCP of type II process, each parent nodes has a random associated mark, and a node is not retained only if there is another node within distance δ with a smaller random associated mark [5]. Accordingly, the new density is expressed as [5]

$$\lambda_B = \tau \lambda_P = \frac{1 - \exp(-\pi \lambda_P \delta^2)}{\pi \delta^2}.$$
 (1)

and

B. Transmission Modes

Based on the presented network model, a given transmitter T_x and a given receiver R_x can communicate using one of the following considered modes:

1) Standard Transmission Mode: Within this mode, T_x and R_x communicate with the corresponding nearest platforms for the down-link (DL) and up-link (UL), where we assume that the UL and DL are decoupled, and that the platforms have error free channel between them. Let B_T and B_R denote the nearest platforms to T_x and R_x , respectively, with the corresponding distances are denoted by $r_{\rm UL}$ and $r_{\rm DL}$. Let $h \in \{h_{\rm UL}, h_{\rm DL}\}$ be the horizontal distance between a given user and its nearest platform, and L be the altitude of the platforms as presented in Fig. 1. The path-loss model for airto-ground communications can be presented as follows [6]

$$\begin{aligned} PL_{\rm AIG}(h,L) &= 20 \ \log_{10}\left(\frac{4\pi f_c}{C}\right) + 20 \ \log_{10}\left(r\right) \\ &+ P_{\rm LOS}(h,L) \ \eta_{\rm LOS} + \left[1 - P_{\rm LOS}(h,L)\right] \ \eta_{\rm NLOS}, \end{aligned} \tag{2}$$

where, f_c is the carrier frequency [Hz], C is the speed of light [m/s], η_{LOS} and η_{NLOS} [dB] are the losses (depending on the environment of the Line of Sight (LOS) and non-LOS connections, respectively, and $P_{\text{LOS}}(h, L)$ is the LOS probability, which is expressed as follows

$$P_{\text{LOS}}(h,L) = \frac{1}{1 + a \exp\left(-b\left[\arctan\left(\frac{L}{h}\right) - a\right]\right)},\tag{3}$$

where, *a* and *b* are constant parameters that depend on the environment. Based on that, the value of the air-to-ground signal attenuation can be presented as $A(h, L) r^{-2}$, where A(h, L) is expressed as

$$A(h,L) = \left(\frac{C}{4\pi f_c}\right)^2 \ 10^{-\frac{P_{\rm LOS}(h,L)(\eta_{\rm LOS} - \eta_{\rm NLOS}) + \eta_{\rm NLOS}}{10}}, \qquad (4)$$

and, $r = \sqrt{h^2 + L^2}$ is the distance between a given user and its serving nearest platform.

2) D2D Transmission Mode: This mode enables the users to communicate directly without going through the platform, where the NFP role here is to facilitate and help establishing the D2D connection by exchanging the control and coordination signals. Let d be the distance, in meters, between T_x and R_x . The path-loss model for D2D communications is given by

$$PL_{\rm DD}(d) = 20 \, \log_{10}\left(\frac{4\pi f_c}{C}\right) + 10 \, \alpha \log_{10}\left(d\right),\tag{5}$$

where α is the path Loss exponent. Consequently, the D2D signal attenuation can be presented as $A_{\rm DD} d^{-\alpha}$, with $A_{\rm DD} = (C/[4\pi f_c])^2$.

III. PROPOSED SCHEMES DESCRIPTION

In this section, we propose two new communication schemes for D2D-enabled aerial networks. For the different scenarios, the mode selection method is considering the RSSs of the D2D and aerial links. The measurement results of RSS are usually averaged with filtering the received signal out through Layer-1 and Layer-3 [7]. Therefore, only the distance based path-loss is considered in RSS modeling [7]. According to the power law, the RSSs for the D2D link, the DL, and the UL are presented as follows

$$RSS_{\rm DD} = P_{\rm DD} \ A_{\rm DD} \ d^{-\alpha}, \tag{6}$$

$$RSS_{\rm PL} = P_{\rm PL} A_{\rm PL} r_{\rm er}^{-2}, \tag{7}$$

$$RSS_{\rm III} = P_{\rm III} A_{\rm III} r_{\rm III}^{-2}, \tag{8}$$

respectively, where $P_{\rm DD}$ is the transmit power of $T_{\rm x}$ when the D2D mode is used, $P_{\rm UL}$ and $P_{\rm DL}$ are the transmit powers of $T_{\rm x}$ and $R_{\rm x}$, respectively, when the standard mode is used, $A_{\rm UL} = A(h_{\rm UL}, L)$, and $A_{\rm DL} = A(h_{\rm DL}, L)$. Accordingly, the selection mode in the proposed schemes depends mainly on the threshold D2D distance, which can be defined as the maximum distance between $T_{\rm x}$ and $R_{\rm x}$, where the D2D mode can be used. Let $d_{\rm th}(L)$ be this distance that satisfies $RSS_{\rm DD} = \min(RSS_{\rm UL}, RSS_{\rm DL})$. Based on (6), $d_{\rm th}(L)$ can be expressed as

$$d_{\rm th}(L) = \left[\frac{P_{\rm DD} A_{\rm DD}}{\min(RSS_{\rm UL}, RSS_{\rm DL})}\right]^{\alpha}.$$
(9)

Furthermore, and based on (6-9), the expression of $d_{\rm th}(L)$ can be rewritten as follows

$$d_{\rm th}(L) = \begin{cases} \left[\frac{P_{\rm DD}}{P_{\rm UL}} \frac{A_{\rm DD}}{A_{\rm UL}}\right]^{\frac{1}{\alpha}} r_{\rm UL}^{\frac{2}{\alpha}}, & \text{if } r_{\rm DL} \le \sqrt{\frac{P_{\rm DL}}{P_{\rm UL}} \frac{A_{\rm DL}}{A_{\rm UL}}} r_{\rm UL} \\ \left[\frac{P_{\rm DD}}{P_{\rm DL}} \frac{A_{\rm DD}}{A_{\rm DL}}\right]^{\frac{1}{\alpha}} r_{\rm DL}^{\frac{2}{\alpha}}, & \text{if } r_{\rm UL} \le \sqrt{\frac{P_{\rm UL}}{P_{\rm DL}} \frac{A_{\rm UL}}{A_{\rm DL}}} r_{\rm DL}. \end{cases} \end{cases}$$
(10)

To reduce the signaling overhead between the different nodes, which is used to update the different instantaneous RSS values, the proposed mode selection schemes are based on the average of $d_{\rm th}(L)$, $\bar{d}_{\rm th}(L)$, instead of its instantaneous value. To derive $\bar{d}_{\rm th}(L)$, the probability density function (PDF) expression of the distance r between a user and a serving nearest platform, denoted by f, is needed. The exact expression of f is derived in [8] and is expressed as follows

$$f(r) = 2\lambda_P \pi \sqrt{r^2 - L^2} \left[\frac{1 - \exp\left(-\lambda_P \left[\pi \delta^2 - g\left(\sqrt{r^2 - L^2}, \delta\right)\right]\right)}{\lambda_P \left[\pi \delta^2 - g\left(\sqrt{r^2 - L^2}, \delta\right)\right]} \right] \times \exp\left(-\int_L^r 2\pi y \lambda_P \left[\frac{1 - \exp\left(-\lambda_P \left[\pi \delta^2 - g\left(\sqrt{y^2 - L^2}, \delta\right)\right]\right)}{\lambda_P \left[\pi \delta^2 - g\left(\sqrt{y^2 - L^2}, \delta\right)\right]} \right] dy\right).$$
(11)

where,

$$g(x,\delta) = \begin{cases} 2 \ \delta^2 \cos^{-1}\left(\frac{x}{2 \ \delta}\right) - \frac{1}{2} \ x \ \sqrt{4 \ \delta^2 - x^2}, & \text{if } 0 < x \le 2 \ \delta \\ 0, & \text{if } x > 2 \ \delta. \end{cases}$$
(12)

$$f(r) \approx 2\lambda_B \pi r \, \exp\left(-\lambda_B \pi \left[r^2 - L^2\right]\right). \tag{13}$$

To confirm the accuracy of the approximate expression in (13), we present in Fig. 2 the histogram for simulating the PDF of r as well as the outputs of the exact and approximate PDF expressions in (11) and (13), respectively. As shown in this figure, there is an excellent fit between the exact and the approximate expressions, where an average error of less than 2e-5 (1.678e-05) is observed. Now, by using the PDF

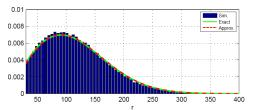


Fig. 2: Histogram for the PDF simulation of r as compared to the exact and approximate expressions in (11) and (13), respectively, with $\lambda_P = 2e - 5/\text{m}^2$, R = 500 m, and $\delta = 100$ m.

expression in (13), and the expression of $d_{th}(L)$ in (10), the final expression of $\bar{d}_{th}(L)$ is derived in Appendix A and is given by

$$\begin{split} \bar{d}_{\rm th}(L) &\approx 2 \Bigg[\frac{P_{\rm DD} A_{\rm DD}}{\pi \lambda_B P_{\rm UL} \tilde{A}} \Bigg]^{\overline{\alpha}} \Bigg[\exp\left(\lambda_B \pi L^2\right) \Gamma\left(\frac{\alpha+1}{\alpha}, \lambda_B \pi L^2\right) \\ &- \exp\left(2\lambda_B \pi L^2\right) \Bigg[\frac{P_{\rm UL}}{P_{\rm UL} + P_{\rm DL}} \Bigg]^{\frac{\alpha+1}{\alpha}} \Gamma\left(\frac{\alpha+1}{\alpha}, \left[\frac{P_{\rm UL} + P_{\rm DL}}{P_{\rm UL}}\right] \lambda_B \pi L^2\right) \Bigg] \end{split}$$

The approximation in (14) is due to using the approximate expression $\tilde{A} (= A(1/[2\sqrt{\lambda_B}], L) \text{ of } A_{UL} \text{ and } A_{DL}, \text{ and the approximate expression of } f \text{ in (13).}$

Consequently, based on the average threshold D2D distance, we propose and evaluate the performance of the following transmission schemes.

A. Threshold D2D Distance based Scheme (TDDS)

In this scheme, T_x can transmit its message M to R_x by using either the D2D or standard transmission modes. The TDDS algorithm can be summarized as follows

TDDS Algorithm
1: $M \neq \emptyset$, $d = r_0$: The initial distance between T_x and R_x
2: while $(M \neq \emptyset)$ do
3: if $(d \leq \overline{d}_{th}(L))$ then
4: The D2D mode will be used.
5: else
6: if $(T_x \text{ is associated})$ then
7: The standard transmission mode will be used.
8: else
9: if $(RSS_{DD} \ge RSS_{th})$ then
10: The D2D mode will be used.
11: Endif
12: Endif
13: Endif
14: Updating d.
15: Endwhile

Within this scheme, the mode selection is mainly based on the predefined values of $d_{th}(L)$ and RSS_{th} , and the actual distance d between T_x and R_x . The distance d is assumed to be available at the corresponding nodes, which can update its value periodically. Based on that, if $d \leq \bar{d}_{th}(L)$, then the D2D mode is used, where the users are assisted by the NFPs for D2D link establishment. Otherwise, and given that T_{x} is associated with a platform, the standard transmission mode is used. If T_x is not associated, then the D2D mode is used if $RSS_{DD} \geq RSS_{th}$, which gives the possibility to the non associated users to directly communicate using a predefined RSS_{th} . Here, the signaling overhead between the different nodes can be reduced, as the proposed scheme is based only on the predefined parameters $d_{th}(L)$, RSS_{th} , and the actual distance d. In summary, the D2D mode for this scheme is used in two events: the first is when the distance d between

(16)

 T_x and R_x is less than or equal to $\bar{d}_{th}(L)$. The second event is when d is larger than $\bar{d}_{th}(L)$, T_x is not associated, and RSS_{DD} is larger or equal to RSS_{th} . Accordingly, the probability of using D2D mode can be written as follows

$$P_{\text{DDD}}^{\text{IDDS}} = Pr\left\{d \le \bar{d}_{\text{th}}(L)\right\} + Pr\left\{\left(d > \bar{d}_{\text{th}}(L)\right) \cap \left(T_{\text{x}} \text{ is not associated}\right) \cap \left(RSS_{\text{DD}} \ge RSS_{\text{th}}\right)\right\}.$$
(15)

As presented in the system model, the users (including T_x and R_x) are randomly distributed according to PPPs. By considering the transmitter T_x , its target receiver R_x can be located at any point in the total considered area (πR^2). Based on that, the expression of $P_{\text{D2D}}^{\text{TDDS}}$ can be derived as

$$\begin{split} P_{\text{DDD}}^{\text{TDDS}} = & Pr\left\{ d \leq \bar{d}_{\text{th}}(L) \right\} + \left(1 - p\right) Pr\left\{ \bar{d}_{\text{th}}(L) < d \leq \left(\bar{r}_{\text{th}} = \left[\frac{P_{\text{DD}}A_{\text{DD}}}{RSS_{\text{th}}}\right]^{\frac{1}{\alpha}}\right) \right\} \\ &= \begin{cases} \frac{\bar{d}_{\text{th}}(L)^{2}}{R^{2}} + \frac{\left(\bar{r}_{\text{th}}^{2} - \bar{d}_{\text{th}}(L)^{2}\right)\left(1 - p\right)}{R^{2}}, & \text{if} & (\bar{d}_{\text{th}}(L) \leq \bar{r}_{\text{th}} \leq R) \\ \frac{\bar{d}_{\text{th}}(L)^{2}}{R^{2}} + \left(1 - \frac{\bar{d}_{\text{th}}(L)}{R^{2}}\right)\left(1 - p\right), & \text{elseif} & (\bar{d}_{\text{th}}(L) \leq R < \bar{r}_{\text{th}}) \\ \frac{\bar{d}_{\text{th}}(L)^{2}}{R^{2}}, & & \text{elseif} & (\bar{r}_{\text{th}} \leq \bar{d}_{\text{th}}(L) \leq R) \\ 1, & & \text{else.} \end{cases} \end{split}$$

B. Received Signal Strength based Scheme (RSSS)

Similar to the TDDS algorithm, the mode selection in this scheme is based on the predefined values of $\bar{d}_{\rm th}(L)$, $RSS_{\rm th}$, and the actual distance d. However, D2D mode is used only in the event in which $RSS_{\rm DD}$ is larger or equal to $RSS_{\rm th}$. In the case of a large actual value of d, when $RSS_{\rm DD} < RSS_{\rm th}$ and $d > \bar{d}_{\rm th}(L)$, the standard transmission mode may be used, as it outperforms the D2D mode in this case as shown in the following algorithm.

RSSS Algorithm
1: $M \neq \emptyset$, $d = r_0$: The initial distance between T_x and R_x
2: while $(M \neq \emptyset)$) do
3: if $(RSS_{DD} \ge RSS_{th})$ then
4: The D2D mode will be used.
5: else
6: if $(d > \overline{d}_{th}(L))$ then
7: if $(T_x \text{ is associated})$ then
8: The standard transmission mode will be used.
9: Endif
10: Endif
11: Endif
12: Updating d.
13: Endwhile

This scheme can be used for emergency communications, e.g., during disaster, when a minimum small value of RSS_{th} is required to use the D2D mode. Consequently, the probability of using D2D mode, within this scheme, is expressed as

$$P_{D2D}^{\text{PSSS}} = Pr\left\{RSS_{\text{DD}} \ge RSS_{\text{th}}\right\} = Pr\left\{d \le \bar{r}_{\text{th}}\right\}$$
$$= \begin{cases} \frac{\bar{r}_{\text{th}}^2}{R^2}, & \text{if } \left(RSS_{\text{th}} \ge \frac{P_{\text{DD}} A_{\text{DD}}}{R^2}\right) \\ 1, & \text{else.} \end{cases}$$
(17)

IV. NUMERICAL RESULTS AND DISCUSSIONS

In this section, numerical results are presented to investigate the performance of the proposed schemes in terms of the probability of using D2D mode. Fig. 3 presents the probability of using D2D mode vs. L for TDDS and RSSS algorithms. As shown in this figure, for RSSS, P_{D2D} is invariable with the increased values of L, which is not the case for TDDS.

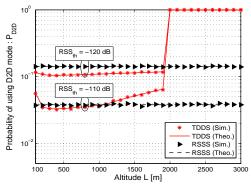


Fig. 3: $P_{D2D}\,$ vs. L, in a highrise urban environment, with $f_c=2.5$ GHz, R=500 m, $\lambda_B=1e-4$ m $^{-2},\,\delta=100\,$ m, $\lambda_T=1e-3$ m $^{-2},\,\alpha=3.5,\,a=27.23,\,b=0.08,\,\eta_{\rm LOS}=2.3$ dB, $\eta_{\rm NLOS}=34$ dB, and different values of $RSS_{\rm th}$.

This is due to the fact that the probability of using D2D mode within RSSS depends only on the values of RSS_{th} . However, for TDDS, this probability is not only inversely proportional to RSS_{th} but also depends on the height of the NFP L. In fact, and based on Fig. 3, at low altitudes (< 300 m), P_{D2D} decreases as L increases due to the increased LOS for both the UL and DL. However, if the height increases further, we notice that the D2D probability increases as the path loss component for the standard communication mode starts to overcome the LOS component. This becomes more clear as the height increases further, beyond 2 km for the shown parameters where $P_{_{D2D}}$ becomes dominant and approaches 1. In Fig. 4, the variation of $P_{\scriptscriptstyle D2D}$ vs. L is presented for different types of environments. As shown in the figure, and for L < 2km, P_{D2D} is higher for less dense environments. This is expected, as the LOS probability for D2D mode increases significantly with the decreased obstacles, when compared to the LOS probability for the standard mode. Consequently, an important enhancement of the D2D RSS can be observed, which results in an increase of the P_{D2D} . Again, at relatively higher altitudes, D2D communication is dominant in all types of environments due to the severe path loss component of the standard communication.

The presented results confirm the advantage of using the proposed schemes in offloading traffic from NFPs. Indeed, for a given environment parameters, a range of the NFP height can be selected to maximize the probability of using D2D mode, which gives better link reliability than the standard communication in this range.

Appendix A

Based on (10), the expression of $\bar{d}_{th}(L)$ can be written as

$$\begin{split} \bar{d}_{\rm th}(L) &= \int_{L}^{\infty} \int_{L}^{\sqrt{\frac{P_{\rm DL}}{P_{\rm UL}}A_{\rm DL}}} r_{\rm UL} \left[\frac{P_{\rm DD}}{P_{\rm UL}} A_{\rm DD} \right]^{\frac{1}{\alpha}} r_{\rm UL}^{\frac{2}{\alpha}} f(r_{\rm UL}) f(r_{\rm DL}) dr_{\rm DL} dr_{\rm UL} \\ &+ \int_{L}^{\infty} \int_{L}^{\sqrt{\frac{P_{\rm UL}}{P_{\rm DL}}A_{\rm DL}}} r_{\rm DL} \left[\frac{P_{\rm DD}}{P_{\rm DL}} A_{\rm DD} \right]^{\frac{1}{\alpha}} r_{\rm DL}^{\frac{2}{\alpha}} f(r_{\rm UL}) f(r_{\rm DL}) dr_{\rm UL} dr_{\rm DL} \end{split}$$

A tight approximation of the expressions of $A_{\rm UL}$ and $A_{\rm DL}^{(18)}$, denoted by \tilde{A} , can be used by substituting h with its mean value, $\bar{h} = \frac{1}{2\sqrt{\lambda_B}}$, in (4). Based on that, and by using the expressions of f in (13), the integration with respect to $r_{\rm DL}$, in the first part, I_1 , of the integrations in (18), is evaluated as follows

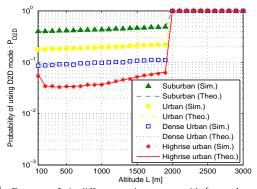


Fig. 4: P_{D2D} vs. L, in different environments, with { α , a, b, η_{LOS} , η_{NLOS} } are equal to {3.5, 27.23, 0.08, 2.3, 34}, {3.1, 12.08, 0.11, 1.6, 23}, {2.9, 4.88, 0.43, 1, 20}, and {2.7, 4.88, 0.43, 0.1, 21} for high-rise urban, dense urban, urban, and suburban environments, respectively.

$$\begin{split} I_{1} &= \int_{L}^{\infty} \int_{L}^{\sqrt{\frac{P_{\mathrm{DL}}}{P_{\mathrm{UL}}} A_{\mathrm{DL}}}} r_{\mathrm{UL}}} \left[\frac{P_{\mathrm{DD}} A_{\mathrm{DD}}}{P_{\mathrm{UL}} A_{\mathrm{UL}}} \right]^{\frac{1}{\alpha}} r_{\mathrm{UL}}^{\frac{2}{\alpha}} f(r_{\mathrm{UL}}) f(r_{\mathrm{DL}}) dr_{\mathrm{DL}} dr_{\mathrm{UL}} dr_{\mathrm{UL}} \\ &\approx \left[\frac{P_{\mathrm{DD}} A_{\mathrm{DD}}}{P_{\mathrm{UL}} \tilde{A}} \right]^{\frac{1}{\alpha}} \int_{L}^{\infty} \left[1 - \exp\left(-\lambda_{B} \pi \left[\frac{P_{\mathrm{DL}}}{P_{\mathrm{UL}}} r_{\mathrm{UL}}^{2} - L^{2} \right] \right) \right] \\ &\times \left[2\lambda_{B} \pi r_{\mathrm{UL}}^{1+\frac{2}{\alpha}} \exp\left(-\lambda_{B} \pi \left[r_{\mathrm{UL}}^{2} - L^{2} \right] \right) \right] dr_{\mathrm{UL}} \end{split}$$
(19)

By using the change in variables: $x = \lambda_B \pi r_{UL}^2$, and integration by parts [10, Eq. (3.381.3)], the integration in (19) is evaluated, which yields to

$$\begin{split} I_{1} &\approx \left[\frac{P_{\rm DD}A_{\rm DD}}{\pi\lambda_{B}P_{\rm UL}\tilde{A}}\right]^{\overline{\alpha}} \exp\left(2\lambda_{B}\pi L^{2}\right) \left[\exp\left(-\lambda_{B}\pi L^{2}\right)\Gamma\left(\frac{\alpha+1}{\alpha},\lambda_{B}\pi L^{2}\right)\right] \\ &- \left[\frac{P_{\rm UL}}{P_{\rm UL}+P_{\rm DL}}\right]^{\frac{\alpha+1}{\alpha}} \Gamma\left(\frac{\alpha+1}{\alpha},\left[\frac{P_{\rm UL}+P_{\rm DL}}{P_{\rm UL}}\right]\lambda_{B}\pi L^{2}\right)\right]. \end{split}$$
(20)

Since the PDF expression of $r_{\rm UL}$ is the same as that of $r_{\rm DL}$, the second part of the integrations in (18) is expressed as in (20). Based on that, the final expression of $\bar{d}_{\rm th}(L)$ is given by (14), which completes the proof.

REFERENCES

- M. Mozaffari, W. Saad, M. Bennis, and M. Debbah, "Unmanned Aerial Vehicle With Underlaid Device-to-Device Communications: Performance and Tradeoffs," *IEEE Trans. Wireless Commun.*, vol. 15, no. 6, pp. 3949–3963, 2016.
- [2] A. Orsino et Al., "Effects of Heterogeneous Mobility on D2D- and Drone-Assisted Mission-Critical MTC in 5G," *IEEE Commun. Mag.*, vol. 55, no. 2, pp. 79–87, 2017.
- [3] X. Li, D. Guo, H. Yin, and G. Wei, "Drone-Assisted Public Safety Wireless Broadband Network," *IEEE Wireless Commun. and Networking Conf. Workshops*, 2015.
- [4] S. M. A. Kazmi et Al., "Mode Selection and Resource Allocation in Device-to-Device Communications: A Matching Game Approach," *IEEE Trans. Mobile Comput.*, vol. 16, no. 11, pp. 3126 – 3141, 2017.
- [5] M. Haenggi, "Mean Interference in Hard-Core Wireless Networks," *IEEE Commun. Letters*, vol. 15, no. 8, pp. 792 – 794, 2011.
- [6] R. Yaliniz, A. Keyi, and H. Yanikomeroglu, "Efficient 3-D Placement of an Aerial Base Station in Next Generation Cellular Networks," *IEEE International Conf. on Commun. (ICC)*, 2016.
- [7] X. Xu, Y. Zhang, Z. Sun, Y. Hong, and X. Tao, "Analytical Modeling of Mode Selection for Moving D2D-Enabled Cellular Networks," *IEEE Commun. Letters*, vol. 20, no. 6, pp. 1203 – 1206, 2016.
- [8] A. Al-Hourani, R. J. Evans, and S. Kandeepan, "Nearest Neighbor Distance Distribution in Hard-Core Point Processes," *IEEE Commun. Letters*, vol. 20, no. 9, pp. 1872 – 1875, 2016.
- [9] A. Omri and M. O. Hasna, "Modelling and Performance Analysis of 3-D Heterogeneous Networks with Interference Management," *IEEE Commun. Letters*, 2017.
- [10] I.S. Gradshteyn and I.M. Ryzhik, "Table of Integrals, Series, and Products," *Elsevier Inc.*, 2007.