Nonlocal Lubrication Forces and the Sedimentary Jamming Front

C. P. Ortiz,^{1,2} T. A. Brzinski III,¹ D. J. Durian¹

¹Department of Physics & Astronomy, University of Pennsylvania, Philadelphia, PA 19104, USA

²Department of Earth & Environmental Science,

University of Pennsylvania, Philadelphia, PA 19104, USA

(Dated: ***September 12, 2017^{***})

We formulate a nonlinear partial differential *sedimentation equation* to describe spatiotemporal changes in concentration for sedimenting particles at low Reynolds number. It is based on two fluid-mediated forces. One is the viscous interaction of a particle with the surrounding suspension, which causes the settling speed to decrease with increasing volume fraction according to an empirical hindered settling function; we constrain its form by a comprehensive data compilation. The other ingredient is a nonlocal lubrication force set by the spatial gradient in the time derivative of volume fraction. It resists change in separation between neighboring particles, and balances gravity in the accumulating sediment. These forces, plus gravity and mass conservation, lead to the sedimentation equation. We report linear response plus asymptotic analysis and numerical solution for the shape of the stationary jamming front between sediment and suspension that moves upwards at constant shape and speed. Due to the nonlocal lubrication forces, the width of the front increases with the volume fraction of the suspension. (Version dated September 12, 2017)

PACS numbers:

Tables of physical reference data for disordered particulate solids do not exist [1], in part because each colloidal particle or grain is unique, but more crucially because packing structures are history dependent. Even for idealized monodisperse hard spheres, the range for mechanical stability can be tuned from "random loose" to "random close" packing [2] and neither concept is straightforward to rigorously define [3]. Furthermore the volume fraction generally varies with both position and time wherever there is a transition from a driven to a jammed state, such as in impact, sedimentation, or clogging in a hopper. In such phenomena, the unjammed flowing grains are at a lower density, and in order to jam they must come together and squeeze out any intervening gas or liquid across the portion of the sample where there is a concentration gradient. The fundamental question, then, regards the nature of the *jamming front* that sweeps across a system as it comes to rest, and the underlying grainscale behavior.

To isolate the baseline physics for jamming kinetics, we focus on the sedimentary jamming front that moves up as particles in a Newtonian fluid move down and collect into a jammed solid at the bottom of a sample. This is perhaps the simplest and most idealized jamming front because it is planar and stationary – moving at constant speed and shape for tall samples. While much is known [4–9] and still being learned [10–13] about the dynamics of sedimenting particles high above the jamming front, the behavior *at* the jamming front is unexplored. If considered at all, the density profile across the jamming front is taken to be a step function, treated as a moving boundary condition [4].

In reality the jamming front is not perfectly sharp. To understand its width, we consider the *lubrication flow* of fluid being squeezed out from in between neighboring grains as their surfaces approach. By contrast, the downward settling speed in the suspension is set by a permeation flow between moving grains of fixed average separation. As we will show, there arises a net lubrication force on grains near the front that is nonlocal – it depends on the spatial gradient of the rate of change of separation. Such forces are key to the nature of the sedimentary jamming front, and in fact can bring the particles to an effective halt without need to consider actual contacts. They also arise in general whenever the density changes with time in a spatially non-uniform way, as in the behavior of a sinusoidal density fluctuation or in more complex phenomena such as impact or clogging.

To predict the shape of the sedimentary jamming front, the most basic ingredient is the average settling speed $v(\phi_{\alpha})$ of a suspension of uniform solids volume fraction ϕ_o in a vertical container with constant cross section. In spite of decades of research [5–8, 10, 11], there is no final consensus or theoretical understanding for the socalled hindered settling function $h(\phi_o) \equiv v(\phi_o)/v_s$, where $v_s = \Delta \rho g d^2 / (18\eta)$ is the Stokes settling speed of a single sphere of diameter d = 2a in a fluid with viscosity η and particle-fluid density difference $\Delta \rho$. The corresponding average upward drag force on a sphere is $6\pi \eta a v / h(\phi_o)$. To help elucidate the form of $h(\phi_o)$ at large ϕ_o we have gathered experimental data from many sources, where the Reynolds number is less than 1 and the Péclet number varies widely (Pe = $v_s a/D_o$ where $D_o = k_B T/6\pi \eta a$ [11]). Compiled data come from three standard types of measurement [14]: the speed of the supernatant-suspension interface [5, 15–24], the steady-state suspension height versus fluidization speed [5, 25, 26], and the permeability for static porous media [3, 27]. For the latter, Darcy's law is $v = K d^2 \nabla p / \eta$ and we may connect the permeability K to the hindered settling speed driven by pressure

gradient of magnitude $\nabla p = |\nabla p| = \Delta \rho g$. For compressed spheres, permeability data are well-described by the Kozeny-Carman function $K = (1 - \phi_o)^3/(180\phi_o^2)$, which gives $K_c = 6.3 \times 10^{-4}$ at random close packing at $\phi_o \rightarrow \phi_c = 0.64$ [27, 28].

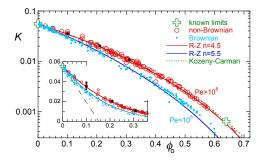


FIG. 1: Dimensionless speed $K = \eta v / (\nabla p d^2)$ versus solids volume fraction ϕ_o , where η is fluid viscosity, d = 2a is particle diameter, and ∇p is the magnitude of the driving pressure gradient. For settling, the latter is density difference times gravity, $\nabla p = \Delta \rho g$, and the hindered settling function is h =18K. The two known limits are the Stokes value $K_s = 1/18$ at $\phi_o = 0$ and $K_c = 6.3 \times 10^{-4}$ at $\phi_c = 0.64$ [27]. Circles are for larger non-Brownian particles [Pe > $\mathcal{O}(10^8)$]; open are data from Refs. [5, 15, 20, 22, 25], and solid are our own data on the supernatant-suspension interface speed for four different particle sizes [14]. Small solid squares are for smaller Brownian particles [16-19, 21, 23, 24, 26, 29]. Details and data tables are given in [14]. The solid curves are the Richardson-Zaki form $K = (1/18)h(\phi_o) = (1/18)(1-\phi_o)^n$ with exponents as labeled. The dashed curve, nearly indistinguishable from n = 4.5, is $K = (1/18) \exp[-4.76\phi_o - 5.75\phi_o^3]$. The dotted curve is the Kozeny-Carman form $K = (1 - \phi_o)^3 / (180\phi_o^2)$. The dashed line in the inset is $K = (1/18)(1 - 6.55\phi_o)$ [30].

Fig. 1 displays all compiled data for the dimensionless settling speed $K = \eta v / (\Delta \rho g d^2)$ versus particle volume fraction ϕ_o . As such the Stokes limit at $\phi_o = 0$ is $K_s = 1/18$. Surprisingly, all data sets sort cleanly onto two different branches starting at K_s : one for larger particles and one for smaller Brownian particles. The non-Brownian branch has a faster sedimentation speed and nearly merges smoothly onto the K_c limit and Kozeny-Carman equation for the permeability of random closepacked spheres. At all ϕ_o both branches of data are well-described by a Richardson-Zaki form $K(\phi)/K_s =$ $h(\phi_o) = (1 - \phi_o)^n$. Literature values for the exponent vary widely; a recent review [11] shows two data sets for $\phi \leq 0.4$ [20, 22] and states " $n \approx 5$ most accurately represents the experimental data for small Reynolds number ... this correlation is likely to be inaccurate when approaching maximum packing." Our compilation makes a strong case for n = 4.5 for non-Brownian particles both from sedimentation/fluidization speeds, but also from permeability data near ϕ_c [14]. For "small" Péclet numbers below $Pe_c \approx 10^8$, data lie on the Brownian branch and are well-described by n = 5.5 [14]. The extraordinarily large value of Pe_c is puzzling [31], and means that

only a surprisingly small amount of Brownian motion is needed to affect sedimentation behavior. This is even more extreme than the sensitivity of the reversibility of shear-induced rearrangements to thermal noise [32].

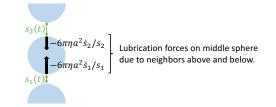


FIG. 2: The surface-surface separations $s_1(t)$ and $s_2(t)$ can decrease with time and cause a net upward lubrication force on the middle sphere, leading to Eq. (1).

The second ingredient arises from the lubrication force $6\pi\eta a^2\dot{s}/s$ acting between two spheres when their surfacesurface separation *s* changes [11, 14, 33]. In particular, the *net* upward lubrication force on a particle due to neighbors with gaps s_2 above and at s_1 below is $F_{lub} =$ $6\pi\eta a^2(\dot{s}_2/s_2 - \dot{s}_1/s_1)$ where $(\dot{s}_2/s_2 - \dot{s}_1/s_1) \approx \Delta z \frac{\partial}{\partial z}(\dot{s}/s)$ and $\Delta z = 2a$ (see Fig. 2). Throughout, we take +z to be upward. The surface-surface gaps must vanish linearly on approach to close-packing, $s \propto (\phi_c - \phi)$, which gives $\dot{s}/s = -\dot{\phi}/(\phi - \phi_c)$. Altogether, the (upward) *z*component of the net lubrication force is then

$$F_{lub} = -12\pi\beta\eta a^3 \frac{\partial}{\partial z} \left(\frac{\dot{\phi}}{\phi_c - \phi}\right). \tag{1}$$

Here we introduce β as a dimensionless parameter of order 1 to account for geometrical factors related to the three-dimensional constellation of neighbors and relative motion that is not along the line of centers. In principle, β could vary with ϕ and also, for a non-Newtonian fluid, with $\dot{\phi}$. Eq. (1) is a kind of mean-field expression that ought to hold on average for different particle configurations with the same coarse-grained concentration field. It is nonzero whenever there is a spatial gradient in the rate at which the volume fraction changes with time. This non-local force plays a crucial role in the kinetics of jamming, but we are unaware of prior formulation.

For small Reynolds numbers the upward forces of gravity, hindered settling and lubrication must sum to zero:

$$-\Delta mg - \frac{6\pi\eta av}{h} - 12\pi\beta\eta a^3 \frac{\partial}{\partial z} \left(\frac{\dot{\phi}}{\phi_c - \phi}\right) = 0. \quad (2)$$

The (upward) z-component of the average local instantaneous settling velocity is therefore

$$v = -\left[v_s + 2\beta a^2 \frac{\partial}{\partial z} \left(\frac{\dot{\phi}}{\phi_c - \phi}\right)\right]h. \tag{3}$$

Inserting this expression into the convection-diffusion equation, which expresses mass conservation as $\partial \phi / \partial t =$

 $\nabla \cdot (-\boldsymbol{v} + D\nabla)\phi$, gives a partial-differential *sedimentation equation* for how the vertical particle concentration profile changes with time:

$$\frac{\partial \phi}{\partial t} = \frac{\partial}{\partial z} \left\{ \left[v_s + 2\beta a^2 \frac{\partial}{\partial z} \left(\frac{\dot{\phi}}{\phi_c - \phi} \right) \right] h\phi + D \frac{\partial \phi}{\partial z} \right\}.$$
(4)

Without lubrication ($\beta = 0$), this equation is well known (see e.g. Eq. (6.31) of Ref. [11]). With lubrication, it is similar in spirit to the drainage equation for foams, where liquid flows down between bubbles and eventually halts due to balance of gravity and capillarity [34–36]. For sedimenting non-Brownian particles, by contrast, flow slows to an *effective* halt according to Eq. (4) due to balance of gravity and lubrication. In this picture, particles never come into actual contact; this must fail at some level due to molecular and particle-roughness effects, but ought to capture fluid-grain interactions during concentration change.

As a first application, we find the time-response of small sinusoidal density fluctuations of wavenumber k. Inserting $\phi(z,t) - \phi_o = \varepsilon_o \exp[i(kz + \omega t)]$ into Eq. (4) and expanding for small ε_o yields the dispersion relation

$$\omega(k) = \frac{kv_s(h_o + h'_o\phi_o) + iD_ok^2}{1 + 2\beta_o h_o\phi_o(ka)^2/(\phi_c - \phi_o)},$$
(5)

where $h_o = h(\phi_o), h'_o = h'(\phi_o), \beta_o = \beta(\phi_o), D_o =$ $D(\phi_o)$, and derivatives of β and D with ϕ do not enter. The phase speed $v_p(k) = \operatorname{Re}[\omega(k)]/k$, and damping rate $\Gamma(k) = \text{Im}[\omega(k)]$, are both reduced from the no-lubrication ($\beta = 0$) behavior by a common factor. This is illustrated in Fig. 3 for a suspension with $\beta = 1$, $\phi_c = 0.64$ and a Richardson-Zaki hindered settling function with n = 4.5. Evidently, the reduction factor is nearly ϕ_o -independent over a wide range of densities, roughly $0.15 < \phi_o < 0.55$. For long wavelength perturbations, the no-lubrication behavior is approached. For shorter wavelengths, lubrication is increasingly important and both phase speeds and damping rate decrease; the large-k limiting behaviors are $v_p(k) \to \mathcal{O}(v_s/(ka^2))$ and $\Gamma(k) \to \mathcal{O}(D_o/a^2)$. Interestingly, the latter is constant and does not grow as k^2 ; such relaxation is nondiffusive, and should be expected even in the absence of gravity $(v_s = 0)$.

As a second application, we consider the generic sedimentation problem of an initial volume fraction ϕ_o that is uniform across a vertical sample of constant cross section. Then the suspension settles at speed $v_o = v_s h_o$ without changing density except where the particles begin to sense, and ultimately join, the jammed sedimentary deposit at the bottom of the sample. At issue, then, is the *shape* of the density profile at the upward-moving *jamming front* between the sediment and the suspension. If the sample is tall enough, then the front ought to develop a constant shape and, by mass conservation, move

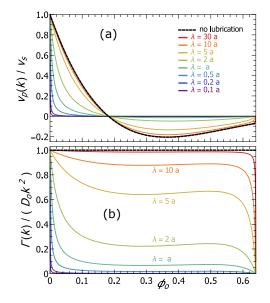


FIG. 3: (a) Speed and (b) damping rate of a small sinusoidal perturbation, $\phi(z,t) - \phi_o = \delta \phi \exp[ik(z + v_p t) - \Gamma t]$, for several wavenumbers $k = 2\pi/\lambda$. Here v_s is the single-sphere Stokes settling speed, *a* is sphere radius, and results are shown for n = 4.5 and $\beta = 1$. The perturbation moves down for $v_p(k) > 0$ and up for $v_p(k) < 0$, as is well known [11], but with previously unrecognized *k* dependence due to lubrication.

upwards at constant speed $v_c = v_o \phi_o/(\phi_c - \phi_o)$. Thus we seek a stationary solution $\phi(z,t) = \phi(z - v_c t)$ by taking $\partial/\partial z \rightarrow d/dz$ and $\partial/\partial t \rightarrow -v_c d/dz$. Integrating over position from z to $+\infty$, where volume fraction goes from $\phi(z)$ to ϕ_o , gives an ordinary differential equation (ODE) for the non-Brownian case that can be written

$$\frac{\phi - \phi_c}{\phi_o - \phi_c} = \frac{h\phi}{h_o\phi_o} - \frac{2\beta h\phi a^2}{\phi_c - \phi_o} \frac{d}{dz} \left(\frac{d\phi/dz}{\phi_c - \phi}\right).$$
(6)

The asymptotic solutions are $\phi(z) - \phi_o \propto \exp[-\kappa_1 z]$ for $z \gg 0$ high up in the suspension, and $\phi_c - \phi(z) \propto \exp[-(\kappa_2 z)^2/2]$ for $z \ll 0$ deep down in the sediment, where respective decay rates are given by

$$(a\kappa_1)^2 = \frac{\phi_c - \phi_o}{2\beta_o h_o \phi_o} \left[\frac{\phi_c}{\phi_o} + \frac{(\phi_c - \phi_o)h'_o}{h_o} \right], \qquad (7)$$

$$(a\kappa_2)^2 = \frac{\phi_c - \phi_o}{2\beta_o h_o \phi_o}.$$
(8)

The width of the jamming front is thus of order $a\sqrt{\beta_o h_o \phi_o/(\phi_c - \phi_o)}$. In the limit $\beta = 0$ of no lubrication, it becomes a step function. With increasing lubrication and initial volume fraction, it broadens and actually diverges as $\phi_o \rightarrow \phi_c$. Behavior at higher ϕ , and for the more usual case $\{\beta = 0, D > 0\}$, is discussed in the Supplement [14].

The sedimentation ODE of Eq. (6) is nonlinear and becomes singular at jamming. To find numerical solutions, we change of variables to transform Eq. (6) into a system of two linear ODEs that are numerically integrable

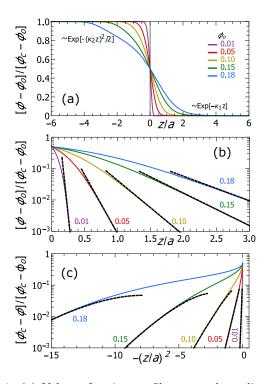


FIG. 4: (a) Volume fraction profile across the sedimentary jamming front, scaled to decay from 1 to 0 in going from the sediment into the suspension, for various initial volume fractions as labeled. The curves are numerical solutions of Eq. (6) for suspensions with $\phi_c = 0.64$, $\beta = 1$, and $h(\phi) = (1 - \phi)^{4.5}$ Asymptotic behaviors labeled in (a) are illustrated by dashed curves in (b,c) with decay constants given by Eqs. (7-8).

by standard methods [14]. Example numerical solutions for the shape of jamming front are collected in Fig. 4 for non-Brownian suspensions at several initial volume fractions, with $\beta = 1$ and hindered settling function given by the Richardson-Zaki form with n = 4.5. All curves have the correct asymptotic approach to ϕ_c for $z \ll 0$, and to ϕ_o for $z \gg 0$, showing that the sedimentation equation captures the full range of behavior – including the jamming limit where sedimentation is effectively halted by lubrication alone. And, as expected, the jamming front broadens as ϕ_o increases.

In conclusion, we have made two substantial advances on the venerable problem of sedimentation. The first is an unexpected collapse of multiple hindered settling data sets onto two well-separated and tightly-defined branches for Brownian and non-Brownian spheres, with a crossover at surprisingly high Péclet number. The second is a nonlinear partial differential sedimentation equation, based on a previously unrecognized non-local lubrication force, that accounts for how the particle concentration field evolves for nonuniform sedimenting suspension. While our primary motivation and application was the kinetics of jamming and the shape of the jamming front, which broadens with increasing lubrication effects, nonlocal lubrication forces could have far reaching consequences even in the absence of gravity ($v_s = 0$). First, the particle concentration does not evolve diffusively: To the righthand side of $\partial \phi / \partial t = D \nabla^2 \phi$ should be added a term of order $\nabla^2 [a^2 (\partial \phi / \partial t) / (\phi_c - \phi_o)]$ that cannot be neglected at large k or high concentrations. Second, this introduces a range of longer relaxation times that ought to affect suspension rheology more deeply than just an increase in Newtonian viscosity, e.g. for dilatant suspensions in nonuniform shear.

We thank P. Arratia, J. Brady, M. Brenner, E. Guazzelli, G. Homsy, A. Ladd, T. Lubensky, J. Martin, D. Pine, D. Salin, P. Tong, S. Torquato, D. Weitz, and P.-Z. Wong for helpful conversations. This work was supported by the NSF through grant numbers DMR-1305199 and MRSEC/DMR-112090.

- S. V. Franklin and M. D. Shattuck, Handbook of Granular Materials (CRC Press, NY, 2016).
- [2] G. R. Farrell, K. M. Martini, and N. Menon, Soft Matter 6, 2925 (2010).
- [3] S. Torquato, Random Heterogeneous Materials (Springer, NY, 2001).
- [4] G. J. Kynch, Trans. Faraday Soc. 48, 166 (1952).
- [5] J. F. Richardson and W. N. Zaki, Trans. Instn. Chem. Engrs. **32**, s82 (1954).
- [6] A. Barnea and J. Mizrahi, Chem. Eng. J. 5, 171 (1973).
- [7] J. Garside and M. R. Al-Dibouni, Ind. Eng. Chem. Process Des. Dev. 16, 206 (1977).
- [8] R. H. Davis and A. Acrivos, Ann. Rev. Fluid Mech. 17, 91 (1985).
- [9] A. P. Philipse, Current Opinion in Colloid and Interface Science 2, 200 (1997).
- [10] E. Guazzelli and J. Hinch, Ann. Rev. Fluid Mech. 43, 97 (2011).
- [11] E. Guazzelli and J. F. Morris, A Physical Introduction to Suspension Dynamics (Cambridge Press, NY, 2012).
- [12] R. Piazza, Rep. Prog. Phys. **77**, 056602 (2014).
- [13] T. Goldfriend, H. Diamant, and T. A. Witten, Phys. Rev. Lett. 118, 158005 (2017).
- [14] See Supplementary Material at ... for details and data tables for the settling speed compilation, including original data, as well as further theoretical details pertaining to the sedimentation equation and its numerical solution.
- [15] D. R. Oliver, Chem. Eng. Sci. 16, 230 (1961).
- [16] R. Buscall, J. W. Goodwin, R. H. Ottewill, and T. F. Tadros, J. Coll. I. Sci. 85, 78 (1982).
- [17] M. M. Kops-Werkhoven and H. M. Fijnaut, J. Chem. Phys. 77, 2242 (1982).
- [18] J.-C. Bacri, C. Frénosis, M. Hoyos, R. Perzynski, N. Rakotomalala, and D. Salin, Europhys. Lett. 2, 123 (1986).
- [19] R. H. Davis and M. A. Hassen, J. Fluid Mech. 196, 107 (1988).
- [20] J. M. Ham and G. M. Homsy, Int. J. Multiphase Flow 14, 533 (1988).
- [21] S. E. Paulin and B. J. Ackerson, Phys. Rev. Lett. 64, 2663 (1990).

- [22] H. Nicolai, B. Herzhaft, E. J. Hinch, L. Oger, and E. Guazzelli, Phys. Fluids 7, 12 (1995).
- [23] K. Benes, P. Tong, and B. J. Ackerson, Phys. Rev. E 76, 056302 (2007).
- [24] S. Buzzaccaro, A. Tripodi, R. Rusconi, D. Vigolo, and R. Piazza, J. Phys.: Condens. Matter 20, 494219 (2008).
- [25] J. M. Ham, S. Thomas, E. Guazzelli, G. M. Homsy, and M.-C. Anselme, Int. J. Multiphase Flow 16, 171 (1990).
- [26] J.-Z. Xue, E. Herbolzheimer, M. A. Rutgers, W. B. Russel, and P. M. Chaikin, Phys. Rev. Lett. 69, 1715 (1992).
- [27] G. S. Beavers, E. M. Sparrow, and D. E. Rodenz, J. Appl. Mech. 40, 655 (1973).
- [28] E. Verneuil and D. J. Durian, Eur. Phys. J. E 34, 65 (2011).
- [29] J. Martin, N. Rakotomalala, and D. Salin, Phys. Fluids

7, 2510 (1995).

- [30] G. K. Batchelor, J. Fluid Mech. 52, 245 (1972).
- [31] J. F. Brady suggests the problem is not so acute if thought of in terms of a critical particle size: $\text{Pe}_c = 4\pi\Delta\rho g a_c^4/3k_bT \approx 10^8$ gives $a_c \approx 70(k_BT/\Delta\rho g)^{1/4}$.
- [32] S. Farhadi and P. E. Arratia, Soft Matter 13, 4278 (2017).
- [33] H. Brenner, Chem. Eng. Sci. 16, 242 (1961).
- [34] G. Verbist and D. Weaire, Europhys. Lett. 26, 631 (1994).
- [35] S. A. Koehler, S. Hilgenfeldt, and H. A. Stone, Phys. Rev. Lett. 82, 4232 (1999).
- [36] A. Saint-Jalmes, M. Vera, and D. Durian, Europhys. Lett. 50, 695 (2000).