arXiv:1710.07260v2 [hep-ph] 15 Jan 2018

Searching for new scalar bosons via triple-top signature in $cg \to tS^0 \to tt\bar{t}$

Masaya Kohda¹, Tanmoy Modak¹, Wei-Shu Hou^{1,2}

¹Department of Physics, National Taiwan University, Taipei 10617, Taiwan and

²ARC CoEPP at the Terascale, School of Physics, University of Melbourne, Vic 3010, Australia

The alignment phenomenon, that the 125 GeV h^0 boson so resembles the Standard Model Higgs boson, can be understood in a two Higgs doublet model without discrete symmetry. New Yukawa couplings ρ_{tt} and ρ_{tc} offer new avenues to discover the extra scalar H^0 and pseudoscalar A^0 . We propose to search for $cq \to tH^0$, tA^0 followed by H^0 , $A^0 \to t\bar{t}$, $t\bar{c}$, where same-sign dileptons could be the harbinger, with triple-top, in the signature of three leptons plus three b-jets, as confirmation. Discovery could touch upon the origin of baryon asymmetry of the Universe.

Introduction. — With discovery of the 125 GeV boson h^0 [1], existence of a second weak scalar doublet seems plausible, especially since known fermions all come in three copies. The h^0 boson resembles closely [2] the Higgs boson of the Standard Model (SM). For usual two Higgs doublet models (2HDM), such as 2HDM II that arises with supersymmetry, this "alignment" phenomenon suggests that the second doublet Φ' is rather heavy, i.e. in the decoupling limit [3]. While consistent with absence of beyond SM (BSM) physics so far at the Large Hadron Collider (LHC), having $m_{\Phi'}$ much above the TeV scale [4] is in strong contrast with $m_{h^0} \cong 125$ GeV.

It was pointed out [5] recently that, if one drops the usual discrete Z_2 symmetry that forbids flavor changing neutral Higgs (FCNH) couplings [6], then alignment automatically emerges when all extra Higgs quartic couplings are $\mathcal{O}(1)$: extra Higgs bosons, sub-TeV in mass, could have extra Yukawa couplings shielded from us by alignment. Most interesting would be the diagonal ρ_{tt} and the FCNH ρ_{tc} couplings, where ρ_{tt} is the combination of two Yukawa couplings orthogonal to the one that gives $y_t = \sqrt{2}m_t/v \approx 1$, with v the vacuum expectation value (VEV). Thus, $\rho_{tt} \sim \mathcal{O}(1)$ is plausible.

Since $\mathcal{O}(1)$ extra Higgs quartic couplings can produce the needed first order electroweak phase transition (EWPT), it was shown [7] recently that a complex ρ_{tt} order 1 in strength can drive electroweak baryogenesis (EWBG) rather efficiently. In case $|\rho_{tt}|$ is accidentally small, ρ_{tc} could be a second option for EWBG, if it is $\mathcal{O}(1)$ in strength and with near maximal phase.

Sizable ρ_{tt} motivates one to consider $qq \to S^0 \to t\bar{t}$ search, where $S^0 = H^0$, A^0 are the *CP*-even and odd scalars of 2HDM, respectively. This search is, however, hampered by interference [8] with the large, underlying $gg \to t\bar{t}$ production, although a recent ATLAS study [9] is indicative of experimental capabilities. For $gg \to S^0 \to t\bar{c} \text{ (and } \bar{t}c) \text{ search, Ref. [10] suggests that ex$ isting 13 TeV data can already probe down to $\rho_{tc} \lesssim 0.1$ for scalar mass below 400 GeV, and sensitive to larger ρ_{tc} values at higher mass. This search is akin to s-channel single top (i.e. tb) search, and ATLAS and CMS experiments are encouraged to update to 13 TeV.

Even the $t\bar{c}$ resonance search, however, would suffer

from t + j $(t \rightarrow b\ell\nu)$ mass resolution, which could approach [11, 12] 200 GeV, depending on background. As the cross section is considerably below s-channel single top, the road to discovery could be long. With emphasis on clear discovery, in this Letter we suggest to search via $cg \to tS^0$ [13, 14], in particular in the triple-top or $tt\bar{t}$ final state. This is because the SM cross section at fb order [15] is far below $\sigma(cg \to tS^0) \sim \text{pb}$ level for $\rho_{tc} \sim 1$, which we display in Fig. 1 for $m_{S^0} \in (350, 700)$ GeV.

The tree level $2 \rightarrow 2$ process $cq \rightarrow tS^0$ is not too different in cross section from the loop generated $gg \to S^0$ process, but the signature is more exquisite. The precursor or harbinger may in fact come in same-sign dilepton plus jets (SS2 ℓ), which we also study and find $cq \to tS^0 \to tt\bar{c}$ to be rather important. But this signature could arise from a plethora of BSM physics. The $3b3\ell$ signature, or "triple-top", would be less equivocal, with $cg \rightarrow tS^0 \rightarrow$ $tt\bar{t}$ a likely leading process.

Extra Yukawa interactions.— Following Refs. [5] and [7], we take the Higgs potential, which we do not display, to be CP-conserving. The observed alignment, that h^0 resembles closely the SM Higgs boson, means the mixing angle $\cos \gamma$ (analogous to $\cos(\beta - \alpha)$ in 2HDM II) between CP-even bosons h^0 and H^0 is rather small. Taking $\cos \gamma \to 0$, the alignment limit, h^0 turns into the SM

 $\rho_{tc} = 1$

 $\rho_{\rm tc} = 0.5$

 $\rho_{\rm tc} = 0.1$

450

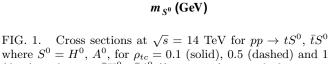
400

10

αJ 10⁻

10

350



500

550

tt A⁶

600

650

700

where $S^0 = H^0$, A^0 , for $\rho_{tc} = 0.1$ (solid), 0.5 (dashed) and 1 (dots), and $pp \to t\bar{t}H^0$, $t\bar{t}A^0$ (for $\rho_{tt} = 1$) as marked.

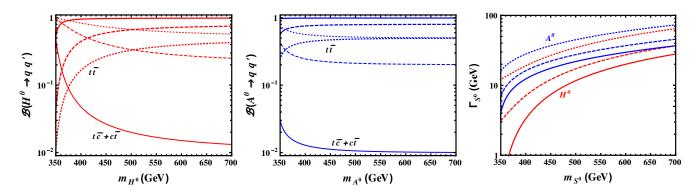


FIG. 2. Branching ratios for H^0 [left], A^0 [center] into $t\bar{t}$ and $t\bar{c} + \bar{t}c$, for $\rho_{tt} = 1$ and $\rho_{tc} = 0.1$ (solid), 0.5 (dashed) and 1 (dots), and corresponding widths [right], where $\Gamma_{A^0} > \Gamma_{H^0}$ for each ρ_{tc} .

Higgs boson that generates all masses, while

$$m_{H^0}^2, \ m_{A^0}^2 = m_{H^\pm}^2 + \frac{1}{2}(\eta_4 \pm \eta_5)v^2,$$
 (1)

$$m_{H^{\pm}}^2 = \mu_{22}^2 + \frac{1}{2}\eta_3 v^2, \qquad (2)$$

where $\mu_{22}^2 > 0$ is the inertial mass of the heavy Higgs doublet Φ' , and η_3 , η_4 and η_5 are Higgs quartic couplings (see Ref. [5]). If the η_i s are all positive, which would facilitate alignment, then $m_{H^0} > m_{A^0}$. But this condition is not necessary. The principle raised in Ref. [5] is to have all dimensionless parameters in Higgs potential of $\mathcal{O}(1)$, including μ_{22}^2/v^2 . This is precisely the condition needed for EWBG [7], at least for generating first order EWPT. Since μ_{22}^2 is a decoupling mass, not allowing it to damp away EWBG automatically implies sub-TeV m_{H^0} , m_{A^0} . In fact, if one wishes to have the η_i s to be within some perturbative range, then these extra scalars should not be much heavier than 500 GeV.

Having motivated the range for m_{S^0} , we shall take $\cos \gamma \to 0$ (and $-\sin \gamma \to 1$) throughout our study. The exotic Yukawa couplings for up-type quarks are

$$\frac{\rho_{ij}}{\sqrt{2}} \bar{u}_{iL} (H^0 + i A^0) u_{jR} + \text{h.c.}, \qquad (3)$$

where, after diagonalizing the mass (and Yukawa) matrices of h^0 , ρ_{ij} is in general nondiagonal, but plausibly [5] shares the same "flavor organization" features of SM, i.e. trickling down of off-diagonal elements as reflected in the *observed* quark masses and mixings. It is by this argument that we expect ρ_{tt} and ρ_{tc} to be $\mathcal{O}(y_t)$, where $y_t \cong 1$ is the top quark Yukawa coupling in SM. Likewise, ρ_{bb} and $\rho_{\tau\tau}$ (and $\rho_{\tau\mu}$) should not be much larger than the respective y_b and y_{τ} . Note that $\rho_{ct} \simeq 0$ is demanded by *B* physics constraints [10] (see also Ref. [16]).

In the following, we set $\rho_{ij} = 0$ except for ρ_{tt} and ρ_{tc} . We plot the H^0 , $A^0 \to t\bar{t}$, $t\bar{c}$ branching ratios in Fig. 2 for $\rho_{tt} = 1$ and $\rho_{tc} = 0.1$ (solid), 0.5 (dashed) and 1 (dots), and leading order (LO) total widths Γ_{H^0} and Γ_{A^0} in third panel. We assume H^0 , A^0 and H^{\pm} to be sufficiently close in mass, such that decays like $H^0 \to A^0 Z^0$, $H^{\pm}W^{\mp}$ are kinematically forbidden. Also not displayed is a small branching into gg final state close to $t\bar{t}$ threshold, which does not affect our analysis. To avoid further model dependence such as ignoring all other ρ_{ij} and top width effects, we study above $t\bar{t}$ threshold.

Same-sign dilepton.— As discussed in Introduction, sizable ρ_{tt} and ρ_{tc} generate $gg \to S^0 \to t\bar{t}, t\bar{c}, \bar{t}c$, where $S^0 = H^0, A^0$. But the former process is hampered by interference [8] with $t\bar{t}$ background, while both may suffer in significance [11] because of poor $t\bar{t}$ or tj mass resolution, where j is a light jet. Our proposed strategy is to utilize $\rho_{tc} \neq 0$ to search for $cg \to tS^0$, which gives rise to $tt\bar{t}, tt\bar{c}$ and $t\bar{t}c$ plus conjugate final states. While the true target is triple-top, an intermediate step would be same-sign dileptons, which the $tt\bar{c}, \bar{tt}c$ final states can also feed, but is rather suppressed in SM.

Whether same-sign dileptons or triple-top, we include $t\bar{t}S^0$ production [17] followed by $S^0 \rightarrow t\bar{t}, t\bar{c}, t\bar{c}$. Using MadGraph5_aMC@NLO [18] and adopting NN23LO1 PDF set [19], the $t\bar{t}S^0$ cross section is given also in Fig. 1, where $t\bar{t}A^0$ is larger than $t\bar{t}H^0$. While almost two orders below tS^0 for $\rho_{tc} \simeq 1$, it can feed our signatures, and would dominate over tS^0 for low ρ_{tc} [20].

The SS2 ℓ signature is defined as two leptons with same charge plus at least three jets, with at least two jets identified as *b*-jets, and missing transverse energy E_T^{miss} . The SM background processes are $t\bar{t}Z$, $t\bar{t}W$, tZ+ jets, 3t + j, 3t + W, 4t, and $t\bar{t}h$. The $t\bar{t}$ and Z/γ^* + jets processes, which have large cross sections, may contribute to background if the charge of a lepton gets misidentified (charge- or *Q*-flip), with probability taken as 2.2×10^{-4} [21, 22] in our analysis.

We use MadGraph5_aMC@NLO to generate event samples at LO for pp collisions at $\sqrt{s} = 14$ TeV, interfaced with PYTHIA 6.4 [23] for showering and hadronization, and adopt MLM matching scheme [24] for matrix element and parton shower merging. The event samples are fed into Delphes 3.4.0 [25] for detector effects. Eq. (3) is implemented using FeynRules 2.0 [26].

The selection cuts are as follows. Transverse momenta

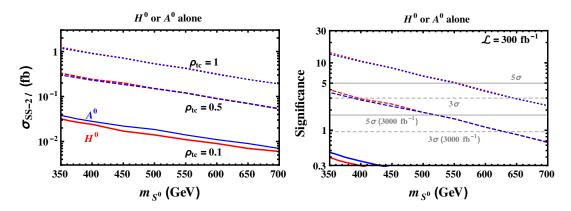


FIG. 3. SS2 ℓ [left] cross section (fb) and [right] significance (for 300 fb⁻¹) at $\sqrt{s} = 14$ TeV. For $\rho_{tc} = 0.1$, H^0 curve is lower.

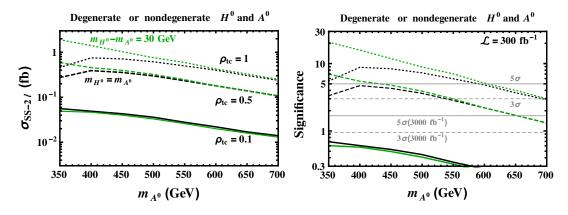


FIG. 4. Same as Fig. 3, but combining H^0 and A^0 for $m_{H^0} = m_{A^0}$ (dark black) and $m_{H^0} - m_{A^0} = 30$ GeV (light green).

 (p_T) of leading and subleading leptons > 25 GeV and 20 GeV, and > 30 GeV and 20 GeV, respectively for the two leading *b*-jets, while $E_T^{\text{miss}} > 30$ GeV. The pseudo-rapidity of the same-sign leptons and the two leading *b*-jets should satisfy $|\eta^{\ell}| < 2.5$ and $|\eta^{b}| < 2.5$, respectively. Separation between a *b*-jet and a lepton $(\Delta R_{b\ell})$, any two *b*-jets (ΔR_{bb}) , and any two leptons $(\Delta R_{\ell\ell})$ are required to be > 0.4. We reconstruct jets by anti- k_T algorithm with radius parameter R = 0.6 and take rejection factors 5 and 137 for *c*-jets and light-jets, respectively [27]. Finally, we require the scalar sum of transverse momenta, H_T , of two leading leptons and three leading jets to be > 300 GeV.

The 4t, $t\bar{t}Z$, tZ+ jets, $t\bar{t}W$ and $t\bar{t}h$ cross sections at LO

Backgrounds	Cross section (fb)	
$t\bar{t}Z$	0.04	
$t\bar{t}W$	0.72	
tZ+jets	0.001	
3t+j	0.0002	
3t + W	0.0004	
$t ar{t} h$	0.024	
4t	0.04	
Q-flip	0.04	

TABLE I. Backgrounds for same-sign dilepton at 14 TeV.

are adjusted to NLO by the factors 2.04 [18], 1.56 [28], 1.44 [18], 1.35 [29] and 1.27 [30], respectively. The $t\bar{t}+$ jets and Z/γ^*+ jets components of Q-flip backgrounds are normalized to NNLO cross sections by 1.84 [31] and 1.27 respectively, where the latter is obtained using FEWZ 3.1 [32]. The correction factors for conjugate processes are assumed to be the same for simplicity.

The signal cross sections after selection cuts for $\rho_{tt} = 1$ and $\rho_{tc} = 0.1$, 0.5 and 1 are plotted in Fig. 3[left], with backgrounds given in Table I. For $\rho_{tc} = 1$ and 0.5, the tS^0 process predominates, with both $S^0 \rightarrow t\bar{c}$ and $t\bar{t}$ contributing, and it is hard to distinguish between the curves for H^0 and A^0 in the logarithmic scale except near $t\bar{t}$ threshold, where the H^0 curve exceeds the A^0 one up to 10% for $\rho_{tc} = 0.5$. For $\rho_{tc} = 0.1$, the tS^0 process drops below $t\bar{t}S^0$, with $t\bar{t}A^0$ slightly higher than $t\bar{t}H^0$ (Fig. 1), so $t\bar{t}t\bar{t}$ dominates the cross section except near $t\bar{t}$ threshold.

There are also "nonprompt" backgrounds which may be significant. The CMS study of SS2 ℓ signature [33], with slightly different cuts, finds nonprompt background at ~ 1.5 times the $t\bar{t}W$ background. These backgrounds are not properly modeled in our Monte Carlo simulations. We simply add a nonprompt background that is 1.5 times $t\bar{t}W$ after selection cuts to the overall background.

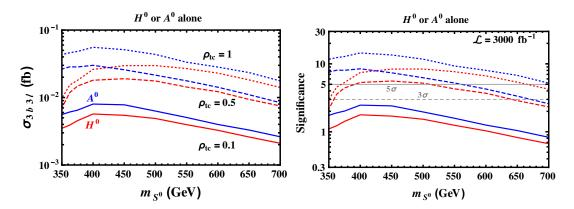


FIG. 5. [Left] Cross sections (fb), and [right] significance (3000 fb⁻¹) for $3b3\ell$ final state at $\sqrt{s} = 14$ TeV after selection cuts.

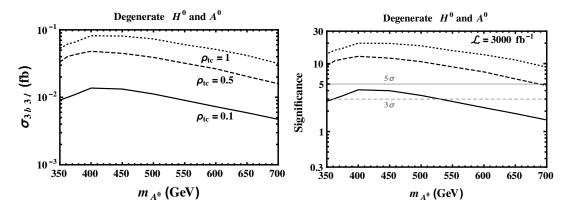


FIG. 6. Same as Fig. 5 but combining for $m_{A^0} \approx m_{H^0}$, where a small mass difference makes little effect.

Using $\mathcal{Z} = \sqrt{2[(S+B)\ln(1+S/B)-S]}$ [34], we estimate the signal significance with 300 fb⁻¹ and plot in Fig. 3[right], with 5σ discovery (or 3σ evidence) potential shown as horizontal gray lines, including scaling to 3000 fb⁻¹ by $\sqrt{\mathcal{L}}$. For $\rho_{tc} = 0.1$, there is practically no significance at 300 fb⁻¹, because the signal is small compared with even $t\bar{t}W$ background. Since both H^0 and A^0 are produced, H^0 and A^0 interference effects are important. The two cases of degenerate H^0 and A^0 , and small mass splitting $m_{H^0} - m_{A^0} = 30$ GeV, are illustrated in Fig. 4, with discussion deferred until later.

Triple-top. — Our triple-top signature, denoted as $3b3\ell$, is defined as at least three leptons and at least three jets, of which at least three are *b*-jets, and E_T^{miss} .

Dominant SM backgrounds are $t\bar{t}Z$ +jets and 4t, with $t\bar{t}Wb$, tZjb, 3t + j, 3t + W, and $t\bar{t}h$ subdominant. The $t\bar{t}$ +jets process can contribute if a jet gets misidentified as a lepton, with probability taken as $\epsilon_{\text{fake}} = 10^{-4}$ [22, 35]. We do not include nonprompt backgrounds as they are not properly modeled in Monte Carlo simulations. Unlike the SS2 ℓ signature, the three hard leptons plus high *b*-jet multiplicity, along with *Z*-pole veto and H_T cut may reduce such contributions significantly. The 4t, $t\bar{t}Z$ + jets, tZjb, $t\bar{t}Wb$ and $t\bar{t}h$ cross sections at LO are adjusted to NLO by same factors as in previous section, i.e. 2.04,

1.56, 1.44, 1.35 and 1.27 respectively, and likewise 1.84 for $t\bar{t}$ + jets. Conjugate processes are assumed to have same correction factors.

The selection cuts are as follows. Three leading leptons and three leading *b*-jets each satisfy $p_T^{\ell} > 25$ GeV and $p_T^b > 20$ GeV, respectively. Pseudo-rapidity and separation requirements as well as E_T^{miss} are as in SS2 ℓ process. The scalar sum of transverse momenta H_T of three leading leptons and three leading *b*-jets should be > 320 GeV. To reduce $t\bar{t}Z$ + jets background, we veto [36] 76 GeV $< m_{\ell\ell} < 95$ GeV for same flavor, opposite charged lepton pair, and if more than one such pair, the veto is applied to the one closest to m_Z .

The signal cross sections after selection cuts are plotted as before in Fig. 5[left], with backgrounds listed in Table II. For $\rho_{tc} = 1$ and 0.5, the A^0 cross section is higher than H^0 because $\mathcal{B}(A^0 \to t\bar{t}) > \mathcal{B}(H^0 \to t\bar{t})$ (Fig. 2), which also explains the slower turn on for H^0 as m_H is raised. For $\rho_{tc} = 0.1$, the $t\bar{t}S^0$ process dominates, with higher cross section for A^0 (Fig. 1). The significance, estimated now for 3000 fb⁻¹, is plotted in Fig. 5[right]. We give the incoherent sum of H^0 and A^0 results for degenerate case in Fig. 6, which is verified by parton level calculation with H^0-A^0 interference by MadGraph for $pp \to tH^0/A^0 \to tt\bar{t}$ and $pp \to t\bar{t}H^0/A^0 \to t\bar{t}t\bar{t}$, $t\bar{t}t\bar{c}$, $t\bar{t}t\bar{c}$.

Backgrounds	Cross section (fb)		
$t\bar{t}Z$ +jets	0.0205	(0.0026)	
$t\bar{t}Wb$	0.0017	(0.0015)	
tZjb	0.0002	(-)	
3t+j	0.0001	(0.0001)	
3t + W	0.0004	(0.0003)	
$t \bar{t} h$	0.0015	(0.0013)	
4t	0.0232	(0.0209)	
$t\bar{t}$ +jets (fake)	0.0026	(0.0025)	

TABLE II. Backgrounds for $3b3\ell$ at 14 TeV, where numbers in parentheses are with additional Z-pole veto.

Thus, a small mass splitting makes little effect.

Discussion and Conclusion. — Let us understand our results. In Fig. 3, $cq \rightarrow tS^0$ dominates for $\rho_{tc} = 1$ and 0.5, and there is little distinction between H^0 or A^0 , and likewise for $tt\bar{t}$ or $tt\bar{c}$ in giving rise to same-sign dilepton. Hence the H^0 and A^0 curves are almost identical. The high significance for $\rho_{tc} \sim 1$ suggests it should already be relevant in LHC Run 2. There is, however, some subtlety. In Fig. 4, the combined result for degenerate H^0 and A^0 are shown as dark (black) lines. Here, $cg \to tH^0 \to tt\bar{c}$ and $cg \to tA^0 \to tt\bar{c}$ amplitudes cancel each other, up to H^0 and A^0 width difference (see Fig. 2[right]). This can be understood from Eq. (3), where the A^0 amplitude gains a factor of $i^2 = -1$ to the H^0 one [37]. This cancellation depends crucially on our assumption of $|\rho_{tc}| \gg |\rho_{ct}|$, and leads to the drop near $t\bar{t}$ threshold for $\rho_{tc} = 1, 0.5$. For small mass splitting such as $m_{H^0} - m_{A^0} = 30$ GeV (light (green) lines in Fig. 4), the cancellation is relaxed for smaller masses, but is still effective for higher masses due to larger width. It is therefore $tt\bar{t}$ that is the dominant contribution, even with some splitting for higher masses.

CMS has searched [33] for SS2 ℓ type of events using 35.9 fb⁻¹ data at 13 TeV, which can already constrain ρ_{tc} . In the CMS analysis, signal regions (SRs) are defined according to lepton p_T , number of *b*-jets, E_T^{miss} , H_T [38], etc., then aggregated into a smaller number of exclusive SRs. One of these, ExSR5, which resembles our SS2 ℓ discussion, is defined as follows: two same-sign leptons in the high-high (HH) category (each $p_T^{\ell} > 25$ GeV), at least two jets with two *b*-tagged (each with $p_T^b > 25$ GeV), $E_T^{\text{miss}} \in [50, 300]$ GeV and $H_T < 1125$ GeV, with the additional requirement of $m_T^{\text{min}} < 120$ GeV (smallest transverse mass constructed from a lepton and \vec{p}_T^{miss}) for events with $H_T > 300$ GeV. The observed 152 events is consistent with SM expectation of 137 ± 25 .

Following the CMS cuts, we estimate the contribution from $pp \rightarrow tH^0 \rightarrow tt\bar{c}$ (and conjugate) for $\rho_{tt} = 0$ and $\rho_{tc} = 1$, then scale by $|\rho_{tc}|^2$ assuming narrow H^0 width. Demanding the sum with SM expectation to not exceed the observed number of events within 2σ , the obtained upper limit is shown in Fig. 7. We do not display above $\rho_{tc} = 2$, where the width gets rather large (orange curves

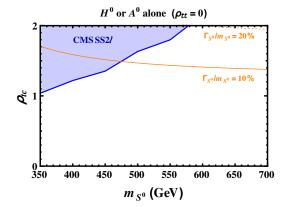


FIG. 7. Region of 2σ exclusion for ρ_{tc} vs m_{S^0} with $\rho_{tt} = 0$ by CMS [33] same-sign dilepton search with 35.9 fb⁻¹ at 13 TeV, in "ExSR5" exclusive signal region with two *b*-jets (see text). The result is the same for H^0 or A^0 alone.

in Fig. 7 for $\Gamma_{H^0}/m_{H^0} = 0.1, 0.2$). The same limits apply to the case with A^0 alone. If H^0 and A^0 are degenerate with $\rho_{tt} = 0$, their effect in the ExSR5 vanishes. For small mass splitting the BSM contribution is nonzero, but the simple scaling of cross section by $|\rho_{tc}|^2$ cannot be applied for the H^0 - A^0 interference term. We note that in any case the ExSR5 is not optimized for our SS2 ℓ search, as it sums over SRs allowing less energetic jet activities, bringing in an SR with rather large number of expected (70 ± 12) vs observed (90) events. One could optimize the exclusive SRs for better limit on ρ_{tc} , but it is better left to experiment.

With Run 2 data not yet probing our target parameter range, we return to our SS2 ℓ analysis. Since one would pick up both H^0 and A^0 effects, we see from Fig. 4 that 5σ discovery reach at 300 fb⁻¹ extends to 600 GeV for $\rho_{tc} = 1$. For $\rho_{tc} = 0.5$, 5σ discovery would reach 430 GeV only, and only if there is some splitting between H^0 and A^0 : in this low mass range, tH^0 and tA^0 cancellation would weaken the significance when closer to degenerate. Below $\rho_{tc} = 0.5$, the situation quickly deteriorates, but the large 3000 fb⁻¹ data at HL-LHC can extend 5σ discovery beyond 600 GeV, and looks promising. Thus, same-sign dileptons can tell us whether the $\rho_{tc} \sim 1$ mechanism [7] for EWBG is allowed.

We would advocate, however, that "triple-top" search is more informative. Here, $S^0 \to t\bar{t}$ decay is needed for $cg \to tS^0$ to contribute, hence is less sensitive just above $t\bar{t}$ threshold. As cross sections are smaller due to more exquisite selection cuts, we give results for 3000 fb⁻¹. We see from Fig. 6[right] that 5σ discovery reach extends to 700 GeV and even higher for $\rho_{tc} \gtrsim 0.5$. The range shrinks as ρ_{tc} drops, but even for $\rho_{tc} \sim 0.1$, one could get some hint (at 3σ or higher) up to $m_{H^0} \cong m_{A^0} \sim 500$ GeV. This can be compared with SS2 ℓ case, which effectively has no sensitivity for $\rho_{tc} \sim 0.1$ (Fig. 4[right]).

The above assumes $\rho_{tt} \sim 1$. A smaller ρ_{tt} would re-

duce the triple-top signal, but also reduce the SS2 ℓ signal at higher mass due to tH^0-tA^0 cancellation. Since $tt\bar{t}$ dominates both SS2 ℓ and $3b3\ell$ in high mass range, one can check consistency between the two signatures if mass splitting is small. For lower masses with a small mass splitting, the relative strength of triple-top and same-sign top at high luminosity, could allow one to extract information on relative strength of ρ_{tc} vs ρ_{tt} , assuming discovery. This would help us understand whether EWBG is more driven by ρ_{tt} or ρ_{tc} . Although we have elucidated the effect of exotic H^0 and A^0 scalars, mass reconstruction would not be easy, and further study would be needed, especially for HL-LHC. Can the $gg \to H^0/A^0 \to$ $t\bar{c}, t\bar{t}$ processes bear fruit eventually, especially for mass reconstruction?

We have assumed nearly degenerate heavy scalars, which need not be the case. Finite splittings could lead to $H^0 \rightarrow A^0 Z^0$, $H^{\pm} W^{\mp}$ (or reverse) decays, which would dilute our signatures but enrich the program. One charm of new ρ_{tt} and ρ_{tc} Yukawa couplings is their intrinsic complexity, which is why they can drive EWBG [7]. More studies are needed to probe these CPV phases. Our proposal is thus only a first step of a large program.

In conclusion, motivated by electroweak baryogenesis and alignment, we suggest searching for $cg \rightarrow tH^0$, tA^0 that arise from a new Yukawa coupling ρ_{tc} in 2HDM without discrete Z_2 symmetry. If $\rho_{tc} \sim 1$ hence could drive EWBG, we could discover same-sign dileptons with 300 fb⁻¹. Given that ρ_{tt} is favored as driver for EWBG, triple-top search at HL-LHC could cover full mass range up to 700 GeV for $\rho_{tt} \sim 1$, but ρ_{tc} needs to be not much smaller than 0.5. Advancing from same-sign dileptons to triple-top at the LHC, we may test our understanding of matter-antimatter asymmetry of the Universe.

Acknowledgments We thank K.-F. Chen for discussions, and the support of grants NTU-ERP-106R8811 and NTU-ERP-106R104022, and MOST 105-2112-M-002-018, 106-2811-M-002-187 and 106-2112-M-002-015-MY3. MK thanks S. Iguro and K. Tobe for correspondence. WSH thanks G.N. Taylor for hospitality.

- G. Aad *et al.* [ATLAS Collaboration], Phys. Lett. B **716**, 1 (2012); S. Chatrchyan *et al.* [CMS Collaboration], *ibid.* B **716**, 30 (2012).
- [2] G. Aad *et al.* [ATLAS and CMS Collaborations], JHEP 1608, 045 (2016).
- [3] J.F. Gunion and H.E. Haber, Phys. Rev. D 67, 075019 (2003).
- [4] For an explicit example, see Fig. 1 of P. Athron *et al.* [GAMBIT Collaboration], arXiv:1705.07917 [hep-ph].
- [5] W.-S. Hou and M. Kikuchi, arXiv:1706.07694 [hep-ph].
- [6] S.L. Glashow and S. Weinberg, Phys. Rev. D 15, 1958 (1977).
- [7] K. Fuyuto, W.-S. Hou and E. Senaha, arXiv:1705.05034

[hep-ph].

- [8] For a recent reference, see M. Carena and Z. Liu, JHEP 1611, 159 (2016), and references therein.
- [9] M. Aaboud *et al.* [ATLAS Collaboration], arXiv:1707.06025 [hep-ex].
- [10] B. Altunkaynak et al., Phys. Lett. B 751, 135 (2015).
- [11] K.-F. Chen, private communication. See e.g. the m_{tj} resolution in excited top search, Ref. [12].
- [12] The CMS Collaboration, CMS-PAS-B2G-16-025.
- [13] The process was discussed by W. Altmannshofer *et al.*, Phys. Rev. D **94**, 115032 (2016), and S. Iguro and K. Tobe, arXiv:1708.06176 [hep-ph], but not studied in detail. See also M. Buschmann *et al.*, JHEP **1606**, 149 (2016), where the process $ug \to tH^0$ was studied.
- [14] The $pp \to t\bar{c}H^0$ process was discussed by S. Gori *et al.*, arXiv:1710.03752 [hep-ph], without detailed study.
- [15] V. Barger, W.-Y. Keung and B. Yencho, Phys. Lett. B 687, 70 (2010).
- [16] K.-F. Chen et al., Phys. Lett. B 725, 378 (2013).
- [17] See e.g. N. Craig *et al.*, JHEP **1506**, 137 (2015); S. Kanemura, H. Yokoya and Y.-J. Zheng, Nucl. Phys. B **898**, 286 (2015); S. Gori *et al.*, Phys. Rev. D **93**, 075038 (2016); N. Craig *et al.*, JHEP **1701**, 018 (2017). These studies are for 2HDM with softly-broken Z₂ symmetry.
- [18] J. Alwall *et al.*, JHEP **1407**, 079 (2014).
- [19] R.D. Ball *et al.* [NNPDF Collaboration], Nucl. Phys. B 877, 290 (2013).
- [20] For simplicity, we do not include $t\bar{c}S^0$ [14] in our tS^0 collider study. These amount to 15% of cross sections given in Fig. 1, so our results are conservative.
- [21] The ATLAS Collaboration, ATLAS-CONF-2016-037.
- [22] E. Alvarez *et al.*, Nucl. Phys. B **915**, 19 (2017).
- [23] T. Sjöstrand, S. Mrenna and P. Skands, JHEP 0605, 026 (2006).
- [24] J. Alwall et al., Eur. Phys. J. C 53, 473 (2008).
- [25] J. de Favereau *et al.* [DELPHES 3 Collaboration], JHEP 1402, 057 (2014).
- [26] A. Alloul *et al.*, Comput. Phys. Commun. **185**, 2250 (2014).
- [27] The ATLAS Collaboration, ATLAS-CONF-2014-058.
- [28] J. Campbell, R.K. Ellis and R. Röntsch, Phys. Rev. D 87, 114006 (2013).
- [29] J.M. Campbell and R.K. Ellis, JHEP 1207, 052 (2012).
- [30] SM Higgs production cross sections at $\sqrt{s} = 14$ TeV: https://twiki.cern.ch/twiki/bin/view/LHCPhysics/ CERNYellowReportPageAt14TeV2010.
- [31] ATLAS-CMS recommended tt cross section predictions: https://twiki.cern.ch/twiki/bin/view/LHCPhysics/ TtbarNNLO.
- [32] Y. Li and F. Petriello, Phys. Rev. D 86, 094034 (2012).
- [33] A.M. Sirunyan *et al.* [CMS Collaboration], Eur. Phys. J. C 77, 578 (2017).
- [34] G. Cowan et al., Eur. Phys. J. C 71, 1554 (2011).
- [35] G. Aad *et al.* [ATLAS Collaboration], Eur. Phys. J. C 76, 259 (2016).
- [36] The CMS Collaboration, CMS-PAS-TOP-17-005.
- [37] For $cg \to tH^0/A^0 \to tt\bar{t}$, from Eq. (3) with a real ρ_{tt} , the A^0 amplitude gains a factor of $i^2\gamma_5$ to the H^0 one. Thus, the interference pattern depends on top quark helicities. We confirmed numerically that the $pp \to tH^0/A^0 \to tt\bar{t}$ cross section can be approximated by the incoherent sum of H^0 and A^0 contributions.
- [38] CMS defines [33] H_T as the scalar sum of p_T of all jets in an event, which differs from ours for SS2 ℓ and $3b3\ell$.