Axion dark matter search using the storage ring EDM method

Seung Pyo Chang,^{1,2} Selcuk Haciomeroglu,² On Kim,^{1,2} Soohyung Lee,² Seongtae Park,^{2,*} and Yannis K. Semertzidis^{1,2}

¹Department of Physics, KAIST, Daejeon 34141, Republic of Korea ²Center for Axion and Precision Physics Research, IBS, Daejeon 34051, Republic of Korea (Dated: October 2, 2018)

We propose using the storage ring EDM method to search for the axion dark matter induced EDM oscillation in nucleons. The method uses a combination of B and E-fields to produce a resonance between the g-2 spin precession frequency and the background axion field oscillation to greatly enhance sensitivity to it. An axion frequency range from 10^{-9} Hz to 100 MHz can in principle be scanned with high sensitivity, corresponding to an f_a range of 10^{13} GeV $\leq f_a \leq 10^{30}$ GeV, the breakdown scale of the global symmetry generating the axion or axion like particles (ALPs).

I. INTRODUCTION

Peccei and Quinn proposed a dynamic oscillating field to solve the strong CP problem [1] and that oscillating field is called an axion [2–8]. An axion in the parameter range of $10^{11} \text{ GeV} \leq f_a \leq 10^{13} \text{ GeV}$ is potentially observable using microwave cavity resonators, where f_a is the global symmetry breakdown scale [9–12]. This method detects photons from the axion dark matter conversion in the presence of strong magnetic fields [10, 13–16]. In the next decade it is expected that the axion frequency range of 0.1-50 GHz may be covered using microwave cavity and/or open cavity resonators [17]. However, this method cannot be used for higher values of f_a (lower mass region) because the axion-photon coupling is suppressed by f_a ($\sim 1/f_a^2$) and the required resonance structures would be impractically large. For the higher values of the scale, including $M_{\rm GUT}$ $(\sim 10^{16} \text{ GeV})$ - $M_{\rm PL}$ $(\sim 10^{19} \text{ GeV})$, axion-gluon coupling can be considered, which gives a time varying electric dipole moment (EDM) to nucleons [11, 12]. For example, in the nucleon case, the EDM can be

$$d_n = 2.4 \times 10^{-16} \frac{a}{f_a} \sim (9 \times 10^{-35}) \cos(m_a t) \quad [e \cdot \text{cm}],$$
(1)

$$a(t) = a_0 \cos(m_a t), \tag{2}$$

where a(t) is the axion dark matter field and m_a is the axion mass. Graham and Rajendran proposed a method that measures the small energy shift with the form $\vec{E} \cdot \vec{d_n}$ in an atom as a probe of the oscillating axion field [11]. In this case, the electric field is an

internal atomic field. By combining Eq. (1) and Eq. (2) with a possible static EDM, one can write the total EDM as,

$$d(t) = d_{DC} + d_{AC}\cos(m_a t + \varphi_{ax}), \qquad (3)$$

where d_{DC} and d_{AC} are the magnitudes of the static and oscillating parts of EDM, respectively, and φ_{ax} is the phase of the axion field. In this paper, we propose using the storage ring technique to probe the oscillating EDM signal [18–20], with some modification of storage ring conditions depending on the axion frequency. Instead of completely zeroing the g-2 frequency, we just control and tune it to be in resonance with the axion background field oscillation frequency. We propose searching for the oscillating EDM term by using a resonance with the g-2 precession frequency. This method is expected to be more sensitive, and the systematic errors are easier to handle than in the frozen spin storage ring EDM method. Using the storage ring method, one can scan the frequency range from 10^{-9} Hz up to 100 MHz, which corresponds to an axion parameter space of about $10^{13} \text{ GeV} \le f_a \le 10^{30} \text{ GeV}$.

II. RESONANCE OF AXION INDUCED OSCILLATING EDM WITH g-2 SPIN PRECESSION IN STORAGE RINGS

The previously proposed storage ring EDM experiment is optimized for a DC (fixed in time) nucleon EDM, applied to protons and deuterons [18–20]. It is designed to keep (freeze) the particle spin direction along the momentum direction for the duration of the storage time, typically for 10^3 s, the stored beam polarization coherence time [20, 21]. In this case, the radial electric field in the particle rest frame is precessing the particle spin in the vertical plane. The precession frequency in the presence of both E

^{*} corresponding author; stpark@ibs.re.kr

and B fields is expressed by the T-BMT equation Eq. (4)-(6) [22, 23].

$$\vec{\omega} = \vec{\omega}_a + \vec{\omega}_d,\tag{4}$$

$$\vec{\omega}_a = -\frac{e}{m} \left[a\vec{B} - \left(a - \frac{1}{\gamma^2 - 1} \right) \frac{\vec{\beta} \times \vec{E}}{c} \right], \quad (5)$$

$$\vec{\omega}_d = -\frac{e}{m} \left[\frac{\eta}{2} \left(\frac{\vec{E}}{c} + \vec{\beta} \times \vec{B} \right) \right], \tag{6}$$

where a=(g-2)/2 is the magnetic anomaly with a=-0.14 for deuterons. Here, other terms are omitted by assuming the conditions $\vec{\beta} \cdot \vec{E} = \vec{\beta} \cdot \vec{B} = 0$. The parameter η shown in the equation is related to the electric dipole moment d as $d=\eta e\hbar/4mc$. Since we are dealing with a time varying EDM due to the oscillating axion background field, η is also a function of time. The $\vec{\omega}_a$ is the angular frequency, i.e., 2π times the g-2 frequency, describing the spin precession in the horizontal plane relative to the momentum precession.

The term $\vec{\omega}_d$ is due to the EDM and the corresponding precession takes place in the vertical plane. For a time independent nucleon EDM, the spin vector will precess vertically for the duration of the storage time if the horizontal spin component is fixed to the momentum direction [20]. This condition can be achieved by setting the E and B fields properly, and is called the frozen spin condition.

With a nonzero q-2 frequency, the average EDM precession angle becomes zero for the static EDM case because the relative E field direction to the spin vector changes within every cycle of q-2 precession. For example, the spin tilts in one direction (up or down) due to the EDM within one half cycle and then tilts in the opposite direction for the other half cycle, resulting in an average accumulation of zero. The presence of a static EDM will only slightly tilt the g-2 precession plane away from the horizontal plane, without a vertical spin accumulation. In contrast, for an oscillating EDM, when the axion frequency (ω_{ax}) is the same as the g-2 frequency with the appropriate phase, the precession angle can be accumulated in one direction. This is possible because the EDM direction flips every half cycle due to the axion filed oscillation and the relative direction between the E field and the EDM d always remains the same.

In this idea of resonant axion induced EDM with g-2 spin precession, one can utilize the strong effective electric field $\vec{E}^* = \vec{E} + c \vec{\beta} \times \vec{B}$, which comes from the B field due to particle motion, as expressed in Eq. (6). In this case, the effective electric field is about one or two orders of magnitude larger than the applied external E field which can be up to 10 MV/m and has an apparent technical limitation in strength.

III. SENSITIVITY CALCULATION

The statistical error in the EDM for proton or deuteron can be expressed with the following equation [19, 20].

$$\sigma_d = \frac{2\hbar s}{PAE^* \sqrt{N_c \kappa T_{tot} \tau_p}},\tag{7}$$

where P is the degree of polarization, A the analyzing power, E^* the effective electric field that causes the EDM precession, N_c the number of particles stored per cycle, κ the detection efficiency of the polarimeter, τ_p is the polarization life time, and T_{tot} the total experiment running time. The s in the numerator is 1/2 for protons and 1 for deuterons. One can easily calculate the sensitivity of nucleon EDM measurement using this formula with the corresponding experimental parameters.

In this study, we used the following method to calculate the sensitivities of the axion EDM measurement including the oscillation effect. First, we chose the target axion frequency and then calculated the corresponding E and B-fields for the particle storage, which give the same g-2 frequency as the chosen axion frequency. Then, the axion oscillation and q-2 spin precession will be on resonance and the EDM precession angle in the vertical plane can keep accumulating during the measurement time. With the chosen axion frequency and the axion quality factor Q_{ax} , we estimated the statistical error and the resulting error was used to calculate the experiment sensitivity along with the effective electric field. This method can be used not only for nucleons like deuterons or protons but it can also be used for other leptonic particles like muons, provided there is a coupling between the oscillating θ_{QCD} induced by the background axion dark matter field and the particle EDM.

As shown in Eq. (6), the EDM part of the preces-

sion rate can be rewritten as Eq. (8)

$$\omega_d = \frac{d\theta}{dt} = -\frac{d}{s\hbar} E^*,$$

$$E^* = E + c\beta B,$$
(8)

where s is 1/2 for protons and 1 for deuterons. Accordingly, $d = \frac{s\hbar}{E^*}\omega_d$, and the error for the EDM d can be written as Eq. (9).

$$\sigma_d = \frac{s\hbar}{E^*} \sigma_{\omega_d},\tag{9}$$

where σ_{ω_d} is the error for ω_d . It can be obtained from the fit of the vertical precession angle θ as a function of time.

The time variation of $\theta(t)$ will be obtained from the asymmetry $\epsilon(t)$ measurement (explained below) using a polarimeter [24–28]. There is currently no nondestructive way to measure the spin direction of particles with large sensitivity. For the hadronic particle case, one can utilize the nuclear interactions between the spin polarized particles and target nuclei. In this case, the spin-orbit interaction between the spin polarized incident particle and target nucleus is one of the major reactions that gives asymmetrical scattering of the incident particle in the azimuthal angle [29]. Carbon is one of the most efficient target materials with large analyzing power for both deuterons and protons.

For example, the scattering cross section for a spin 1/2 polarized particle (e.g., a proton) can be written as Eq. (10) [25]

$$I(\psi, \phi) = I_0(\psi) [1 + p_u A_u(\psi)],$$
 (10)

where $I_0(\psi)$ is the cross section for an unpolarized particle scattered into the angle ψ , $A_y(\psi)$ is the analyzing power of the reaction, and p_y is the transverse component of the beam polarization. From Eq. (10), the number of hits recorded in a detector located at (ψ, ϕ) can be written as follows

$$N(\psi, \phi) = nN_A \Delta \Omega \zeta I(\psi, \phi), \tag{11}$$

where n is the number of particles incident on the target, N_A is the number of target nuclei per square centimeter, $\Delta\Omega$ is the solid angle subtended by the detector and ζ is the efficiency of the detector. If we assume identical detectors which are placed at symmetrical locations on the left and right of the beam direction, the counts recorded on the left and right are

$$L \equiv N(\psi, 0) = nN_A \Delta \Omega \zeta I_0(\psi) [1 + P_u A_u(\psi)], \quad (12)$$

$$R \equiv N(\psi, 0) = nN_A \Delta \Omega \zeta I_0(\psi) [1 - P_u A_u(\psi)], \quad (13)$$

respectively. After simple algebra one can obtain the left-right asymmetry ϵ for the vertically polarized beam as follows

$$\epsilon(t) = \frac{L - R}{L + R}(t) = PA\theta(t), \tag{14}$$

where A is the analyzing power, $\theta(t)$ is the accumulated EDM precession angle in the vertical plane and L and R are the number of hits on the left and right detectors, respectively. As mentioned earlier, one can get the EDM precession rate ω_d from the asymmetry $\epsilon(t)$.

For error estimation, we assumed an axion quality factor of $Q_{ax}=3\times 10^6$. From the Q_{ax} value, one can calculate the possible measurement time $t_m=Q_{ax}/f_{ax}$ (coherence time between the axion oscillation and g-2 spin precession), where f_{ax} is the axion frequency [11]. If this time t_m is larger than the polarization life time t_{pol} (or spin coherence time, SCT), then we set the measurement time to t_{pol} . Otherwise, the measurement time is set to Q_{ax}/f_{ax} . Furthermore, in some models the oscillating axion field is monochromatic with a quality factor in excess of 10^{10} ; see references [30, 31] and references therein. As shown in Table I, with this high Q_{ax} value one can reach very high sensitivities up to $10^{-31\sim -32}$ $e\cdot$ cm under the said assumptions.

In resonance microwave cavity experiments, the conversion power of axion to photon is limited by the cavity quality factor Q_L . Therefore, there is no large benefit from the high axion Q_{ax} value if the cavity Q_L is smaller than the axion Q_{ax} value. The current cavity experiment assumes the axion Q_{ax} to be about a few times 10^6 and the cavity Q_L is usually smaller than this. However, the proposed storage ring method can obtain a large benefit from the large Q_{ax} value since the spin tune stability in the storage ring becomes very large and the sensitivity is even more enhanced with higher Q_{ax} values, as shown in Tables I,II. For example, it was experimentally measured at COSY that the spin tune was controllable at the precision level of 10^{-10} for a continuous 10^2 s accelerator cycle time [32].

A. Pure magnetic ring

The effective electric field is an important parameter in the sensitivity estimation. As shown in Eq. (6), the \vec{E}^* is the vector sum of the radial \vec{E} field and $\vec{v} \times \vec{B}$. For this study, we started with a pure

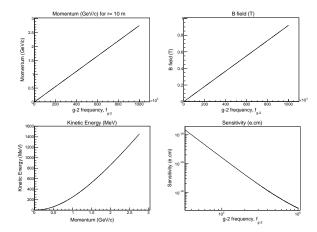


FIG. 1: Deuteron sensitivity vs. g-2 frequency (or axion frequency). Purely magnetic ring only with ring bending radius r=10 m.

magnetic ring first. We assumed the ring bending radius to be r=10 m. In order to tune the g-2 frequency $f_{\rm g-2}$ (or axion frequency on the resonance condition), the B field was varied and the momentum was also changed accordingly to keep the ring bending radius unchanged. The bottom right plot in Fig. 1 shows the sensitivity as a function of the g-2 frequency and Eq. (7) is used for the calculation. As can be seen in the plot, the experiment is more sensitive at high frequencies. This is because the larger B field provides a larger effective E field by $\vec{v} \times \vec{B}$. Below $\sim 10^5$ Hz, the sensitivity decreases beyond $\geq 10^{-29}$ $e \cdot$ cm. We decided to use the E and B field combined ring for the low frequency region to improve the sensitivity in that range.

B. E/B combined ring

The B field was set to 0.38 T and the E field was applied to the radial direction (radially outwards indicates positive direction) as shown in Fig. 2a. Fig. 2b shows the g-2 frequency as a function of the applied E field. To increase the frequency, the E field has to be reduced. However, with this E field change, the ring radius changes as well. In order to keep the ring radius unchanged (r=10 m for deuteron in this example), the momentum is adjusted accordingly. Some examples of the experimental conditions are listed in Table I.

Using the parameters shown in Table I, we generated the asymmetry data and the data was fit to a function which is a combination of a linear function

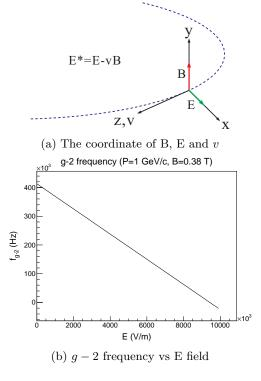


FIG. 2: E/B combined ring for g-2 frequency tunning

and an exponential function reflecting polarization decay. From the fit, we obtained the error for the precession frequency, σ_{ω_d} . The fit error was inserted into Eq. (9) to calculate the error of the EDM d.

An example of the simulation result with the fit is shown in Fig. 3. In the simulation, 40% of the particles were extracted in the early 10% of measurement time (or storage time) and another 40% was extracted in the late 10% of measurement time. The remaining 20% of the particles was extracted in the middle 80% measurement time. The middle 80% of time can be used to measure the g-2 frequency. The calculated sensitivities are also shown in Table I for the deuteron case and are all about $10^{-30}~e\cdot {\rm cm}$ or less.

The polarimeter efficiency and the average analyzing power used for the sensitivity calculation were 2% and 0.36, respectively, for the deuteron case (Table I). The numbers are for the elastic d-C reaction (exclusive reaction) measured at the deuteron energy of 270 MeV (p=1042 MeV/c) [33]. The analyzing power is a function of particle energy and one should avoid the energies that have small analyzing powers. For a frequency of 1 MHz, the required momentum is about 2.8 GeV/c ($T \sim 1.5$ GeV) for a

TABLE I: Examples of experimental parameters for frequency tuning, and results of sensitivity calculation (Deuteron). The analyzing power was assumed to be A=0.36 if the momentum P was below 2 GeV/c and A=0.15 was used for the momentum P>2 GeV/c. The ring bending radius was 10 m. The polarimeter efficiency was assumed to be 2% and initial polarization was 0.8. The axion quality factors: $Q_{ax1}=3\times 10^6,\ Q_{ax2}=10^{10}.$

					Sensitivity (e·cm)					
D (T)	P (GeV/c)	f_{g-2}	$E_{\rm r}~(V/m)$	E* (V/m)			0 ()			
B (T)					$SCT = 10^3 s$		$SCT = 10^4 s$		$SCT = 10^{5}s$	
					Q_{ax1}	Q_{ax2}	Q_{ax1}	Q_{ax2}	Q_{ax1}	Q_{ax2}
0.3800	0.9428	1.E1	8.82E6	4.23E7	9.9E-31	9.9E-31	3.1E-31	3.1E-31	9.9E-32	9.9E-32
0.3800	0.9429	1.E2	8.82E6	4.23E7	9.9E-31	9.9E-31	3.1E-31	3.1E-31	1.4E-31	9.9E-32
0.3800	0.9433	1.E3	8.80 E6	4.24E7	9.9E-31	9.9E-31	4.3E-31	3.1E-31	3.8E-31	9.9E-32
0.3800	0.9473	1.E4	8.65E6	4.27E7	1.4E-30	9.9E-31	8.3E-31	3.1E-31	1.2E-30	9.9E-32
0.3800	0.9880	1.E5	7.05 E6	4.60E7	3.5E-30	9.1E-31	3.5E-30	2.9E-31	3.5E-30	9.1E-32
0.3800	1.0345	2.E5	5.06E6	5.00E7	4.6E-30	8.4E-31	4.5E-30	2.7E-31	4.5E-30	9.8E-32
0.3800	1.1326	4.E5	3.47E5	5.85E7	5.5E-30	7.2E-31	5.5E-30	2.3E-31	5.5E-30	5.2E-32
0.3800	1.2386	6.E5	-5.47E6	6.82E7	5.8E-30	6.2E-31	5.3E-30	2.0E-31	5.8E-30	1.1E-31
0.3800	1.3546	8.E5	-1.26E7	7.93E7	5.7E-30	5.3E-31	3.9E-30	1.7E-31	5.7E-30	1.0E-31
0.3800	1.4836	1.E6	-2.14E7	9.20E7	5.5E-30	4.6E-31	3.5E-30	1.4E-31	5.5E-30	1.0E-31
0.8000	2.5124	1.E6	-9.13E6	2.01E8	1.6E-30	1.5E-31	2.5E-30	6.6E-32	2.5E-30	4.6E-32
0.9198	2.7574	1.E6	0.0	2.28E8	5.3E-30	4.4E-31	3.4E-30	1.4E-31	5.3E-30	9.7E-32
9.1977	27.5740	1.E7	0.0	2.75E9	3.3E-30	3.7E-32	4.4E-30	2.5E-32	4.4E-30	2.4E-32

TABLE II: Examples of experimental parameters for frequency tuning, and results of sensitivity calculation (Proton). The analyzing power was assumed to be A=0.6 for the momentum P<1 GeV/c and A=0.25 was used for the momentum P>1 GeV/c. The ring bending radius was 52 m for the E/B combined ring, and r=10 m for the pure magnetic ring. The polarimeter efficiency used was 2% and initial polarization was 0.8. The axion quality factors: $Q_{ax1}=3\times10^6$, $Q_{ax2}=10^{10}$.

	P (GeV/c)	f_{g-2}	E _r (V/m)	E* (V/m)	Sensitivity (e·cm)						
B (T)					$SCT = 10^3 s$		$SCT = 10^4 s$		$SCT = 10^5 s$		
					Q_{ax1}	Q_{ax2}	Q_{ax1}	Q_{ax2}	Q_{ax1}	Q_{ax2}	
0.00011	0.6984	1.E1	-8.0E6	8.02E6	1.6E-30	1.6E-30	5.0E-31	5.0E-31	1.6E-31	1.6E-31	
0.00010	0.6984	1.E2	-8.0E6	8.02E6	1.6E-30	1.6E-30	3.6E-31	3.6E-31	2.2E-31	1.6E-31	
0.00008	0.6982	1.E3	-8.0E6	8.01E6	1.6E-30	1.6E-30	6.9E-31	5.0E-31	6.1E-31	1.6E-31	
-0.00015	0.6960	1.E4	-8.0E6	7.97E6	2.2E-30	1.6E-30	1.9E-30	4.1E-31	1.9E-30	1.6E-31	
-0.00243	0.6747	1.E5	-8.0E6	7.57E6	6.4E-30	1.7E-30	4.9E-30	5.3E-31	6.4E-30	1.7E-31	
-0.00495	0.6519	2.E5	-8.0E6	7.15E6	9.6E-30	1.8E-30	9.5E-30	5.6E-31	6.7E-30	2.0E-31	
-0.01523	0.7103	4.E5	-1.1E7	8.24E6	1.2E-29	1.1E-30	1.2E-29	4.8E-31	1.2E-29	2.3E-31	
-0.02002	0.6711	6.E5	-1.1E7	7.51E6	1.6E-29	1.7E-30	1.4E-29	5.3E-31	1.6E-29	2.9E-31	
-0.02666	0.6643	8.E5	-1.2E7	7.38E6	1.8E-29	1.7E-30	1.8E-29	5.4E-31	1.8E-29	3.4E-31	
-0.03327	0.6583	1.E6	-1.3E7	7.27E6	2.1E-29	1.7E-30	2.1E-29	5.5E-31	2.1E-29	3.8E-31	
0.36587	1.0968	1.E7	0.0	8.33E7	4.4E-29	3.6E-31	4.4E-29	1.9E-31	4.4E-29	2.4E-31	
3.65868	10.9684	1.E8	0.0	1.09E9	2.3E-29	3.9E-32	3.4E-29	5.8E-32	3.4E-29	5.8E-32	

magnetic field of 0.92 T, as shown in Table I. In the literature [34] one can find corresponding analyzing powers for the inclusive d-C reaction to be maximum about 0.15 within the angle range we are interested in, $5^{o}-20^{o}$. This value is still practically useful, but beyond this momentum the analyzing power might be too small to be used for the deuteron polarization analysis.

We repeated the estimations for the proton case as

well and the results are shown in Table II. For the proton, we assumed the ring bending radius to be 52 m. This is the ring radius value suggested for the static EDM measurement by the storage ring proton EDM collaboration [20]. The proton has a larger magnetic anomaly (G=1.79) than the deuteron and its mass is half that of the deuteron. Therefore, its spin precession rate in the magnetic field is about 26 times more sensitive than the deuteron case. For

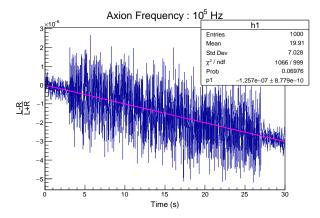


FIG. 3: Simulation result of asymmetry vs. time with fit.

this reason, small magnetic fields have to be used for a low axion frequency scan. Because of the small magnetic field (contributing to effective electric field E^*), the calculated sensitivities are not as good as in the deuteron case. However, the resulting sensitivities are still comparable to the static EDM case $(\sim 10^{-29} \ e \cdot cm)$. Instead of varying the electric field strength (as was done for the deuteron case), the magnetic field was changed to modify the g-2 frequency. We changed the momentum as needed to keep the same ring radius. However, we kept the proton kinetic energy at around 200 MeV (P > 650)MeV/c) to keep a large analyzing power from the polarimeter detector. The average analyzing power for a proton energy of about 200 MeV is about 0.6 [35] and this value was used in the sensitivity estimation as shown in Table II.

The last two rows in Table II are for the presence of B-field only and the ring bending radius used was r=10 m. High frequency ($\geq 10^7$ Hz) can be easily reached at small B-fields. However, for a constant ring bending radius, the momentum has to be changed. When the proton case is combined with the deuteron results shown in Table I, one can perform measurements from 10^{-9} Hz to 100 MHz using the same storage ring with a bending radius of r=10 m.

IV. AXION PHASE EFFECT

Since the initial phase of the axion field is unknown, the phase φ_{ax} that appears in Eq. (3) cannot be controlled in the experiment. However, the rate of the EDM precession angle strongly depends

on the relative phase between the initial spin and axion phase φ_{ax} . Fig. 4 shows the effect of initial phase on the vertical spin precession (EDM effect). The parameters used in the simulation are for an axion frequency of 10^5 Hz, which is shown in Table I. The spin tracking was done by integrating the following two equations [22, 23] for spin and velocity, respectively.

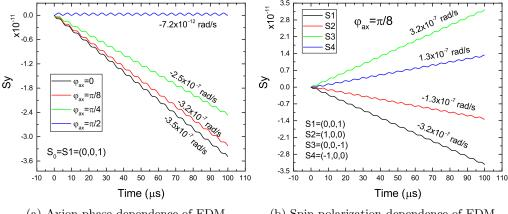
$$\frac{d\vec{s}}{dt} = \frac{e}{m} \vec{s} \times \left[\left(\frac{g}{2} - \frac{\gamma - 1}{\gamma} \right) \vec{B} - \left(\frac{g}{2} - 1 \right) \frac{\gamma}{\gamma + 1} \left(\vec{\beta} \cdot \vec{B} \right) \vec{\beta} - \left(\frac{g}{2} - \frac{\gamma}{\gamma + 1} \right) \frac{\vec{\beta} \times \vec{E}}{c} + \frac{\eta}{2} \left(\vec{\beta} \times \vec{B} + \frac{\vec{E}}{c} - \frac{\gamma}{\gamma + 1} \frac{\vec{\beta} \cdot \vec{E}}{c} \vec{\beta} \right) \right], \tag{15}$$

$$\frac{d\vec{\beta}}{dt} = \frac{e}{\gamma m} \left[\vec{\beta} \times \vec{B} + \frac{\vec{E}}{c} - \frac{\vec{\beta} \cdot \vec{E}}{c} \vec{\beta} \right]. \tag{16}$$

As can be seen in Fig. 4a, depending on the initial axion phases, the accumulated vertical EDM precession rates are different and random. However, this random axion phase issue can be resolved using two (or four) orthogonally set spin polarizations.

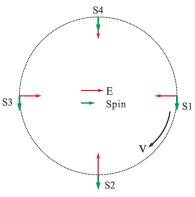
An example of four orthogonally set polarizations are presented in Fig. 4c. Fig. 4b shows the effect of four orthogonally set spin polarizations on the ω_{EDM} for the case of $\varphi_{ax} = \pi/8$. From the measurement of individual spin polarization, one can calculate the total EDM precession rate using the relationship, $\omega_{EDM} = \sqrt{\omega_{EDM,S1}^2 + \omega_{EDM,S2}^2}$, where $\dot{\omega}_{EDM,S1}$ and $\dot{\omega}_{EDM,S2}$ are two orthogonally set polarizations. The corresponding axion phase can be obtained by $\varphi_{ax} = arctan(\frac{\omega_{EDM,S2}}{\omega_{EDM,S1}})$. As can be seen in the example shown in Fig. 4b, the S1 and S3 states have large precession rates $(3.2 \times 10^{-7} \text{ rad/s})$ for the axion phase of $\varphi_{ax} = \pi/8$, and the precession directions are opposite to each other. On the other hand, note that the other two polarizations S2 and S4 have smaller ω_{EDM} than the two counter parts of the polarizations (S1, S3). In any case, the actual precession rate ω_{EDM} can be calculated using the formula shown above.

Fig. 5 shows a simulation result for deuteron spin precession in a E/B combined ring with 100 kHz of g-2 frequency. The electric and magnetic fields used



(a) Axion phase dependence of EDM precession rates.

(b) Spin polarization dependence of EDM precession rates. Initial axion phase $\varphi_{ax} = \pi/8$



(c) Example of four orthogonal spin polarization settings.

FIG. 4: Axion phases and EDM precession rates.

in the simulation were 7.05×10^6 V/m and 0.38 T, respectively. The initial spin direction was set to the +z direction (0,0,1) and the total precession time shown in the figure is $100~\mu s$. As can be seen, the vertical spin component (S_y) is accumulated while the horizontal spin precession takes place at the g-2 frequency. As mentioned before, the vertical precession rate depends on the initial axion phase.

The θ_{QCD} for a proton is reported to be three times larger than that of the deuteron [18, 19]. This means that the proton EDM described by Eq. (1) is three times larger than the deuteron case. However, in this sensitivity estimation, we used the same EDM d for both deuteron and proton.

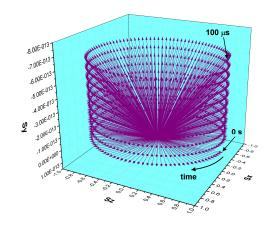


FIG. 5: Deuteron spin precession in E/B combined ring.

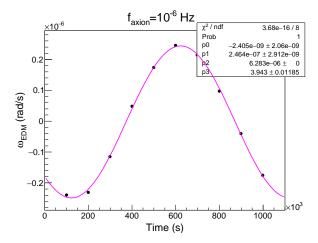


FIG. 6: $\omega_{EDM}(t)$ measurement with frozen spin condition. The data is fit to the sine function for the sensitivity calculation.

V. SCANNING METHOD

The sensitivities presented in Table I and II are based on the assumption that we know the axion mass (frequency) and perform the measurement at the same frequency for 8×10^7 s. However, since we don't know the axion mass yet, all the possible frequency ranges have to be searched for. We used different scan methods for different frequency regions.

For very low frequencies, $f_{ax} < 100~\mu{\rm Hz}$, one can use the frozen spin method, which was used for the static EDM search, parasitically. With this method, one can take data repeatedly from the frozen spin condition for a limited storage time. The storage time has to be smaller than the axion coherence time and spin coherence time. For example, assuming a spin coherence time of 10^4 s, one can use 10^4 s as the maximum storage time, and with this storage time one can test up to $100~\mu{\rm Hz}$.

Fig. 6 shows an example of simulation results for an axion frequency of 1 μ Hz. Each point corresponds to $\omega_{EDM}(t)$ whose data was taken for 10^4 s. The data points are fit to the sine function and sensitivity is calculated from the fit results. The sensitivity calculated with this method was about $10^{-31}~e\cdot cm$ for frequencies < $100~\mu$ Hz. This method can be used for higher frequencies up to mHz if one uses a shorter measurement time (< 10^3 s). No extra measurement is required for the axion search in this frequency region. One can do the static EDM experiment with frozen spin conditions and do the analysis for axion signal search afterwards.

For high frequencies, for example >1 MHz, the resonance method can be used. Each run is done at a fixed frequency with the resonance conditions. In this case, the axion coherence time is used as the measurement time for each storage time. We used half of the axion width, $\Delta f_{ax}/2$, as the scan step and $\Delta f_{ax} = f_{ax}/Q_{ax}$. Assuming measurement time to be one axion coherent time for each frequency and 10^{11} particles per storage, $SCT = 10^4$ s and $Q_{ax}=3\times 10^6$, the sensitivities were calculated to be about $10^{-26}-10^{-25}~e\cdot\mathrm{cm}$. The total scan time can also be estimated using the measurement time for each frequency multiplied by the number of steps. For example, total scan steps for the frequency range of 1-100 MHz was $\sim 2.7 \times 10^7$ and total scan time was $\sim 8 \times 10^7$ s which corresponds to about 4 years of measurement time. For this estimation, we assumed the minimum measurement time to be a machine cycle time of 3 s.

VI. AXION GLUON COUPLED EDM SEARCHES AND THE SENSITIVITY OF THE EXPERIMENTS

The current experimental limit comes from the ultra cold neutron trap method (nEDM) [36–40]. One can compare the sensitivities between the nEDM method and the storage ring EDM method. For example, the statistical error of the nEDM for one day's measurement is reported to be 6×10^{-25} e·cm (see [38] for details). This result is based on the experimental parameters such as the number of particles per storage (13,000 neutrons), free precession time of 130 s and electric field 450 kV/m. Compared with the proposed storage ring EDM method, the number of particles can reach up to 10^{11} per storage, the polarimeter efficiency can be about 2% for the proton or deuteron case, the effective electric field can be over 1 GV/m, and the measurement time, which is limited by the spin coherence time, can be more than 10^4 s. For example, for the 10^5 Hz deuteron case with a measurement time of one day, the sensitivity is estimated to be $\sim 10^{-28} e \cdot \text{cm}$. From this comparison, one can tell the storage ring method is more sensitive than the ultra-cold neutron trap method, by roughly more than 3 orders of magnitude.

Fig. 7 shows the experimental limits for the axiongluon coupled oscillating EDM measurements. For comparison, we include the nEDM results, which were taken from Fig. 4 in reference [36]. Based on the calculation results shown in Tables I and II, the projected limit of the storage ring EDM

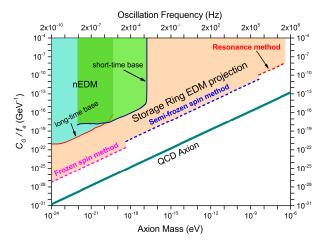


FIG. 7: Experimental limits for the axion-gluon coupled oscillating EDM measurement. The nEDM results are included for comparison. See reference [36] for detailed nEDM results. The limits for three different frequency regions are indicated with different colors of broken lines. Average values are used for each frequency region. See the column for $SCT = 10^4$ s and $Q_{ax1} = 3 \times 10^6$ in Table I and II for the relevant numbers. If 10^{10} is used as the axion quality factor, the C_G/f_a can be improved by 1 or 2 orders of magnitude in the high frequency region. Estimation of the limit plot for storage ring EDM method is made by assuming that the axion mass (frequency) is known and the measurement is performed for 8×10^7 s at that frequency. However, for very low frequency ranges ($f_{ax} < 1 \text{ mHz}$), the axions can be searched for with high sensitivity using the frozen spin method without knowing the axion frequency. See the text for details.

method is drawn by the red dotted line for the resonance method (1 MHz $< f_{ax} < 100$ MHz), the blue dotted line for the semi-frozen spin method (100 μ Hz< f_a <1 MHz) and the magenta dotted line for the frozen spin method ($f_{ax} < 100 \mu Hz$). For an axion frequency below 100 μ Hz, one can take data from the frozen spin condition which is used for the static EDM experiment. By combining many separate runs of data, as the ultra-cold neutron EDM experiment did (periodogram analysis) [36], searching for the very low frequency region is possible. Even lower frequency searches are possible with data collected for longer times. The sensitivities used for the projected limit plot were averages for the $SCT = 10^4$ s and $Q_{ax1} = 3 \times 10^6$ in Table I, and Table II for the 100 MHz proton case.

The CASPEr experiment proposes cosmic ax-

ion searches using the nuclear magnetic resonance (NMR) method [41, 42]. They utilized the resonance of nuclei spin precession with the oscillating axion field. With the NMR method, one can search the high frequency region when a strong magnetic field is used.

The axion field is proportional to the square root of the local axion dark matter density. For this calculation, we used $\rho_{DM}^{local} \approx 0.3~{\rm GeV/cm^3}$ as the local cold dark matter density. Furthermore, it can take advantage of the recently proposed local dark matter enhancement factors from the focusing effects due to planetary motion [43, 44].

VII. SUMMARY AND CONCLUSION

As a candidate for dark matter, the axion has been the target of extensive searches using microwave cavities and other methods. The fact that the axion-gluon coupling can produce an oscillating EDM in nucleons led to the novel idea of measuring the oscillating EDM in hadronic particles like the proton and deuteron. We propose using the storage ring technique to measure the axion induced oscillating EDM at the resonance conditions between the axion frequency and g-2 spin precession frequency.

In this study, we calculated the electric field and magnetic field that are required for the resonance conditions. With the experimental conditions, we estimated the achievable sensitivities, and the result shows the experiment is more sensitive than the planned static EDM measurement $(10^{-29}~e\cdot\text{cm})$ by at least one order of magnitude, $\leq 10^{-30}~e\cdot\text{cm}$. This sensitivity is achieved if we assume that we know the axion frequency and spend all the experimental time at one frequency value. At very low frequencies, $f_{ax} < 1~\text{mHz}$, one can search for the axion with the sensitivities of $10^{-31} - 10^{-32}~e\cdot\text{cm}$ using the frozen spin method, without knowing the axion frequencies.

A wide range of frequencies $(10^{-9} \text{ Hz} - 100 \text{ MHz})$ of axion dark matter can be searched by using both deuterons and protons in the same storage ring. Even though the proposed method does not reach the estimated sensitivity needed to reach the theoretical models of axion dark matter induced oscillating EDM, it promises to be one of the most sensitive ways to look for axions over a wide frequency range.

ACKNOWLEDGEMENT

This work was supported by IBS-R017-D1-2018-a00 of the Republic of Korea. This idea was developed when one of the authors (YkS) was invited to

give a talk at Stanford University in 2013, by Peter Graham, Surjeet Rajendran, and Savas Dimopoulos. They suggested to him that the oscillating theta idea might be applicable to the storage ring EDM method and we thank them for it.

- R. D. Peccei and Helen R. Quinn. CP conservation in the presence of pseudoparticles. *Phys. Rev. Lett.*, 38:1440–1443, Jun 1977.
- [2] Steven Weinberg. A new light boson? *Phys. Rev. Lett.*, 40:223–226, Jan 1978.
- [3] F. Wilczek. Problem of strong p and t invariance in the presence of instantons. Phys. Rev. Lett., 40:279–282, Jan 1978.
- [4] Jihn E. Kim. Weak-interaction singlet and strong CP invariance. *Phys. Rev. Lett.*, 43:103–107, Jul 1979.
- [5] M.A. Shifman, A.I. Vainshtein, and V.I. Zakharov. Can confinement ensure natural cp invariance of strong interactions? *Nuclear Physics B*, 166(3):493 – 506, 1980.
- [6] A. R. Zhitnitsky. On Possible Suppression of the Axion Hadron Interactions. (In Russian). Sov. J. Nucl. Phys., 31:260, 1980.
- [7] Michael Dine, Willy Fischler, and Mark Srednicki. A simple solution to the strong cp problem with a harmless axion. *Physics Letters B*, 104(3):199 – 202, 1981.
- [8] Jihn Kim, Soonkeon Nam, and Yannis Semertzidis. Fate of global symmetries in the universe: Qcd axion, quintessential axion and trans-planckian inflaton decay-constant. 33:1830002, 12 2017.
- [9] Peter W. Graham et al. Experimental searches for the axion and axion-like particles. Annual Review of Nuclear and Particle Science, 65(1):485–514, 2015.
- [10] P. Sikivie. Experimental tests of the "invisible" axion. Phys. Rev. Lett., 51:1415–1417, Oct 1983.
- [11] Peter W. Graham and Surjeet Rajendran. Axion dark matter detection with cold molecules. *Phys. Rev. D*, 84:055013, Sep 2011.
- [12] Peter W. Graham and Surjeet Rajendran. New observables for direct detection of axion dark matter. Phys. Rev. D, 88:035023, Aug 2013.
- [13] J. Choi, H. Themann, M. J. Lee, B. R. Ko, and Y. K. Semertzidis. First axion dark matter search with toroidal geometry. *Phys. Rev. D*, 96:061102, Sep 2017.
- [14] Junu Jeong, SungWoo Youn, Saebyeok Ahn, Jihn E. Kim, and Yannis K. Semertzidis. Concept of multiple-cell cavity for axion dark matter search. *Physics Letters B*, 777:412 – 419, 2018.
- [15] Junu Jeong, SungWoo Youn, Saebyeok Ahn, Chanshin Kang, and Yannis K. Semertzidis. Phasematching of multiple-cavity detectors for dark matter axion search. Astroparticle Physics, 97:33 – 37,

- 2018.
- [16] N. Du et al. Search for invisible axion dark matter with the axion dark matter experiment. *Phys. Rev. Lett.*, 120:151301, Apr 2018.
- [17] Yannis K. Semertzidis. Precision physics in the storage ring: Probing old and new physics. Axion dark matter, 2017.
- [18] V. Anastassopoulos et al. A Proposal to Measure the Proton Electric Dipole Moment with 10⁻²⁹e·cm Sensitivity by the Storage Ring EDM Collaboration, 2011
- [19] D. Anastassopoulos et al. AGS Proposal: Search for a permanent electric dipole moment of the deuteron nucleus at the 10⁻²⁹e · cm level., 2008.
- [20] V. Anastassopoulos et al. A storage ring experiment to detect a proton electric dipole moment. Review of Scientific Instruments, 87(11):115116, 2016.
- [21] G. Guidoboni et al. How to reach a thousand-second in-plane polarization lifetime with 0.97-GeV/c deuterons in a storage ring. Phys. Rev. Lett., 117:054801, Jul 2016.
- [22] V. Bargmann, Louis Michel, and V. L. Telegdi. Precession of the polarization of particles moving in a homogeneous electromagnetic field. *Phys. Rev. Lett.*, 2:435–436, May 1959.
- [23] John David Jackson. Classical electrodynamics. Wiley, New York, NY, 3rd ed. edition, 1999.
- [24] Gerald G Ohlsen. Polarization transfer and spin correlation experiments in nuclear physics. Reports on Progress in Physics, 35(2):717, 1972.
- [25] Gerald G. Ohlsen and P.W. Keaton. Techniques for measurement of spin-12 and spin-1 polarization analyzing tensors. *Nuclear Instruments and Methods*, 109(1):41 – 59, 1973.
- [26] B. Bonin et al. Pomme: A medium energy deuteron polarimeter based on semi-inclusive -carbon scattering. Nuclear Instruments and Methods in Physics Research Section A: Accelerators, Spectrometers, Detectors and Associated Equipment, 288(2):389 – 398, 1990.
- [27] H. O. Meyer, G. L. Moake, and P. P. Singh. Elastic scattering of 200 mev polarized protons from ^{12,13}C and the optical potential. *Phys. Rev. C*, 23:616–622, Feb 1981.
- [28] N.P.M. Brantjes et al. Correcting systematic errors in high-sensitivity deuteron polarization measurements. Nuclear Instruments and Methods in Physics Research Section A: Accelerators, Spectrometers, Detectors and Associated Equipment, 664(1):49 –

- 64, 2012.
- [29] Pierre Marmier and Eric Sheldon. Chapter 13 nuclear forces and potentials, as deduced from nuclear dynamics (scattering and polarization). In *Physics of Nuclei and Particles*, pages 1019 1086. Academic Press, 1970.
- [30] P. Sikivie. Superconducting Radio Frequency Cavities as Axion Dark Matter Detectors. ArXiv, 1009.0762, September 2010.
- [31] Pierre Sikivie. Evidence for ring caustics in the milky way. *Physics Letters B*, 567(1):1 8, 2003.
- [32] D. Eversmann et al. New method for a continuous determination of the spin tune in storage rings and implications for precision experiments. *Phys. Rev. Lett.*, 115:094801, Aug 2015.
- [33] Y Satou et al. Three-body dn interaction in the analysis of the $^{12}\text{C}(d \rightarrow, d')$ reaction at 270 MeV. Physics Letters B, 549(3):307 313, 2002.
- [34] V.P. Ladygin et al. Analyzing powers for the inclusive reaction of deuterons on carbon at energies between 0.175 and 1.6 gev. Nuclear Instruments and Methods in Physics Research Section A: Accelerators, Spectrometers, Detectors and Associated Equipment, 404(1):129 142, 1998.
- [35] M.W. McNaughton et al. The p-C analyzing power between 100 and 750 MeV. Nuclear Instruments and Methods in Physics Research Section A: Accelerators, Spectrometers, Detectors and Associated Equipment, 241(2):435 – 440, 1985.
- [36] C. Abel et al. Search for axionlike dark matter through nuclear spin precession in electric and magnetic fields. *Phys. Rev. X*, 7:041034, Nov 2017.

- [37] K. Green et al. Performance of an atomic mercury magnetometer in the neutron edm experiment. Nuclear Instruments and Methods in Physics Research Section A: Accelerators, Spectrometers, Detectors and Associated Equipment, 404(2):381 – 393, 1998.
- [38] P. G. Harris et al. New experimental limit on the electric dipole moment of the neutron. *Phys. Rev. Lett.*, 82:904–907, Feb 1999.
- [39] C. A. Baker et al. Improved experimental limit on the electric dipole moment of the neutron. *Phys. Rev. Lett.*, 97:131801, Sep 2006.
- [40] C.A. Baker et al. Apparatus for measurement of the electric dipole moment of the neutron using a cohabiting atomic-mercury magnetometer. Nuclear Instruments and Methods in Physics Research Section A: Accelerators, Spectrometers, Detectors and Associated Equipment, 736(Supplement C):184 – 203, 2014.
- [41] Dmitry Budker, Peter W. Graham, Micah Ledbetter, Surjeet Rajendran, and Alexander O. Sushkov. Proposal for a cosmic axion spin precession experiment (casper). *Phys. Rev. X*, 4:021030, May 2014.
- [42] Antoine Garcon et al. The Cosmic Axion Spin Precession Experiment (CASPEr): a dark-matter search with nuclear magnetic resonance. arXiv, 1707.05312, 2017.
- [43] K. Zioutas et al. Search for axions in streaming dark matter. arXiv, 1703.01436, 2017.
- [44] Sergio Bertolucci, Konstantin Zioutas, Sebastian Hofmann, and Marios Maroudas. The sun and its planets as detectors for invisible matter. *Physics of the Dark Universe*, 17(Supplement C):13 21, 2017.