Towards a Practical Pedestrian Distraction Detection Framework using Wearables

Nisha Vinayaga-Sureshkanth, Anindya Maiti, Murtuza Jadliwala, Kirsten Crager, Jibo He Wichita State University, Kansas, USA

Heena Rathore Qatar University, Qatar

Abstract—Pedestrian safety continues to be a significant concern in urban communities and pedestrian distraction is emerging as one of the main causes of grave and fatal accidents involving pedestrians. The advent of sophisticated mobile and wearable devices, equipped with high-precision on-board sensors capable of measuring fine-grained user movements and context, provides a tremendous opportunity for designing effective pedestrian safety systems and applications. Accurate and efficient recognition of pedestrian distractions in real-time given the memory, computation and communication limitations of these devices, however, remains the key technical challenge in the design of such systems. Earlier research efforts in pedestrian distraction detection using data available from mobile and wearable devices have primarily focused only on achieving high detection accuracy, resulting in designs that are either resource intensive and unsuitable for implementation on mainstream mobile devices, or computationally slow and not useful for real-time pedestrian safety applications, or require specialized hardware and less likely to be adopted by most users. In the quest for a pedestrian safety system that achieves a favorable balance between computational efficiency, detection accuracy, and energy consumption, this paper makes the following main contributions: (i) design of a novel complex activity recognition framework which employs motion data available from users' mobile and wearable devices and a lightweight frequency matching approach to accurately and efficiently recognize complex distraction related activities, and (ii) a comprehensive comparative evaluation of the proposed framework with well-known complex activity recognition techniques in the literature with the help of data collected from human subject pedestrians and prototype implementations on commercially-available mobile and wearable devices.

Index Terms—Pedestrian safety, distraction detection, activity recognition, mobile computing, wearables.

I. INTRODUCTION

Pedestrian safety has become a critical concern in the United States (and worldwide) as the number of serious and fatal injuries due to pedestrian-related accidents continue to steadily rise every year [1]. As one of the major causes of such pedestrian-related accidents, distracted driving has received significant attention over the past decade [2], [3], [4], [5], [6], [7], [8], [9], which has resulted in a host of techniques to detect and overcome distraction during driving. However, nearly 50% [10] of all traffic related pedestrian deaths can be attributed to distraction among pedestrians (for example, inattentiveness while crossing roads and failure to obey traffic signs) rather than distracted drivers, which highlights the significant role pedestrian distraction plays in these accidents [11], [12], [13].

Besides this, distracted pedestrians are also susceptible to other non-traffic hazards in indoor and outdoor environments, such as, falling over the edge of a subway platform, walking into obstacles, falling down a stairway, colliding with other pedestrians, and falling into an uncovered sewer manhole [14]. It is evident that distracted pedestrians pose a significant threat not only to their own safety, but also to the safety of other pedestrians (and drivers), and effective systems and mechanisms to overcome this threat are critically needed.

Designing effective pedestrian safety systems to overcome these threats, however, has been challenging. A pedestrian safety system typically comprises of two main components (Figure 1): (i) a distraction or hazard detection component, and (ii) an accident prevention component. As any effective accident prevention strategy relies heavily on the success and timeliness of the detection component, design of efficient techniques for accurate and timely detection and recognition of pedestrian distractions and distraction-related activities is of paramount importance, and often the main technical challenge to overcome in such systems. The advent of sophisticated mobile and wearable devices (e.g., smartphones and smartwatches), equipped with a variety of high-precision on-board sensors capable of capturing continuous and fine-grained user movements and context, provides a tremendous opportunity to design and develop such distraction detection and recognition techniques. However, designing techniques that are fairly accurate and able to operate efficiently and in real-time, given the memory, computation and communication limitations of these devices, is not straightforward.

Several recent research efforts in the literature have attempted to improve pedestrian safety by detecting hazardous contexts (e.g., incoming vehicles, obstacles, uncovered manholes, etc.) with the help of data available from users' smartphone camera [15], [16], [17], [18] or from specialized sensors (e.g., ultrasonic sensors or depth cameras) attached to the phones [19], [20], [21]. Other proposals [22], [23] have employed smartphone camera to provide users with a transparent screen and a view of the road in the front, so that they can continue to safely use their phone while waking. Systems for aiding pedestrian safety that rely on other smartphone sensors such as microphone [24] or GPS [25], [26], [27], [9], or on (motion) sensors on other forms of wearables such as smart footwear [28], have also been proposed. In

addition to shortcomings such as reliance on smartphone camera feed or other specialized sensors and devices which limits their functionality, several of these schemes employ computationally-intensive data processing techniques that are challenging to implement on resource-constrained mobile and wearable devices. More importantly, the above techniques fail to generalize the problem of pedestrian distraction detection by not considering a wide-variety of complex and concurrent activities that commonly resemble distraction, for example, detecting when users are walking, running or descending staircases and simultaneously reading, eating or drinking [29], [30]. As a result, the above solutions are unable to detect or recognize a wide variety of distractions among pedestrians.

The key to designing a pedestrian safety system that has broad application and usage is to first generalize the problem of detecting distracted pedestrians as a concurrent activity recognition (or CAR) problem. Concurrent activity recognition is a mature technical area and results from this area have been extensively used to enable a variety of applications in health care, comfort management, personal and information security, and passive communications [31]. Several robust and accurate CAR frameworks that detect and recognize a variety of human activities, and their complex combinations, by using data available from commercial mobile and wearable device sensors have already been proposed in the literature [32], [33], [34], [35], [36], [37], [38], [39]. However, the applicability of these models for pervasive pedestrian distraction detection applications is unclear and has not been well-studied. It appears that a majority of these CAR models proposed in the literature, owing to their use of computationally expensive data processing and analysis techniques, could be challenging to implement and/or efficiently operate on consumer-grade mobile and wearable devices with limited computational and energy resources. Moreover, a number of other CAR systems proposed in the literature [40], [41] employ specialized/noncommercial auxiliary hardware to capture and process finegrained user behavior, which may have cost and availability implications, thus limiting their adoption by traditional users.

These shortcomings in existing pedestrian safety systems and concurrent activity recognition techniques necessitates investigations in two directions, and will be pursued in this paper: (i) is it possible to design a generic pedestrian distraction detection approach that can operate on existing commercial mobile and wearable devices and achieve a favorable balance between computational efficiency, detection accuracy, and energy consumption? and (ii) how do existing concurrent activity recognition frameworks perform in a pedestrian distraction detection scenario? Outcomes of these investigations will enable the development of a pedestrian safety system that can operate on commercially-available mobile and wearable devices and is able to accurately detect distracted pedestrian activities in a timely (real-time) fashion by utilizing reasonable device resources (processing, memory, battery). In line with these objectives, we first design a novel complex activity recognition technique, called Dominant Frequency-based Activity Matching (DFAM), which employs a lightweight frequency matching approach on motion (accelerometer and gyroscope) data available from users' mobile and wearable devices to accurately and efficiently detect and recognize a wide variety of complex pedestrian distraction related activities. Next, we undertake a comprehensive comparative evaluation of the proposed technique with well-known complex activity recognition approaches in the literature [35], [39] (specifically ones that employ classical activity classification functions, such as, k-NN, Naive Bayes, Decision Trees, Random Forests, and Support Vector Machine) by means of data collected from real human subject pedestrians. In order to compare the practical feasibility and performance of these pedestrian distraction detection techniques, we also develop prototype Android and Android Wear implementations and assess their computational speed, response times and energy requirements on commercially-available Android smartphones and smartwatches under realistic operating scenarios and settings.

II. RELATED WORK

In this section, we first outline significant mobile and/or wearable device based tools and techniques proposed in the literature for improving pedestrian safety, and discuss their limitations. As the pedestrian distraction detection problem can be generalized as a CAR problem, later we also discuss recent research results in the direction of concurrent activity recognition using these devices, primarily focusing on the recognition of human activities.

A. Pedestrian Safety Systems

Several research efforts in the literature have employed mobile and/or wearable devices, and data available from them, for improving pedestrian safety. WalkSafe [15] utilized the rear camera of the smartphone to detect vehicles approaching a distracted user (or pedestrian) in order to promptly deliver a danger alert or notification. Deng et al. [17] used image processing techniques and multi-sensor (barometer, accelerometer and gyroscope) information on smartphones to detect surrounding objects. Similarly, Peng et al. [18] used real time video processing of road traffic to help partially sighted pedestrians in spotting obstacles on their path. SpareEye [16] is another proposal which applied image processing techniques on a smartphone camera feed to find obstacles in a user's path, however unlike [18], SpareEye is able to track multiple obstacles simultaneously. One significant drawback of all these proposals is that they employ costly and resource-intensive image capture and processing techniques, which can adversely impacts the performance and battery-life of mobile devices and thus their chances of being adopted by users. Reliance on the smartphone's camera, also restricts the ability of these techniques to operate when the camera is obstructed, for example, in a user's pocket.

Techniques for aiding pedestrian safety that do not rely on the camera input, but rather on a smartphone's microphone [24] and GPS [9] have also been proposed. For instance, [24] uses sound features extracted from the smartphone's microphone to detect oncoming vehicles, while *pSafety* [9] recognizes potential collisions between pedestrians and oncoming vehicles using the smartphone's GPS. One major drawback of these systems is that they are useful in detecting only outdoor traffic-related hazards scenarios. Furthermore, techniques that employ specialized devices and sensors for improving pedestrian safety have also been proposed. Lookup [28] uses information from specialized motion sensors attached to pedestrians' shoes to profile step and slope in order to detect curbs, ramps and other obstructions. Similarly, Ramos and Irani [19] used a depth camera (paired with a smartphone), while Ahn and Kim [20] and [21] employed an ultrasonic sensor for detecting pedestrian hazards and/or for guided navigation. Besides relying on specialized sensors, these systems attempt to address pedestrian safety by detecting obstacles or other potential hazards (to pedestrians). In this paper, we take an orthogonal approach to pedestrian safety by attempting to detect distraction or inattentiveness among pedestrians; after all if pedestrians are not distracted they will be able to easily navigate away from obstacles and other hazards (including, traffic).

B. Concurrent Activity Recognition (CAR)

The problem of detecting distracted pedestrians can be generalized as a concurrent activity recognition or CAR problem where the goal is to detect concurrent pedestrian activities of being mobile (e.g., walking, running or climbing/descending stairs) and being distracted (e.g., texting, eating or reading). CAR techniques that can distinguish different combinations of elementary activities have been extensively used in the literature for complex human activity recognition. For instance, Shoaib et al. [35] used multi-source and multi-sensor motion data, from two smartphones, one in trouser pocket and the other on the wrist, to recognize activities that involve hand gestures, such as smoking, eating, drinking coffee and giving a talk. Liu et al. [36] also employed multi-sensor time series data to recognize sequential, concurrent, and generic complex activities by building a dictionary of time series patterns (called shapelets) to represent atomic activities. In another related effort, Shoaib et al. [39] proposed a multi-layer approach to detect non periodic concurrent activities such as smoking while walking, where the first layer employs a traditional classifier (e.g., Random forest and SVM) for activity identification while the second layer incorporates context rules to correct misclassifications. Alternatively, Husz et al. [32] and Ma et al. [37] proposed techniques to recognize concurrent and complex actions from camera feed or video data. However, several shortcomings in these approaches prevent them from being effectively used in pedestrian safety applications. For instance, [39] requires the system to keep track of time segments that precede and follow the current one and thus unsuitable for pedestrian safety applications that require real-time operation and feedback. Others are not suitable for implementation on resource-constrained mobile and wearable devices, primarily due to their use of complex feature sets and classification functions (as in [36], [37]) or resource-intensive image capture and processing techniques (as in [32]). As discussed before, one of the main functional requirement for a mobile/wearable device based CAR framework for pedestrian safety is computational and energy efficiency. Earlier research efforts in energy-aware recognition mechanisms [34], [38] have achieved a favorable balance between classification accuracy and energy consumption, but these schemes have been successful in recognizing only simple activities, such as, standing, walking and sitting, but not concurrent (and distracted) activities. Recently, Korpela et al. [33] proposed an energy-aware CAR framework for real-time applications by using a minimal feature set to recognize individual data segments and an hierarchical classification mechanism for concurrent activity recognition. However, their framework employs a specialized wearable device hardware, and may not work for commercial off-the-shelf mobile devices.

III. PEDESTRIAN DISTRACTION DETECTION

As outlined earlier, any pedestrian safety system typically comprises of two main components (Figure 1): (i) a distraction or hazard detection component, and (ii) an accident prevention component. In this paper, we primarily focus on the former. Figure 1 depicts the design of a generalized learning based framework which is the main building block for pedestrian distraction detection in such systems. As shown in the figure, the distraction detection framework comprises of: (i) a data processing module (includes, noise removal, segmentation, and feature generation), and (ii) a CAR model building phase (includes, design of an appropriate activity classification function and training it using processed and labeled training data). Once a trained CAR model is available, it can be employed to recognize (or classify) distracted pedestrian activities. Such a design of the distraction detection framework is commonly employed in the literature (and in practice) for pedestrian safety and other applications, and will also be employed by us in this paper. Our distraction detection framework relies on multisensor data obtainable from multiple mobile devices carried by the pedestrians, specifically, motion (including, data from both accelerometer and gyroscope sensors) and contextual information from the pedestrian's smartphone and smartwatch. The data processing module in our framework filters this multisensor data (to eliminate errors and inconsistencies), segments

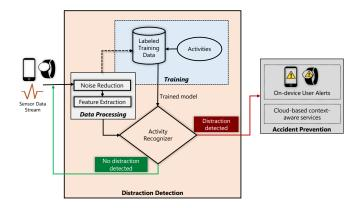


Fig. 1: A generic pedestrian safety system.

it into fixed-size blocks or windows, and extracts relevant features from it. Features extracted from a set of labeled training data are then used to train appropriate CAR models within a supervised learning paradigm. It should, however, be noted that the data processing task (including, features and feature extraction) may vary depending on the chosen CAR technique. These trained CAR models are then utilized by our framework for distracted activity classification or recognition tasks. As an appropriate CAR technique is central to the design of a pedestrian distraction detection framework that can attain a practicable balance between computational efficiency, detection accuracy and energy consumption, in this section we focus on designing such a technique. Technical details of our proposed CAR technique, referred to as DFAM, are presented next. We also outline details of other well-known techniques that have been employed in the literature [35], [39] for similar activity classification tasks, as we later empirically compare the performance of our DFAM technique against these classical activity classification techniques.

1) DFAM: Our DFAM CAR technique is inspired from the audio matching algorithm proposed by Avery Wang [42]. Proprietary versions of Wang's algorithm is commonly used in popular song searching applications, such as Shazam. However, it is not trivial to directly use Wang's audio matching algorithm for activity recognition using motion data. First, there are significant differences between audio data (found in audio files) versus motion data (sampled from the smartphone and smartwatches). In the audio matching application (or song searching, as in Shazam), matching features in the test audio file occur at almost identical relative time offsets from the beginning of the audio file being matched to. In contrast, motion data from pedestrian activities generally do not occur at exactly fixed time offsets, therefore requiring a new matching algorithm. Other differences between motion and audio data include a significantly lower sampling rate of smartphone and smartwatch motion sensors (compared to audio data which is generally sampled at a much higher frequency) and distinctly different dominant frequency ranges of both types of data. Recently, Sharma et al. [43] successfully applied dominant frequency-based activity matching for simple (non-concurrent) activities, using fixed threshold-based classifiers. In this paper, we use pre-processing techniques used by Wang [42] and extend Sharma et al.'s work significantly, in order to recognize concurrent activities related to pedestrian distractions in our framework.

DFAM Training: During the training phase, (low-pass) filtered time-series motion data from the smartphone and smartwatch, denoted as T_p and T_w respectively, corresponding to each activity of interest is first *segmented* into smaller fixed-sized windows of W samples. Let's assume that this motion data is sampled at a frequency f_s .

$$T_p = \{{}^1b_p, {}^2b_p, \dots, {}^mb_p\}; \quad T_w = \{{}^1b_w, {}^2b_w, \dots, {}^nb_w\} \quad (1)$$

where
$$m = \frac{sizeof(T_p)}{W}$$
 and $n = \frac{sizeof(T_w)}{W}$

After this pre-processing step, the frequency response of each window in T_p and T_w is independently calculated using a discrete Fourier transformation technique such as a fast Fourier transform (or FFT [44]). Let the frequency responses corresponding to T_p and T_w be represented as F_p and F_w , respectively.

$$F_p = \{ {}^1r_p, {}^2r_p, \dots, {}^mr_p \}; \quad F_w = \{ {}^1r_w, {}^2r_w, \dots, {}^nr_w \} \quad (2)$$
where ${}^ir_p = FFT({}^ib_p)$ and ${}^ir_w = FFT({}^ib_w)$

Each of the frequency response blocks ${}^{\mathrm{i}}r_p \in F_p$ and ${}^{\mathrm{i}}r_w \in F_w$ are then analyzed for a dominant frequency in g (empirically determined) frequency bins¹, with one dominant frequency in each bin:

$$\{f_{(0,u_1)}, f_{(u_1,u_2)}, \dots, f_{(u_{q-1}, \frac{f_s}{2})}\}$$

All of the observed dominant frequency in each of the gbins are then compressed or hashed to create a 'signature' for the activity. As we are employing multiple devices and sensors, with each sensor possibly outputting measurements across multiple dimensions (e.g., each accelerometer sensor measurement is across three dimensions), each training data point will consist of measurements across multiple dimensions. For example, a dominant frequency analysis on threedimensional (x, y, z) time series data window will result in a three-dimensional training point $\langle H_x, H_y, H_z \rangle$, where H_x , H_{y} , and H_{z} are the hashes of dominant frequencies on respective axes. Now, let us denote the set of all distracted activities as \mathbb{D} , and the set of all pedestrian activities as \mathbb{P} . For each activity $a_u \in \mathbb{P}$, a training dataset made of equalized data points is created during the training phase, and stored along with the corresponding label a_u . Similarly, for the each concurrent activity $a_v \in \mathbb{P} \times \mathbb{D}$, another training dataset made of equalized data points is created during the training phase, and stored along with the corresponding label a_v .

DFAM Activity Classification: To correctly classify the current or test user activity (say, a_c), DFAM employs a dominant frequency matching technique using the labeled training data (from the previous phase), as described below. Given a test window with s-axis signatures, the activity is matched using the following scoring function:

$$S_{i,j}(a_c) = \begin{cases} 0 & \text{if } \sum_{k=1}^s F(^cH_k, ^{\text{train}}H_k^{i,j}) = 0 \\ (\frac{1}{s})^s & \text{if } \sum_{k=1}^s F(^cH_k, ^{\text{train}}H_k^{i,j}) = 1 \\ (\frac{2}{s})^s & \text{if } \sum_{k=1}^s F(^cH_k, ^{\text{train}}H_k^{i,j}) = 2 \\ \vdots & \vdots \\ (\frac{s-1}{s})^s & \text{if } \sum_{k=1}^s F(^cH_k, ^{\text{train}}H_k^{i,j}) = s-1 \\ 1 & \text{if } \sum_{k=1}^s F(^cH_k, ^{\text{train}}H_k^{i,j}) = s \end{cases}$$

where $S_{i,j}(a_c)$ is the matching score per training instance j in each activity $a_i \in \mathbb{P} \times \mathbb{D}$, cH_k is the current activity signature from k-th sensor axis, ${}^{\text{train}}H_k^{i,j}$ is the signature from k-th sensor axis of j-th training instance of activity a_i , and

$$F(a,b) = \begin{cases} 0 & a \neq b \\ 1 & a = b \end{cases}$$

¹The highest possible frequency component is $\frac{f_s}{2}$ [45].

The above scoring function gives exponentially more weight to multi-dimensional signature matches, which will intuitively result in a higher score when matching with the ground truth activity. Finally, the activity is classified after matching against the entire training dataset of all activities as follows:

$$arg \max_{i} \sum_{j} S_{i,j}(a_c) \quad \forall a_i \in \mathbb{P} \times \mathbb{D}$$
 (3)

The current activity a_c is then classified as that activity a_i which achieves the maximum aggregated score as shown in Equation 3.

2) Traditional Classifiers: Traditional supervised learning-based classification functions, such as, Naive Bayes, k-NN, Decision Trees, Support Vector Machine and Random Forests have been successfully used in the literature (and in practice) for detecting complex and concurrent human activities [35], [39]. Given that distracted pedestrian activities are inherently concurrent activities, these supervised learning based techniques comprise of a suitable candidate set for a comparative performance evaluation with our proposed DFAM technique. Below, we outline how these classification techniques are employed within our pedestrian distraction detection framework, and provide details on the related data pre-processing, feature extraction and model training tasks.

Data Processing: The (low-pass) filtered time-series motion data from the smartphone and smartwatch, denoted as T_p and T_w respectively, corresponding to each activity of interest is first segmented into smaller fixed-sized windows, as discussed earlier for DFAM. Like before, each of the motion data stream T_p and T_w comprises of both the accelerometer and gyroscope sensor data sampled along all the three axes at some frequency f_s . A set of time and frequency domain features are then computed from each window of the time-series motion data streams, which are widely used in the literature for activity recognition [35], [46], [40], [47], [48]. The computed features for each window include:

- Mean, minimum, maximum, standard deviation, variance, along with energy and entropy of discrete FFT components for each of the three axes of both the accelerometer and gyroscope time-series data.
- Root mean square (RMS) correlation measures among the three axes for each of the accelerometer and gyroscope time-series data.
- Mean, median, and maximum of the instantaneous speed (only for the accelerometer data)
- Mean, median, and maximum of roll velocity (only for the gyroscope data)

As the motion time-series of an activity comprises of several windows, features computed for all the windows are combined to create a feature set for that activity. This process (filtering, segmentation, and feature extraction) is repeated for all the considered distraction-related activities in $\mathbb D$ and non-distraction activities in $\mathbb P$ in the training dataset to create a labeled feature set for all the activities. Such a labeled training (feature) set is then used to train each of the concurrent activity classification models, details of which are outlined below. It

should be noted that the above data pre-processing and feature extraction tasks remain the same for all the supervised learning based classification functions considered below.

Naive Bayes (NB): Given a test (or unlabeled) feature set, a trained NB model estimates the posterior probabilities of each activity (in the set of all considered concurrent activities $\mathbb{P} \times \mathbb{D}$), assuming that the input features are independent of each other. The unknown or test activity is then assigned an activity label corresponding to the maximum posterior probability value. Posterior probabilities are estimated according to the Bayes rule as follows:

$$P(a|X) = \frac{P(a)P(X|a)}{P(X)} \tag{4}$$

where, P(a|X) is the posterior probability of the activity a given a feature set X, P(a) is the prior of the activity a, P(X|a) is the likelihood of the feature set given a, and P(X) is the probability of occurrence of the feature set which is independent of the activity.

Decision or Classification Tree (DT): This technique constructs a tree structure using the labeled feature sets of the training data, where leaves of the tree represent the class labels of the different concurrent activities, whereas the branches represent conjunction of features that lead to these class labels. Now given the feature set of an unknown activity, the corresponding activity label is determined by traversing through the branches of the trained tree model using the discrete feature values in the feature set until a leaf node is reached. The unknown activity is then classified with the label corresponding to the reached leaf node.

Random Forests (RF): These are ensembles of decision trees that could output multiple activity labels, one each from a decision tree, for an unknown activity sample. The unknown activity is then assigned an activity label using a majority rule.

Support Vector Machine (SVM): This technique uses the labeled training data (feature sets) to learn the hyperplanes separating the different activity classes. These hyperplanes or decision boundaries are optimized to achieve maximum separation distance between activity classes. After the model is trained, i.e. separating hyperplanes are determined, the feature set corresponding to an unknown activity is assigned a label corresponding to its placement in the bounded n-dimensional feature space.

k-Nearest Neighbours (**k-NN**): This technique creates a trained classification model by grouping labeled training data or feature sets into separate clusters based on their class label or the activity they represent. Then, data sample from an unknown activity (or an unlabeled feature set) is classified as the class (or activity) of a majority of its k closest or nearest neighbors. Euclidean distance can be used as a closeness measure to compute the proximity between two feature sets.

IV. EVALUATION AND RESULTS

In this section, we evaluate the performance of the DFAM and other activity recognition schemes as CAR techniques used for detecting distracted pedestrian activities.

A. Experimental Setup

We collect motion sensor data of distracted pedestrian activities using a wrist-worn smartwatch and a paired smartphone (Motorola Moto XT1096). To test the versatility of our framework, we test it across two different smartwatches, namely a Sony Smartwatch 3 and a LG Urbane W150. A combination of smartwatch and smartphone was placed on participating pedestrians², for a total of four different device placement scenarios. For the same-side placements, either both smartwatch and smartphone are worn on the right wrist and placed inside right hip pocket (RR), or worn on the left wrist and placed inside the left hip pocket (LL). The remaining two scenarios alternate the placements to the opposite sides, i.e., smartwatch on right wrist along with phone in left hip pocket (RL), smartwatch on left with phone in right pocket (LR). Each participant performed a pre-defined but randomized set of activities for one or more of the scenarios. The set of activities consisted of non-pedestrian, pedestrian and distracted-pedestrian related activities outlined in Table I. All concurrent activities except the starred (*) activities form a set of distracted pedestrian activities.

TABLE I: Activities performed by the participants.

Simple Activities	Concurrent Activities			
Standing	Walking + Using Smartphone	Walking + Reading		
Walking	Climbing stairs + Eating	Walking + Eating		
Climbing stairs	Descending stairs + Eating	Walking + Drinking		
Descending stairs	Climbing stairs + Drinking	Standing + Drinking*		
Sitting	Climbing stairs + Using Smartphone	Standing + Reading*		
Running	Descending stairs + Using Smartphone	Standing + Eating*		
	Running + Using Smartphone	Sitting + Using Smartphone*		
	Standing + Using Smartphone*	Descending stairs + Reading		
	Descending stairs + Drinking	Climbing stairs + Reading		

We developed a custom Android application using Android Studio IDE v2.2.3 running on Java 8 platform, to record activity related motion sensor data from the Moto T1096 running on Android 6.0 and the smartwatches running on Android Wear 1.5, at a sampling rate of 50 Hz. The activity data collected includes three-dimensional accelerometer and gyroscope sensor data from the aforementioned devices. Throughout the data collection, we took several precautionary measures to ensure participant safety during certain distracted activities, due to potential falling and injury risks. For example, we placed a safety harness on the participant when descending stairs and reading at the same time. However, we also ensured that these safety measures did not interfere with the activities performed by the participants. For more details on how individual activities were carried out, please refer to [49]. On an average, each participant took about 2 hours to complete all the activities. The physical demands of our experiments, together with these additional constraints in selecting participants thereby limited our ability to recruit a larger number of participants, or obtain data for all possible device placements from the same participant.

We implemented the proposed framework using Java on (i) a 64-bit Debian Linux PC with an Intel Core i5 processor and

8 GB RAM and (ii) the Motorola Moto XT1096 smarphone. Implementations for the traditional classifiers were derived from the Weka 3 machine learning toolkit [50] and its Android counterparts. The PC implementation was used to extensively analyze the performance of DFAM, which is not possible on a resource constrained smartphone. On the other hand, the smartphone implementation is helpful in evaluating ondevice response time and resource utilization in real-life usage. Next, we explore how different training sets can affect the classification accuracy of the proposed DFAM scheme. This step is crucial for the pedestrian safety application, because not all users would be willing to setup a personally trained model. In other words, personalized datasets may not be a realistic scenario, and thus the proposed DFAM scheme should work well with unseen test sets.

B. DFAM Performance

We first validate the feasibility of detecting distracted pedestrian using DFAM, by creating personalized models for each participant using their individual datasets, and then performing a Leave-One-Out Cross Validation (LOOCV) using the trained model. In LOOCV, one block is allotted as test data, while the rest remain in the training set. The individual participant accuracies are then averaged out for each group, where the datasets are grouped based on the smartwatch used, and further grouped based on the device placements (Table II). For different window W and bin sizes (g) of the collected data, we evaluate DFAM performance across three different averaging methods – weighted, micro and macro – based on metrics such as classification accuracy, precision, recall and F1 score as shown in Figures 2 and 3a.

TABLE II: Datasets collected per placement scenario.

	RR	LL	RL	LR	Total
LG+Moto	5	6	4	4	19
Sony+Moto	6	6	5	5	22
Total	11	12	9	9	41

Figures 2a and 2b show the precision, recall and F1 scores for same-side (LL, RR) device placement, where as figures 2c and 2d show the precision, recall and F1 scores for different-side (LR, RL) device placement. We observed that the precision and recall improve with increasing number of frequency bins. The mean F1 score for g = 3 was 0.7475, compared to 0.6586 and 0.7335 for g = 1, 2, respectively, for all four placement scenarios combined. We did not observe any significant performance difference using weighted, micro and macro averaging methods between the Sony+Moto and LG+Moto datasets. The mean classification accuracy (for g = 3 and $W = \{32, 64, 128, 256, 512\}$) for Sony+Moto and LG+Moto datasets are 0.79 and 0.75, respectively, with a standard deviation of 0.07 and 0.06, respectively. This implies that the proposed DFAM is implementable across different wrist-based wearables. We also observed slight performance difference between the same-side and different-side datasets. The mean classification accuracy (for g = 3 and

²A total of 23 participants took part in our study, which was approved by Wichita State University's Institutional Review Board (IRB).

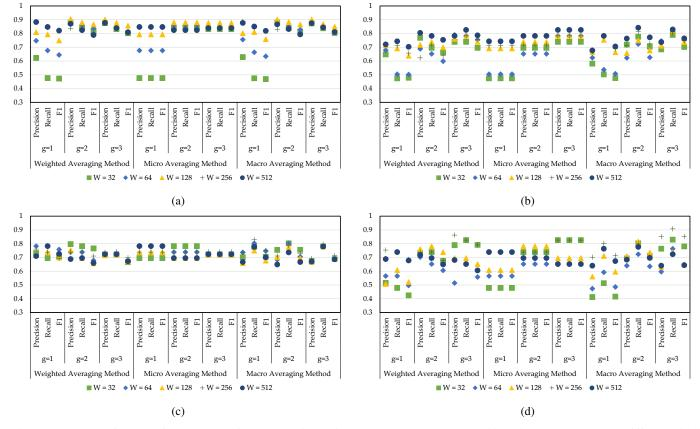


Fig. 2: DFAM performace for datasets of (a) same-side using Sony+Moto, (b) same-side using LG+Moto, (c) different-side using Sony+Moto, and (d) different-side using LG+Moto.

 $W=\{32,64,128,256,512\}$) for same-side and different-side datasets are 0.81 and 0.72, respectively, with a standard deviation of 0.04 and 0.05, respectively. This implies that DFAM works slightly better for same-side smartphone and smartwatch placement.

Next, we investigate the effect of combining datasets from different participants from the same group to obtain a trained model, and validate it using k-fold cross validation where k equals 10. In 10-fold cross validation, the dataset is split into 10 equal parts, one of which becomes the testing set, and the remaining nine folds constitute the training set. We compute the classification accuracies for different window W and bin g sizes as shown in Figure 3a. DFAM achieved classification accuracy of 0.70 for g=3 and W=32 (0.64 seconds at 50 Hz). As intuitively expected, classification accuracy improves as the window size is increased to W=512 (10.24 seconds at 50 Hz), although at a cost of increased detection time as we evaluate later in Section IV-D.

In a real world implementation, it may not be practical to combine data exclusively from participants having the same hardware. Moreover, not all wearables may have both accelerometer and gyroscope sensors, compelling us to examine whether DFAM can classify the activities in the absence of either gyroscope (GYR) or accelerometer (ACC) data as shown in Figure 3b. We observed that classification accuracy

dropped to 0.57 when using only accelerometer data, for g=3 and W=32 (compared to 0.70 in ACC+GYR datasets). Similarly, classification accuracy was 0.66 when using only gyroscope data, for g=3 and W=32. This implies that DFAM works better in the presence of both accelerometer and gyroscope sensors. We also reinforce our earlier observation that classification accuracy is highest for g=3. As a result, we set bin size g=3 for all following experiments.

C. Comparison with Traditional Classifiers

A realistic setting involves using already trained models to recognize activities of a previously unseen participant. We evaluate and compare DFAM in such a setting by leaving out one participant's dataset for testing purposes and training using the rest. This Leave-One-Subject-Out (LOSO) approach validates the generalization performance of the CAR schemes. We compare the classification accuracies of DFAM, and other CAR schemes for different window sizes ($W = \{32, 64, 128, 256, 512\}$) as shown in Table III. Results show that DFAM's classification accuracy is comparable with SVM, DT, RF, NB and 1-NN. However, 2-NN and 3-NN performs better than DFAM in most cases, but they also impose higher resource utilization as we evaluate next in Section IV-D.

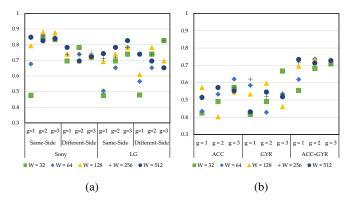


Fig. 3: Classification accuracy of DFAM for (a) combined datasets, and (b) individual sensors.

TABLE III: Classification accuracy of DFAM compared with traditional classifiers.

	DFAM	SVM	DT	RF	NB	1-NN	2-NN	3-NN
W = 32	0.4538	0.4298	0.4744	0.5063	0.5243	0.5203	0.4733	0.5133
W = 64	0.4845	0.4408	0.572	0.58	0.464	0.637	0.52	0.644
W = 128	0.5396	0.4774	0.4182	0.507	0.482	0.5234	0.5242	0.5218
W = 256	0.5099	0.4803	0.4892	0.6718	0.5379	0.5114	0.5224	0.515
W = 512	0.5392	0.5424	0.5367	0.5227	0.5421	0.5373	0.5409	0.532

D. Response Time and Resource Utilization

We next evaluate the response time, CPU, RAM and power consumption of the CAR models on the Motorola XT1096 smartphone paired with the Sony Smartwatch 3. The XT1096 with a 2300mAh Li-ion battery was running Android 6.0, while the Smartwatch 3 with a 420mAh Li-ion battery was running Android Wear 1.5. For this analysis, we use the same participant data and pre-trained classification models from Section IV-B. However, in this case the signature (or feature) generation and matching (or classification) is executed on the mobile and wearable device, unlike the previous evaluation (Section IV-B) where they were executed on a PC. Table IV compares the response time and resource utilization of DFAM compared with traditional classifiers, with ranges signifying varying window sizes $(W = \{32, 64, 128, 256, 512\})$. The response time excludes the communication delays, time taken to obtain a data block and consumed time not related to generation of block-related features, which would be same for all the techniques. The time taken to obtain the data blocks remained constant across the different CAR models for a window size W, along with the time taken to generate features across the traditional CAR models. The CPU utilization, power consumption and RAM utilization were also recorded in these trials over a period of two minutes and repeated 10 times. The RAM usage is measured in megabytes (MB), whereas the CPU utilization is in percentage indicating the fraction of available processing power used.

Results show that DFAM has significantly lower response time compared to traditional classifiers, which is beneficial for alerting distracted pedestrian in real-time. CPU utilization, power consumption and RAM utilization are also on the lower side for DFAM, which means users will notice minimal impact on performance of their smartphone. Notably, 2-NN and 3-NN which achieved slightly better classification accuracy earlier, also have the highest response times and generally consumes more system resources. Quick response time is vital in determining the effectiveness of our framework, because any delay in alerting distracted pedestrians can be decisive in potential accident preventions. These results positions DFAM as the preferred candidate for use as a CAR technique in the distracted pedestrian detection framework.

E. A Hierarchical CAR for Distracted Pedestrian Detection

We propose a modification to the CAR model presented earlier in order to improve detection accuracy, with minimal impact on resource utilization and response time. We propose to use a hierarchical CAR model representing various user activities in form of states (Figure 4), where simple or concurrent activity classification is performed only within the corresponding states. In state S1, only simple pedestrian activities are observed using smartphone and smartwatch motion data. Once a pedestrian activity is detected, the flow moves to state S2, where contextual information is used to determine two possible types of distractions: smartphonerelated distractions and non-smartphone-related distractions. For smartphone-related distractions the detection and notification is relative straightforward, whereas non-smartphonerelated distractions are observed using both smartphone and smartwatch motion data (S3). If a pedestrian is observed to be distracted, appropriate notification is given, and the flow moves back to S1 after a periodic reset. Such a hierarchical approach will reduce the computational and communication overheads involved in activity recognition, because the CAR model is executed only within a subset of all the states (S1 and S3 in Figure 4). As a result, the smartphone can preserve system resources during non-pedestrian and smartphone-related distraction activities. The hierarchical approach can also improve the individual classification accuracies of states S1 and S3, because the classification problem in each of these states is reduced from a multi-class classification problem to a binary classification problem.

For implementing the improved hierarchical framework, we modified the on-device Android application by splitting the activity set into simple and concurrent activity sets for S1 and S3, respectively, and trained a DFAM model for each. The simple pedestrian activity is determined first (S1 activities), followed by the distracted or concurrent activity which is triggered only when the pedestrian is moving (S3 activities), and not when the pedestrian is using the smartphone (S2 conditions). Another modification to the application involves building a service to synchronize and trigger sensor data logging on the smartwatch only when the smartphone starts logging sensor data. This allows the smartwatch to go into sleep mode, and consequently save energy (by approximately 33.3 mW) when the concurrent activity recognition state is not triggered. The hierarchical approach achieved between 91-96% classification accuracy for pedestrian activities (S1) and 77-89% for non-smartphone related-distraction activities (S3),

TABLE IV: Average response time and resource utilization of DFAM compared with traditional classifiers.

	DFAM	SVM	DT	RF	NB	1-NN	2-NN	3-NN
Response Time (ms)	640-1150	2000-6000	1200-4480	2800-10630	890-2980	2800-8600	1900-8600	2900-6600
CPU Utilization	0.5-4.5%	1.3-8%	0.3-1.6%	0.5-7.4%	0.7-2.4%	1.5-3.8%	1.2-3%	1.2-2.9%
Power Consumption (mW)	33.3-129.5	33.3-188.7	33.3-85.1	85.1-222	40.7-96.2	85.1-214.6	85.1-188.7	85.1-218.3
RAM Utilization (MB)	20-24	26-53	17-67	56-108	19-29	15-26	29-53	30-92 MB

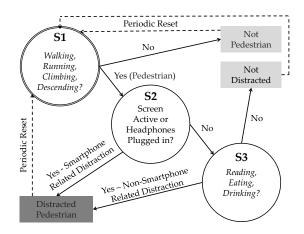


Fig. 4: Hierarchical CAR using DFAM.

with a slightly decreased CPU utilization (0.4-1.4%). This range of percentages for the classification accuracy and CPU utilization are for an increasing value of the window sizes $W = \{32, ..., 512\}$.

V. DISCUSSIONS AND FUTURE WORK

Accident Prevention: In this work, we limit ourselves to solely study the viability of using a CAR based framework for improving pedestrian safety. In order to prevent unwanted distraction related injuries and fatalities, we plan to develop an on-device alert module for users' mobile and/or wearable devices, to remind distracted pedestrians that they should pay more attention to their surroundings while they are in motion. Additionally, we plan to implement a cloud-based alert module that will employ crowd-sourced contextual information from distracted users to alert other users in the vicinity about the presence of distracted pedestrians. The design of these alert modules, however, is not trivial and requires a careful analysis of the associated human-factors issues. An alert mechanism that is not carefully designed may annoy users with frequent notifications, who may in turn decide not use it anymore, or may become a source of distraction themselves. We plan to accomplish this as part of our future work.

Number of Bins: In this work, we observed that the classification accuracy of DFAM improves as the number of bins g increases. It is possible that this trend continues for higher bin sizes, i.e., g>3. However, having g>3 for smaller window sizes did not yield good classification accuracies (as seen in Figure 2), thus making it difficult to do an equitable and meaningful analysis along side larger window sizes. Also, the resource utilization may change for

more number of bins. As part of our future work, we will focus on empirically determining the optimal number of bins (g) for each window size that can achieve an improved tradeoff between classification accuracy and resource utilization.

Other Future Work: In this work, we validated the performance of the proposed CAR technique (DFAM) and its Android implementation across different wearable device hardwares, i.e., smartwatches. It will also be interesting to study how the performance of the proposed CAR technique and its implementation varies across different smartphone hardwares. Also, we reckon that other CAR techniques (e.g., k-NN, RF, DT, NB or SVM) can also be employed in the hierarchical CAR model. However, the viability and efficiency of these techniques would depend on the feature set they use (for classification) in each state of the hierarchical model. As part of future work, we plan to conduct a comprehensive comparative evaluation of the hierarchical model comprising of these other techniques.

VI. CONCLUSION

We outlined and comprehensively evaluated a novel framework that detects and recognizes distracted pedestrian activities by using motion data available from users' mobile and wearable devices. As part of our framework, we designed and evaluated a novel dominant frequency matching based concurrent activity recognition model, called DFAM, and compared the performance and execution efficiency of the DFAM model with other well-known learning-based classification functions, such as Random Forests, SVM, k-NN, Naive Bayes and Decision Trees. Our evaluation results showed that the proposed DFAM model is a suitable candidate for detecting concurrent activities, such as that of distracted pedestrians, and that it has reasonable concurrent activity recognition accuracy compared to traditional classification functions, such as, k-NN, Naive Bayes and Decision Trees. We also observed that DFAM has lower power consumption rates and quicker response time(s) compared to Random Forests, SVM, k-NN, Naive Bayes and Decision Trees. In summary, we have not only comprehensively evaluated the efficacy and feasibility of various concurrent activity recognition techniques for detecting and recognizing pedestrian distraction, but have also proposed a novel concurrent activity recognition technique that achieves a good balance between recognition accuracy and alert response time, while being energy efficient.

ACKNOWLEDGMENTS

This research work was supported by the National Science Foundation (NSF) under award number CNS-1637290.

REFERENCES

- A. Williams, "Pedestrian traffic fatalities by state," Washington, DC: Governors Highway Safety Association, 2013.
- [2] K. Young, M. Regan, and M. Hammer, "Driver distraction: A review of the literature," *Distracted Driving*, 2007.
- [3] S. G. Klauer, F. Guo, B. G. Simons-Morton, M. C. Ouimet, S. E. Lee, and T. A. Dingus, "Distracted driving and risk of road crashes among novice and experienced drivers," *New England Journal of Medicine*, 2014.
- [4] J. K. Ibrahim, E. D. Anderson, S. C. Burris, and A. C. Wagenaar, "State laws restricting driver use of mobile communications devices: Distracted-driving provisions, 1992–2010," *American Journal of Preventive Medicine*, 2011.
- [5] C.-W. You, N. D. Lane, F. Chen, R. Wang, Z. Chen, T. J. Bao, M. Montes-de Oca, Y. Cheng, M. Lin, L. Torresani et al., "Carsafe app: Alerting drowsy and distracted drivers using dual cameras on smartphones," in ACM MobiSys, 2013.
- [6] L. M. Bergasa, D. Almería, J. Almazán, J. J. Yebes, and R. Arroyo, "Drivesafe: An app for alerting inattentive drivers and scoring driving behaviors," in *IEEE Intelligent Vehicles Symposium Proceedings*, 2014.
- [7] L. Xu, S. Li, K. Bian, T. Zhao, and W. Yan, "Sober-drive: A smartphoneassisted drowsy driving detection system," in *IEEE ICNC*, 2014.
- [8] L. Jiang, X. Chen, and W. He, "Safecam: Analyzing intersection-related driver behaviors using multi-sensor smartphones," in *IEEE PerCom*, 2016
- [9] C.-H. Lin, Y.-T. Chen, J.-J. Chen, W.-C. Shih, and W.-T. Chen, "psafety: A collision prevention system for pedestrians using smartphone," in IEEE VTC-Fall, 2016.
- [10] T. J. Bungum, C. Day, and L. J. Henry, "The association of distraction and caution displayed by pedestrians at a lighted crosswalk," *Journal of Community Health*, 2005.
- [11] I. E. Hyman, S. M. Boss, B. M. Wise, K. E. McKenzie, and J. M. Caggiano, "Did you see the unicycling clown? inattentional blindness while walking and talking on a cell phone," *Applied Cognitive Psychology*, 2010.
- [12] D. C. Schwebel, D. Stavrinos, K. W. Byington, T. Davis, E. E. O'Neal, and D. De Jong, "Distraction and pedestrian safety: how talking on the phone, texting, and listening to music impact crossing the street," *Accident Analysis & Prevention*, 2012.
- [13] L. L. Thompson, F. P. Rivara, R. C. Ayyagari, and B. E. Ebel, "Impact of social and technological distraction on pedestrian crossing behaviour: an observational study." *Injury Prevention*, 2013.
- [14] R. D. Lang, "Don't text, talk, and walk: the emerging smartphone defense in personal injury litigation," Albany Law Review, 2013.
- [15] T. Wang, G. Cardone, A. Corradi, L. Torresani, and A. T. Campbell, "Walksafe: a pedestrian safety app for mobile phone users who walk and talk while crossing roads," in ACM Workshop on Mobile Computing Systems & Applications, 2012.
- [16] K.-T. Foerster, A. Gross, N. Hail, J. Uitto, and R. Wattenhofer, "Spareeye: enhancing the safety of inattentionally blind smartphone users," in ACM MUM, 2014.
- [17] Z. Wei, S.-W. Lo, Y. Liang, T. Li, J. Shen, and R. H. Deng, "Automatic accident detection and alarm system," in ACM MM, 2015.
- [18] E. Peng, P. Peursum, L. Li, and S. Venkatesh, "A smartphone-based obstacle sensor for the visually impaired," in *International Conference* on *Ubiquitous Intelligence and Computing*. Springer, 2010.
- [19] J. D. Hincapié-Ramos and P. Irani, "Crashalert: enhancing peripheral alertness for eyes-busy mobile interaction while walking," in ACM CHI, 2013.
- [20] E. Ahn and G. J. Kim, "Casual video watching during sensor guided navigation," in ACM SIGGRAPH VRCAI, 2013.
- [21] J. Wen, J. Cao, and X. Liu, "We help you watch your steps: Unobtrusive alertness system for pedestrian mobile phone users," in *IEEE PerCom*, 2015, pp. 105–113.
- [22] "Type While Walk," https://play.google.com/store/apps/details?id=com. biztech.typewhilewalk&hl=en, online; accessed 2017-08-03.
- [23] "Walk and Text," https://play.google.com/store/apps/details?id=com. incorporateapps.walktext&hl=en, online; accessed 2017-08-03.
- [24] J. Lee and A. Rakotonirainy, "Acoustic hazard detection for pedestrians with obscured hearing," *IEEE Transactions on Intelligent Transportation* Systems, 2011.
- [25] S. Kusano and M. Inoue, "Safety route guidance system using participatory sensing," in *IEEE GCCE*, 2013.

- [26] S. Jain, C. Borgiattino, Y. Ren, M. Gruteser, and Y. Chen, "On the limits of positioning-based pedestrian risk awareness," in ACM Workshop on Mobile augmented reality and robotic technology-based systems, 2014.
- [27] C. Prandi, P. Salomoni, and S. Mirri, "mpass: Integrating people sensing and crowdsourcing to map urban accessibility," in *IEEE CCNC*, 2014.
- [28] S. Jain, C. Borgiattino, Y. Ren, M. Gruteser, Y. Chen, and C. F. Chiasserini, "Lookup: Enabling pedestrian safety services via shoe sensing," in *MobiSys*, 2015.
- [29] J. Mwakalonge, S. Siuhi, and J. White, "Distracted walking: examining the extent to pedestrian safety problems," *Journal of traffic and trans*portation engineering (English edition), 2015.
- [30] J. Ogden, E. Oikonomou, and G. Alemany, "Distraction, restrained eating and disinhibition: An experimental study of food intake and the impact of eating on the go," *Journal of Health Psychology*, 2017.
- [31] S. Saguna, A. Zaslavsky, and D. Chakraborty, "Complex activity recognition using context-driven activity theory and activity signatures," ACM Transactions on Computer-Human Interaction, 2013.
- [32] Z. L. Husz, A. M. Wallace, and P. R. Green, "Behavioural analysis with movement cluster model for concurrent actions," *Journal on Image and Video Processing*, 2011.
- [33] J. Korpela, K. Takase, T. Hirashima, T. Maekawa, J. Eberle, D. Chakraborty, and K. Aberer, "An energy-aware method for the joint recognition of activities and gestures using wearable sensors," in ACM ISWC, 2015.
- [34] A. Krause, M. Ihmig, E. Rankin, D. Leong, S. Gupta, D. Siewiorek, A. Smailagic, M. Deisher, and U. Sengupta, "Trading off prediction accuracy and power consumption for context-aware wearable computing," in ACM ISWC, 2005.
- [35] M. Shoaib, S. Bosch, O. D. Incel, H. Scholten, and P. J. Havinga, "Complex human activity recognition using smartphone and wrist-worn motion sensors," *Sensors*, 2016.
- [36] L. Liu, Y. Peng, S. Wang, M. Liu, and Z. Huang, "Complex activity recognition using time series pattern dictionary learned from ubiquitous sensors," *Information Sciences*, 2016.
- [37] M. Ma, H. Fan, and K. M. Kitani, "Going deeper into first-person activity recognition," arXiv preprint arXiv:1605.03688, 2016.
- [38] Z. Yan, V. Subbaraju, D. Chakraborty, A. Misra, and K. Aberer, "Energy-efficient continuous activity recognition on mobile phones: An activity-adaptive approach," in ACM ISWC, 2012.
- [39] M. Shoaib, H. Scholten, P. J. Havinga, and O. D. Incel, "A hierarchical lazy smoking detection algorithm using smartwatch sensors," in *IEEE Healthcom*, 2016.
- [40] J. P. Varkey, D. Pompili, and T. A. Walls, "Human motion recognition using a wireless sensor-based wearable system," *Personal and Ubiqui*tous Computing, vol. 16, no. 7, pp. 897–910, 2012.
- [41] M. Borazio and K. Van Laerhoven, "Using time use with mobile sensor data: a road to practical mobile activity recognition?" in ACM MUM, 2013
- [42] A. Wang, "An industrial strength audio search algorithm." in ISMIR, 2003.
- [43] A. Sharma, A. Purwar, Y.-D. Lee, Y.-S. Lee, and W.-Y. Chung, "Frequency based classification of activities using accelerometer data," in *IEEE MFI*, 2008.
- [44] D. Batenkov, "Fast fourier transform," in Key Papers in Computer Science Seminar, 2005.
- [45] A. I. Zayed, Advances in Shannon's sampling theory. CRC Press, 1993.
- [46] L. Sun, D. Zhang, B. Li, B. Guo, and S. Li, "Activity recognition on an accelerometer embedded mobile phone with varying positions and orientations," *Ubiquitous intelligence and computing*, 2010.
- [47] A. Parate, M.-C. Chiu, C. Chadowitz, D. Ganesan, and E. Kalogerakis, "Risq: Recognizing smoking gestures with inertial sensors on a wrist-band," in ACM MobiSys, 2014.
- [48] T. Ilmjärv et al., "Detecting user reading behaviour using smartphone sensors," Ph.D. dissertation, Tartu Ülikool, 2015.
- [49] "Pedsafe experimental procedure," http://maiti.info/anindya/ pedsafe-exp.pdf, online; accessed 2017-08-03.
- [50] M. Hall, E. Frank, G. Holmes, B. Pfahringer, P. Reutemann, and I. H. Witten, "The weka data mining software: an update," ACM SIGKDD explorations newsletter, 2009.