Quantum trajectories for time-dependent adiabatic master equations

Ka Wa Yip,^{1,2} Tameem Albash,^{1,2,3} and Daniel A. Lidar^{1,2,4,5}

¹Department of Physics and Astronomy, University of Southern California, Los Angeles, California 90089, USA
²Center for Quantum Information Science & Technology,

University of Southern California, Los Angeles, California 90089, USA

We describe a quantum trajectories technique for the unraveling of the quantum adiabatic master equation in Lindblad form. By evolving a complex state vector of dimension N instead of a complex density matrix of dimension N^2 , simulations of larger system sizes become feasible. The cost of running many trajectories, which is required to recover the master equation evolution, can be minimized by running the trajectories in parallel, making this method suitable for high performance computing clusters. In general, the trajectories method can provide up to a factor N advantage over directly solving the master equation. In special cases where only the expectation values of certain observables are desired, an advantage of up to a factor N^2 is possible. We test the method by demonstrating agreement with direct solution of the quantum adiabatic master equation for 8-qubit quantum annealing examples. We also apply the quantum trajectories method to a 16-qubit example originally introduced to demonstrate the role of tunneling in quantum annealing, which is significantly more time consuming to solve directly using the master equation. The quantum trajectories method provides insight into individual quantum jump trajectories and their statistics, thus shedding light on open system quantum adiabatic evolution beyond the master equation.

I. INTRODUCTION

With the growing ability to control and measure everlarger quantum systems, understanding how to model the interactions between open quantum systems and their environment has become exceedingly important [1]. The open system dynamics is often described in terms of a master equation in Lindblad form, describing the effective dynamics of the quantum system after the environmental degrees of freedom have been traced out [2]. An equivalent approach is that of quantum trajectories (also known as the Monte Carlo wavefunction method) [3-5], which can be understood as an unraveling of the master equation in Lindblad form, and which generates a stochastic process whose average is fully equivalent to the master equation (for a review, see Ref. [6]). Each trajectory in this approach can also be viewed as the result of continuous indirect measurements of the environment in a certain basis [7]. A quantum trajectories approach exists also for non-Markovian master equations [8, 9].

While a vast literature exists on the topic of quantum trajectories for time-independent master equations, much less is known for the case of time-dependent master equations (see, e.g., Ref. [10]), which is our focus here. Specifically, we focus on the case of open systems evolving adiabatically according to a time-dependent Hamiltonian, weakly coupled to the environment [11, 12]. This is particularly relevant in the context of quantum annealing and more generally adiabatic quantum computing, whereby the computation proceeds via a time-dependent Hamiltonian and the result of the computation is encoded in the ground state of the final Hamiltonian (for reviews see Refs. [13, 14]). A large body of literature exists on the use of quantum Monte Carlo methods in the con-

text of quantum annealing (see, e.g., Refs. [15–17]), but these methods focus on equilibrium properties, while here we are interested in dynamics. The interplay between the key quantities that determine adiabaticity and nonunitary dynamics has not been previously explored in the setting of Monte Carlo wavefunction methods, and here we resolve this question by finding an upper bound on the size of the Monte Carlo time-step. Nor has the question of reducing the computational cost of simulations of the adiabatic master equation via quantum trajectories been discussed so far, and we address this here.

Thus, here we develop the first treatment of a quantum trajectories unravelling of a time-dependent adiabatic master equation (AME). We make a formal comparison between the quantum trajectory unraveling of the Lindblad master equation with time-independent and time-dependent operators, and discuss the validity of applying it to the unraveling of the AME. While our analysis closely follows the standard time-independent approach, the time-dependent case results in new additional validity conditions that must be satisfied.

The individual trajectories of the AME shed new light on how the average case captured by the AME emerges. When the quantum state is a pure energy eigenstate and the unitary evolution is adiabatic, the drift term in the quantum trajectories approach vanishes, and the quantum state follows the instantaneous eigenstates until a jump occurs. We can associate these jumps with an excitation or relaxation process, depending on the direction of the jump. This provides an intuitive (yet rigorous) picture for how the averaged dynamics of the AME arises.

An important advantage of the quantum trajectories approach is that for an N-dimensional system, one quantum trajectory requires storing and updating 2N-1 real

 ³ Information Sciences Institute, University of Southern California, Marina del Rey, California 90292, USA
 ⁴ Department of Electrical Engineering, University of Southern California, Los Angeles, California 90089, USA
 ⁵ Department of Chemistry, University of Southern California, Los Angeles, California 90089, USA

numbers, while solving the master equation for a density matrix requires storing and updating N^2-1 real numbers. This quadratic saving allows simulations of systems with sizes that are infeasible by directly solving the master equation. The tradeoff is that many trajectories must be run in order to accurately approximate the solution of the master equation, but this tradeoff can be reduced by using many parallel processes to represent each trajectory.

Our presentation is organized as follows. In Sec. II we briefly review the AME. We unravel the AME in Sec. III into quantum trajectories taking the form of quantum jumps, allowing for an arbitrary time-dependence of the Hamiltonian and Lindblad operators. In Sec. IV we provide an algorithmic implementation for our adiabatic quantum trajectories and in Sec. V we present three case studies. We perform a cost comparison between the direct simulation of the AME and the quantum trajectories method in Sec. VI. Additional technical details and proofs are provided in the Appendices.

II. ADIABATIC MASTER EQUATION IN LINDBLAD FORM

We focus on the AME in Lindblad form, which can be derived with suitable approximations (in the weak coupling limit after performing the Born-Markov, rotating wave, and adiabatic approximation) from first principles starting from the system Hamiltonian H_S , the environment Hamiltonian H_B , and the interaction Hamiltonian $H_I = g \sum_{\alpha} A_{\alpha} \otimes B_{\alpha}$, with system operators A_{α} , environment operators B_{α} , and system-bath coupling strength g [12]. The adiabatic (Lindblad) master equation describes the evolution of the system density matrix $\rho(t)$ and has the following form (setting $\hbar = 1$ from now on):

$$\frac{d}{dt}\rho(t) = -i\left[H_{\rm S}(t) + H_{\rm LS}(t), \rho(t)\right] + \mathcal{L}_{\rm WCL}[\rho(t)] , \quad (1)$$

where $H_{LS}(t)$, which commutes with $H_{S}(t)$, is a Lamb shift Hamiltonian arising from the interaction with the environment. The dissipative term \mathcal{L}_{WCL} takes the form:

$$\mathcal{L}_{\text{WCL}}[\rho(t)] \equiv \sum_{\alpha,\beta} \sum_{\omega} \gamma_{\alpha\beta}(\omega) \left(L_{\beta,\omega}(t) \rho(t) L_{\alpha,\omega}^{\dagger}(t) - \frac{1}{2} \left\{ L_{\alpha,\omega}^{\dagger}(t) L_{\beta,\omega}(t), \rho(t) \right\} \right) , (2)$$

where the sum over ω is over the Bohr frequencies (eigenenergy differences) of H_S , $\gamma_{\alpha\beta}(\omega)$ is an element of the positive matrix γ , and satisfies the Kubo-Martin-Schwinger (KMS) condition if the bath is in a thermal state with inverse temperature $\beta = 1/T$:

$$\gamma_{\alpha\beta}(-\omega) = e^{-\beta\omega}\gamma_{\beta\alpha}(\omega) . \tag{3}$$

The time-dependent Lindblad operators are given by:

$$L_{\alpha,\omega}(t) = \sum_{a,b} \delta_{\omega,\varepsilon_b(t)-\varepsilon_a(t)} \langle \varepsilon_a(t) | A_\alpha | \varepsilon_b(t) \rangle | \varepsilon_a(t) \rangle \langle \varepsilon_b(t) | ,$$
(4)

where $|\varepsilon_a(t)\rangle$ is the a-th instantaneous energy eigenstate of $H_S(t)$ with eigenvalue $\varepsilon_a(t)$. With this form for the Lindblad operators, decoherence can be understood as occurring in the instantaneous energy eigenbasis [18].

For the purpose of unravelling the above master equation into quantum trajectories, it is convenient to diagonalize the matrix γ by an appropriate unitary transformation $u(\omega)$:

$$\sum_{\alpha,\beta} u_{i,\alpha}(\omega) \gamma_{\alpha\beta}(\omega) u_{j,\beta}(\omega)^{\dagger} = \begin{pmatrix} \gamma_1'(\omega) & 0 & \dots \\ 0 & \gamma_2'(\omega) & \dots \\ \vdots & \vdots & \ddots \end{pmatrix}_{i,j},$$
(5)

and to define new operators $A_{i,\omega}(t)$ given by

$$L_{\alpha,\omega}(t) = \sum_{i} u_{i,\alpha}(\omega) A_{i,\omega}(t) . \tag{6}$$

In this basis, we can write the dissipative part in diagonal form as:

$$\mathcal{L}_{\text{WCL}}[\rho(t)] = \sum_{i} \sum_{\omega} \gamma_{i}'(\omega) \left(A_{i,\omega}(t) \rho(t) A_{i,\omega}^{\dagger}(t) - \frac{1}{2} \left\{ A_{i,\omega}^{\dagger}(t) A_{i,\omega}(t), \rho(t) \right\} \right) . (7)$$

III. STOCHASTIC SCHRÖDINGER EQUATION

With Eq. (7), the master equation Eq. (1) is in diagonal form and can be unravelled into quantum trajectories. The trajectory is described by a stochastic differential equation (SDE) in the form of jumps or diffusion. Let us consider the case where the coefficients $\gamma_i'(\omega)$ in Eq. (7) also depend on time. If all $\gamma_i'(\omega,t) \geq 0$, then the dynamics is completely positive (CP)-divisible [19], and the master equation can be unravelled by using the known unravelling of the the time-independent SDE case [2, 7, 20], simply by replacing the time-independent operators and coefficients by the time-dependent ones.

Such an unravelling is also possible, but with modifications, when the dynamics is positive (P)-divisible, i.e., where $\gamma_i'(\omega,t)$ need not be all positive.¹ This can be in the form of:

• Jump trajectories: the master equation is unravelled via the non-Markovian quantum jump method (NMQJ) [21–24], where terms with negative coefficients $\gamma_i'(\omega,t)$ describe the negative channel.

¹ The condition on $\gamma_i'(\omega, t)$ such that the map is P-divisible can be found in the proof given in [21] or Eq. (25) in [10].

• Diffusive trajectories: recent work on diffusive trajectories [10] replaces $\gamma_i'(\omega,t)$ and the operators by the eigenvalues and eigenvectors of a positive transition rate operator W (Eq. (11) in [10]). Pdivisible dynamics can be unravelled into a SDE in terms of such eigenvalues and eigenvectors.

In the following, we focus on the case of CP maps [with all $\gamma_i'(\omega) \geq 0$] and unravel the master equation in the quantum jumps picture.

A. Unravelling the master equation

First we absorb the γ' coefficients into the definition of A_i :

$$\sqrt{\gamma_i'(\omega)}A_{i,\omega}(t) \to A_i(t)$$
 . (8)

In this redefinition, the index i now includes the Bohr frequencies. We write Eq. (1) in terms of an effective non-Hermitian Hamiltonian H_{eff} :

$$\frac{d}{dt}\rho(t) = -i\left(H_{\text{eff}}(t)\rho_S(t) - \rho_S(t)H_{\text{eff}}^{\dagger}(t)\right) + \sum_{i} A_i(t)\rho_S(t)A_i^{\dagger}(t), \qquad (9)$$

where

$$H_{\text{eff}}(t) = H_{\text{S}}(t) + H_{\text{LS}}(t) - \frac{i}{2} \sum_{i} A_{i}^{\dagger}(t) A_{i}(t) .$$
 (10)

Equation (9) can be unravelled into quantum trajectories in the quantum jumps picture, where each trajectory describes the stochastic evolution of a pure state (if the initial state ρ is mixed, $\rho = \sum_i p_i |\psi_i\rangle \langle \psi_i|$, then the evolution can be performed on each initial pure state). The stochastic evolution of the pure state can be written in terms of a stochastic Schrödinger equation (in Itô form), the ensemble average of which is equivalent to the master equation:

$$d |\psi(t)\rangle = \left(-iH_{\text{eff}}(t) + \frac{1}{2} \sum_{i} \langle A_{i}^{\dagger}(t)A_{i}(t)\rangle\right) dt |\psi(t)\rangle$$
$$+ \sum_{i} dN_{i}(t) \left(\frac{A_{i}(t)}{\sqrt{\langle A_{i}^{\dagger}(t)A_{i}(t)\rangle}} - \mathbb{1}\right) |\psi(t)\rangle$$
(11)

where

$$\langle A_i^{\dagger}(t)A_i(t)\rangle \equiv \langle \psi(t)|A_i^{\dagger}(t)A_i(t)|\psi(t)\rangle = ||A_i(t)|\psi(t)\rangle||^2.$$
(12)

We give a derivation of Eq. (11) below. The first term on the r.h.s. of Eq. (11) gives a deterministic evolution composed of a Hermitian component $[-i(H_{\rm S}(t)+H_{\rm LS}(t))]$ and a "drift" component

$$D(t) \equiv \frac{1}{2} \sum_{i} A_i^{\dagger}(t) A_i(t) - \langle A_i^{\dagger}(t) A_i(t) \rangle , \qquad (13)$$

and the second term describes the stochastic jump process. The stochastic variable $dN_i(t) \equiv N_i(t+dt) - N_i(t)$ is the number of jumps of type i in the interval dt, where we have denoted by $N_i(t)$ the number of jumps of type i up to time t. The expectation value of the stochastic variable is given by [2]:

$$E[dN_i(t)] = \langle A_i^{\dagger}(t)A_i(t)\rangle dt.$$
 (14)

Since the probability of a jump occurring scales linearly with dt, the probability of having more than one jump vanishes faster than dt, so as $dt \to 0$ only one jump out of all possible types during dt is permitted. Therefore we can write [20]:

$$dN_i(t) = \begin{cases} 1 & \text{with prob. } \langle A_i^{\dagger}(t)A_i(t)\rangle dt \\ 0 & \text{with prob. } 1 - \langle A_i^{\dagger}(t)A_i(t)\rangle dt \end{cases}$$
(15)

with the Itô table:

$$dN_j(t)dN_k(t) = \delta_{jk}dN_j(t)$$
 (16a)

$$dN_j(t)dt = 0. (16b)$$

From Eq. (15), the probability of any jump occurring, $\sum_i \langle A_i^{\dagger}(t) A_i(t) \rangle dt$, is small compared to the probability of no jump occurring, so $\sum_i dN_i(t) = 0$ most of the time. During the infinitesimal time-step dt, if $\sum_i dN_i(t) = 0$, then only the deterministic evolution takes places; if however $\sum_i dN_i(t) = 1$, then a jump occurs. When a jump occurs, it dominates over the deterministic evolution, which is proportional to dt, and the deterministic part can be ignored.

B. Deterministic evolution and jump process

We now derive Eq. (11) by explaining how each probability element appears. Let us denote by $|\psi(t)\rangle$ and $|\tilde{\psi}(t)\rangle$ the normalized and unnormalized state vectors respectively, and assume they are equal at time t, i.e., $|\tilde{\psi}(t)\rangle = |\psi(t)\rangle$. For the infinitesimal time-step from t to t+dt, the state vector evolution from $|\psi(t)\rangle$ to $|\psi(t+dt)\rangle$ involves two possibilities: either no jump occurring (with probability 1-dp) or a jump occurring (with probability dp). This is depicted in Fig. 1.

When no jump occurs, the evolution is described by the Schrödinger equation associated with $H_{\rm eff}$, and since the effective Hamiltonian is non-Hermitian the norm of the state vector is not preserved during the evolution:

$$\frac{d|\tilde{\psi}(t)\rangle}{dt} = -iH_{\text{eff}}(t)|\tilde{\psi}(t)\rangle. \tag{17}$$

The resulting state after one infinitesimal time-step dt is:

$$|\tilde{\psi}(t+dt)\rangle = \exp\left[-iH_{\text{eff}}(t)dt\right]|\psi(t)\rangle$$
 (18a)

$$= \left[\mathbb{I} - idt H_{\text{eff}}(t) + O(dt^2) \right] |\psi(t)\rangle . \quad (18b)$$

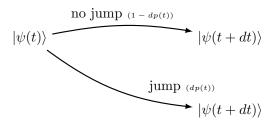


FIG. 1. A depiction of the stochastic evolution of the state $|\psi\rangle$ by an infinitesimal time state at time t.

The norm squared $\|\hat{\psi}(t+dt)\|^2$ is the probability of the conditional evolution under H_{eff} , so that (as we show explicitly in Appendix A) the jump probability is given by

$$1 - \|\tilde{\psi}(t+dt)\|^2 = dt \sum_i \langle A_i^{\dagger}(t)A_i(t)\rangle + O(dt^2) \quad (19)$$

[recall Eq. (12) and note that $H_{\rm S}(t) + H_{\rm LS}(t)$ cancels out to first order]. Therefore we can identify the infinitesimal jump probability dp(t) with the r.h.s. of Eq. (19), i.e., to first order in dt:

$$dp(t) = \sum_{i} dp_{i}(t) = dt\lambda(t)$$
 (20a)

$$dp_i(t) = dt \langle A_i^{\dagger}(t)A_i(t) \rangle$$
 , (20b)

where $\lambda(t) = \dot{p}(t)$ is the jump rate, and $dp_i(t)$ is the probability of the jump of type i. Note that since our definition of the A_i operators includes the rates γ' [recall Eq. (8)], the jump rate depends on the instantaneous Bohr frequencies and the KMS condition.

When the jump of type i occurs the state is updated as:

$$|\tilde{\psi}(t+dt)\rangle = A_i(t) |\psi(t)\rangle$$
 (21)

We can unify the two possibilities in Eq. (18) and Eq. (21) as a stochastic Schrödinger equation for the unnormalized state vector where only terms of order dt are kept:

$$d |\tilde{\psi}(t)\rangle = |\tilde{\psi}(t+dt)\rangle - |\tilde{\psi}(t)\rangle$$

$$= -idt H_{\text{eff}}(t) |\tilde{\psi}(t)\rangle +$$
(22a)

$$\sum_{i} dN_{i}(t) \left(A_{i}(t) - \mathbb{1} \right) |\tilde{\psi}(t)\rangle , \qquad (22b)$$

where we used $|\tilde{\psi}(t)\rangle = |\psi(t)\rangle$. The stochastic element $dN_i(t)$ has the properties given in Eqs. (15) and (16); $\mathbbm{1}$ is subtracted since when the jump occurs $\sum_i dN_i(t) |\tilde{\psi}(t)\rangle = |\tilde{\psi}(t)\rangle$ and the term involving $H_{\rm eff}(t)$ is absent, so in this manner we ensure that $|\tilde{\psi}(t)\rangle$ is appropriately subtracted from the r.h.s.

We can write a similar expression for the normalized state vector $|\psi(t)\rangle$ by normalizing Eqs. (18) and (21). If a deterministic evolution occurs, we have

$$|\psi(t+dt)\rangle = \frac{\exp\left[-iH_{\text{eff}}(t)dt\right]|\psi(t)\rangle}{\|\exp\left[-iH_{\text{eff}}(t)dt\right]|\psi(t)\rangle\|}$$
(23a)

$$= \frac{\left(1 - idt H_{\text{eff}}(t) + O(dt^2)\right) |\psi(t)\rangle}{\sqrt{1 - dt \sum_{i} \langle A_i^{\dagger}(t) A_i(t) \rangle + O(dt^2)}}$$
(23b)

$$= \left(\mathbb{1} - idt H_{\text{eff}}(t) + \frac{1}{2} \sum_{i} \langle A_{i}^{\dagger}(t) A_{i}(t) \rangle dt \right) |\psi(t)\rangle + O(dt^{2}) . \tag{23c}$$

If a jump of type i occurs, we have

$$|\psi(t+dt)\rangle = \frac{A_i(t)|\psi(t)\rangle}{\|A_i(t)|\psi(t)\rangle\|} = \frac{A_i(t)|\psi(t)\rangle}{\sqrt{\langle A_i^{\dagger}(t)A_i(t)\rangle}}.$$
 (24)

Therefore, in analogy to Eq. (22) we can write the stochastic Schrödinger equation for the normalized state as in Eq. (11).

IV. SIMULATION PROCEDURE FOR ADIABATIC QUANTUM TRAJECTORIES

In this section we formulate an algorithm for implementing adiabatic quantum trajectories. We start by noticing that the update in Eq. (23a) corresponds to the evolution by the first part of the stochastic Schrödinger equation. Therefore, the deterministic evolution in the first term of Eq. (11) is equivalent to propagating the state vector via the Schrödinger equation with $H_{\rm eff}(t)$ and then renormalizing it.

When a jump occurs, one of the operators $A_i(t)$ is applied. The relative weight of each $A_i(t)$ is $dp_i(t)$, given in Eq. (20b). In this case, the state is evolved as in Eq. (21), and the normalized state is given in Eq. (24). The update in Eq. (24) corresponds to the evolution by the second term of Eq. (11).

This provides a direct way to algorithmically implement the quantum trajectories method. Starting from a known normalized initial state, the state is evolved via a sequence of deterministic evolutions and jumps, as in Eqs. (18) and (24), by drawing a random number at each finite but small time-step Δt and determining which of the two choices to take. Compared to the standard time-independent case, the size of the time-step must satisfy additional conditions in order for the approximations to hold:

$$\Delta t \ll \min_{t} \left\{ \frac{2\|H_{\text{eff}}(t)\|}{\|\dot{H}_{\text{eff}}(t)\|}, \frac{1}{\|H_{\text{eff}}(t)\|}, \left| \frac{\lambda(t)}{\lambda^{2}(t) - \dot{\lambda}(t)} \right| \right\}, \tag{25}$$

where $\|\cdot\|$ is the operator norm (largest singular value). We give a proof of this new bound in Appendix B. While

the second and third terms reduce to the known conditions for the time-independent case, the first term in Eq. (25) is unique to the time-dependent case and reflects the error associated with time evolution under a time-dependent effective Hamiltonian. This term highlights the fact that the faster the effective Hamiltonian and its eigenstates vary in time, the smaller is the time-step required to properly follow the trajectory. Eq. (25) can also be viewed as the physical timestep upper bound in weak measurement.

However, drawing a random number at each time-step is computationally expensive, so it is more efficient to use the waiting time distribution [2] to determine the first jump event. As we mentioned before [Eq. (19)] the square norm of the unnormalized wavefunction at t+dt gives the probability of no jump during the infinitesimal interval [t, t+dt]. We show in Appendix C that starting from the normalized state $|\psi(t)\rangle$, the probability of no jump occurring in the finite (not necessarily small) time interval $[t, t+\tau]$ is given by

$$\|\tilde{\psi}(t+\tau)\|^2 = \exp\left(-\int_t^{t+\tau} \lambda(s)ds\right), \qquad (26)$$

where the jump rate $\lambda(t)$ is given in Eq. (20a). With this, the simulation procedure for one single trajectory is as follows, starting from t:

- Draw a random number r.
- Propagate the unnormalized wavefunction by solving the Schrödinger equation with $H_{\rm eff}$ [Eq. (17)] until the jump condition is reached at $t+\tau$, i.e., for τ such that $\langle \tilde{\psi}(t+\tau)|\tilde{\psi}(t+\tau)\rangle \leq r$. (Recall that the norm of the unnormalized wavefunction will keep decreasing in this process.)
- Determine which jump occurs by drawing another random number and update the wavefunction by applying jump operators, and renormalize.
- Repeat the above steps with the new normalized state.
- Repeat until the final simulation time is reached.

We prove that averaging over quantum trajectories recovers the master equation in Appendix B. Specifically, we show there that if we denote the state of the k-th trajectory at time t by $|\psi_k(t)\rangle$, then we can approximate the master equation solution for the density matrix $\rho(t)$ as $\frac{1}{n}\sum_{k=1}^n |\psi_k(t)\rangle\langle\psi_k(t)|$ for large n. Choosing a basis $\{|z_i\rangle\}$ for the system Hilbert space, we can thus approximate the density matrix element $\langle z_i|\rho(t)|z_j\rangle$ as $\frac{1}{n}\sum_{k=1}^n\langle z_i|\psi_k(t)\rangle\langle\psi_k(t)|z_j\rangle$ for large n.

V. CASE STUDIES

We consider a system of N qubits with a transversefield Ising Hamiltonian given by

$$H_{\rm S}(t) = A(t)H_{\rm S}^X + B(t)H_{\rm S}^Z$$
, (27a)

$$H_{\mathcal{S}}^{X} \equiv -\sum_{i=1}^{N} \sigma_{i}^{x} , \qquad (27b)$$

$$H_{\rm S}^Z \equiv -\sum_{i=1}^N h_i \sigma_i^z + \sum_{i>j=1}^N J_{ij} \sigma_i^z \sigma_j^z . \qquad (27c)$$

We assume that the qubit-system is coupled to independent, identical bosonic baths, with the bath and interaction Hamiltonian being

$$H_B = \sum_{i=1}^{N} \sum_{k=1}^{\infty} \omega_k b_{k,i}^{\dagger} b_{k,i} ,$$
 (28a)

$$H_I = g \sum_{i=1}^{N} \sigma_i^z \otimes \sum_k \left(b_{k,i}^{\dagger} + b_{k,i} \right) , \qquad (28b)$$

where $b_{k,i}^{\dagger}$ and $b_{k,i}$ are, respectively, raising and lowering operators for the k-th oscillator mode with natural frequency ω_k . The bath correlation functions appearing in Eq. (2) are given by

$$\gamma_{ij}(\omega) = 2\pi g^2 \frac{\omega e^{-|\omega|/\omega_c}}{1 - e^{-\beta\omega}} \delta_{ij} , \qquad (29)$$

arising from an Ohmic spectral density [12], and satisfy the KMS condition (3).

A. 8-qubit chain

As a first illustrative example and as a consistency check, we reproduce the master equation evolution of the 8-qubit ferromagnetic Ising spin chain in a transverse field studied in Ref. [12]. For this problem, the Ising parameters are given by [also shown in Fig. 2(a)]

$$h_1 = \frac{1}{4}$$
, $h_{i>1} = 0$, $J_{i,i+1} = -1$, $i = 1, \dots, 8$. (30)

The functional form of the functions A(t) and B(t) is given in Appendix D (they are the annealing schedule of the D-Wave One "Rainier" processor, described in detail, e.g., in Ref. [26], and were also used in the original AME study of the 8-qubit chain [12]). The effect of changing the schedule is small; for comparison we provide in Appendix D results for a linear annealing schedule with the same bath parameters. As shown in Fig. 3, we recover the master equation solution within the error bars. The initial state is the ground state of $H_S(0)$, which is the uniform superposition state.

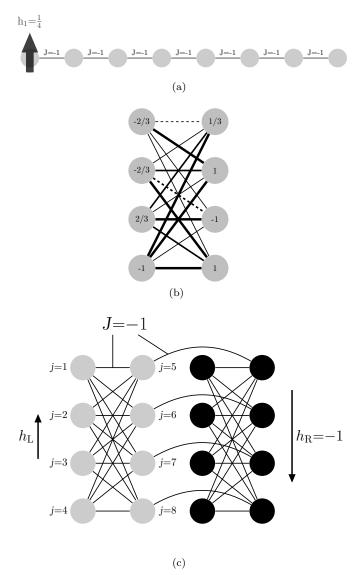


FIG. 2. Graphs of (a) the 8-qubit chain, (b) the 8-qubit Hamiltonian exhibiting a small gap, and (c) the 16-qubit "tunneling-probe" Hamiltonian of Ref. [25]. (a) Only the first qubit is subjected to an applied field and each qubit is ferromagnetically coupled with J=-1. (b) Solid lines corresponds to ferromagnetic coupling and dashed lines corresponds to antiferromagnetic coupling. The thickness denotes the strength of the coupling. Local fields are shown inside the circles. Full parameters are given in Eq. (32). (c) The left 8-qubit cell and right 8-qubit cell are each subjected to applied fields with opposite direction. Each qubit is ferromagnetically coupled to others as shown by the lines, with J=-1.

It is illustrative to see how a single trajectory differs from the averaged case, and we show this in Fig. 4. Instead of the smooth change in the population as observed in the averaged case, the single trajectory behaves like a step-function. This is explained by the fact that the drift term vanishes if $|\psi(t)\rangle$ is a nondegenerate eigenstate, as shown in Appendix E. Therefore changes in the state's overlap with the instantaneous ground state occur only

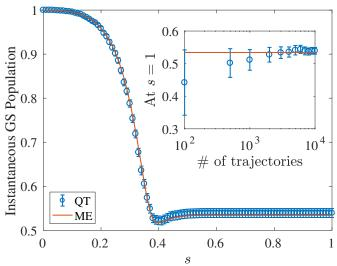


FIG. 3. The evolution of the population in the instantaneous ground state for the 8-qubit problem in Eqs. (27) and (30) for a total time of $t_f=10\mu s$ and temperature 2.6GHz (in $\hbar\equiv 1$ units), as a function of the normalized time $s=t/t_f$. The quantum trajectories results with 10^4 trajectories (QT, blue circles) are in excellent agreement with the adiabatic master equation (ME, red solid line). Inset: the convergence of the ground state population (averaged over quantum trajectories) towards the master equation result as a function of the number of trajectories, at s=1. The error bars represent 2σ confidence intervals, where σ is the standard deviation of the mean generated by taking 10^3 bootstraps over the number of trajectories.

due to the jump operators. In this picture, the ground state population revival observed after the minimum gap is crossed is associated with jumps from the first excited state (or higher states for large T) to the ground state. After the minimum gap, there are more transitions back to the ground state than out of the ground state (see the inset of Fig. 4). Such a difference (divided by the number of trajectories) leads to the rise of the ground state population.

Using Eq. (20), we can give an explicit expression for the jump rate from the first excited state back to ground state. As shown in Appendix F, this is given by:

$$\lambda_{1\to 0}(t) = \sum_{\alpha=1}^{8} \gamma_{\alpha}(\omega_{10}) |\langle \psi_0(t) | \sigma_{\alpha}^z | \psi_1(t) \rangle|^2 . \tag{31}$$

B. 8-qubit non-adiabatic example

We now consider an 8-qubit problem with a sufficiently small minimum gap such that the closed-system evolution is not adiabatic even with $t_f = 10\mu s$ and using the DW2X annealing schedule (described in detail, e.g., in Ref. [17]). While this strictly violates the assumptions

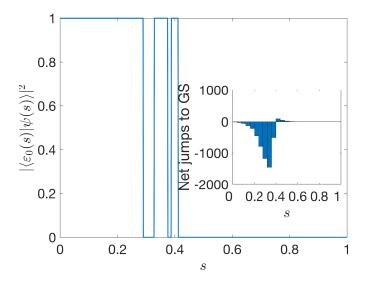


FIG. 4. The overlap squared of the (normalized) state with the instantaneous ground state of $H_S(t)$ for a typical single trajectory of the 8 qubit chain in Sec. V A, with $t_f=10\mu s$ and temperature 2.62GHz, as a function of the normalized time $s=t/t_f$. The sudden changes in the overlap are due to the action of the jump operators $\{A_i(t)\}$, taking the state from one eigenstate to another. This is to be contrasted with the smooth behavior of Fig. 3 when we average over different trajectories. Inset: a histogram of the net number of jumps to the instantaneous ground state (GS). A negative number indicates a jump out of the ground state, and a positive number indicates a jump towards the ground state. The change from negative to positive net jumps occurs at the minimum gap point.

under which the AME is derived,² we can ask about the dynamics associated with the master equation irrespective of its origins. We are interested in this example since it illustrates some aspects of the quantum trajectories picture which are not visible in the adiabatic limit, as explained below.

The Ising Hamiltonian H_S^Z is defined with parameters:

$$3\vec{h} = (-2, -2, 2, -3, 1, 3, -3, 3)$$
, (32a)

$$3J_{0,4} = 1, 3J_{0,5} = -3, 3J_{0,6} = -1, 3J_{0,7} = -1, (32b)$$

$$3J_{1,4} = -1, 3J_{1,5} = -2, 3J_{1,6} = 2, 3J_{1,7} = -3, (32c)$$

$$3J_{2,4} = -2, 3J_{2,5} = -1, 3J_{2,6} = -3, 3J_{2,7} = -2, (32d)$$

$$3J_{3,4} = -3, 3J_{3,5} = -3, 3J_{3,6} = -1, 3J_{3,7} = -3, (32e)$$

Figure 5 shows our simulation results, obtained by solving the AME directly and by using the trajectories approach. Reassuringly, the agreement between the two is

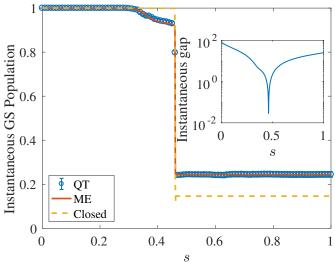


FIG. 5. The evolution of the population in the instantaneous ground state for the 8-qubit problem in Eqs. (27) and (32) for a total time of $t_f=10\mu s$ and temperature 1.57GHz, as a function of the normalized time $s=t/t_f$. The quantum trajectories results with 5×10^3 trajectories (blue circles) are in excellent agreement with the master equation (red solid line). We also show the closed-system evolution (yellow dashed line) to highlight that the evolution is not adiabatic. Inset: the instantaneous energy gap between the first excited state and the ground state during the anneal. The minimum occurs at $s^*=0.46$, coinciding with the sharp discontinuity observed in the instantaneous ground state population.

excellent. Also plotted are the closed system results for this problem, which exhibit a sharp diabatic transition out of the ground state at the minimum gap point (the small gap is shown in the inset). The AME and trajectories results show that the ground state population loss starts before the diabatic transition, due to thermal excitations, but that the ground state population loss is partially mitigated by the presence of the thermal bath, with the open system ending up with a higher ground state population than the closed system.

The diabatic transition results in different trajectories than those observed for the adiabatic case in Sec. VA. We show such a case in Fig. 6. Instead of the pulse-like structure seen in Fig. 4, we observe a combination of both drifts and jumps. Because the diabatic transition generates a non-eigenstate that is a coherent superposition of the ground state and first excited state, drifts caused by the environment show up in the subsequent evolution. Furthermore, this superposition also means that the Lindblad operator associated with $\omega = 0$, if having different component weights in Eq. (4), can also induce jumps (e.g., the jumps around s = 0.6 in Fig. 6), an effect that is completely absent in the adiabatic case. These jumps need not project the state completely onto an instantaneous energy eigenbasis state, but they can change the relative weights on the different occupied eigenstates,

² Equation (27) in Ref. [12] is a necessary condition for the validity of the AME. It states that $\frac{h}{\Delta^2 t_f} \ll 1$, where Δ is the ground state gap and $h = \max_{s \in [0,1]; a,b} |\langle \epsilon_a(s)| |\partial_s H_S(s)| \epsilon_b(s) \rangle|$, with $s = t/t_f$ and $|\epsilon_a(s)\rangle$ being the instantaneous a-th eigenstate of the system Hamiltonian $H_S(s)$. We find that for $t_f = 10\mu s$, the l.h.s. ≈ 5 .

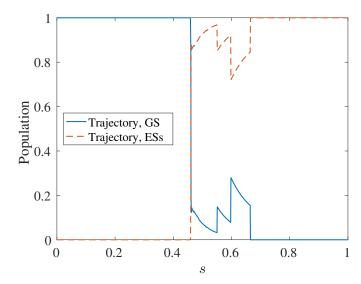


FIG. 6. The overlap squared of the (normalized) state with the instantaneous ground state of $H_S(t)$ (blue solid curve) and the sum of the first three instantaneous excited states (red dashed curve) for a typical single trajectory of the 8-qubit problem in Sec. VB, with $t_f=10\mu s$ and temperature 1.57GHz, as a function of the normalized time $s=t/t_f$. A diabatic transition occurs at $s^*=0.46$. The continuous decay immediately afterward and between the 'incomplete' jumps is to be contrasted with the step-function like single trajectories of the adiabatic case seen in Fig. 4.

which manifest themselves as 'incomplete' jumps in the trajectories.

We reemphasize that due to the violation of the conditions under which the AME is derived, the observations we have reported for this example are strictly valid only when the AME is taken at face value, and do not necessarily reflect actual physical dynamics.

C. 16-qubit "tunneling-probe" Hamiltonian

In order to demonstrate the computational utility of the trajectories approach over the master equation approach, we now give results for a 16-qubit system first studied in Ref. [25] for the purpose of probing tunneling in quantum annealing.

For this problem, the parameters of Eq. (27) are [also shown in Fig. 2(b)]:

$$h_{\rm L} = 0.44$$
, $h_{\rm R} = -1$, $J_{i,i+1} = -1$, $i = 1, \dots, 16$.

where the sets L and R range over i = 1, ..., 8 and i = 9, ..., 16, respectively. Ref. [25] chose the value of $h_{\rm L}$ to ensure that the minimum ground state gap is lower than the temperature $T = 15.5 \,\mathrm{mK}$, in order to study a non-trivial interplay between tunneling and thermal ac-

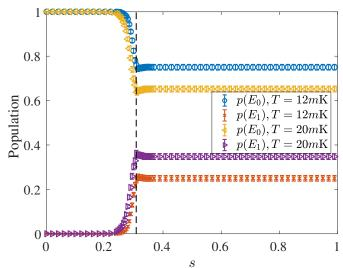


FIG. 7. Quantum trajectory results for a temperature of 12mK and 20mK using the DW2X annealing schedule. Results are averaged over 5000 trajectories. A revival of instantaneous ground state population occurs after the minimum gap (shown by the dashed vertical line).

tivation.³ This parameter choice means that incoherent effects play a relatively strong role in this problem, which are not well captured by the AME. Thus, similarly to the previous example, the AME is being used here outside of its strict validity domain. We are interested in testing whether it can nevertheless qualitatively capture the correct physical effects. Moreover, direct master equation simulations for such a large system take longer than 24 hours (which is a standard time-window on high-performance clusters), while each quantum trajectory takes less than 24 hours. We can then exploit many CPU cores to perform many trajectories in parallel. To this end we used 320 CPU cores and repeated the simulation 16 times for a total of over 5000 trajectories.

Our simulations (see Fig. 7) show how population is lost from the instantaneous ground state to the first excited state near the minimum gap point $s \approx 0.308$. It also shows a small population revival after the minimum gap is crossed. As in Sec. V A, this revival is associated with jumps from the first excited state (or higher states for large T) back to the ground state. Encouragingly, despite the perturbative nature of the AME, this revival is qualitatively in agreement with the results of Ref. [25] (see their Fig. 4). The latter work found a stronger revival on the basis of the non-perturbative, non-interacting blip approximation (NIBA), which more accurately captures

³ The problem features one global minimum and one local (false) minimum, which are separated by a tall energy barrier at around the minimum gap point (see Fig. 2 in Ref. [25]); to reach the global minimum from the false minimum, the system state has to transverse the barrier. Such transitions can be modeled as quantum jumps in the quantum jump picture.

additional transitions that occur when the energy level broadening is larger than the energy gap between energy levels.

VI. SIMULATION COST COMPARISON

We now provide a cost comparison between the simulations cost of directly solving the AME and the quantum trajectories method. The first two subsections in this section follow Ref. [2] closely (while adding some details), and we borrow the notation used in that reference. In subsection VIC we provide a new analysis that reveals that the quantum trajectories method can exhibit a scaling advantage ranging between O(N) and $O(N^2)$ over the direct solution of the AME.

A. Number of trajectories

The number of trajectories needed can be found from the standard error of the sample mean. As an example, let us consider the standard error $\hat{\sigma}_t$ associated with the instantaneous ground state population $\langle \psi_0(t) | \rho(t) | \psi_0(t) \rangle$:

$$\hat{\sigma}_t^2 = \frac{1}{R(R-1)} \sum_{r=1}^R \left(|\langle \psi_0(t) | \psi^r(t) \rangle|^2 - \hat{M}_t \right)^2 , \quad (34)$$

where $|\psi^r(t)\rangle$ denotes the state associated with trajectory r at time t, $\hat{M}_t = \frac{1}{R} \sum_{r=1}^R |\langle \psi_0(t) | \psi^r(t) \rangle|^2$, and R is the total number of trajectories. By fixing the value of the standard error $\hat{\sigma}_t$, the number of necessary trajectories R can then be determined.

B. Cost comparison

Since we expect $\hat{\sigma}_t \sim \frac{1}{\sqrt{R}}$, let us write

$$\hat{\sigma}_t^2 = \frac{\lambda_B(N)}{R} \sim \frac{1}{R} \,, \tag{35}$$

where $\lambda_B(N) = \frac{1}{R-1} \sum_{r=1}^R (\langle \psi^r(t) | B | \psi^r(t) \rangle - \hat{M}_t)^2$ for an observable B and mean value $\hat{M}_t = \frac{1}{R} \sum_{r=1}^R \langle \psi^r(t) | B | \psi^r(t) \rangle$. The factor $\lambda_B(N)$ is a non-increasing function of the system dimension N [2]:

$$\lambda_B(N) \sim N^{-x} \,, \tag{36}$$

where the scaling x depends on the observable:

 $0 \text{ (not self-averaging)} \le x \le 1 \text{ (strongly self-averaging)}$. (37)

Thus, to obtain the same standard error for increasing dimension, the number of trajectories need not be increased in general. This is another advantage of the trajectories method for growing system dimension. Such a phenomenon has also been observed in time-dependent

stochastic density functional theory [27]. From Ref. [2], the total serial CPU time required for the simulation of the master equation, denoted $T_{\rm AME}$, versus the stochastic method with R trajectories, denoted $T_{\rm StS}$, is:

$$T_{\text{AME}} = k_1 s_1(N) N^{\beta} , \qquad (38a)$$

$$T_{\text{StS}} = k_2 R(N) s_2(N) N^{\alpha}, \qquad (38b)$$

where k_1 and k_2 are constants depending on the specific implementation of each method, $s_1(N)$ is the total number of evaluations of $\mathcal{L}_{\text{WCL}}[\rho(t)]$ [Eq. (2)] using the master equation method, and $s_2(N)$ is the total number of evaluations of $H_{\text{eff}}(t) |\psi(t)\rangle$ [Eq. (10)] in a single trajectory.

R(N) in Eq. (38b) is the minimum number of trajectories needed to obtain a standard error lower than a particular chosen value. To account for the constraint that $R(N) \geq 1$, we rewrite Eq. (36) as $\lambda_B(N) = \Lambda_B N^{-x}$, and Eq. (35) as:

$$R(N) = \begin{cases} \left\lceil \frac{\Lambda_B N^{-x}}{\hat{\sigma}_t^2} \right\rceil & \text{for } N < N^* \\ 1 & \text{for } N \ge N^* \end{cases}$$
(39)

where $N^* = \lceil \left(\Lambda_B / \hat{\sigma}_t^2 \right)^{\frac{1}{x}} \rceil$. For x > 0, the required number of trajectories decreases with N until N^* , after which one trajectory gives the expectation value within the desired accuracy.

In general, the number of operations needed to evaluate $\mathcal{L}_{\text{WCL}}[\rho(t)]$ relative to the number needed to evaluate $H_{\text{eff}}(t) |\psi(t)\rangle$ differs by a factor of N, so that $\beta \approx \alpha + 1$, and Eq. (38) becomes

$$T_{\text{AME}} = k_1 s_1(N) N^{\alpha+1} , \qquad (40a)$$

$$T_{\text{StS}} = \begin{cases} k_2' s_2(N) N^{\alpha - x} & \text{for } N < N^* \\ k_2 s_2(N) N^{\alpha} & \text{for } N \ge N^* \end{cases}$$
(40b)

where

$$k_2' = k_2 \left(\frac{\Lambda_B}{\hat{\sigma}_t^2}\right) \,, \tag{41}$$

and k_2' hence depends on the required accuracy as well. In many situation $s_1(N)$ and $s_2(N)$ grow with N, but they are roughly equal or grow in same manner with N. By dividing these two expressions, we can obtain the ratio of $T_{\rm AME}/T_{\rm StS}$,

$$\frac{T_{\text{AME}}}{T_{\text{StS}}} = \begin{cases} \frac{k_1}{k_2'} N^{1+x} & \text{for } N < N^* \\ \frac{k_1}{k_2} N & \text{for } N \ge N^* \end{cases}$$
(42)

Since $0 \le x \le 1$, we can write

$$\frac{k_1}{k_2'} N \le \frac{T_{\text{AME}}}{T_{\text{StS}}} \le \frac{k_1}{k_2'} N^2 \quad \text{for } N < N^*,
\frac{T_{\text{AME}}}{T_{\text{StS}}} = \frac{k_1}{k_2} N \quad \text{for } N \ge N^*.$$
(43)

We say that the trajectories method has an advantage over the direct master equation solution if $\frac{T_{\text{AME}}}{T_{\text{StS}}} > 1$. The constant factor $\frac{k_1}{k_2'}$ is typically a small number because it is proportional to the required standard error squared [Eq. (41)]. Therefore there is an advantage for the trajectories method when either N is sufficiently large or when a sufficient number of CPU cores C is available (see the next subsection). Equation (43) shows that an advantage beyond linear in N is attainable for $N < N^*$ on a single CPU. The reason is that the number of trajectories needed to achieve a fixed accuracy decreases with increasing system dimension. For $N > N^*$, only one trajectory is required, and the advantage scales as O(N).

We note that the larger-than-linear advantage only holds if we are interested in estimating operators with the same self-averaging property. This is in contrast to evolving the entire density matrix, as in the AME, which allows the expectation value of any observable to be calculated. If we demand this same capability from the trajectories approach, then only the linear advantage holds.

C. Parallel implementation

The stochastic wave function method is very well-suited for parallel computing implementations. The communication needed between each core is minimal since each trajectory is simulated independently. Assuming C CPU cores are used, where $C \leq R(N)$, we can adjust the time cost [Eq. (38b)] for the stochastic method to

$$T_{\text{StS}} = k_2 \frac{R(N)}{C} s_2(N) N^{\alpha}. \tag{44}$$

Note that the number of cores C is held constant, i.e., is independent of the system dimension N. Therefore, we can update Eq. (43) to:

$$\frac{k_1}{k_2'}CN \le \frac{T_{\text{AME}}}{T_{\text{StS}}} \le \frac{k_1}{k_2'}CN^2 \quad \text{for } N < N^*,
\frac{T_{\text{AME}}}{T_{\text{StS}}} = \frac{k_1}{k_2}N \quad \text{for } N \ge N^*.$$
(45)

where $N^* = \lceil \left(\Lambda_B / \left(C \hat{\sigma}_t^2 \right) \right)^{\frac{1}{x}} \rceil$. Here N^* is the system dimension where $R(N^*) = C$, and one execution of the C parallel CPU cores is enough to obtain the desired standard error.

Again, the larger-than-linear advantage in N only holds if we are interested in estimating operators with the same self-averaging property, and otherwise we can only expect a linear advantage in N.

VII. CONCLUSIONS AND OUTLOOK

In this work, we have shown how quantum trajectories (in the form of quantum jumps) can be unravelled from the adiabatic master equation. We have described

and demonstrated a simulation procedure in terms of the waiting time distribution that reproduces the results of the master equation for examples involving 8 and 16qubit systems. Direct master equation simulations for the 16-qubit example would take a long time, but the simulation of the quantum trajectories remains computationally feasible for larger system dimensions by allowing us to simulate many trajectories in parallel. A scaling cost comparison of the two methods shows that. generically, the quantum trajectories method yields an improvement by a factor linear in the system dimension N over directly solving the adiabatic master equation. However, the trajectories method can be expected to be up to a factor cN^2 faster than a direct simulation of the master equation if only the expectation value of specific self-averaging observables is desired. Here c is a constant proportional to the number of parallel processes and the target standard error.

We therefore believe this approach will be particularly useful in enabling the study of larger systems than has been possible using a direct simulation of the AME.

In addition, the quantum trajectories method offers fresh physical insight into the nature of individual trajectories and their statistics, which may become a helpful tool in interpreting computational bottlenecks in quantum annealing and adiabatic quantum computing.

Finally, while we did not address this in the present work, the quantum trajectories approach is well known to be a convenient path towards continuous measurement and the inclusion of quantum feedback control [1]. This approach might in the future provide a path towards error correction of adiabatic quantum computing, e.g., by formulating control targets that push the system back to the ground state after diabatic or thermal transitions.

ACKNOWLEDGMENTS

The research is based upon work (partially) supported by the Office of the Director of National Intelligence (ODNI), Intelligence Advanced Research Projects Activity (IARPA), via the U.S. Army Research Office contract W911NF-17-C-0050. The views and conclusions contained herein are those of the authors and should not be interpreted as necessarily representing the official policies or endorsements, either expressed or implied, of the ODNI, IARPA, or the U.S. Government. The U.S. Government is authorized to reproduce and distribute reprints for Governmental purposes notwithstanding any copyright annotation thereon. Computation for the work described in this paper was supported by the University of Southern California's Center for High-Performance Computing.

Appendix A: Error estimates

ensemble average of trajectories after one finite time-step

mainly involves two kinds of errors: the error associated

with the norm of the state vector (Sec. A1), and the error associated with the probability elements in a finite

time-step (Sec. A2).

Error associated with the norm squared of a no-jump trajectory

The Schrödinger equation of the effective Hamiltonian in the case of a no-jump trajectory is given by

$$\frac{d|\psi(t)\rangle}{dt} = -iH_{\text{eff}}(t)|\psi(t)\rangle . \tag{A1}$$

The resulting state after one time-step Δt is:

$$|\tilde{\psi}(t+\Delta t)\rangle = V_{\text{eff}}(t+\Delta t,t)|\psi(t)\rangle$$
, (A2)

where

Let us assume that the system is in a pure state at time
$$t$$
, i.e., $\rho_S(t) = |\psi(t)\rangle\langle\psi(t)|$, and let us consider a single time-step. In a single trajectory, the evolution of $|\psi(t)\rangle$ involves two possibilities: no jump or a jump. The

is a non-unitary contractive evolution operator $(\|V_{\rm eff}(t+\Delta t,t)\| \leq 1$ for every induced norm) and $|\tilde{\psi}(t+\Delta t)\rangle$ is unnormalized since $H_{\rm eff}(t)$ is not hermitian. We can expand the time-ordered exponential for $V_{\rm eff}(t+\Delta t,t)$ as

$$\mathcal{T} \exp \left[-i \int_{t}^{t+\Delta t} H_{\text{eff}}(t') dt' \right]$$

$$= \mathbb{1} - i \int_{t}^{t+\Delta t} dt' H_{\text{eff}}(t') + (-i)^{2} \frac{1}{2!} \mathcal{T} \left(\int_{t}^{t+\Delta t} dt' H_{\text{eff}}(t') \right)^{2} + (-i)^{3} \frac{1}{3!} \mathcal{T} \left(\left(\int_{t}^{t+\Delta t} dt' H_{\text{eff}}(t') \right)^{3} \right) \cdots$$
(A4)

For any $H_{\text{eff}}(t)$ that is C^K on an open interval containing $[0,t_f]$ ($H_{\text{eff}}^{(k)}(t)$ is continuous and bounded for $1 \le k \le K$):

$$\int_{t}^{t+\Delta t} dt' H_{\text{eff}}(t') = \sum_{k=0}^{K-1} \frac{H_{\text{eff}}^{(k)}(t)}{(k+1)!} (\Delta t)^{k+1} + O((\Delta t)^{K+1}),$$
(A5)

as $\Delta t \to 0$. Assume $H_{\text{eff}}(t)$ is C^K and $K \ge 2$. Let $\dot{H}_{\text{eff}}(t) \equiv H_{\text{eff}}^{(1)}(t)$ denote the time derivative of $H_{\text{eff}}(t)$. We have:

$$\int_{t}^{t+\Delta t} dt' H_{\text{eff}}(t') = H_{\text{eff}}(t) \Delta t + \frac{1}{2!} \dot{H}_{\text{eff}}(t) (\Delta t)^{2} + O((\Delta t)^{3}), \qquad (A6a)$$

$$\mathcal{T} \left(\int_{t}^{t+\Delta t} dt' H_{\text{eff}}(t') \right)^{2} = 2 \int_{t}^{t+\Delta t} dt' H_{\text{eff}}(t') \int_{t}^{t'} dt'' H_{\text{eff}}(t'')$$

$$= H_{\text{eff}}(t)^{2} (\Delta t)^{2} + \frac{1}{2} H_{\text{eff}}(t) \dot{H}_{\text{eff}}(t) (\Delta t)^{3} + \frac{1}{2} \dot{H}_{\text{eff}}(t) H_{\text{eff}}(t) (\Delta t)^{3} + O((\Delta t)^{4}), \qquad (A6b)$$

$$\mathcal{T} \left(\int_{t}^{t+\Delta t} dt' H_{\text{eff}}(t') \right)^{3} = H_{\text{eff}}(t)^{3} (\Delta t)^{3} + O((\Delta t)^{4}). \qquad (A6c)$$

Therefore, we have, to second order in Δt :

$$V_{\text{eff}}(t + \Delta t, t) = 1 - i \left(H_{\text{eff}}(t) \Delta t + \frac{1}{2!} \dot{H}_{\text{eff}}(t) (\Delta t)^2 \right) + (-i)^2 \frac{1}{2!} H_{\text{eff}}(t)^2 (\Delta t)^2 + O((\Delta t)^3) , \qquad (A7)$$

so that:

$$V_{\text{eff}}^{\dagger}(t+\Delta t,t)V_{\text{eff}}(t+\Delta t,t)$$

$$=\mathbb{1} + i\Delta t \left(H_{\text{eff}}^{\dagger}(t) - H_{\text{eff}}(t)\right) + \frac{1}{2!}(\Delta t)^{2} \left[i\dot{H}_{\text{eff}}^{\dagger}(t) - i\dot{H}_{\text{eff}}(t) - \left(H_{\text{eff}}^{\dagger 2}(t) + H_{\text{eff}}^{2}(t)\right)\right] + O((\Delta t)^{3}) . \tag{A8}$$

We approximate $N(t, \Delta t) \equiv ||\tilde{\psi}(t + \Delta t)||^2$ by:

$$N(t, \Delta t) = \langle \tilde{\psi}(t + \Delta t) | \tilde{\psi}(t + \Delta t) \rangle \approx \langle \psi(t) | \left(\mathbb{1} + i \Delta t \left(H_{\text{eff}}^{\dagger}(t) - H_{\text{eff}}(t) \right) \right) | \psi(t) \rangle \equiv E(t, \Delta t) . \tag{A9}$$

The approximation error is given by:

$$\delta(t, \Delta t) \equiv N(t, \Delta t) - E(t, \Delta t) \tag{A10a}$$

$$= \frac{1}{2} (\Delta t)^2 \langle \psi(t) | \left[i \dot{H}_{\text{eff}}^{\dagger}(t) - i \dot{H}_{\text{eff}}(t) - \left(H_{\text{eff}}^{\dagger 2}(t) + H_{\text{eff}}^2(t) \right) \right] | \psi(t) \rangle + O((\Delta t)^3)$$
(A10b)

$$\leq \frac{(\Delta t)^2}{2} \|i(\dot{H}_{\text{eff}}^{\dagger}(t) - \dot{H}_{\text{eff}}(t)) - (H_{\text{eff}}^{\dagger 2}(t) + H_{\text{eff}}^2(t))\| + \|O((\Delta t)^3)\| , \qquad (A10c)$$

where $\|\cdot\|$ is the operator norm (largest singular value). Eq. (A10c) gives the relation between the error of the norm square approximation and the time-step. It is also helpful to consider the sources of error here as they will be used later. This error mainly arises from two sources during the truncations of Taylor expansion:

1. The truncation of the Taylor expansion of the integral [Eq. (A6a)] to keep only $H_{\rm eff}(t)\Delta t$. This turns Eq. (A4) into $\exp{(-iH_{\rm eff}(t)\Delta t)}$. For this to hold, we require

$$\left\| \frac{1}{2} \dot{H}_{\text{eff}}(t) (\Delta t)^2 + O((\Delta t)^3) \right\| \ll \|H_{\text{eff}}(t) \Delta t\|, \quad (A11)$$

implying:

$$\Delta t \ll 2 \frac{\|H_{\text{eff}}(t)\|}{\|\dot{H}_{\text{eff}}(t)\|},$$
 (A12)

assuming $\dot{H}_{\mathrm{eff}}(t) \neq 0$; if it is then the condition becomes $\Delta t \ll \left(\frac{K!\|H_{\mathrm{eff}}(t)\|}{\|H_{\mathrm{eff}}^{(K)}(t)\|}\right)^{1/K}$ for the lowest value of K such that $H_{\mathrm{eff}}^{(K)}(t) \neq 0$, where the superscript denotes the K-th derivative.

2. Keeping only the first order term in Eq. (A7) afterwards, i.e., $\mathbb{1} - iH_{\text{eff}}(t)$. This requires, in addition to Eq. (A12):

$$\left\| \frac{1}{2} H_{\text{eff}}^2(t) (\Delta t)^2 + O((\Delta t)^3) \right\| \ll \|H_{\text{eff}}(t) \Delta t\|, \quad (A13)$$

implying, for all t such that the denominators do not vanish:

$$\Delta t \ll \min \left\{ \frac{\|H_{\text{eff}}(t)\|}{\|\dot{H}_{\text{eff}}(t)\|}, \frac{1}{\|H_{\text{eff}}(t)\|} \right\} , \qquad (A14)$$

where we ignored the factor of 2. In conclusion, the norm after one time-step is related to the jump probabilities as:

$$N(t, \Delta t) = \langle \psi(t) | \left(\mathbb{1} + i(\Delta t) \left(H_{\text{eff}}^{\dagger}(t) - H_{\text{eff}} \right) \right) | \psi(t) \rangle$$

$$+ \delta(t, \Delta t) \qquad (A15a)$$

$$= 1 - \Delta t \sum_{i} \langle A_{i}^{\dagger}(t) A_{i}(t) \rangle + \delta(t, \Delta t) \qquad (A15b)$$

$$= 1 - \Delta p(t) + \delta(t, \Delta t) , \qquad (A15c)$$

where we used Eq. (10) and defined the (approximate) jump probabilities as:

$$\Delta p(t) = \sum_{i} \Delta p_i(t) \tag{A16a}$$

$$\Delta p_i(t) = \Delta t \langle A_i^{\dagger}(t) A_i(t) \rangle$$
 (A16b)

This explains Eqs. (19) and (20).

2. Error associated with probability elements

We have defined the $\Delta p_i(t)$ and $\Delta p(t)$ in a fixed time-step in Eq. (A16). Note that even in the time-independent case, where both the Hamiltonian and Lindblad operators are time-independent, $1 - \Delta p(t)$ is never exactly equal to the norm squared of the state vector after one time-step, and $\Delta p_i(t)$ is not exactly the jump probability inside the time-step. They are only approximations.

For a finite time-step Δt , with p_0 the probability of having no jump inside the interval $[t, t + \Delta t]$ and p_1 the probability of having one jump inside the interval $[t, t + \Delta t]$, we have:

$$p_0 = e^{-\int_t^{t+\Delta t} \lambda(t')dt'} = 1 - p_1.$$
 (A17)

Note that as $\Delta t \to 0$, $p_0 = 1 - \lambda(t)\Delta t + o(\Delta t)$, $p_1 \simeq \lambda(t)\Delta t$. We shall focus on the case where the time-step is sufficiently small such that the probability of two or more jumps occurring within a single time-step is negligible.⁴

First, we can expand the exponential as

$$p_0 = 1 - \int_t^{t+\Delta t} \lambda(t')dt' + \frac{1}{2} \left(\int_t^{t+\Delta t} \lambda(t')dt' \right)^2 \cdots$$

During the time window from t to $t+\Delta t$, $|\psi(t')\rangle$ [required to calculate $\lambda(t')$] is obtained by solving the Schrödinger equation with the effective Hamiltonians [Eq. (A1)] and

⁴ E.g., the quantum jump can be described by a Poisson process with a state-dependent inhomogeneous jump rate, with two or more jumps as successive one and no-jump processes, and $\sum_{n\geq 2} p_n = o(\Delta t)$ as $\Delta t \to 0$.

renormalizing the solution during the integration. As we show in Sec. C, in any finite interval the norm squared of the unnormalized state vector [Eq. (A9)] is equal to p_0 . This is the reason why we can use the waiting time distribution (or Gillespie algorithm [28]) as our simulation method in the main text.

Second, since

$$\int_{t}^{t+\Delta t} dt' \lambda(t') = \sum_{k=0}^{\infty} \frac{\lambda^{(k)}(t)}{(k+1)!} (\Delta t)^{k+1} , \qquad (A18)$$

we have

$$= 1 - \lambda(t)\Delta t + e_p , \qquad (A19)$$

where the error e_p associated with the probability elements in a fixed time-step is:

$$e_p = -\frac{1}{2} \frac{d}{dt} \lambda(t) (\Delta t)^2 + \frac{1}{2} \lambda^2(t) (\Delta t)^2 + O((\Delta t)^3)$$
. (A20)

This should be much smaller than the first order term $\lambda(t)\Delta t$. Therefore, we need

$$\Delta t \ll \left| \frac{\lambda(t)}{\lambda^2(t) - \frac{d}{dt}\lambda(t)} \right| .$$
 (A21)

In the time-independent case, this reduces to

$$\Delta t \ll \frac{1}{\lambda} \ . \tag{A22}$$

Appendix B: Proof of equivalence between the master equation and trajectories formulations

Our goal in this section is to show how the master equation, Eq. (9), can be recovered from the quantum trajectories formulation, and to find a bound on the time-step Δt . This generalizes the proof for the time-independent case found in [5].

1. To jump or not to jump

The probability elements $\Delta p(t)$ and $\Delta p_i(t)$ are important for determining whether a jump occurs and if a jump

does occur, which jump type occurs. In order to determine if a jump occurs or not, we draw a random number ϵ , uniformly distributed between 0 and 1. If $\Delta p(t) < \epsilon$, which is almost always the case since $\Delta p(t)$ is very small, no jump occurs. In the case of no jump, $|\psi(t)\rangle$ evolves according to the effective Schrödinger equation, Eq. (A1). At time $t + \Delta t$ we simply renormalize the solution of Eq. (A2):

$$|\psi(t+\Delta t)\rangle = \frac{1}{\sqrt{\langle \tilde{\psi}(t+\Delta t)|\tilde{\psi}(t+\Delta t)\rangle}} |\tilde{\psi}(t+\Delta t)\rangle$$
(B1a)

$$\stackrel{\text{(A15c)}}{=} \frac{1}{\sqrt{1 - \Delta p(t) + \delta}} |\tilde{\psi}(t + \Delta t)\rangle . \text{ (B1b)}$$

If $\Delta p(t) > \epsilon$, the state undergoes an abrupt jump and we choose the new wavefunction among the different states $A_i | \psi(t) \rangle$ and renormalize:

$$|\psi(t+\Delta t)\rangle = \frac{A_i(t)|\psi(t)\rangle}{\sqrt{\langle\psi(t)|A_i^{\dagger}(t)A_i(t)|\psi(t)\rangle}}$$
 (B2a)

$$\stackrel{\text{(A16b)}}{=} \sqrt{\frac{\Delta t}{\Delta p_i(t)}} A_i(t) |\psi(t)\rangle . \tag{B2b}$$

Which type of jumps occurs is determined according to the probability

$$\Pi_{i}(t) = \frac{\Delta p_{i}(t)}{\Delta p(t)} = \frac{\langle \psi(t) | A_{i}^{\dagger}(t) A_{i}(t) | \psi(t) \rangle \Delta t}{\sum_{i} \langle \psi(t) | A_{i}^{\dagger}(t) A_{i}(t) | \psi(t) \rangle \Delta t}$$
(B3a)

$$= \frac{\langle A_i^{\dagger}(t)A_i(t)\rangle}{\lambda(t)} , \qquad (B3b)$$

where

$$\lambda(t) = \sum_{i} \langle A_i^{\dagger}(t) A_i(t) \rangle \tag{B4}$$

is the time-dependent jump rate.

2. Averaging over trajectories

Let $H_{\text{eff}}(t)$ be C^K with $K \geq 2$. We first express the mean value $\bar{\sigma}_S(t)$ as a sum over the non-Hermitian evolution [with probability $1-\Delta p(t)$] and the jump trajectories [with probability $\Delta p(t)$], so that as $\Delta t \to 0$ we have:

$$\bar{\sigma}_{S}(t+\Delta t) = \left[1 - \Delta p(t)\right] \frac{|\tilde{\psi}(t+\Delta t)\rangle}{\sqrt{1 - \Delta p(t) + \delta}} \frac{\langle \tilde{\psi}(t+\Delta t)|}{\sqrt{1 - \Delta p(t) + \delta}} + \Delta p(t) \sum_{i} \Pi_{i}(t) \sqrt{\frac{\Delta t}{\Delta p_{i}(t)}} A_{i}(t) |\psi(t)\rangle \sqrt{\frac{\Delta t}{\Delta p_{i}(t)}} \langle \psi(t)| A_{i}^{\dagger}(t)$$
(B5a)

$$\stackrel{\text{(B3b)}}{=} \frac{1 - \Delta p(t)}{1 - \Delta p(t) + \delta} |\tilde{\psi}(t + \Delta t)\rangle \langle \tilde{\psi}(t + \Delta t)| + \Delta t \sum_{i} A_{i}(t)\sigma_{S}(t)A_{i}^{\dagger}(t)$$
(B5b)

Combining Eq. (A2) with Eq. (A7) we have:

$$|\tilde{\psi}(t+\Delta t)\rangle = \left[\mathbb{1} - i\left(H_{\text{eff}}(t)\Delta t + \frac{1}{2!}\dot{H}_{\text{eff}}(t)(\Delta t)^2\right) + (-i)^2\frac{1}{2!}H_{\text{eff}}(t)^2(\Delta t)^2 + O((\Delta t)^3)\right]|\psi(t)\rangle . \tag{B6}$$

Recall that in Eq. (A14) we gave conditions allowing us to neglect the $O((\Delta t)^2)$ terms. Thus:

$$\bar{\sigma}_S(t + \Delta t) = \frac{1 - \Delta p(t)}{1 - \Delta p(t) + \delta} \left(\mathbb{1} - iH_{\text{eff}}(t)\Delta t + O((\Delta t)^2) \right) \bar{\sigma}_S(t) \left(\mathbb{1} + iH_{\text{eff}}^{\dagger}(t)\Delta t + O((\Delta t)^2) \right) + \Delta t \sum_i A_i(t)\bar{\sigma}_S(t)A_i^{\dagger}(t) .$$
(B7)

where we have replaced $\sigma_S(t)$ by $\bar{\sigma}_S(t)$ after averaging over many trajectories. Rearranging this expression into a form that exposes the terms that will become the master equation, the expression for the averaged state at $t + \Delta t$ becomes:

$$\bar{\sigma}_S(t + \Delta t) = \bar{\sigma}_S(t) + i\Delta t \left(\bar{\sigma}_S(t) H_{\text{eff}}^{\dagger}(t) - H_{\text{eff}}(t) \bar{\sigma}_S(t) \right) + \Delta t \sum_i A_i(t) \bar{\sigma}_S(t) A_i^{\dagger}(t)$$
(B8a)

$$-\frac{\delta}{1-\Delta p(t)+\delta} \left[\bar{\sigma}_S(t) + i\bar{\sigma}_S(t) \left(H_{\text{eff}}^{\dagger}(t) - H_{\text{eff}}(t) \right) \bar{\sigma}_S(t) \Delta t \right] + O((\Delta t)^2) . \tag{B8b}$$

Note that δ is $O((\Delta t)^2)$ as $\Delta t \to 0$ [Eq. (A10c)], and $\Delta p(t) = \Delta t \sum_i \langle \psi(t) | A_i^{\dagger}(t) A_i(t) | \psi(t) \rangle$ is $O(\Delta t)$ as $\Delta t \to 0$, so that:

$$\frac{\delta}{1 - \Delta p(t) + \delta} = \frac{O((\Delta t)^2)}{1 - O(\Delta t) + O((\Delta t)^2)}$$
(B9a)
= $O((\Delta t)^2)$. (B9b)

Therefore line (B8b) can be absorbed into $O((\Delta t)^2)$, and we are left with:

$$\frac{\bar{\sigma}_S(t + \Delta t) - \bar{\sigma}_S(t)}{\Delta t} = -i \left(H_{\text{eff}}(t) \bar{\sigma}_S(t) - \bar{\sigma}_S(t) H_{\text{eff}}^{\dagger}(t) \right)
+ \sum_i A_i(t) \bar{\sigma}_S(t) A_i^{\dagger}(t) + O(\Delta t) ,$$
(B10)

which becomes the master equation, Eq. (9), in the $\Delta t \rightarrow 0$ limit.

3. Upper bound on Δt

The above proof takes $\Delta t \to 0$. We would like to know how small the time-step Δt should be in order for the approximations made to be valid. In Eq. (B7), we expanded the time-ordered exponential, and kept only the first order terms. This is equivalent to the criteria in Eqs. (A11) and (A13), summarized as a single condition in Eq. (A14). As shown in Sec. A1, this also automatically makes the error in the norm squared approximation δ small. We also need to satisfy Eq. (A21), in order to accurately approximate the probability elements. Taken together, therefore:

$$\Delta t \ll \min \left\{ \frac{\|H_{\text{eff}}(t)\|}{\|\dot{H}_{\text{eff}}(t)\|}, \frac{1}{\|H_{\text{eff}}(t)\|}, \left| \frac{\lambda(t)}{\lambda^2(t) - \dot{\lambda}(t)} \right| \right\}.$$
(B11)

In practice, choosing a constant time-step that satisfies Eq. (B11) in the whole timespan $[0, t_f]$ is sufficient, though one might prefer to implement an adaptive time-step tailored to the instantaneous value of the R.H.S.

Appendix C: On the validity of waiting times (quantum time-dependent operators)

Here we show the validity of using the waiting time distribution in the case of time-dependent operators. The argument presented here is based on Ref. [2] and we extend it to the time-dependent case.

Let us denote by $|\psi(t)\rangle$ and $|\tilde{\psi}(t)\rangle$ the normalized and unnormalized state vectors respectively, and let us assume they are equal at time t. This can happen when t=0 or any time immediately after each jump. Let $t^+\equiv t+\tau$, where τ can be as large as is possible until the next jump occurs, and

$$V_{\text{eff}}(t^+, t) = \mathcal{T} \exp\left[-i \int_t^{t^+} H_{\text{eff}}(t') dt'\right],$$
 (C1)

Then:

$$|\tilde{\psi}(t+\tau)\rangle = V_{\text{eff}}(t^+,t) |\psi(t)\rangle$$
, (C2a)

$$|\psi(t^{+})\rangle = \frac{V_{\text{eff}}(t^{+}, t) |\psi(t)\rangle}{\|V_{\text{eff}}(t^{+}, t) |\psi(t)\rangle\|}.$$
 (C2b)

Then, starting from t, for any future $t^+ > t$, we have

$$\frac{d}{dt^{+}} \left\| |\tilde{\psi}(t^{+})\rangle \right\|^{2} = \frac{d}{dt^{+}} \left\| \mathcal{T} \exp \left[-i \int_{t}^{t^{+}} H_{\text{eff}}(t') dt' \right] |\psi(t)\rangle \right\|^{2}$$
(C3a)

$$= \frac{d}{dt^{+}} \langle \psi(t) | V_{\text{eff}}^{\dagger}(t^{+}, t) V_{\text{eff}}(t^{+}, t) | \psi(t) \rangle$$
 (C3b)

$$= \langle \psi(t) | V_{\text{eff}}^{\dagger}(t^+, t)(+i) H_{\text{eff}}^{\dagger}(t^+) V_{\text{eff}}(t^+, t) | \psi(t) \rangle + \langle \psi(t) | V_{\text{eff}}^{\dagger}(t^+, t)(-i) H_{\text{eff}}(t^+) V_{\text{eff}}(t^+, t) | \psi(t) \rangle \quad (C3c)$$

$$= -\langle \psi(t)| V_{\text{eff}}^{\dagger}(t^+, t) \left(\sum_{i} A_i^{\dagger}(t^+) A_i(t^+) \right) V_{\text{eff}}(t^+, t) |\psi(t)\rangle$$
 (C3d)

$$= - \|V_{\text{eff}}(t^+, t) |\psi(t)\rangle\|^2 \sum_{i} \langle \psi(t^+) | A_i^{\dagger}(t^+) A_i(t^+) |\psi(t^+)\rangle , \qquad (C3e)$$

where in the last equality we used Eq. (C2b). Let $N(t^+) \equiv ||\tilde{\psi}(t^+)\rangle||^2$, as in Eq. (A9). We have

$$\frac{d}{dt^+}N(t^+) = -N(t^+)\lambda(t^+), \qquad (C4)$$

where λ is the time-dependent jump rate [Eq. (B4)]. The solution to this differential equation with the initial condition N(t) = 1 is

$$N(t^{+}) = \exp\left(-\int_{t}^{t^{+}} \lambda(t')dt'\right) = p_{0}(t^{+}),$$
 (C5)

where p_0 is the probability of not having any jump inside the interval [Eq. (A17)], which we have now shown to be equal to the the norm squared of the unnormalized state vector for any finite interval $[t, t + \tau]$.

No commutators of operators at different times appears in the derivation. The use of the waiting time distribution is therefore valid for time-dependent operators as long as the correlation matrix is positive.

Appendix D: Effect of the annealing schedule on the 8-qubit chain example

We provide the functional form for the (D-Wave 1) annealing schedule functions A(t) and B(t) used in Sec. V A in Fig. 8(a). We compare this non-linear schedule to a linear annealing schedule with an overall energy scale chosen to closely match the energy scale at which the first annealing schedule curves cross. The dynamics associated with the linear annealing schedule [shown in Fig. 8(b)] is somewhat different than the non-linear one. This can be attributed to the differences between the two schedules. In order to ensure that the two sets of schedules intersect at the same energy scale, this requires the linear schedule to start from a significantly smaller energy scale. This results in some important effects on the dynamics. First, this energy scale is not large enough to ensure that the thermal state at s = 0 has negligible weight on excited states. Since we use the ground state as the initial state of the simulation, which is now sufficiently different from the thermal state at s=0, the

dissipative dynamics causes visible changes in the state immediately, which can be see as both the dip in Fig 8(a) near s=0 and the large number of excitations at the beginning of the anneal in Fig. 8(c). Second, even after this initial dip, the lower energy scale associated with the linear schedule means that thermal depopulation of the ground state occurs generally sooner relative to the non-linear schedule studied in the main text, although at a lower rate because of the linear form of the schedule. Furthermore, because the transverse field remains significant compared to the Ising term for longer in the anneal than in the linear case, repopulation of the ground state due to thermal relaxation occurs for a longer period of time. However, ultimately, the ground state probability at the end of the anneal is not significantly different than that shown in Fig. 3. The jump statistics are shown in Fig. 8(c), and closely resemble the non-linear case shown in the inset of Fig. 4.

Appendix E: Proof that eigenstates of H_S are modified only under jumps

Recall that the Lindblad operators are defined in Eq. (4) of the main text as:

$$L_{\alpha,\omega}(t) = \sum_{a,b} \delta_{\omega,\varepsilon_b(t)-\varepsilon_a(t)} \langle \varepsilon_a(t) | A_\alpha | \varepsilon_b(t) \rangle | \varepsilon_a(t) \rangle \langle \varepsilon_b(t) |.$$
(E1)

After inverting Eq. (6) we have

$$A_{i,\omega}(t) = \sum_{\alpha} u_{i,\alpha}^*(\omega) L_{\alpha,\omega}(t)$$
 (E2)

for the new Lindblad operators corresponding to a diagonalized γ matrix of decay rates.

Assume for simplicity that the γ matrix is already diagonal, so that u is just an identity transformation and i is a relabeling of α ; then

$$A_{i,\omega}(t) = \sum_{a,b} \delta_{\omega,\varepsilon_b(t) - \varepsilon_a(t)} \langle \varepsilon_a(t) | A_\alpha | \varepsilon_b(t) \rangle | \varepsilon_a(t) \rangle \langle \varepsilon_b(t) |$$

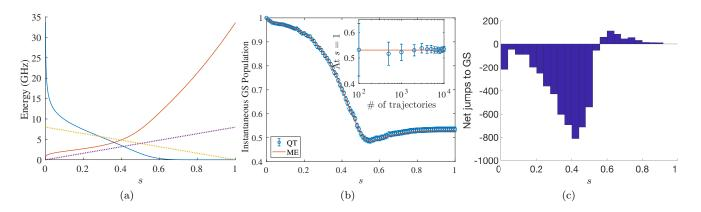


FIG. 8. (a): Dotted lines: Linear schedule; Solid lines: D-Wave schedule used in Fig. 3; (b): Same as in Fig. 3 (the evolution of the population in the instantaneous ground state for the 8-qubit problem), but with a linear schedule. Inset: the convergence of the ground state population towards the AME results. (c): A histogram of the net number of jumps to the instantaneous ground state (GS). It shares the same pattern as in the non-linear schedule case (the inset of Fig. 4), but the net number of jumps out of the ground state is smaller due to the smaller energy scale in the linear schedule.

$$A_{i,\omega}^{\dagger}(t) = \sum_{a,b} \delta_{\omega,\varepsilon_b(t)-\varepsilon_a(t)} \left\langle \varepsilon_b(t) \right| A_{\alpha} \left| \varepsilon_a(t) \right\rangle \left| \varepsilon_b(t) \right\rangle \left\langle \varepsilon_a(t) \right|. \qquad \text{Consider the drift term}$$

$$(E3) \qquad \qquad -\frac{1}{2} \sum_{i} \left[A_i^{\dagger}(t) A_i(t) - \left\langle A_i^{\dagger}(t) A_i(t) \right\rangle \right] \left| \psi(t) \right\rangle dt \ .$$

Since $A_i(t)$ comes from the redefinition where the index i includes the Bohr frequencies [Eq. (8)]: $\sqrt{\gamma'_i(\omega)}A_{i,\omega}(t) \rightarrow A_i(t)$, the drift term becomes the following after we reintroduce the Bohr frequencies:

$$-\frac{1}{2}\sum_{i}\sum_{\omega}\gamma_{i}'(\omega)\left[A_{i,\omega}^{\dagger}(t)A_{i,\omega}(t) - \langle\psi(t)|A_{i,\omega}^{\dagger}(t)A_{i,\omega}(t)|\psi(t)\rangle\right]|\psi(t)\rangle dt.$$
 (E4)

1. When $|\psi(t)\rangle$ is an eigenstate of $H_S(t)$

If the $|\psi(t)\rangle$ is an eigenstate of $H_S(t)$ (denoted as $|\varepsilon_b(t)\rangle$ here),

$$A_{i,\omega}(t) |\psi(t)\rangle = A_{i,\omega}(t) |\varepsilon_{b}(t)\rangle = \sum_{a} \delta_{\omega,\varepsilon_{b}(t)-\varepsilon_{a}(t)} \langle \varepsilon_{a}(t) | A_{\alpha} |\varepsilon_{b}(t)\rangle |\varepsilon_{a}(t)\rangle$$

$$\langle \psi(t) | A_{i,\omega}^{\dagger}(t) = \langle \varepsilon_{b}(t) | A_{i,\omega}^{\dagger}(t) = \sum_{a} \delta_{\omega,\varepsilon_{b}(t)-\varepsilon_{a}(t)} \langle \varepsilon_{b}(t) | A_{\alpha} |\varepsilon_{a}(t)\rangle \langle \varepsilon_{a}(t) |.$$
(E5)

Concentrate on the term of the parenthesis inside each summation of Eq. (E4), i.e.

$$\left[A_{i,\omega}^{\dagger}(t)A_{i,\omega}(t) - \langle \varepsilon_b(t) | A_{i,\omega}^{\dagger}(t)A_{i,\omega}(t) | \varepsilon_b(t) \rangle \right] | \varepsilon_b(t) \rangle . \tag{E6}$$

The first term is:

$$A_{i,\omega}^{\dagger}(t)A_{i,\omega}(t)|\varepsilon_{b}(t)\rangle$$

$$= \left(\sum_{a',b'} \delta_{\omega,\varepsilon_{b'}(t)-\varepsilon_{a'}(t)} \langle \varepsilon_{b'}(t)|A_{\alpha}|\varepsilon_{a'}(t)\rangle |\varepsilon_{b'}(t)\rangle \langle \varepsilon_{a'}(t)| \right) \sum_{a} \delta_{\omega,\varepsilon_{b}(t)-\varepsilon_{a}(t)} \langle \varepsilon_{a}(t)|A_{\alpha}|\varepsilon_{b}(t)\rangle |\varepsilon_{a}(t)\rangle$$

$$= \sum_{a,b'} \delta_{\omega,\varepsilon_{b'}(t)-\varepsilon_{a}(t)} \delta_{\omega,\varepsilon_{b}(t)-\varepsilon_{a}(t)} \langle \varepsilon_{b'}(t)|A_{\alpha}|\varepsilon_{a}(t)\rangle \langle \varepsilon_{a}(t)|A_{\alpha}|\varepsilon_{b}(t)\rangle |\varepsilon_{b'}(t)\rangle$$

$$= \sum_{a,b'} \delta_{0,\varepsilon_{b'}(t)-\varepsilon_{b}(t)} \delta_{\omega,\varepsilon_{b}(t)-\varepsilon_{a}(t)} \langle \varepsilon_{b'}(t)|A_{\alpha}|\varepsilon_{a}(t)\rangle \langle \varepsilon_{a}(t)|A_{\alpha}|\varepsilon_{b}(t)\rangle |\varepsilon_{b'}(t)\rangle, \tag{E7}$$

where the sum over b' denotes the sum over $|\varepsilon_{b'}\rangle$ sharing the same energy as $|\varepsilon_b\rangle$. The second term is:

$$\langle \varepsilon_{b}(t) | A_{i,\omega}^{\dagger}(t) A_{i,\omega}(t) | \varepsilon_{b}(t) \rangle | \varepsilon_{b}(t) \rangle$$

$$= \left(\sum_{a'} \delta_{\omega,\varepsilon_{b}(t) - \varepsilon_{a'}(t)} \langle \varepsilon_{b}(t) | A_{\alpha} | \varepsilon_{a'}(t) \rangle \langle \varepsilon_{a'}(t) | \right) \left(\sum_{a} \delta_{\omega,\varepsilon_{b}(t) - \varepsilon_{a}(t)} \langle \varepsilon_{a}(t) | A_{\alpha} | \varepsilon_{b}(t) \rangle | \varepsilon_{a}(t) \rangle \right) | \varepsilon_{b}(t) \rangle$$

$$= \left(\sum_{a} \delta_{\omega,\varepsilon_{b}(t) - \varepsilon_{a}(t)} \langle \varepsilon_{b}(t) | A_{\alpha} | \varepsilon_{a}(t) \rangle \langle \varepsilon_{a}(t) | A_{\alpha} | \varepsilon_{b}(t) \rangle \right) | \varepsilon_{b}(t) \rangle . \tag{E8}$$

Subtracting Eq. (E8) from Eq. (E7) yields the drift term [Eq. (E6)], which is not zero, but a linear combination of degenerate eigenstates with the same energy $\varepsilon_b(t)$. Before the jump happens the environment leads to the redistribution of $|\varepsilon_b(t)\rangle$ to other states in the same energy manifold. (The Lamb shift $H_{LS}(t) = \sum_{i,\omega} S_i(\omega) A_{i,\omega}^{\dagger}(t) A_{i,\omega}(t)$ also yields the same effect.) Since they all share the same energy, this does not affect the overlap with the ground state. If the evolution by $H_S(t)$ is adiabatic, such a linear combination will stay in the same energy manifold and this explains the square-pulse like behavior in the overlapping with the ground state in Fig. 4 of the main text.

2. No degeneracy in $\varepsilon_b(t)$

If there are no degenerate states with energy $\varepsilon_b(t)$,

$$A_{i,\omega}^{\dagger}(t)A_{i,\omega}(t)\left|\varepsilon_{b}(t)\right\rangle = \sum_{a} \delta_{\omega,\varepsilon_{b}(t)-\varepsilon_{a}(t)}\left\langle\varepsilon_{b}(t)\right|A_{\alpha}\left|\varepsilon_{a}(t)\right\rangle\left\langle\varepsilon_{a}(t)\right|A_{\alpha}\left|\varepsilon_{b}(t)\right\rangle\left|\varepsilon_{b}(t)\right\rangle \tag{E9}$$

This cancels with $\langle \varepsilon_b(t) | A_{i,\omega}^{\dagger}(t) A_{i,\omega}(t) | \varepsilon_b(t) \rangle | \varepsilon_b(t) \rangle$ [Eq. (E8)] and the drift term [Eq. (E6)] becomes zero.

Appendix F: Derivation of Eq. (31)

When the state is $|\psi_1(t)\rangle$, its jump rate $\lambda_{1\to 0}(t)$ to $|\psi_0(t)\rangle$ comprises the summation of Lindblad terms responsible for the $1\to 0$ transition:

$$\lambda_{1\to 0}(t) = \sum_{\alpha\in\{1\to 0\}} \langle A_{\alpha}^{\dagger}(t)A_{\alpha}(t)\rangle$$
 (F1)

The summation is over the number of qubits n. Since each qubit is coupled to its own environment with an independent noise source, the γ matrix in Eq. (5) is already diagonal. From Eq. (4) we know that

$$L_{\alpha,\omega_{10}}(t) = \sum_{a,b} \delta_{\omega_{10},\varepsilon_{b}(t)-\varepsilon_{a}(t)} \langle \varepsilon_{a}(t) | \sigma_{\alpha}^{z} | \varepsilon_{b}(t) \rangle | \varepsilon_{a}(t) \rangle \langle \varepsilon_{b}(t) |.$$
(F2)

Assume that Bohr frequency $\omega_{10}(t)$ is due only to the $1 \to 0$ transition (even if it is not, the other terms would be annihilated by the matrix element $\langle \psi_1(t)| \dots |\psi_1(t)\rangle$). The Lindblad operators $A_{\alpha}(t)$ have the form:

$$A_{\alpha}(t) = \sqrt{\gamma_{\alpha}(\omega_{10})} \langle \psi_0(t) | \sigma_{\alpha}^z | \psi_1(t) \rangle | \psi_0(t) \rangle \langle \psi_1(t) |.$$
 (F3)

Therefore:

$$\lambda_{1\to 0}(t) = \sum_{\alpha} \langle \psi_1(t) | A_{\alpha}^{\dagger}(t) A_{\alpha}(t) | \psi_1(t) \rangle$$

$$= \sum_{\alpha=1}^{n} \gamma_{\alpha}(\omega_{10}) |\langle \psi_0(t) | \sigma_{\alpha}^{z} | \psi_1(t) \rangle|^2.$$
(F4)

Here $\gamma_{\alpha}(\omega_{10})$ is evaluated with respect to the Ohmic spectral density.

^[1] H.M. Wiseman and G.J. Milburn, *Quantum Measure*ment and Control (Cambridge University Press, 2010).

^[2] Heinz-Peter Breuer and Francesco Petruccione, The Theory of Open Quantum Systems (Oxford University Press, 2002).

^[3] Howard J Carmichael, Statistical Methods in Quantum Optics 2: Non-Classical Fields (Springer Science & Business Media, 2009).

^[4] R Dum, A.S. Parkins, P Zoller, and C.W. Gardiner,

[&]quot;Monte Carlo simulation of master equations in quantum optics for vacuum, thermal, and squeezed reservoirs," Phys. Rev. A **46**, 4382 (1992).

^[5] Klaus Mølmer, Yvan Castin, and Jean Dalibard, "Monte carlo wave-function method in quantum optics," JOSA B 10, 524–538 (1993).

^[6] Andrew J Daley, "Quantum trajectories and open manybody quantum systems," Advances in Physics 63, 77–149 (2014).

- [7] Todd A. Brun, "A simple model of quantum trajectories," Am. J. Phys. 70, 719-737 (2002).
- [8] A. Imamoglu, "Stochastic wave-function approach to non-Markovian systems," Physical Review A 50, 3650– 3653 (1994).
- [9] Heinz-Peter Breuer, "Genuine quantum trajectories for non-markovian processes," Phys. Rev. A 70, 012106– (2004).
- [10] Matteo Caiaffa, Andrea Smirne, and Angelo Bassi, "Stochastic unraveling of positive quantum dynamics," Physical Review A 95, 062101– (2017).
- [11] E. B. Davies and H. Spohn, "Open quantum systems with time-dependent hamiltonians and their linear response," J. Stat. Phys. 19, 511–523 (1978).
- [12] Tameem Albash, Sergio Boixo, Daniel A Lidar, and Paolo Zanardi, "Quantum adiabatic Markovian master equations," New J. of Phys. 14, 123016 (2012).
- [13] Arnab Das and Bikas K. Chakrabarti, "Colloquium: Quantum annealing and analog quantum computation," Rev. Mod. Phys. 80, 1061–1081 (2008).
- [14] Tameem Albash and Daniel A. Lidar, "Adiabatic quantum computing," arXiv:1611.04471 (2016).
- [15] Giuseppe E. Santoro, Roman Martoňák, Erio Tosatti, and Roberto Car, "Theory of quantum annealing of an Ising spin glass," Science 295, 2427–2430 (2002).
- [16] Bettina Heim, Troels F. Rønnow, Sergei V. Isakov, and Matthias Troyer, "Quantum versus classical annealing of Ising spin glasses," Science 348, 215–217 (2015).
- [17] Tameem Albash and Daniel A. Lidar, "Evidence for a limited quantum speedup on a quantum annealer," arXiv:1705.07452 (2017).
- [18] Tameem Albash and Daniel A. Lidar, "Decoherence in adiabatic quantum computation," Phys. Rev. A 91, 062320— (2015).
- [19] Elsi-Mari Laine, Jyrki Piilo, and Heinz-Peter Breuer,

- "Measure for the non-Markovianity of quantum processes," Physical Review A 81, 062115 (2010).
- [20] C. Gardiner and P. Zoller, Quantum Noise: A Handbook of Markovian and Non-Markovian Quantum Stochastic Methods with Applications to Quantum Optics, Springer Series in Synergetics (Springer, 2004).
- [21] H-P Breuer and Jyrki Piilo, "Stochastic jump processes for non-markovian quantum dynamics," EPL (Europhysics Letters) 85, 50004 (2009).
- [22] Jyrki Piilo, Sabrina Maniscalco, Kari Härkönen, and Kalle-Antti Suominen, "Non-markovian quantum jumps," Physical Review Letters 100, 180402– (2008).
- [23] Jyrki Piilo, K Härkönen, Sabrina Maniscalco, and K-A Suominen, "Open system dynamics with non-markovian quantum jumps," Physical Review A 79, 062112 (2009).
- [24] Kari Härkönen, "Jump probabilities in the non-markovian quantum jump method," Journal of Physics A: Mathematical and Theoretical 43, 065302 (2010).
- [25] Sergio Boixo, Vadim N. Smelyanskiy, Alireza Shabani, Sergei V. Isakov, Mark Dykman, Vasil S. Denchev, Mohammad H. Amin, Anatoly Yu Smirnov, Masoud Mohseni, and Hartmut Neven, "Computational multiqubit tunnelling in programmable quantum annealers," Nat Commun 7 (2016).
- [26] Sergio Boixo, Troels F. Ronnow, Sergei V. Isakov, Zhihui Wang, David Wecker, Daniel A. Lidar, John M. Martinis, and Matthias Troyer, "Evidence for quantum annealing with more than one hundred qubits," Nat. Phys. 10, 218–224 (2014).
- [27] Yi Gao, Daniel Neuhauser, Roi Baer, and Eran Rabani, "Sublinear scaling for time-dependent stochastic density functional theory," The Journal of chemical physics 142, 034106 (2015).
- [28] Daniel T Gillespie et al., "Exact stochastic simulation of coupled chemical reactions," J. phys. Chem 81, 2340– 2361 (1977).