Fast online low-rank tensor subspace tracking by CP decomposition using recursive least squares from incomplete observations

Hiroyuki Kasai*

October 2, 2017

Abstract

We consider the problem of online subspace tracking of a partially observed high-dimensional data stream corrupted by noise, where we assume that the data lie in a low-dimensional linear subspace. This problem is cast as an online low-rank tensor completion problem. We propose a novel online tensor subspace tracking algorithm based on the CANDECOMP/PARAFAC (CP) decomposition, dubbed OnLine Low-rank Subspace tracking by TEnsor CP Decomposition (OL-STEC). The proposed algorithm especially addresses the case in which the subspace of interest is dynamically time-varying. To this end, we build up our proposed algorithm exploiting the recursive least squares (RLS), which is the second-order gradient algorithm. Numerical evaluations on synthetic datasets and real-world datasets such as communication network traffic, environmental data, and surveillance videos, show that the proposed OLSTEC algorithm outperforms state-of-the-art online algorithms in terms of the convergence rate per iteration.

1 Introduction

The analysis of *big data* characterized by a huge volume of massive data is at the very core of recent machine learning, signal processing, and statistical learning. The data have a naturally *multi*dimensional structure. Then they are naturally represented by a multi-dimensional array matrix, namely, a *tensor*. When the data are high-dimensional data corrupted by noise, it is very challenging to reveal its underlying latent structure, such as to obtain meaningful information, to impute a missing value, to remove the noise, or to predict some future behaviors of data of interest. For this purpose, one typical but promising approach exploits the structural assumption that the data of interest have low-dimensional subspace, i.e., low-rank, in every dimension. Many data analysis tasks are achieved efficiently by considering singular value decomposition (SVD), which reveals the latent subspace of the data. However, when the data have missing elements caused by, for example, system error, or communication error, SVD cannot be applied directly. To address this shortcoming, low-rank tensor completion has been studied intensively in recent years. A convex relaxation [1, 2, 3] approach, which is a popular method, estimates the subspace by minimizing the sum of the nuclear norms of the unfolding matrices of the tensor of interest. This approach extends the successful results in the matrix completion problem [4] accompanied with theoretical performance guarantees. However, because of the high computation cost necessary for the SVD calculation of big matrices every iteration, its scalability is limited on very large-scale data. Instead, a *fixed-rank* non-convex

^{*}Graduate School of Informatics and Engineering, The University of Electro-Communications, Tokyo, Japan (kasai@is.uec.ac.jp).

approach with tensor decomposition [5, 6] has gained great attentions recently because of superior performance in practice irrespective of introduction of local minima. This performance also derives from the success of matrix cases [7, 8, 9]. This paper follows the same line as that of the latter approach.

When the data are acquired sequentially from time to time, it is more challenging because of the need for *online-based* analysis without storing all of the past data as well as without reliance on the *batch-based* process. From this perspective, the batch-based SVD approach is inefficient. It cannot be applied for real-time processing. For this problem, *online subspace tracking* plays a fundamentally important role in various data analyses to avoid expensive repetitive computations and high memory/storage consumption.

This present paper particularly addresses two special but realistic situations that arise in the online subspace tracking in practical applications. First, (i) considering the *time-varying* dynamic nature of real-world streaming data, because there might not exist a *unique* and *stationary* subspace over time, we are often required to update such a time-varying subspace from moment to moment without sweeping the data in multiple times. Despite allowing moderate accuracy of subspace estimation, this update makes existing batch-based algorithms useless. In fact, as experiments described later in the paper reveal, such a batch-based approach does not work well under the situation where a stationary subspace does not exist. Furthermore, (ii) considering the situation and applications where the *computational speed* is much faster than the *data acquiring speed*, we prefer the algorithm with faster *convergence rate* in terms of iteration rather than that with faster computational speed. For all of these reasons, we particularly address the recursive least squares (RLS) algorithm. Although the RLS does not give higher precision from the viewpoint of the optimization theory [10], it fits the dynamic situation as considered herein because it achieves much faster convergence rate per iteration as a result of the second-order optimization feature.

This paper presents a new online tensor tracking algorithm, dubbed OnLine Low-rank Subspace tracking by TEnsor CP Decomposition (OLSTEC), for the partially observed high-dimensional data stream corrupted by noise. We specifically examine the fixed-rank tensor completion algorithm with the second-order gradient descent based on the CP decomposition exploiting the RLS. The advantage of the proposed algorithm, OLSTEC, is quite robust for dynamically time-varying subspace, which often arises in practical applications. This engenders faster update of sudden change of subspaces of interest. This capability is revealed in the numerical experiments conducted with several benchmarks at the end of this paper.

The remainder of paper is organized as follows. Section 2 introduces some preliminaries followed by related work. Section 3 formulates the problem of online subspace tracking, and proposes details of the new algorithm: OLSTEC. Section 4 presents a description of two extensions of the proposed algorithm, and Section 5 provides computational complexity and memory consumption analysis. Numerical evaluations are performed in Section 6 on synthetic datasets and real-world datasets such as communication network traffic, environmental data and surveillance video. Then, we conclude in Section 7. This paper is an extended version of a short conference paper [11].

2 Preliminaries and related work

2.1 Preliminaries

This subsection first summarizes the notations used in the remainder of this paper. It then briefly introduces the CANDECOMP/PARAFAC (CP) decomposition and the RLS algorithm, which are the basic techniques of the proposed algorithm.

2.1.1 Notations

We denote scalars by lower-case letters (a, b, c, \ldots) , vectors as bold lower-case letters (a, b, c, \ldots) , and matrices as bold-face capitals $(\mathbf{A}, \mathbf{B}, \mathbf{C}, \ldots)$. An element at (i, j) of a matrix \mathbf{A} is represented as $\mathbf{A}_{i,j}$. We use $(\mathbf{A}[t])_{i,j}$ or $(\mathbf{BC})_{i,j}$ with a parenthesis if \mathbf{A} has additional index such as $\mathbf{A}[t]$ or \mathbf{A} is a matrix product such as $\mathbf{A} = \mathbf{BC}$. The *i*-th row vector and *j*-th column of \mathbf{A} are represented as $\mathbf{A}_{i,:}$ and $\mathbf{A}_{:,j}$, respectively. It is noteworthy that the transposed column vector of *i*-th row vector $\mathbf{A}_{i,:}$ is specially denoted as \boldsymbol{a}^i with superscript to express a row vector explicitly, i.e., a horizontal vector. $\mathbf{A}_{i,p:q}$ represents $(\mathbf{A}_{i,p}, \dots, \mathbf{A}_{i,q}) \in \mathbb{R}^{1 \times (q-p+1)}$. \mathbf{I}_p is an identity matrix size of $p \times p$. We designate a multidimensional or multi-way (also called order or mode) array as a tensor, which is denoted by $(\mathcal{A}, \mathcal{B}, \mathcal{C}, \ldots)$. Similarly, an element at (i, j, k) of a third-order tensor \mathcal{A} is expressed as $\mathcal{A}_{i,i,k}$. Tensor slice matrices are defined as two-dimensional matrices of a tensor, defined by fixing all but two indices. For example, a *horizontal slice* and a *frontal slices* of a third-order tensor \mathcal{A} are denoted, respectively, as $\mathcal{A}_{i,...}$ and $\mathcal{A}_{...,k}$. Also, $\mathcal{A}_{...,k}$ is use heavily in this article. Therefore, it is simply expressed as A_k using the bold-face capital font and a single subscript to represent its matrix form explicitly. Finally, a[t] and A[t] with the square bracket represent the computed a and A after performing t-times updates (iterations) in the online-based subspace tracking algorithm. The notation diag(a), where a is a vector, stands for the diagonal matrix with $\{a_i\}$ as diagonal elements. We follow the tensor notation of the review article [12] throughout our article and refer to it for additional details. The symbol \circledast denotes the Hadamard Product, which is the element-wise product.

2.1.2 CANDECOMP/PARAFAC (CP) decomposition

The CANDECOMP/PARAFAC (CP) decomposition decomposes a tensor into a sum of component rank-one tensors [12]. Figure 1 presents rank-one tensor decomposition of the Candecomp/PARAFAC decomposition. Letting \mathcal{X} be a third-order tensor of size $L \times W \times T$, and assuming its rank is R, we approximate \mathcal{X} as $\mathcal{X} \approx \operatorname{Adiag}(b^t) \mathbf{C}^T = \sum_{r=1}^R a_r \circ c_r \circ b_r = \sum_{r=1}^R b^t(r)a_rc_r^T$, where $a_r \in \mathbb{R}^L$, $b_r \in \mathbb{R}^W$, and $c_r \in \mathbb{R}^T$. The symbol "o" represents the vector outer product. The factor matrices refer to the combination of the vectors from the rank-one components, i.e., $\mathbf{A} = [a_1 : a_2 : \cdots : a_R] \in \mathbb{R}^{L \times R}$ and likewise for $\mathbf{B} \in \mathbb{R}^{W \times R}$ and $\mathbf{C} \in \mathbb{R}^{T \times R}$. It must be emphasized that \mathbf{A} , \mathbf{B} and \mathbf{C} can also be represented by row vectors, i.e., horizontal vectors, as, $\mathbf{A} = [(a^1)^T : \cdots : (a^L)^T]^T$, $\mathbf{B} = [(b^1)^T : \cdots : (b^T)^T]^T$, and $\mathbf{C} = [(c^1)^T : \cdots : (c^W)^T]^T$, where $\{a^l, b^t, c^w\} \in \mathbb{R}^R$.

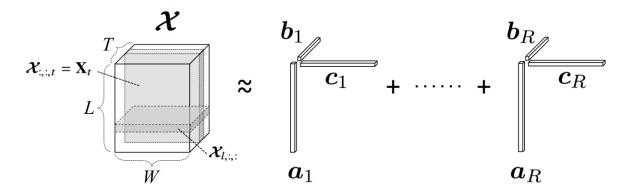


Figure 1: CANDECOMP/PARAFAC (CP) tensor decomposition.

2.1.3 Recursive least squares (RLS)

In a least-squares (LS) problem, unknown parameters of a linear model are calculated by minimizing the sum of the squares of the difference between the computed values and the actually observed. To optimize such a least-squares problem, we have a closed form solution. When the interest is in a real-time calculation, it is computationally more efficient if we update the estimates recursively as new data becomes available online. For this purpose, the recursive least squares (RLS) algorithm is a popular algorithms, which is used in adaptive control, adaptive filtering, and system identification [10]. RLS offers a superior convergence rate especially for highly correlated input signals, which is regarded as optimal in practice. This advantage has a price: an increase in the computational complexity. Actually, RLS incorporates the history of errors of a considered system into the calculation of the present error compensation. The primary topic of investigation was *forgetting parameter*, λ . The forgetting parameter decides how exponentially less important the history of errors is. Although $\lambda = 1$ gives the same weights for all the history, the values of $\lambda < 1$ bring an exponential decrease in the importance of the history. Finally, it is noteworthy that when implemented in a finite precision environment, the RLS algorithm can suddenly become unstable. Furthermore, divergence comes to present a difficulty.

2.2 Related work

This subsection details general online-based subspace learning methods into which our approach falls. They have been studied actively in the machine learning field recently, and are applicable to noisy, high-dimensional, and incomplete measurements.

Representative research of the *matrix-based* online algorithm is the projection approximation subspace tracking (PAST) [13]. GROUSE [14] proposes an incremental gradient descent algorithm performed on the Grassmannian $\mathcal{G}(d, n)$, the space of all *d*-dimensional subspace of \mathbb{R}^n [15, 16]. The algorithm minimizes on ℓ 2-norm cost. GRASTA [17] enhances robustness against outliers by exploiting ℓ 1-norm cost function. PETRELS [18] calculates the underlying subspace via a discounted recursive process for each row of the subspace matrix in parallel.

As for the *tensor-based* online algorithm, which is our main focus in this paper, Nion and Sidiropoulos propose an adaptive algorithm to obtain the CP decompositions [19]. Yu et al. also propose an accelerated online tensor learning algorithm (ALTO) based on Tucker decomposition [20]. However, they do not deal with a missing data presence. Mardani et al. propose an online imputation algorithm based on the CP decomposition under the presence of missing data [21]. This considers the stochastic gradient descent (SGD) for large-scale data. This work bears resemblance to the contribution of the present paper. However, considering situations in which the subspace changes dramatically and the processing speed is sufficiently faster than data acquiring speed, a faster convergence rate algorithm per iteration is crucially important to track this change. Because it is well-known that SGD shows a slow convergence rate as the experiments described later in the paper, it is not suitable for this situation. Recently, Kasai and Mishra also proposed a novel Riemannian manifold preconditioning approach for the tensor completion problem with rank constraint [22]. The specific Riemannian metric allows the use of versatile framework of Riemannian optimization on quotient manifolds to develop a preconditioned SGD algorithm.

However, all previously described algorithms are first-order algorithms. For that reason and because of their poor curvature approximations in ill-conditioned problems, their convergence rate can be slow. One promising approach is second-order algorithms such as stochastic quasi-Newton (QN) methods using Hessian evaluations. Numerous reports of the literature describe studies of stochastic versions of deterministic quasi-Newton methods [23, 24, 25, 26] with higher scalability in the number of variables for large-scale data. AdaGrad, which estimates the diagonal of the squared

root of the covariance matrix of the gradients, was proposed [27]. SGD-QN exploits a *diagonal* rescaling matrix based on the secant condition with quasi-Newton method [28]. A direct extension of the deterministic BFGS in terms of using stochastic gradients and Hessian approximations is known as online BFGS [29]. Its variants include [30, 29, 31, 32, 33]. Overall, they achieve a higher convergence rate by exploiting curvature information of the objective function. Nevertheless, it is unclear whether those approaches operate under the subspace tracking application of interest described in this paper.

3 Proposed online low-rank tensor subspace tracking: OLSTEC

This section defines the problem formulation and provides the details of the proposed algorithm: OLSTEC.

3.1 Problem formulation

This paper addresses the problem of the low-rank tensor completion in an online manner when the rank is a priori known or estimated. Without loss of generality, we particularly examine the third order tensor of which one order increases over time. In other words, we address $\boldsymbol{\mathcal{Y}} \in \mathbb{R}^{L \times W \times T}$ of which third order increases infinitely. Assuming that $\boldsymbol{\mathcal{Y}}_{i_1,i_2,i_3}$ are only known for some indices $(i_1, i_2, i_3) \in \Omega$, where Ω is a subset of the complete set of indices (i_1, i_2, i_3) , a general *batch-based* fixed-rank tensor completion problem is formulated as

$$\min_{\boldsymbol{\mathcal{X}} \in \mathbb{R}^{L \times W \times T}} \quad \frac{1}{2} \| \mathcal{P}_{\Omega}(\boldsymbol{\mathcal{X}}) - \mathcal{P}_{\Omega}(\boldsymbol{\mathcal{Y}}) \|_{F}^{2}
\text{subject to} \quad \operatorname{rank}(\boldsymbol{\mathcal{X}}) = R,$$
(1)

where the operator $\mathcal{P}_{\Omega}(\mathcal{X})_{i_1,i_2,i_3} = \mathcal{X}_{i_1,i_2,i_3}$ if $(i_1, i_2, i_3) \in \Omega$ and $\mathcal{P}_{\Omega}(\mathcal{X})_{i_1,i_2,i_3} = 0$ otherwise and (with a slight abuse of notation) $\|\cdot\|_F$ is the Frobenius norm. rank (\mathcal{X}) is the rank of \mathcal{X} (see [12] for a detailed discussion of tensor rank). $R \ll \{L, W, T\}$ enforces a low-rank structure.

Then, the problem (1) is reformulated with ℓ_2 -norm regularizers as [21]

$$\min_{\mathbf{A},\mathbf{B},\mathbf{C}} \frac{1}{2} \| \mathcal{P}_{\Omega}(\boldsymbol{\mathcal{Y}}) - \mathcal{P}_{\Omega}(\boldsymbol{\mathcal{X}}) \|_{F}^{2} + \mu(\|\mathbf{A}\|_{F}^{2} + \|\mathbf{B}\|_{F}^{2} + \|\mathbf{C}\|_{F}^{2})$$

subject to $\mathbf{X}_{\tau} = \mathbf{A} \operatorname{diag}(\boldsymbol{b}^{\tau}) \mathbf{C}^{T}$ for $\tau = 1, \dots, T.$ (2)

where $\mu > 0$ is a regularizer parameter. This regularizer suppresses the instability of RLS described in Section 2.1.3. Consequently, considering the situation where the partially observed tensor slice $\Omega_{\tau} \circledast \mathbf{Y}_{\tau}$ is acquired sequentially over time, we estimate $\{\mathbf{A}, \mathbf{B}, \mathbf{C}\}$ by minimizing the exponentially weighted least squares;

$$\min_{\mathbf{A},\mathbf{B},\mathbf{C}} \frac{1}{2} \sum_{\tau=1}^{t} \lambda^{t-\tau} \bigg[\| \mathbf{\Omega}_{\tau} \circledast \big[\mathbf{Y}_{\tau} - \mathbf{A} \operatorname{diag}(\boldsymbol{b}^{\tau}) \mathbf{C}^{T} \big] \|_{F}^{2} + \bar{\mu} (\| \mathbf{A} \|_{F}^{2} + \| \mathbf{C} \|_{F}^{2}) + \mu_{r}[\tau] \| \boldsymbol{b}^{\tau} \|_{2}^{2} \bigg].$$
(3)

Therein, $\mu_r[t]$ is the regularizer parameter for \mathbf{b} , $\bar{\mu} = \mu_r[\tau] / \sum_{\tau=1}^t \lambda^{t-\tau}$, and $0 < \lambda \leq 1$ is the so-called forgetting parameter. $\lambda = 1$ case is equivalent to the batch-based problem (2).

3.2 Algorithm of OLSTEC

The unknown variables in (3) are \mathbf{A}, \mathbf{C} , and \mathbf{b} . Also, \mathbf{A} and \mathbf{C} are a non-convex set. Therefore, this function is non-convex. The proposed OLSTEC algorithm, as summarized by Algorithm 1, alternates between least-squares estimation of $\mathbf{b}[t]$ for fixed $\mathbf{A}[t-1]$ and $\mathbf{C}[t-1]$, and a second-order stochastic gradient step using the RLS algorithm on $\mathbf{A}[t-1]$ and $\mathbf{C}[t-1]$ for fixed $\mathbf{b}[t]$. It is noteworthy, as described in Section 2.1.1, that $\mathbf{W}[t]$ with the square bracket represents the calculated \mathbf{W} after performing t-times updates.

3.2.1 Calculation of b[t]

The estimate $\boldsymbol{b}[t]$ is obtained in a closed form by minimizing the residual by fixing $\{\mathbf{A}[t-1], \mathbf{C}[t-1]\}$ derived at time t-1. Hereinafter, in this subsection, we use the notation of μ_r for $\mu_r[t]$.

$$\begin{aligned} \boldsymbol{b}[t] &= \arg\min_{\boldsymbol{b}\in\mathbb{R}^{R}} \frac{1}{2} \bigg[\|\boldsymbol{\Omega}_{t} \circledast [\mathbf{Y}_{t} - \mathbf{A}[t-1]\operatorname{diag}(\boldsymbol{b})(\mathbf{C}[t-1])^{T}]\|_{F}^{2} + \mu_{r} \|\boldsymbol{b}\|_{2}^{2} \bigg] \\ &= \arg\min_{\boldsymbol{b}\in\mathbb{R}^{R}} \frac{1}{2} \bigg[\sum_{(l,w)\in\boldsymbol{\Omega}_{t}} \left([\mathbf{Y}_{t}]_{l,w} - (\boldsymbol{a}^{l}[t-1] \circledast \boldsymbol{c}_{w}[t-1])^{T} \boldsymbol{b} \right)^{2} + \mu_{r} \|\boldsymbol{b}\|_{2}^{2} \bigg] \\ &= \arg\min_{\boldsymbol{b}\in\mathbb{R}^{R}} \frac{1}{2} \bigg[\sum_{l=1}^{L} \sum_{w=1}^{W} \left([\boldsymbol{\Omega}_{t}]_{l,w} \left([\mathbf{Y}_{t}]_{l,w} - (\boldsymbol{g}_{l,w}[t])^{T} \boldsymbol{b} \right)^{2} + \mu_{r} \|\boldsymbol{b}\|_{2}^{2} \bigg]. \end{aligned}$$
(4)

Therein, $\boldsymbol{g}_{l,w}[t] = \boldsymbol{a}^{l}[t-1] \circledast \boldsymbol{c}^{w}[t-1] \in \mathbb{R}^{R}$. Defining F[t] as the inner objective to be minimized, we obtain the following.

$$\frac{\partial F[t](\boldsymbol{b})}{\partial \boldsymbol{b}} = -\sum_{l=1}^{L} \sum_{w=1}^{W} [\boldsymbol{\Omega}_{t}]_{l,w} \left(\mathbf{Y}[t]_{l,w} - (\boldsymbol{g}_{l,w}[t])^{T} \boldsymbol{b} \right) \boldsymbol{g}_{l,w}[t] + \mu_{r} \boldsymbol{b}.$$

Because **b** satisfies $\partial F[t]/\partial b = 0$, we obtain **b** as shown below.

$$\mu_{r}\boldsymbol{b} + \sum_{l=1}^{L} \sum_{w=1}^{W} [\boldsymbol{\Omega}_{t}]_{l,w} (\boldsymbol{g}_{l,w}[t])^{T} \boldsymbol{b} \ \boldsymbol{g}_{l,w}[t] = \sum_{l=1}^{L} \sum_{w=1}^{W} [\boldsymbol{\Omega}_{t}]_{l,w} \mathbf{Y}[t]_{l,w} \boldsymbol{g}_{l,w}[t].$$

Finally, we obtain $\boldsymbol{b}[t]$ as

$$\boldsymbol{b}[t] = \left[\mu_r \mathbf{I}_R + \sum_{l=1}^L \sum_{w=1}^W [\boldsymbol{\Omega}_t]_{l,w} \boldsymbol{g}_{l,w}[t] (\boldsymbol{g}_{l,w}[t])^T \right]^{-1} \left[\sum_{l=1}^L \sum_{w=1}^W [\boldsymbol{\Omega}_t]_{l,w} \mathbf{Y}[t]_{l,w} \boldsymbol{g}_{l,w}[t] \right].$$
(5)

3.2.2 Calculation of A[t] and C[t] based on RLS

The calculation of $\mathbf{C}[t]$ uses $\mathbf{A}[t-1]$. The calculation of $\mathbf{A}[t]$ uses $\mathbf{C}[t-1]$. This paper addresses a second-order stochastic gradient based on the RLS algorithm with forgetting parameters, which has been used widely in tracking of time varying parameters in many fields. Its computation is efficient because we update the estimates recursively every time new data become available.

As for $\mathbf{A}[t]$, the problem (3) is reformulated as

$$\min_{\mathbf{A}\in\mathbb{R}^{L\times R}} \frac{1}{2} \sum_{\tau}^{t} \lambda^{t-\tau} \left[\|\mathbf{\Omega}_{\tau} \circledast \left[\mathbf{Y}_{\tau} - \mathbf{A} \operatorname{diag}(\boldsymbol{b}[\tau])(\mathbf{C}[\tau-1])^{T}\right]\|_{F}^{2} \right] + \frac{\mu_{r}[t]}{2} \|\mathbf{A}\|_{F}^{2}.$$
(6)

Algorithm 1 OLSTEC algorithm

Require: $\{\mathbf{Y}_t \text{ and } \mathbf{\Omega}_t\}_{t=1}^{\infty}, \lambda, \mu$ 1: Initialize {**A**[0], **b**[0], **C**[0]}, **Y**[0] = **0**, (**RA**_l[0])⁻¹ = (**RC**_w[0])⁻¹ = γ **I**_R, $\gamma > 0$. 2: for $t = 1, 2, \cdots$ do Calculate $\boldsymbol{b}[t]$ Equation (5)3: $\mathbf{X}_t = \mathbf{A}[t\!-\!1] \mathrm{diag}(\boldsymbol{b}_t) (\mathbf{C}[t\!-\!1])^T$ 4: for $l = 1, 2, \cdots, L$ do 5: Calculate $\mathbf{RA}_{l}[t]$ Equation (8)6: 7:Calculate $\boldsymbol{a}^{l}[t]$ Equation (10)end for 8: for $w = 1, 2, \cdots, W$ do 9: Calculate $\mathbf{RC}_{l}[t]$ 10:Equation (11)Calculate $\boldsymbol{c}^{w}[t]$ Equation (12)11: end for 12:13: end for 14: return $\mathbf{X}_t = \mathbf{A}[t] \operatorname{diag}(\mathbf{b}[t]) (\mathbf{C}[t])^T$

The objective function in (6) decomposes into a parallel set of smaller problems, one for each row of \mathbf{A} , as

$$\boldsymbol{a}^{l}[t] = \arg \min_{\boldsymbol{a}^{l} \in \mathbb{R}^{R}} \frac{1}{2} \sum_{\tau=1}^{t} \left[\lambda^{t-\tau} \sum_{w=1}^{W} [\boldsymbol{\Omega}_{\tau}]_{l,w} \left([\mathbf{Y}_{\tau}]_{l,w} - (\boldsymbol{a}^{l})^{T} \operatorname{diag}(\boldsymbol{b}[\tau]) \boldsymbol{c}^{w}[\tau-1] \right)^{2} \right] \\
+ \frac{\mu_{r}[t]}{2} \|\boldsymbol{a}^{l}\|_{2}^{2}.$$
(7)

Here, denoting diag $(\boldsymbol{b}[\tau])\boldsymbol{c}^{w}[\tau-1]$ as $\boldsymbol{\alpha}_{w}[\tau] \in \mathbb{R}^{R}$, the derivative of the inner objective function in (7) with regard to $\boldsymbol{a}^{l} \in \mathbb{R}^{R}$ is calculated as shown below.

$$\frac{\partial F(\boldsymbol{a}^{l})}{\partial(\boldsymbol{a}^{l})} = \sum_{\tau=1}^{t} \left[-\sum_{w=1}^{W} \lambda^{t-\tau} [\boldsymbol{\Omega}_{\tau}]_{l,w} \left([\mathbf{Y}_{\tau}]_{l,w} - (\boldsymbol{a}^{l})^{T} \boldsymbol{\alpha}_{w}[\tau] \right) \boldsymbol{\alpha}_{w}[\tau] \right] + \mu_{r}[t] \boldsymbol{a}^{l}.$$

Then, by setting this derivative equal to zero, we get $a^{l}[t]$ as

$$\left(\sum_{\tau=1}^{t} \left[\sum_{w=1}^{W} \lambda^{t-\tau} [\mathbf{\Omega}_{\tau}]_{l,w} \boldsymbol{\alpha}_{w}[\tau] (\boldsymbol{\alpha}_{w}[\tau])^{T}\right] + \mu_{r}[t] \mathbf{I}_{R}\right) \boldsymbol{a}^{l}[t]$$
$$= \sum_{\tau=1}^{t} \sum_{w=1}^{W} \lambda^{t-\tau} [\mathbf{\Omega}_{\tau}]_{l,w} [\mathbf{Y}_{\tau}]_{l,w} \boldsymbol{\alpha}_{w}[\tau].$$

Therein, $(\boldsymbol{a}^l)^T \boldsymbol{\alpha}_w[\tau] \boldsymbol{\alpha}_w[\tau] = (\boldsymbol{\alpha}_w[\tau])^T \boldsymbol{a}^l \boldsymbol{\alpha}_w[\tau] = \boldsymbol{\alpha}_w[\tau] (\boldsymbol{\alpha}_w[\tau])^T \boldsymbol{a}^l$ is used. Finally, we obtain the following as

$$\mathbf{R}\mathbf{A}_l[t]\boldsymbol{a}^l[t] = \boldsymbol{s}_l[t],$$

where $\mathbf{RA}_{l}[t] \in \mathbb{R}^{R \times R}$ and $s_{l}[t] \in \mathbb{R}^{R}$ are defined as shown below.

$$\mathbf{R}\mathbf{A}_{l}[t] = \sum_{\tau=1}^{t} \left[\sum_{w=1}^{W} \lambda^{t-\tau} [\mathbf{\Omega}_{\tau}]_{l,w} \boldsymbol{\alpha}_{w}[\tau] \boldsymbol{\alpha}_{w}[\tau]^{T} \right] + \mu_{r}[t] \mathbf{I}_{R}$$
$$\boldsymbol{s}_{l}[t] = \sum_{\tau=1}^{t} \left[\sum_{w=1}^{W} \lambda^{t-\tau} [\mathbf{\Omega}_{\tau}]_{l,w} [\mathbf{Y}_{\tau}]_{l,w} \boldsymbol{\alpha}_{w}[\tau] \right].$$

Here, $\mathbf{RA}_{l}[t]$ is transformed as

$$\mathbf{R}\mathbf{A}_{l}[t] = \sum_{\tau=1}^{t-1} \left(\sum_{w=1}^{W} \lambda^{t-\tau} [\mathbf{\Omega}_{\tau}]_{l,w} \boldsymbol{\alpha}_{w}[\tau] (\boldsymbol{\alpha}_{w}[\tau])^{T} \right) + \sum_{w=1}^{W} [\mathbf{\Omega}_{t}]_{l,w} \boldsymbol{\alpha}_{w}[t] (\boldsymbol{\alpha}_{w}[t])^{T} + \mu_{r}[t] \mathbf{I}_{R}$$

$$= \lambda \sum_{\tau=1}^{t-1} \left(\sum_{w=1}^{W} \lambda^{t-1-\tau} [\mathbf{\Omega}_{\tau}]_{l,w} \boldsymbol{\alpha}_{w}[\tau] (\boldsymbol{\alpha}_{w}[\tau])^{T} \right) + \sum_{w=1}^{W} [\mathbf{\Omega}_{t}]_{l,w} \boldsymbol{\alpha}_{w}[t] (\boldsymbol{\alpha}_{w}[t])^{T} + \mu_{r}[t] \mathbf{I}_{R}$$

$$= \lambda \left[\sum_{\tau=1}^{t-1} \left(\sum_{w=1}^{W} \lambda^{t-1-\tau} [\mathbf{\Omega}_{\tau}]_{l,w} \boldsymbol{\alpha}_{w}[\tau] (\boldsymbol{\alpha}_{w}[\tau])^{T} \right) + \mu_{r}[\tau] \mathbf{I}_{R} \right]$$

$$+ \sum_{w=1}^{W} [\mathbf{\Omega}_{t}]_{l,w} \boldsymbol{\alpha}_{w}[t] (\boldsymbol{\alpha}_{w}[t])^{T} + \mu_{r}[t] \mathbf{I}_{R} - \lambda \mu_{r}[t-1] \mathbf{I}_{R}$$

$$= \lambda \mathbf{R} \mathbf{A}_{l}[t-1] + \sum_{w=1}^{W} [\mathbf{\Omega}_{t}]_{l,w} \boldsymbol{\alpha}_{w}[t] (\boldsymbol{\alpha}_{w}[t])^{T} + (\mu_{r}[t] - \lambda \mu_{r}[t-1]) \mathbf{I}_{R}. \tag{8}$$

Similarly, $\boldsymbol{s}_{l}[t]$ is also transformed as

$$s_{l}[t] = \sum_{w=1}^{W} \left[\lambda^{t-1}[\boldsymbol{\Omega}_{1}]_{l,w}[\mathbf{Y}_{1}]_{l,w}\boldsymbol{\alpha}_{w}[1]\cdots+\lambda^{1}[\boldsymbol{\Omega}_{t-1}]_{l,w}[\mathbf{Y}_{t-1}]_{l,w}\boldsymbol{\alpha}_{w}[t-1] \right.$$
$$\left. +\lambda^{0}[\boldsymbol{\Omega}_{t}]_{l,w}[\mathbf{Y}_{t}]_{l,w}\boldsymbol{\alpha}_{w}[t] \right]$$
$$= \lambda s_{l}[t-1] + \sum_{w=1}^{W} [\boldsymbol{\Omega}_{t}]_{l,w}[\mathbf{Y}_{t}]_{l,w}\boldsymbol{\alpha}_{w}[t].$$

From $\mathbf{RA}_{l}[t]a^{l}[t] = s_{l}[t]$, we modify the above as shown below.

$$\mathbf{R}\mathbf{A}_{l}[t]\boldsymbol{a}^{l}[t] = \lambda \boldsymbol{s}_{l}[t-1] + \sum_{w=1}^{W} [\boldsymbol{\Omega}_{t}]_{l,w} [\mathbf{Y}_{t}]_{l,w} \boldsymbol{\alpha}_{w}[t]$$

$$= \lambda \mathbf{R}\mathbf{A}_{l}[t-1]\boldsymbol{a}^{l}[t-1] + \sum_{w=1}^{W} [\boldsymbol{\Omega}_{t}]_{l,w} [\mathbf{Y}_{t}]_{l,w} \boldsymbol{\alpha}_{w}[t]$$

$$= \left(\mathbf{R}\mathbf{A}_{l}[t] - \sum_{w=1}^{W} [\boldsymbol{\Omega}_{t}]_{l,w} \boldsymbol{\alpha}_{w}[t] (\boldsymbol{\alpha}_{w}[t])^{T} - (\mu_{r}[t] - \lambda \mu_{r}[t-1])\mathbf{I}_{R}\right) \boldsymbol{a}^{l}[t-1]$$

$$+ \sum_{w=1}^{W} [\boldsymbol{\Omega}_{t}]_{l,w} [\mathbf{Y}_{t}]_{l,w} \boldsymbol{\alpha}_{w}[t]$$

$$= (\mathbf{R}\mathbf{A}_{l}[t] - (\mu_{r}[t] - \lambda \mu_{r}[t-1])\mathbf{I}_{R}) \boldsymbol{a}^{l}[t-1]$$

$$+ \sum_{w=1}^{W} [\boldsymbol{\Omega}_{t}]_{l,w} \left([\mathbf{Y}_{t}]_{l,w} - (\boldsymbol{\alpha}_{w}[t])^{T} \boldsymbol{a}^{l}[t-1]\right) \boldsymbol{\alpha}_{w}[t].$$
(9)

Subsequently, $\boldsymbol{a}^{l}[t]$ is obtained as presented below.

$$\boldsymbol{a}^{l}[t] = \boldsymbol{a}^{l}[t-1] - (\mu[t] - \lambda\mu[t-1])(\mathbf{R}\mathbf{A}_{l}[t])^{-1}\boldsymbol{a}^{l}[t-1] + \sum_{w=1}^{W} [\boldsymbol{\Omega}_{t}]_{l,w} \left([\mathbf{Y}_{t}]_{l,w} - (\boldsymbol{\alpha}_{w}[t])^{T}\boldsymbol{a}^{l}[t-1] \right) (\mathbf{R}\mathbf{A}_{l}[t])^{-1}\boldsymbol{\alpha}_{w}[t].$$
(10)

As in the $\mathbf{A}[t]$ case, $\mathbf{c}^w[t] \in \mathbb{R}^R$ is obtainable by denoting $(\mathbf{a}^l[\tau])^T \operatorname{diag}(\mathbf{b}[\tau])$ as $\boldsymbol{\beta}^l[\tau] \in \mathbb{R}^{1 \times R}$ as

$$\frac{\partial G(\boldsymbol{c}^w)}{\partial(\boldsymbol{c}^w)} = \sum_{\tau=1}^t \left[\sum_{l=1}^L \lambda^{t-\tau} [\boldsymbol{\Omega}_\tau]_{l,w} \left([\mathbf{Y}_\tau]_{l,w} - \boldsymbol{\beta}^l[\tau] \boldsymbol{c}^w \right) (-\boldsymbol{\beta}^l[\tau])^T \right] + \mu_r[t] \boldsymbol{c}^w.$$

Then, we obtain c^w as presented below.

$$\left(\sum_{\tau=1}^{t}\sum_{l=1}^{L}\lambda^{t-\tau}[\mathbf{\Omega}_{\tau}]_{l,w}\boldsymbol{\beta}^{l}[\tau](\boldsymbol{\beta}^{l}[\tau])^{T} + \mu_{r}[t]\mathbf{I}_{R}\right)\boldsymbol{c}^{w} = \sum_{\tau=1}^{t}\sum_{l=1}^{L}\lambda^{t-\tau}[\mathbf{\Omega}_{\tau}]_{l,w}[\mathbf{Y}_{\tau}]_{l,w}(\boldsymbol{\beta}^{l}[\tau])^{T}.$$

Finally, we obtain the following.

$$\begin{aligned} \mathbf{R}\mathbf{C}_w[t] \boldsymbol{c}^w[t] &= \boldsymbol{s}_w[t] \\ \boldsymbol{c}^w[t] &= (\mathbf{R}\mathbf{C}_w[t])^{\dagger} \boldsymbol{s}_w[t]. \end{aligned}$$

In that expression, $\mathbf{RC}_w[t] \in \mathbb{R}^{R \times R}$ and $s_w[t] \in \mathbb{R}^R$ are defined as

$$\begin{aligned} \mathbf{RC}_w[t] &:= \sum_{\tau=1}^t \sum_{l=1}^L \lambda^{t-\tau} [\mathbf{\Omega}_\tau]_{l,w} (\boldsymbol{\beta}^l[\tau])^T \boldsymbol{\beta}^l[\tau] + \mu_r[t] \mathbf{I}_R, \\ s_w[t] &:= \sum_{\tau=1}^t \sum_{l=1}^L \lambda^{t-\tau} [\mathbf{\Omega}_\tau]_{l,w} [\mathbf{Y}_\tau]_{l,w} (\boldsymbol{\beta}^l[\tau])^T. \end{aligned}$$

Here, $\mathbf{RC}_{w}[t]$ is transformed as

$$\begin{aligned} \mathbf{RC}_{w}[t] &= \sum_{\tau=1}^{t-1} \sum_{l=1}^{L} \lambda^{t-\tau} [\mathbf{\Omega}_{\tau}]_{l,w} (\boldsymbol{\beta}^{l}[\tau])^{T} \boldsymbol{\beta}^{l}[\tau] + \sum_{l=1}^{L} [\mathbf{\Omega}_{t}]_{l,w} \boldsymbol{\beta}^{l}[t] (\boldsymbol{\beta}^{l}[t])^{T} + \mu_{r}[t] \mathbf{I}_{R} \\ &= \lambda \mathbf{RC}_{w}[t-1] + \sum_{l=1}^{L} [\mathbf{\Omega}_{t}]_{l,w} (\boldsymbol{\beta}^{l}[t])^{T} \boldsymbol{\beta}^{l}[t] + (\mu_{r}[t] - \lambda \mu_{r}[t-1]) \mathbf{I}_{R}. \end{aligned}$$

Similarly, $\boldsymbol{s}_w[t]$ is also transformed as shown below.

$$\boldsymbol{s}_{w}[t] = \lambda \boldsymbol{s}_{w}[t-1] + \sum_{l=1}^{L} [\boldsymbol{\Omega}_{t}]_{l,w} [\mathbf{Y}_{t}]_{l,w} (\boldsymbol{\beta}^{l}[t])^{T}.$$

From $\mathbf{RC}_w[t] \mathbf{c}^w[t] = \mathbf{s}_w[t]$, we can modify the following as

$$\mathbf{RC}_{w}[t]\boldsymbol{c}^{w}[t] = (\mathbf{RC}_{w}[t] + (\mu_{r}[t] - \lambda\mu_{r}[t-1])\mathbf{I}_{R})\boldsymbol{c}^{w}[t-1] + \sum_{l=1}^{L} [\boldsymbol{\Omega}_{t}]_{l,w} \left([\mathbf{Y}_{t}]_{l,w} - \boldsymbol{\beta}^{l}[t]\boldsymbol{c}^{w}[t-1] \right) (\boldsymbol{\beta}^{l}[t])^{T}.$$
(11)

Finally, $\boldsymbol{c}^{w}[t] \in \mathbb{R}^{R}$ is obtained as

$$\boldsymbol{c}^{w}[t] = \boldsymbol{c}^{w}[t-1] - (\mu_{r}[t] - \lambda\mu_{r}[t-1])(\mathbf{R}\mathbf{C}_{w}[t])^{-1}\boldsymbol{c}^{w}[t-1] + \sum_{l=1}^{L} [\boldsymbol{\Omega}_{t}]_{l,w} \left([\mathbf{Y}_{t}]_{l,w} - \boldsymbol{\beta}^{l}[t]\boldsymbol{c}^{w}[t-1] \right) (\mathbf{R}\mathbf{C}_{w}[t])^{-1} (\boldsymbol{\beta}^{l}[t])^{T}.$$
(12)

4 Extensions of the OLSTEC algorithm

Two extensions are explored in this section.

4.1 Truncated window setting

Given a truncated window of length $V \leq T$, we deal with a truncated tensor $\boldsymbol{\mathcal{Y}}$ of size $L \times W \times V$. Without ignoring the regularizer for simplicity, the sub problem (7) is reformulated as shown below.

$$\boldsymbol{a}^{l}[t] = \arg\min_{\boldsymbol{a}^{l}} \frac{1}{2} \sum_{\tau=t-V+1}^{t} \left[\lambda^{t-\tau} \sum_{w=1}^{W} [\boldsymbol{\Omega}_{\tau}]_{l,w} ([\mathbf{Y}_{\tau}]_{l,w} - (\boldsymbol{a}^{l})^{T} \operatorname{diag}(\boldsymbol{b}[\tau]) \boldsymbol{c}^{w}[\tau-1])^{2} \right].$$

The update of $\mathbf{RA}_{l}[t]$ in (8) and $s_{l}[t]$ in (9) are modified, respectively, as presented below.

$$\mathbf{R}\mathbf{A}_{l}[t] = \lambda \mathbf{R}\mathbf{A}_{l}^{[t-1]} + \sum_{w=1}^{W} [\mathbf{\Omega}_{t}]_{l,w} \boldsymbol{\alpha}_{w}[t] \boldsymbol{\alpha}_{w}[t]^{T} - \sum_{w=1}^{W} \lambda^{V} [\mathbf{\Omega}_{t-V}]_{l,w} \boldsymbol{\alpha}_{w}[t-V] \boldsymbol{\alpha}_{w}[t-V]^{T} \mathbf{s}_{l}[t] = \lambda \mathbf{s}_{l}[t-1] + \sum_{w=1}^{W} [\mathbf{\Omega}_{t}]_{l,w} [\mathbf{Y}_{t}]_{l,w} \boldsymbol{\alpha}_{w}[t] - \sum_{w=1}^{W} \lambda^{V} [\mathbf{\Omega}_{t-V}]_{l,w} [\mathbf{Y}_{t-V}]_{l,w} \boldsymbol{\alpha}_{w}[t-V].$$

Therefore, the statement below corresponds to (9).

$$\begin{aligned} \mathbf{R}\mathbf{A}_{l}[t] \cdot \boldsymbol{a}^{l}[t] &= \lambda \boldsymbol{s}_{l}[t-1] + \sum_{w=1}^{W} [\boldsymbol{\Omega}_{t}]_{l,w} [\mathbf{Y}_{t}]_{l,w} \boldsymbol{\alpha}_{w}[t] - \sum_{w=1}^{W} \lambda^{V} [\boldsymbol{\Omega}_{t-V}]_{l,w} [\mathbf{Y}_{t-V}]_{l,w} \boldsymbol{\alpha}_{w}[t-V] \\ &= \mathbf{R}\mathbf{A}_{l}[t] \boldsymbol{a}^{l}[t-1] + \sum_{w=1}^{W} [\boldsymbol{\Omega}_{t}]_{l,w} \Big[[\mathbf{Y}_{t}]_{l,w} - (\boldsymbol{\alpha}_{w}[t])^{T} \boldsymbol{a}^{l}[t-1] \Big] \boldsymbol{\alpha}_{w}[t] \\ &- \sum_{w=1}^{W} \lambda^{V} [\boldsymbol{\Omega}_{t-V}]_{l,w} \Big[[\mathbf{Y}_{t-V}]_{l,w} - (\boldsymbol{\alpha}_{w}[t-V])^{T} \boldsymbol{a}^{l}[t-1] \Big] \boldsymbol{\alpha}_{w}[t-V]. \end{aligned}$$

Finally, $\boldsymbol{a}^{l}[t]$ in (10) is replaced with the following.

$$a^{l}[t] = a^{l}[t-1] + \sum_{w=1}^{W} [\mathbf{\Omega}_{t}]_{l,w} \Big[[\mathbf{Y}_{t}]_{l,w} - (\mathbf{\alpha}_{w}[t])^{T} a^{l}[t-1] \Big] (\mathbf{R}\mathbf{A}_{l}[t])^{-1} \mathbf{\alpha}_{w}[t] \\ - \sum_{w=1}^{W} \lambda^{V} [\mathbf{\Omega}_{t-V}]_{l,w} \Big[[\mathbf{Y}_{t-V}]_{l,w} - (\mathbf{\alpha}_{w}[t-V])^{T} a^{l}[t-1] \Big] (\mathbf{R}\mathbf{A}_{l}[t])^{-1} \mathbf{\alpha}_{w}[t-V].$$

Similarly, instead of (12), $\boldsymbol{c}^{w}[t]$ is obtainable as shown below.

$$\boldsymbol{c}^{w}[t] = \boldsymbol{c}^{w}[t-1] + \sum_{l=1}^{L} [\boldsymbol{\Omega}_{t}]_{l,w} \Big[[\mathbf{Y}_{t}]_{l,w} - \boldsymbol{\beta}^{l}[t] \boldsymbol{c}^{w}[t-1] \Big] (\mathbf{R}\mathbf{C}_{w}[t])^{-1} (\boldsymbol{\beta}^{l}[t])^{T} \\ - \sum_{l=1}^{L} \lambda^{V} [\boldsymbol{\Omega}_{t-V}]_{l,w} \Big[[\mathbf{Y}_{t-V}]_{l,w} - \boldsymbol{\beta}^{l}[t-V] \boldsymbol{c}^{w}[t-1] \Big] (\mathbf{R}\mathbf{C}_{w}[t])^{-1} (\boldsymbol{\beta}^{l}[t-V])^{T}.$$

4.2 Simplified OLSTEC

The calculation costs of the inversions of $\mathbf{RA}[t]$ and $\mathbf{RC}[t]$ are the most expensive parts in (10) and (12). Therefore, we execute an diagonal approximation of $\mathbf{RA}[t]$ and $\mathbf{RC}[t]$ to reduce the calculation costs, which ignores the off-diagonal part of them. More specifically, we calculate $a^{l}[t]$ instead of (10) as presented below.

$$\boldsymbol{a}^{l}[t] = \boldsymbol{a}^{l}[t-1] - (\mu[t] - \lambda\mu[t-1])(\mathbf{D}\mathbf{A}_{l}[t])^{-1}\boldsymbol{a}^{l}[t-1] \\ + \sum_{w=1}^{W} [\boldsymbol{\Omega}_{t}]_{l,w} \left([\mathbf{Y}_{t}]_{l,w} - (\boldsymbol{\alpha}_{w}[t])^{T}\boldsymbol{a}^{l}[t-1] \right) (\mathbf{D}\mathbf{A}_{l}[t])^{-1}\boldsymbol{\alpha}_{w}[t]$$

Therein, $\mathbf{DA}_{l}[t]$ is defined by reformulating (8) as

$$\mathbf{DA}_{l}[t] = \lambda \mathbf{DA}_{l}[t-1] + \operatorname{diag}\left(\sum_{w=1}^{W} [\mathbf{\Omega}_{t}]_{l,w} \boldsymbol{\alpha}_{w}[t] (\boldsymbol{\alpha}_{w}[t])^{T}\right) + (\mu_{r}[t] - \lambda \mu_{r}[t-1]) \mathbf{I}_{R}.$$
(13)

The calculation of $(\mathbf{DA}_l[t])^{-1}$ is very light because $\mathbf{DA}_l[t]$ is a diagonal matrix. Similarly, the calculation of $\mathbf{c}^w[t]$ can be simplified.

5 Computational complexity and memory consumption analysis

With respect to computational complexity per iteration, OLSTEC requires $\mathcal{O}(|\Omega_t|R^2 + (L+W)R^3)$ because of $\mathcal{O}(|\Omega_t|R^2)$ for b[t] in (5) and $\mathcal{O}((L+W)R^3)$ for the inversion of \mathbf{RA}_l and \mathbf{RC}_w in (10) and (12), respectively. As for memory consumption, $\mathcal{O}((L+W)R^2)$ is required, respectively, for \mathbf{RA}_l and \mathbf{RC}_w . The simplified OLSTEC requires $\mathcal{O}(|\Omega_t|R^2 + (L+W)R)$, where the second term is achieved by the diagonal approximation of \mathbf{RA}_l and \mathbf{RC}_w such as (13). Similarly, the memory consumption is reduced to $\mathcal{O}((L+W)R)$.

6 Numerical Evaluations

We present numerical comparisons of the OLSTEC algorithm with state-of-the-art algorithms on synthetic and real-world datasets. All the following experiments are done on a PC with 2.6 GHz Intel Core i7 CPU and 16 GB RAM. We implement our proposed algorithm in Matlab¹, and use Matlab codes of the comparing algorithm provided by the respective authors except for the algorithm, designated as "TeCPSGD" algorithm in this paper, proposed in [21]. Finally, as for evaluation metrics, we use *the normalized residual error* at each iteration *t* defined as

Normalized residual error :
$$\frac{\|\mathbf{X}_t - \mathbf{Y}_t\|_F^2}{\|\mathbf{Y}_t\|_F^2}$$
,

and the running averaging error defined as

Running averaging error :
$$\frac{1}{T} \sum_{\tau=1}^{T} \frac{\|\mathbf{X}_{\tau} - \mathbf{Y}_{\tau}\|_{F}^{2}}{\|\mathbf{Y}_{\tau}\|_{F}^{2}}.$$

¹The Matlab code of OLSTEC is available in https://github.com/hiroyuki-kasai/OLSTEC

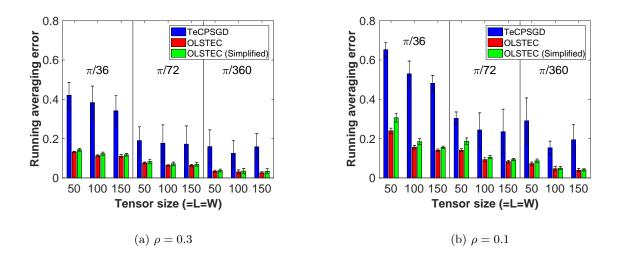


Figure 2: Running averaging error in synthetic dataset.

6.1 Synthetic datasets

We first evaluate the performance of our proposed algorithm using synthetic datasets compared with TeCPSGD. The two versions of the proposed algorithm, i.e., the original OLSTEC in Section 3.2 and the simplified OLSTEC in Section4.2, are also compared. This experiment specifically considers a time-varying subspace to demonstrate the capability of the proposed algorithm to handle it. To this end, we generate the synthetic low rank-*R* tensors $\boldsymbol{\mathcal{Y}} \in \mathbb{R}^{L \times W \times T}$ with the factor matrices **A** and **C** by updating them in the direction of the third order direction as $\mathbf{A}_{t+1} = \mathbf{A}_t \mathbf{Q}(t, \alpha)$ and $\mathbf{C}_{t+1} = \mathbf{C}_t \mathbf{Q}(t, \alpha)$. $\mathbf{Q}(t, \alpha) \in \mathbb{R}^{R \times R}$ is the rotation matrix given as

$$\mathbf{Q}(t,\alpha) = \begin{pmatrix} \mathbf{I}_{p-1} & 0 & 0 & 0 \\ 0 & \cos(\alpha) & -\sin(\alpha) & 0 \\ 0 & \sin(\alpha) & \cos(\alpha) & 0 \\ \hline 0 & 0 & 0 & \mathbf{I}_{R-p-1} \end{pmatrix}$$

where p(t) = (t + R - 2)%(R - 1) + 1, and α is the rotation angle. The higher values of α mimic more dynamically changing subspace. As the definition of $\mathbf{Q}(t, \alpha)$ clearly represents, the direction of the rotation is changed every iteration t. \mathbf{A}_1 and \mathbf{C}_1 are generated with i.i.d standard Gaussian $\mathcal{N}(0, 1)$ entries. Also, Gaussian noise with i.i.d $\mathcal{N}(0, \epsilon^2)$ entries are added. We set T = 500, R = 5. The noise level is $\epsilon = 10^{-3}$. $\mu_r[t] = 10^{-3}$ and $\lambda = 0.5$ are set in the proposed algorithm. λ , μ and the stepsize are set, respectively, to 0.001, 0.1 and 10 for TeCPSGD.

Figure 2 shows the running averaging error for the observation ratios $\rho = \{0.3, 0.1\}$, tensor sizes $L = W = \{50, 100, 150\}$, and angles $\alpha = \{\pi/36, \pi/72, \pi/360\}$, where 10 runs are performed independently. Results show the averages with standard deviations. As the figures show, the proposed OLSTEC algorithm shows much lower estimation error, especially when observation ratios are lower. In addition, the standard derivations are also smaller. For that reason, the convergence property of the proposed algorithm is stabler than that of TeCPSGD. Furthermore, comparison of the original OLSTEC algorithm and its simplified version reveals that the simplified OLSTEC algorithm gives similar errors as OLSTEC, especially when the tensor size is large.

Table 1 shows the processing time where the tensor size L = W is $\{150, 500\}$, T = 1000, and $\rho = 0.3$. The rank R is $\{5, 10, 20, 40, 60\}$ and $\{10, 20, 50, 100, 150\}$ for each tensor size. The time

Tensor size	Rank	TeCPSGD	OLSTEC		
L, W	R		Original	Simplified	(ratio)
150	5	6.0	20.6	17.4	(84.5%)
	10	6.7	24.6	19.7	(80.1%)
	20	8.3	35.8	24.4	(68.2%)
	40	13.9	74.1	39.5	(53.3%)
	60	19.2	131.5	63.1	(48.0%)
500	10	64.2	160.5	143.4	(89.4%)
	20	80.9	209.2	182.0	(87.0%)
	50	157.7	521.8	348.6	(66.8%)
	100	492.3	1407.5	865.2	(61.5%)
	150	776.1	2817.3	1676.4	(59.5%)

Table 1: Processing time [sec] in synthetic dataset.

ratio of the simplified OLSTEC algorithm compared with the original algorithm is also shown in brackets. As the figures show, the processing time of TeCPSGD is lower than OLSTEC as expected. The simplified OLSTEC shows much faster than the original OLSTEC, especially when the rank R is larger. Considering the results of the running averaging error together, we conclude that the simplified OLSTEC is preferred to the original OLSTEC for the practical subspace tracking applications.

Figures 3(a) and 3(b) respectively portray the convergence behaviors of the normalized residual error when the observation ratios are 0.3 and 0.1, respectively. For this evaluation, we compare OL-STEC with CP-WOPT [34], the state-of-the-art batch algorithm as reference. The tolerance value of the relative change in function is set to 10^{-9} . The maximum iterations is 1000 for CP-WOPT. As expected, CP-WOPT cannot estimate the time-varying subspace because it does not assume that the underlying subspace is time-varying. However, the two proposed algorithms give superior convergence performances than those of CP-WOPT and even TeCPSGD. It is also noteworthy that the simplified OLSTEC, surprisingly, outperforms the original OLSTEC in some cases.

6.2 Network traffic subspace tracking

We next use real traffic measurements from the GEANT network for validation and evaluation of our proposed algorithm. The GEANT network is a 23-node network that connects national research and education networks representing 30 European countries, and does provide internet connectivity to its customers. The dataset consists of four months of traffic matrices that are sampled at the rate of 1/1000 via *Netflow* sampled flow data. The time bin size is 15 minutes, leading to 672 sample points for each week's worth of data. We obtain the dataset from the TOTEM project². In the experiment, we use the tensor data of size $22 \times 22 \times 672$.

We evaluate the running averaging error in several settings. The rank R are $\{3, 5\}$ and the observation ratios ρ are $\{0.7, 0.5, 0.3\}$. Also, λ and μ_r respectively denoting 0.85 and 0.1 are used in the proposed algorithm. λ , μ and the stepsize are set respectively to 0.001, 0.1 and 0.00001 for TeCPSGD. These values are obtained from preliminary experiments. The running averaging error of TeCPSGD and our proposed algorithm, OLSTEC, are shown in Figure 4. These results demonstrate the superior performance of our proposed algorithm. It should be emphasized that

²https://totem.info.ucl.ac.be/dataset.html

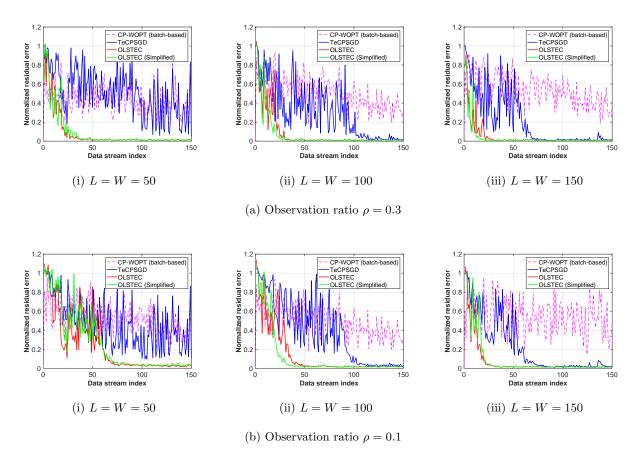


Figure 3: Normalized residual error in synthetic dataset.

the standard deviations of our proposed algorithm are much smaller those of TeCPSGD. These small deviations reflect stabler performance of our proposed algorithm independent of a particular stepsize algorithm. Additionally, the examples of the behavior of the normalized residual error and the running averaging error when R = 5 and $\rho = \{0.7, 0.3\}$ are presented respectively in Figures 5(a) and 5(b). As the figures show, the propose algorithm indicates very faster decreases on the errors at the begging of the iteration. Therefore, our proposed algorithm can accommodate the sudden change of the data, thereby providing stabler estimation of the changing subspace than TeCPSGD does.

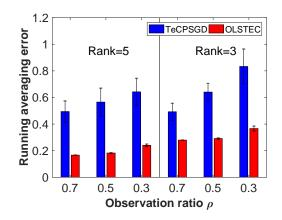
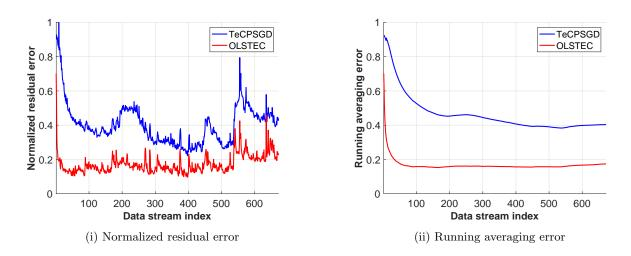
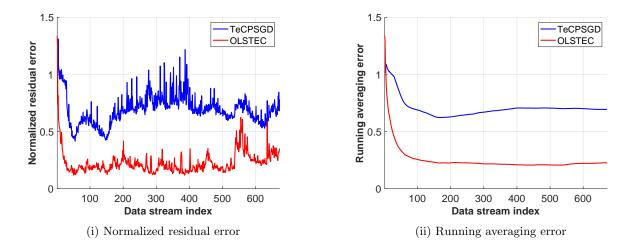


Figure 4: Running averaging error in the GEANT network traffic.



(a) Rank R = 5, Observation ratio $\rho = 0.7$



(b) Rank R = 5, Observation ratio $\rho = 0.3$

Figure 5: Behaviors of errors in the GEANT network traffic.

6.3 Environmental data subspace tracking

Next, we evaluate our proposed algorithm for use with environmental datasets using the Metro-UK dataset and the CCDS dataset. The Metro-UK dataset is collected from the meteorological office of the UK³. It contains monthly measurements of 5 variables in 16 stations across the UK during 1960–2000. Actually, CCDS is the comprehensive climate dataset that is a collection of climate records of North America [35]. It contains monthly observations of 17 variables such as carbon dioxide and temperature of 125 observation locations during 1990–2001. The sizes of the tensor format in the experiments, $\boldsymbol{\mathcal{Y}}$, result respectively in $16 \times 15 \times 492$ and $125 \times 17 \times 156$.

Figures 6 and 7 respectively present for the Metro-UK dataset and the CCDS dataset. $\lambda = 0.3$ and $\mu_r = 0.1$ are used, respectively, in the proposed algorithm. λ , μ and the stepsize are set, respectively, to 0.001, 0.1 and 10 for TeCPSGD. These values are also obtained from preliminary experiments. Panels (a) of both figures show the summary of the running averaging error when $\rho = \{0.7, 0.5, 0.3\}$ and the rank R = 5. These results give the superior performance of our proposed algorithm. In addition, panels (b) and (c) of the respective figures show the change of the normalized residual error every iteration and the running averaging error, respectively. Panel (b) shows only the partial results up to t = 150 to distinguish the lines. From these results, it is apparent that our proposed algorithm gives better performance than TeCPSGD does.

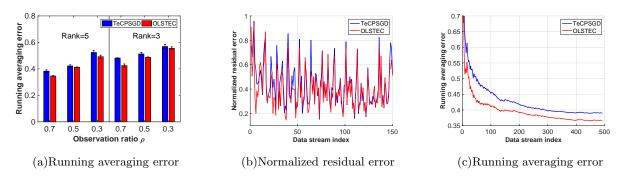


Figure 6: Behavior of normalized residual error and running averaging error in UK-metro.

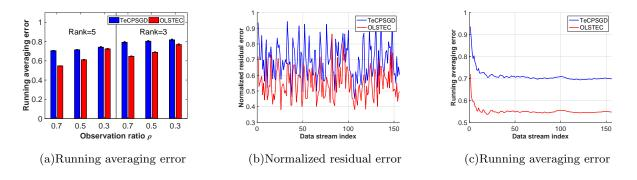


Figure 7: Behavior of normalized residual error and running averaging error in CCDS.

³http://www.metoffice.gov.uk/public/weather/climate-historic/

6.4 Video background subtraction tracking

Finally, we evaluate the tracking performances using surveillance video. Although each video frame has no low-rank structure and a tensor-based approach basically presents shortcomings for the approximation of its underlying subspace, this section demonstrates the superior tacking performance of OLSTEC. We compare OLSTEC with TeCPSGD as well as the matrix-based algorithms including GROUSE [14], GRASTA [17], and PETRELS [18]. "Airport Hall" dataset of size 288 × 352 with 500 frames is used. Moreover, for fair comparison between tensor and matrix-based algorithms, the rank is set to 20 and 5 for the former, i.e., OLSTEC and TeCPSGD, and for the latter, respectively. Still, the tensor-based algorithms have far fewer free parameters than those of the matrix-based algorithms. The observation ratio ρ is set to 0.1. λ and μ_r are 0.7 and 0.1, respectively, in the proposed algorithm. Actually, λ , μ and the stepsize are set, respectively, to 0.001, 0.1 and 10 for TeCPSGD. This experiment particularly considers two scenarios. The first separates moving objects in the foreground with static background. Figure 8 (a) shows the superior performance of OLSTEC against other algorithms. The second scenario examines, by contrast, the performances against a dynamic moving background. The input video is created virtually by moving a cropped partial image from its original entire frame image of "Airport Hall" video. The cropping window with 288×200 moves from the leftmost partial image to the rightmost, and returns to the leftmost image after stopping for a certain period of time. The generated video includes right-panning video from 38-th to 113-th frame and from 342-th to 417-th frame, and left-panning video from 190-th to 265-th frame. Figure 8(b) shows how OLSTEC can quickly adapt to the changed background. Figure 9 shows that the reconstructed image at 110-th frame of OLSTEC gives better quality than that of others.

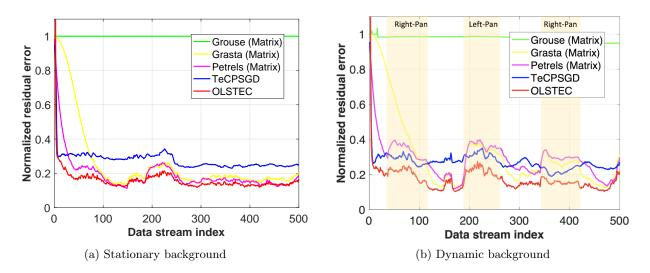


Figure 8: The normalized estimation error in surveillance video Airport Hall.

7 Conclusion and future work

We have proposed a new online tensor subspace tracking algorithm, designated as OLSTEC, for a partially observed high-dimensional data stream corrupted by noise. Especially, we addressed a second-order stochastic gradient descent based on the recursive least squares to achieve faster convergence of subspace tracking. Numerical comparisons suggest that our proposed algorithm has




Figure 9: The normalized estimation error in surveillance video Airport Hall.

superior performances for synthetic as well as real-world datasets. As a future research direction, we will investigate the mechanisms of the Tucker decomposition.

References

- [1] J. Liu, P. Musialski, P. Wonka, and J. Ye. Tensor completion for estimating missing values in visual data. *IEEE Trans. Pattern Anal. Mach. Intell.*, 35(1):208–220, 2013.
- [2] R. Tomioka, K. Hayashi, and H. Kashima. Estimation of low-rank tensors via convex optimization. arXiv:1010.0789, 2011.
- [3] M. Signoretto, Q. T. Dinh, L. D. Lathauwer, and J. A.K. Suykens. Learning with tensors: a framework based on convex optimization and spectral regularization. *Mach. Learn.*, 94(3):303– 351, 2014.
- [4] Emmanuel J. Candès and Benjamin Recht. Exact matrix completion via convex optimization. Foundations of Computational Mathematics, 9(6):717–772, April 2009.
- [5] M. Filipović and A. Jukić. Tucker factorization with missing data with application to low-nrank tensor completion. *Multidim. Syst. Sign. P.*, 2013.
- [6] D. Kressner, M. Steinlechner, and B. Vandereycken. Low-rank tensor completion by Riemannian optimization. BIT Numer. Math., 54(2):447–468, 2014.
- [7] N. Boumal and P.-A. Absil. RTRMC : A Riemannian trust-region method for low-rank matrix completion,. In Proceedings of the Annual Conference on Neural Information Processing Systems (NIPS), 2011.
- [8] B. Mishra, G. Meyer, F. Bach, and R. Sepulchre. Low-rank optimization with trace norm penalty. *SIAM Journal on Optimization*, 23(4):2124–2149, 2013.
- [9] T. Ngo and Y. Saad. Scaled gradients on Grassmann manifolds for matrix completion. In NIPS, pages 1421–1429, 2012.
- [10] S. Haykin. Adaptive Filter Theory. Prentice Hall, 2002.
- [11] Hiroyuki Kasai. Online low-rank tensor subspace tracking from incomplete data by cp decomposition using recursive least squares. In *IEEE International Conference on Acoustics, Speech* and Signal Processing (ICASSP), 2016.
- [12] Tamara G. Kolda and Brett W. Bader. Tensor decompositions and applications. SIAM Review, 51(3):455–500, 2009.
- [13] Bin Yang. Projection approximation subspace tracking. IEEE Trans. on Signal Processing, 43(1):95–107, 1995.
- [14] L. Balzano, R. Nowak, and B. Recht. Online identification and tracking of subspaces from highly incomplete information. arXiv:1006.4046, 2010.
- [15] A. Edelman, T.A. Arias, and S.T. Smith. The geometry of algorithms with orthogonality constraints. SIAM J. Matrix Anal. Appl., 20(2):303–353, 1998.
- [16] P.-A. Absil, R. Mahony, and R. Sepulchre. Optimization Algorithms on Matrix Manifolds. Princeton University Press, 2008.
- [17] Jun He He, Laura Balzano, and Arthur Szlam. Incremental gradient on the grassmannian for online foreground and background separation in subsampled video. In *IEEE Conference on Computer Vision and Pattern Recognition (CVPR)*, 2012.

- [18] Y. Chi, Y. C. Eldar, and R. Calderbank. Petrels: Parallel subspace estimation and tracking using recursive least squares from partial observations. *IEEE Trans. on Signal Processing*, 61(23):5947–5959, 2013.
- [19] D. Nion and N.D. Sidiropoulos. Adaptive algorithms to track the parafac decomposition of a third-order tensor. *IEEE Transactions on Signal Processing*, 57(6):2299–2310, 2009.
- [20] Rose Yu, Dehua Cheng, and Yan Liu. Accelerated online low-rank tensor learning for multivariate spatio-temporal streams. In *International Conference on Machine Learning (ICML)*, 2015.
- [21] M. Mardani, G. Mateos, and G.B. Giannakis. Subspace learning and imputation for streaming big data matrices and tensors. *IEEE Transactions on Signal Processing*, 63(10):266–2677, 2015.
- [22] Hiroyuki Kasai and Bamdev Mishra. Low-rank tensor completion: a Riemannian manifold preconditioning approach. In *The 33rd International Conference on Machine Learning (ICML)*, 2016.
- [23] J. E. Dennis and J. J. Moré. A characterization of superlinear convergence and its application to quasi-Newton methods. *Mathematics of Computation*, 28(126):549–560, 1974.
- [24] M.J.D. Powell. Some global convergence properties of a variable metric algorithm for minimization without exact line search. In SIAM-AMS Proceedings in Nonlinear Programming, volume IX, pages 53–72, 1976.
- [25] R. H. Byrd, J. Nocedal, and Y-X. Yuan. Global convergence of a cass of quasi-Newton methods on convex problems. SIAM Journal on Numerical Analysis, 24(5):1171–1190, 1987.
- [26] J. Nocedal and Wright S.J. Numerical Optimization. Springer, New York, USA, 2006.
- [27] J. Duchi, E. Hazan, and Y. Singer. Adaptive subgradient methods for online learning and stochastic optimization. *Journal of Machine Learning Research*, 12:2121–2159, 2011.
- [28] A. Bordes, L. Bottou, and P. Callinari. SGD-QN: Careful quasi-Newton stochastic gradient descent. Journal of Machine Learning Research, 10:1737–1754, 2009.
- [29] N. N. Schraudolph, J. Yu, and S. Gunter. A stochastic quasi-Newton method for online convex optimization. In International Conference on Artificial Intelligence and Statistics (AISTATS), 2007.
- [30] A. Mokhtari and A. Ribeiro. RES: Regularized stochastic BFGS algorithm. *IEEE Trans. on Signal Process.*, 62(23):6089–6104, 2014.
- [31] A. Mokhtari and A. Ribeiro. Global convergence of online limited memory BFGS. Journal of Machine Learning Research, 16:3151–3181, 2015.
- [32] X. Wang, S. Ma, D. Goldfarb, and W. Liu. Stochastic quasi-Newton methods for nonconvex stochastic optimization. SIAM J. Optim., 27(2):927–956, 2017.
- [33] R. H. Byrd, S. L. Hansen, J. Nocedal, and Y. Singer. A stochastic quasi-Newton method for large-scale optimization. SIAM J. Optim., 26(2), 2016.

- [34] E. Acar, D. M. Dunlavy, T. G. Kolda, and M. Mørup. Scalable tensor factorizations with missing data. In *Proceedings of the 2010 SIAM International Conference on Data Mining* (SDM10), pages 701–712, 2010.
- [35] A. C. Lozano, H. Li, A. Niculescu-Mizil, Y. Liu, C. Perlich, J. Hosking, and N. Abe. Spatialtemporal causal modeling for climate change attribution. In *KDD*, 2009.