# A Simple Reinforcement Learning Mechanism for Resource Allocation in LTE-A Networks with Markov Decision Process and Q-Learning

Einar C. Santos Federal University of Goias Av. Dr. Lamartine Pinto de Avelar, 1120 Catalao - GO - Brazil einar@ufg.br

Abstract-Resource allocation is still a difficult issue to deal with in wireless networks. The unstable channel condition and traffic demand for Ouality of Service (OoS) raise some barriers that interfere with the process. It is significant that an optimal policy takes into account some resources available to each traffic class while considering the spectral efficiency and other related channel issues. Reinforcement learning is a dynamic and effective method to support the accomplishment of resource allocation properly maintaining QoS levels for applications. The technique can track the system state as feedback to enhance the performance of a given task. Herein, it is proposed a simple reinforcement learning mechanism introduced in LTE-A networks and aimed to choose and limit the number of resources allocated for each traffic class, regarding the QoS Class Identifier (QCI), at each Transmission Time Interval (TTI) along the scheduling procedure. The proposed mechanism implements a Markov Decision Process (MDP) solved by the Q-Learning algorithm to find an optimal action-state decision policy. The results obtained from simulation exhibit good performance, especially for the real-time Video application.

## I. INTRODUCTION

Wireless networks are remarkably known due to its unpredictable physical conditions. Its channel suffers intense variation caused by numerous aspects: signal pathloss; fading; *et cetera*. Additionally, is critical nowadays the offering of Quality of Service (QoS) support for applications since the resource demand is actually becoming far more stringent.

The machine learning is emerging as an attractive choice among the variety of techniques suited to optimize resource allocation for recent wireless networks. Reinforcement learning is particularly unique to help the achievement of an optimal performance by the system orienting it from a resultant output after a performed action.

In this context, it is proposed a reinforcement learning mechanism for Long Term Evolution Advanced (LTE-A) networks designed to determine and restrict the number of Resource Blocks (RBs) available for each traffic class. The proposal models the problem of choosing the number of RBs as a Markov Decision Process (MDP) and is solved running the Q-Learning algorithm.

The mechanism is attractive because of its simplicity. The Q-Learning algorithm is simple, straightforward and efficient

to solve finite state MDPs. Concerning complexity, it is computationally cheap and easy to implement [1].

In fact, the MDP is a popular tool for modeling agentenvironment interaction [2]. Several works in the literature implement MDP in wireless networks for various applications, raising the interest in the concept and its comprehensiveness. In a MDP every decision corresponds to an action taken towards a represented state of the process, helping the system to evaluate its condition.

The proposed mechanism directs its effort in analyzing the system state subject to the QoS parameters of applications as throughput, delay, and packet loss rate, instead of evaluating physical information of the wireless system.

The mechanism is evaluated at the system level through simulation and compared it with some scheduling algorithms utilized in LTE-A networks.

This paper is arranged as follows: in Section II there is some discuss some of the related works and their resemblances with the proposal; the fundamentals of MDPs are presented in Section III; the description of Q-Learning algorithm is shown in Section IV; in Section V the proposed mechanism is exposed; simulation parameters are shown in Section VI while results are presented in Section VII with some discussion; finally, in Section VIII it brings some conclusion about the whole work.

#### II. RELATED WORK

In [3], [4] the authors propose a reinforcement learning method aimed to improve QoS provisioning for adaptive multimedia applications in cellular wireless networks defining policies for Call Admission Control (CAC) and Bandwidth Adaptation (BA). They adopted Semi-Markov Decision Process (SMDP) – which treats continuous-time problems as discrete-time [1] – to model and solve the problem. It is important to take into account the CAC procedure in order to control the system resources, but this also can be accomplished at the resource allocation level.

The authors in [5] devised a distributive reinforcement learning mechanism for joint resource allocation and power control on femtocell networks. Each femtocell seeks to maximize its capacity while maintaining QoS. The Q-Learning algorithm is adopted, and the information about each independent learning procedure is shared among the femtocells to speed up the overall learning process. However, they not consider traffic differentiation and some action to avoid the services may harm each other.

The Scheduling-Admission Control (SAC) for a generic wireless system is appropriately investigated in [6]. Authors also propose two online learning algorithms in order to optimize the SAC procedure with low complexity and convergence faster than the Q-Learning algorithm. They approached the problem with a model-based solution, however, ignoring QoS issues. In contrast, it is important to implement the model-free approach because it can cover any technology in the field, independently.

## **III. MARKOV DECISION PROCESS**

The MDP is a control process model with stochastic, memoryless and discrete time properties. It is formally described as a tuple  $\langle S, A, P, R \rangle$  where S is the state set, A is the action set, P is a set comprising the transition probabilities among states, and R is a reward set containing a r value for each action a taken [7]–[9]. Each p value, with  $p \in P$ , measures the probability of an action  $a \in A$  be performed at a decision epoch. An action a changes the process state from a s to a new s' value and represents a decision-making.

Figure 1 depicts a MDP according to the given definition. For simplicity, transition probabilities P and the reward values R are not displayed.

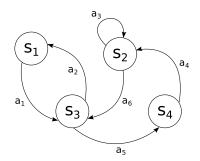


Fig. 1. Markov Decision Process with finite states

The decision epoch is a discrete time unit adopted for decision-making. If the number of decision epochs is finite, the MDP formulation is referred as finite-horizon. The horizon also can be infinite or undefined, when a MDP stops if a final state is reached.

A decision taken at an epoch k is a function  $d_k$  that maps the rule  $d_k(s) : S \mapsto A$  which also corresponds to an action  $(d_k(s) = a_k)$  [9]. A policy  $\pi$  is defined as the collection of decision rules, given as:  $\pi = \{d_0, d_1, \dots, d_{Z-1}\}$ . The variable Z is the total number of decision epochs.

An optimal policy is the one that maximizes the measure of long-run expected rewards. It can be obtained from the optimal value of total reward function  $u_k^*(s)$ , given as follows [10]:

$$u_{k}^{*}(s_{k}) = \max_{d_{k}(s) \in A} \left\{ r_{k}(s_{k}, d_{k}(s)) + \gamma \sum_{s' \in S} p(s_{k}, d_{k}(s), s') u_{k+1}^{*}(s') \right\}$$
(1)

The  $\gamma$  value is the discounting factor used to weight immediate rewards.

In order to store values for every state-action pair the MDP should consider the Q(s, a) function, usually called action-value function or simply Q-function [1]:

$$Q(s,a) = r(s,a) + \gamma \max_{a'} Q(s',a')$$
 (2)

## IV. Q-LEARNING ALGORITHM

Q-Learning [11], [12] is a straightforward and model-free reinforcement learning algorithm adopted to define the values of transition probabilities and to find an optimal policy for a MDP. It also converges to an optimal policy given a finite action-state MDP [13], [14].

The Q-Learning algorithm iteratively updates the Q-table for each (s, a) pair visited. The formula for updating the values at each step t, with the learning rate  $\alpha$ , is:

$$Q(s_t, a_t) = Q(s_t, a_t) + \alpha \left[ r_{t+1} + \gamma \max_a Q(s_{t+1}, a) - Q(s_t, a_t) \right]$$
(3)

The algorithm is given as follows [8]:

Algorithm 1 Q-Learning Algorithm	
1: Initialize $Q_0$ and $\alpha$	
2: for $t = 0$ to $T - 1$ do	
3: Select state $s_t$	
4: Select action $a_t$	
5: Send $a_t$ and $s_t$ information to the environment	
6: Get reward value $r_{t+1}$	
7: Calculate $Q(s_t, a_t)$ according to (3)	
8: end for	

In a deterministic model, to ensure that all state-action pair is going to be visited, the algorithm must randomly select the  $(s_t, a_t)$  pair and run the *for* loop during a sufficient total number of steps T previously chosen. However, considering the case of a stochastic model (with unpredictable reward values), a nice option is to implement *online* the  $\epsilon$ -greedy method, which selects the (s, a) pair randomly with  $\epsilon$  probability, balancing the system and finding a way to circumvent the *exploitation versus exploration* dilemma [1]. The second option is also suitable when the system will run during an infinite (or unknown) number of steps.

## V. MECHANISM DESCRIPTION

The proposed mechanism is just referred as MDP with Q-Learning (MDP-QL).

For QoS guarantee the system should look at the traffic QoS Class Identifier (QCI) priority values [15] and also to

classification from these values. The number of resources is selected from the current state of MDP at each Transmission Time Interval (TTI). Meaning that every MDP state denotes a portion of available RBs and one TTI is equivalent to one decision epoch.

If the limit of available resources is reached for a traffic class, the system must advance to the next class observing QCI priority values until all resources or traffic have been exhausted in allocation procedure. RB metrics for every User Equipment (UE) are calculated as usual but restricting the usable load regularly for each class according to the selected proportion.

Firstly, the state-action table Q(s, a) should be created and initialized for the MDP so that the system can perform the selection from state-action values. At the early steps the chosen values will not serve nicely for the needed quantity, but as long as the algorithm runs the state-action table, it will converge to more appropriate values.

# A. Model Definition

The MDP adopted in this proposal has a finite number of states  $\Sigma$  and is infinite-horizon once the mechanism should operate indefinitely. However, for simulation purposes the horizon can be assumed as finite, so the number of decision epochs is constrained by the simulation time.

Of course, the  $\Sigma$  value must be carefully chosen. A large number of states consequently makes the running impracticable. This is also referred as the curse of dimensionality [10].

Each state  $s_{k,i}$  contains the value that delimitates the maximum number of RBs for a treated traffic class. The total number of RBs N in the system, the state index i and the total number of states  $\Sigma$  settled should be considered:

$$s_{k,i} = \left\lceil \frac{N \cdot i}{\Sigma} \right\rceil \quad i = \{1, 2, \dots, \Sigma\}, \quad N > \Sigma.$$
 (4)

In order to obtain reward at some decision epoch, the mechanism has to monitor some indicators. In this proposal the goal is to improve the system as follows:

$$r_k = \log\left(\frac{\bar{R}_k}{\bar{\delta}_k \bar{\rho}_k}\right) \tag{5}$$

The reward value  $r_k$  takes into account the average throughput  $\bar{R}_k$ , the average delay  $\bar{\delta}_k$  and the average packet loss rate  $\bar{\rho}_k$  of all running applications in the system at the decision epoch k. Thus, it is established as overall goal the system throughput maximization while reducing its delay and packet loss rate. The log () function is used to compensate the scale.

The mechanism scheme is depicted in Figure 2.

# VI. SIMULATION PARAMETERS

This Section is dedicated to present the values of selected parameters contemplated in simulation definition to perform mechanism evaluation at the system level. In this particular case solely the downlink channel was analyzed. However, the mechanism can be studied from the uplink channel perspective as well. The parameters values are presented in Table I.

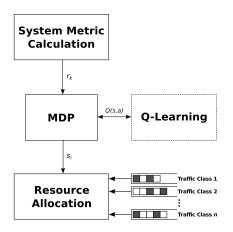


Fig. 2. Scheme of the proposed mechanism

Every UE is randomly positioned in the cell before simulation starting and has one running instance of each application: real-time Video, VoIP, and Web.

TABLE I SIMULATION PARAMETERS

Parameter	Value / Description
Modulation	OFDMA
Frequency	2 GHz
Bandwidth	20 MHz
Cell Radius	1 Km Single Cell
Frame Duration	1 ms
Duplexing Mode	FDD
Power - eNB	46 dBm
Power - UE	23 dBm
Pathloss Model	Urban $(P_L = 128.1 + 37.6 \log d)$
Simulation Time	60 s
Traffic Time	54 s
Number of UE	10 - 120
UE Speed	30 Km/h
Application	Video, VoIP and Web
Video	H.264 440 Kbps
VoIP	G.711 64 Kbps
Web	Pareto
Video Delay Limit	150 ms
VoIP Delay Limit	100 ms
$\Sigma$ Value	20
$\alpha$ Value	0.2
$\gamma$ Value	0.75
$\epsilon$ Value	0.1

It was chosen the following scheduling algorithms for comparison: Proportional Fair (PF); Round Robin (RR) and Frame Level Scheduling (FLS) [16].

## VII. RESULTS

The following results present the behavior of evaluated algorithms including the proposed mechanism. It was analyzed throughput, delay, jitter, fairness index and packet loss.

Figure 3 presents the throughput performance obtained for the Video application.

The average throughput for Video application running MDP-QL maintains the needed rate for application up to 50

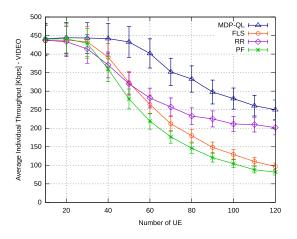


Fig. 3. Average throughput for Video application

UEs. The MDP-QL also keeps the average throughput higher than the other algorithms when the system has more than 40 UEs. To ensure that this performance is not occurring to the detriment of the VoIP traffic the Figure 4 shows the average throughput for VoIP application is still preserved with MDP-QL as well as in the other algorithms up to 70 UEs.

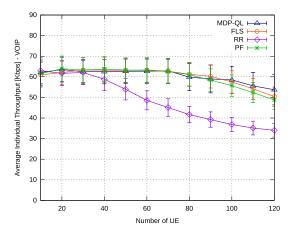


Fig. 4. Average throughput for VoIP application

When analyzing the throughput sharing among UEs is possible to see in Figure 5 that the fairness index for MDP-QL is above 0.9 up to 60 UEs in the system and slightly above the other algorithms from 60 UEs, too. It means that MDP-QL, in addition to maintaining a good throughput, still balances it in terms of sharing. Such statement is corroborated by results presented in Figure 6, showing the curves of Cumulative Distribution Function (CDF) for average throughput with 40 UEs in the system. The MDP-QL allocates just over 60% of UEs with throughput higher than 400 Kbps.

Figure 7 exhibit CDF for average throughput with 100 UEs present. The graphic in Figure 7 is useful to demonstrate the behavior of MDP-QL and its evolution from 40 UEs, which still conserves good distributed throughput in such condition.

Figure 8 presents the values for average delay. The average

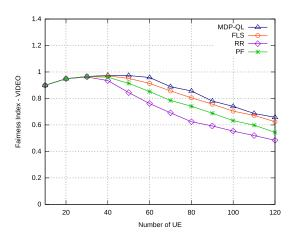


Fig. 5. Fairness index for Video application

delay for MDP-QL is not so efficient from 50 UEs in the system. Although, all algorithms maintain delay under the limit for the considered Video application.

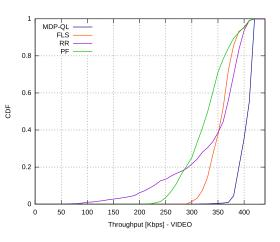


Fig. 6. CDF for Video application with 40 UEs

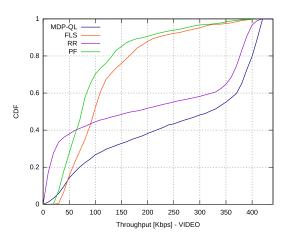


Fig. 7. CDF for Video application with 100 UEs

A significant result is displayed in Figure 9. Keeping low

packet loss rate is essential to guarantee QoS for real-time traffic. So, Figure 9 shows that MDP-QL can still preserve some QoS level for Video up to 50 UEs. From 50 UEs, the mechanism still maintains the packet loss rate below the achieved by other algorithms.

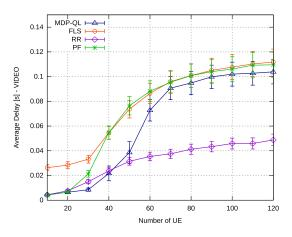


Fig. 8. Average delay for Video application

The average jitter is presented in Figure 10. The MDP-QL is quite stable regarding jitter, exhibiting values below all the other algorithms for almost all evaluated scenarios.

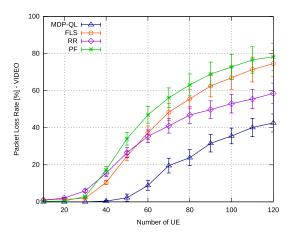


Fig. 9. Packet loss rate for Video application

Finally, the Figure 11 presents the results of average throughput obtained for the Web application. It is noticeable the FLS does not meet the application demand even with low traffic load, which indicates that all the effort of the algorithm is directed to support multimedia application in detriment of the best effort traffic. On the other hand, the MDP-QL can support a proper service level, given the adaptive behavior of the reinforcement learning technique.

Indeed, the proposed mechanism is capable of improving the operation of real-time Video application. It achieves good QoS levels for Video but preserving performance for VoIP and maintaining basic service level for Web application. As the mechanism is based on a technique that aims to optimize

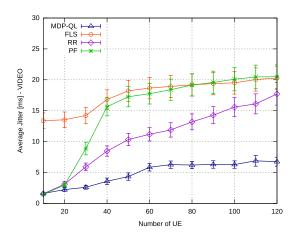


Fig. 10. Average jitter for Video application

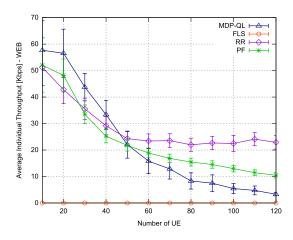


Fig. 11. Average throughput for Web application

some given task, it is expected at least that the proposal can ameliorate some aspects of resource allocation in LTE-A networks.

## VIII. CONCLUSION

Hitherto was presented a simple reinforcement learning mechanism employed into resource allocation in wireless networks, more specifically the LTE-A technology. The proposed mechanism applies MDP to model the problem of selecting and restricting the number of resources available for each traffic class. In addition, it implements Q-Learning in order to solve and enhance the proposed model.

Simulation results show good performance measured for Video application that was achieved by the mechanism, which evidences its importance in offering QoS. The mechanism also reaches favorable levels of packet loss rate, average throughput, and average jitter, standing out the proposal in comparison with the analyzed algorithms.

It would be interesting take advantage of the proposed mechanism integrating it with some technique employed for traffic classification. It is expected therefore some performance improvement with a better traffic classification procedure.

## REFERENCES

- [1] R. S. Sutton and A. G. Barto, "Reinforcement Learning: An Introduction," 2011.
- [2] W. Wang, A. Kwasinski, D. Niyato, and Z. Han, "A Survey on Applications of Model-Free Strategy Learning in Cognitive Wireless Networks," *IEEE Communications Surveys & Tutorials*, vol. 18, no. 3, pp. 1717–1757, 2016.
- [3] F. R. Yu, V. W. Wong, and V. C. Leung, "A New QoS Provisioning Method for Adaptive Multimedia in Wireless Networks," *IEEE Transactions on Vehicular Technology*, vol. 57, no. 3, pp. 1899–1909, 2008.
- [4] F. Yu, V. W. Wong, and V. C. Leung, "A New QoS Provisioning Method for Adaptive Multimedia in Cellular Wireless Networks," in *INFOCOM* 2004. Twenty-third Annual Joint Conference of the IEEE Computer and Communications Societies, vol. 3, pp. 2130–2141, IEEE, 2004.
- [5] A. Shahid, S. Aslam, H. S. Kim, and K.-G. Lee, "A Docitive Q-Learning Approach Towards Joint Resource Allocation and Power Control in Self-Organised Femtocell Networks," *Transactions on Emerging Telecommunications Technologies*, vol. 26, no. 2, pp. 216–230, 2015.
- [6] K. T. Phan, T. Le-Ngoc, M. van der Schaar, and F. Fu, "Optimal Scheduling Over Time-Varying Channels with Traffic Admission Control: Structural Results and Online Learning Algorithms," *IEEE Transactions on Wireless Communications*, vol. 12, no. 9, pp. 4434–4444, 2013.
- [7] C. C. White and D. J. White, "Markov Decision Processes," *European Journal of Operational Research*, vol. 39, no. 1, pp. 1–16, 1989.
- [8] O. Sigaud and O. Buffet, Markov Decision Processes in Artificial Intelligence. John Wiley & Sons, 2013.
- [9] J. Pellegrini and J. Wainer, "Processos de Decisão de Markov: Um Tutorial," *Revista de Informática Teórica e Aplicada*, vol. 14, no. 2, pp. 133–179, 2007.
- [10] O. Alagoz, H. Hsu, A. J. Schaefer, and M. S. Roberts, "Markov Decision Processes: A Tool for Sequential Decision Making Under Uncertainty," *Medical Decision Making*, vol. 30, no. 4, pp. 474–483, 2010.
- [11] C. J. Watkins and P. Dayan, "Q-Learning," Machine Learning, vol. 8, no. 3-4, pp. 279–292, 1992.
- [12] C. J. C. H. Watkins, *Learning from Delayed Rewards*. PhD thesis, University of Cambridge England, 1989.
- [13] T. Jaakkola, M. I. Jordan, and S. P. Singh, "On the Convergence of Stochastic Iterative Dynamic Programming Algorithms," *Neural Computation*, vol. 6, no. 6, pp. 1185–1201, 1994.
- [14] F. S. Melo, "Convergence of Q-Learning: A Simple Proof," Institute Of Systems and Robotics, Tech. Rep, pp. 1–4, 2001.
- [15] 3GPP, 3GPP TS 23.203 v11.6.0, Technical Specification Group Services and System Aspects; Policy and charging control architecture (Release 11). 3GPP, jun 2012.
- [16] G. Piro, L. A. Grieco, G. Boggia, and P. Camarda, "A Two-Level Scheduling Algorithm for QoS Support in the Downlink of LTE Cellular Networks," in *Wireless Conference (EW), 2010 European*, pp. 246–253, IEEE, 2010.