Investigation on the Physical Properties of Two Laves Phase Compounds HRh₂ (H = Ca and La): A DFT Study

Md. Zahidur Rahaman¹

Department of Physics, Pabna University of Science and Technology, Pabna-6600, Bangladesh <u>zahidur.physics@gmail.com</u>

Md. Atikur Rahman^{2*}

Department of Physics, Pabna University of Science and Technology, Pabna-6600, Bangladesh <u>atik0707phy@gmail.com</u>

(16 July, 2017)

Abstract

Structural, elastic, electronic and optical properties of laves phase intermetallic compounds $CaRh_2$ and $LaRh_2$ prototype with MgCu₂ are investigated by using the first principle calculations. These calculations stand on density functional theory (DFT) from CASTEP code. The calculated lattice parameters are consistent with the experimental values. The significant elastic properties, like as bulk modulus *B*, shear modulus *G*, Young's modulus *Y* and the Poisson's ratio *v* are determined by applying the Voigt-Reuss-Hill (VRH) approximation. The analysis of Pugh's ratio shows the ductile nature of both the phases. Metallic conductivity is observed for both the compounds. Most of the contribution originates from Rh-4d states at Fermi level in DOS. The study of bonding characteristics reveals the existence of ionic and metallic bonds in both intermetallics. The study of optical properties indicates that maximum reflectivity occurs in low energy region implying the characteristics of high conductance of both the phases. Absorption quality of both the phases is good in the visible region.

Keywords: Laves phase, Elastic properties, Electronic properties, Optical properties.

^{*}Corresponding author.

I. Introduction

Laves phase family is one of the oldest crystal family exhibits a wide variety of physical, chemical and magnetic properties. Laves phase intermetallic compounds have corrosion and creep resistance act as magnetic materials, magneto-optical materials, hydrogen storage materials etc. [1-4]. The face centered cubic C15 (MgCu₂), hexagonal C14 (MgZn₂), and double-hexagonal C36 (MgNi₂) are the types of laves phase expressed by Fritz laves [5]. The Laves phase C15 type crystal which is favorable for superconductivity with extensively varying T_c from 0.07K to above 10k [5]. As a result of high transition temperature in the similar crystal system, the detailed study on laves phases is very interesting. The clear understanding of different superconducting system is still challenge in the field of condensed matter physics. The cubic laves phase compounds are easy to study because of their simple structure and chemical composition [6, 7]. Smith et al. [8] who first investigated the electronic properties and thermal expansion character of hexagonal laves phase CaMg₂ and cubic laves phase MgCu₂. By the first principle calculations Zhang et al. analyzes the formation enthalpy of cubic laves phase MgCu₂ [9]. The detailed thermodynamic properties of Al₂Ca and Al₂Mg laves phase and mechanical properties and lattice dynamics of ZrW₂ and HfW₂ laves phase are investigated by E. Deligoz et al. [10-11]. Laves phase intermetallic compound CaRh₂ prototype with MgCu₂ was first reported in 1958 by Wood et al. [12]. They performed detailed structural characterization of CaRh₂ by powder diffraction. LaRh₂ was first reported by A.R Edwards in 1972 [13]. He investigated detailed lattice dimensions of this intermetallic. Superconductivity in LaRh₂ with transition temperature below 1 K was investigated by S. Pauline et al. in 1992 [14]. Except the structural characterization and superconducting nature there is no literature available yet to discuss the detailed physical properties of these two laves phase.

In this present study we decide to carry out thorough investigation on different physical properties (structural, elastic, electronic and optical properties) of these two laves phase compounds CaRh₂ and LaRh₂ by theoretical means. Thorough comparisons among the evaluated physical properties have also been done with proper discussion. The remaining part of this present work is organized as follows: The computational methods are discussed in section 2, Investigated results and the related discussion are presented in section 3 and finally the summary of the whole investigation are presented in section 4.

II. Computational details

The present investigation were performed by using the Cambridge Serial Total Energy Package (CASTEP) code [15], based on density functional theory together with the generalized gradient approximation (GGA) with the PBE exchange-correlation functional [16-20]. For accuracy and comparison we have also used LDA (Local Density Approximation) in this study. The pseudoatomic calculations were performed for $Ca-3s^2 3p^6$ $4s^2$ and Rh-4d⁸ 5s¹ states in case of CaRh₂ and La-5s² 5p⁶ 5d¹ 6s² and Rh-4d⁸ 5s¹ states in case of LaRh₂ intermetallic. The cut-off energy of plane wave was set to 350.0 eV in this present calculation. The k-point sampling of the Brillouin zone (BZ) was employed by using the Monkhorst-Pack scheme [21] with $8 \times 8 \times 8$ grid points in the primitive cell of both the compounds. The geometrical optimization of the crystal structure was performed by the Broyden-Fletcher-Goldfarb-Shanno (BFGS) minimization method [22]. For optimizing the crystal structure criteria of convergence were set to 1.0×10⁻⁵ eV/atom for energy, 0.03 eV/Å for force, 0.05 GPa for stress and 0.001Å for ionic displacement. The elastic stiffness constants of the cubic laves phase CaRh₂ and LaRh₂ were obtained by the stress-strain method [23] at the optimized structure under the condition of each pressure. Then the bulk modulus was obtained using the elastic constants. In that case the criteria of convergence were set to 2.0×10^{-6} eV/atom for energy, 2.0×10^{-4} Å for maximum ionic displacement, 6.0×10^{-3} eV/Å for maximum ionic force and 0.10 GPa for maximum stress component. The maximum strain amplitude was set to be 0.003 in the present calculation.

III. Results and discussion

A. Structural properties

The laves phase CaRh₂ and LaRh₂ possess face centered cubic MgCu₂ type structure with space group *Fd-3m* (No. 227) and their equilibrium lattice parameters are 7.52 Å and 7.64 Å respectively [12, 14]. The atomic positions of H (H = Ca and La) and Rh in the unit cell are (0, 0, 0) and (0.625, 0.625, 0.625) respectively [6]. Both the compounds have eight formula units in the unit cell. The three dimensional crystal structures with atomic arrangements of the investigated compounds and their primitive cell are shown in Fig.1. The data of investigated structural parameters are recorded in Table 1. The calculated lattice constants of CaRh₂ and LaRh₂ intermetallics are 7.65 Å and 7.82 Å respectively using GGA method and 7.45 Å and 7.63 Å respectively using LDA method. From the values of calculated lattice

constants we can conclude that the experimental and theoretical values are in good agreement for both the intermetallics implying the reliability of this study. It can also be noted that LDA method is more appropriate than GGA method for the study of these two intermetallics.

B. Single and polycrystalline elastic properties

Elastic properties afford a fundamental role in the field of material science and modern technology. These properties provide a relation between the mechanical and dynamical activities of crystalline solids and confer essential information regarding the nature of forces working in solid materials. Basically they give information on the stability and rigidity of solid materials [24, 25]. These constants also relate the various elementary solid-state phenomena like equation of states, ductility, stiffness, brittleness, anisotropy, vibrations of normal mode and transmission of elastic waves [26]. A detailed study concerning the elastic constants and mechanical properties of Laves phase CaRh₂ and LaRh₂ are given in this part. We have determined the elastic constants from a linear fit of the calculated stress-strain function according to Hook's law [27]. For both compounds the elastic constants are calculated by GGA and LDA approximations. The calculated elastic constants are listed in Table 2. Because of cubic structures both intermetallic compounds have three independent elastic constants C_{11} , C_{12} and C_{44} fulfilling the recognized Born stability criteria [28]: $C_{11} > 0$, $C_{44} > 0$, $C_{11} - C_{12} > 0$ and $C_{11} + 2C_{12} > 0$. From Table 2 we can see that the elastic constants of CaRh₂ and LaRh₂ satisfy all of these criteria suggesting that both compounds are mechanically stable. Unfortunately, to best of our knowledge, there are no experimental and theoretical records in text for the elastic constants of Laves phase CaRh₂ and LaRh₂ available for comparison, therefore we regard as the present results as prediction study which still awaits an experimental evidence. The calculated values of bulk modulus, B from the elastic constants, by using LDA and GGA approximations have almost the same values as ones obtained from the fit to a Birche-Murnaghan EOS (B_0) in LDA and GGA approximations. Using the calculated values of C_{ij} , the most significant mechanical properties like bulk modulus B, shear modulus G, Young's modulus E, anisotropy factor A and Poisson's ratio vof Laves phase CaRh₂ and LaRh₂ are also calculated by the help of Voigt-Reuss-Hill (VRH) averaging scheme [29] listed also in Table 2. The Voigt and Reuss bounds of B and G for cubic systems can be represented by the following expressions [30]:

$$B_{\nu} = B_R = \frac{(C_{11} + 2C_{12})}{3} \tag{1}$$

$$G_v = \frac{(C_{11} - C_{12} + 3C_{44})}{5} \tag{2}$$

$$G_R = \frac{5C_{44}(C_{11} - C_{12})}{[4C_{44} + 3(C_{11} - C_{12})]}$$
(3)

The arithmetic mean value of the Voigt (B_V , G_V) and the Reuss (B_R , G_R) bounds which is used to calculate the polycrystalline modulus is given by in terms of Voigt-Reuss-Hill approximations:

$$B_H = B = \frac{1}{2}(B_R + B_v)$$
 (4)

$$G_H = G = \frac{1}{2}(G_v + G_R)$$
(5)

Using the following expressions we have also calculated the Young's modulus (Y) and Poisson's ratio (v),

$$Y = \frac{9GB}{3B+G} \tag{6}$$

$$\nu = \frac{3B - 2G}{2(3B + G)}$$
(7)

Young's modulus Y which measures the response to a uniaxial stress averaged over all directions and is often used to indicate a measure of stiffness, *i.e.* the large value of Y indicating the stiffer is the material. From Table 2 we see that both of the compounds are stiff and CaRh₂ is stiffer than that of LaRh₂.

The Zener anisotropy factor *A* which provides a measure of degree of elastic anisotropy in solid [31] materials is obtained by using the following equation-

$$A = \frac{2C_{44}}{(C_{11} - C_{12})} \tag{8}$$

For an isotropic crystal the value of A is 1 and for anisotropic crystal the values of A are either smaller or greater than unity. From Table 2 we see that for both of compounds the values of A are greater than unity indicating that these compounds are weakly anisotropic.

 $C_{12} - C_{44}$ is defined as the Cauchy pressure and is used to illustrate the angular nature of atomic bonding [32]. For metallic compounds the value of Cauchy pressure is positive and for nonmetallic compounds the value of the Cauchy pressure is negative [33]. As shown in Table 2 both of compounds have positive value of Cauchy pressure indicating that both

compounds have metallic behaviors. This result is completely satisfying the result having from the analysis of electronic band structures of these compounds discussed in section C.

The Pugh's ductility index (B/G) is one of the most extensively used malleability indicators of materials [34]. To distinguish the ductile and brittle material the critical value of B/G is 1.75. The material will behave in a brittle manner if B/G < 1.75 and the material perform as ductile if B/G > 1.75. For both of compounds the calculated values are greater than 1.75 (shown in Table 2) indicates that they behave ductile manner.

The Poisson's ratio is a useful index to comprehend the nature of bonding force in a crystal. For covalent crystal v = 0.1 whereas for ionic crystal v = 0.25. The value from 0.25 to 0.5 implies the force exists in a solid is central [35]. From Table 2, we notice that the value of v for both the compounds lie between the ranges of 0.25 to 0.5 indicating the existence of central force in both intermetallics at ambient condition.

C. Electronic properties and chemical bonding

The electronic properties such as electronic band structure, partial density of state (PDOS), total density of state (TDOS) and total charge density of HRh₂ have been calculated and discussed in this section. The electronic band structure of a material provides information about the material to be conductor, non-conductor and insulator. The partial and total density of state also provide information about the bonding characteristics and number of states at occupied energy level in statistical and solid state physics [36]. The electronic band structure, partial density of state and total density of state are shown in Fig. 2 and Fig. 3 respectively. From band structure diagram (Fig. 2), we see that the valance bands and conduction bands overlap with each other at Fermi level which indicates that both the materials possess metallic characteristics. It can be noted from Fig. 2 that for both phases GGA and LDA approximation exhibits nearly similar result. Though, a slight variation is appeared due to different calculation method.

From Fig. 3 one can notice that in valence band the dominant feature is observed for Ca-4s and Rh-4d states for CaRh₂ intermetallic. In case of LaRh₂ La-5d and Rh-4d states dominate more in the valence band. We found similar trend between the result having from GGA and LDA approximation. The conduction band of CaRh₂ mostly consists of Rh-4d orbital. Though, in case of LaRh₂ we observe the domination of both La-5d and Rh-4d orbital in the

conduction band. However at Fermi level Rh-4d state contributes more for both the materials. Though, in case of LaRh₂ some contribution at Fermi level comes from La-5d state. The metallic nature of both Laves phases emerges from Rh metal with slight contribution from constituent atom. The computed density of states at Fermi level for CaRh₂ is 5.29 states/eV and for LaRh₂ is 3.10 states/eV.

For further analyzing the chemical bonding properties of these two laves phase the total charge density is calculated and represented in Fig. 4. The total charge density of both the compounds is calculated for (001) crystallographic plane. From Fig. 4(a) we observe no overlapping of charge distribution between Ca and Rh atoms implying the ionic nature of Ca-Rh bond. Similar effect is observed for La-Rh bond in LaRh₂ as shown in Fig. 4(b). We also calculated the Mulliken atomic populations for both phase [37]. Population of Rh-Rh bond is negative for both intermetallics indicating the existence of ionic nature of this bond [38]. The ionic characteristics are a result of the metallic characteristics [39] implying the metallic nature of Rh-Rh bonds in both laves phase. Therefore, we can conclude that both the intermetallics might be explained as a mixture of ionic and metallic bonds.

D. Optical properties

The detailed studies of optical properties of compounds are crucial which can find potential application in semiconductor and solar cell industry. The materials which possess good optical properties have huge application in photoelectron devices. The optical properties of CaRh₂ and LaRh₂ Laves phase compounds are investigated by using the dielectric function $\varepsilon(\omega) = \varepsilon_1(\omega) + i\varepsilon_2(\omega)$ where the imaginary part of dielectric function $\varepsilon_2(\omega)$ is obtained from the momentum matrix elements between the occupied and the unoccupied electronic state by using the following equation [17];

$$\varepsilon_2(\omega) = \frac{2e^2\pi}{\Omega\varepsilon_0} \sum_{k,\nu,c} |\psi_k^c| u.r |\psi_k^\nu|^2 \,\delta(E_k^c - E_k^\nu - E) \tag{9}$$

Where, u is a vector which defining the polarization of incident electric field, e is the electronic charge, ω is the light frequency, ψ_k^c and ψ_k^v are the conduction and valance band wave function. The real part $\varepsilon_1(\omega)$ of the dielectric function can be obtained from the imaginary part by using the Kramers-Kronig transform. The other optical properties, such as refractive index, conductivity, optical reflectivity, absorption coefficient and loss-function are also obtained from the value of $\varepsilon(\omega)$ by using the equations given in ref. [17].

The calculated optical functions of HRh₂ as a function of photon energy up to 40 eV toward the [100] and [001] polarization vector using both GGA and LDA approximation are illustrated in Fig. 5 and Fig. 6. Fig. 5(a) and Fig. 6(a) illustrates the reflectivity spectra of CaRh₂ and LaRh₂ intermetallics as a function of photon energy. One can see that the reflectivity is 0.70-0.65 in the infrared region (1.24 meV-1.7 eV) for CaRh₂ and 0.69-0.64 for LaRh₂ phase. Reflectivity increases in the visible part of the spectrum and then drops sharply and becomes zero in the ultraviolet region with some peaks for both the compounds. The maximum value of the reflectivity is 0.97 for CaRh₂ and exactly 1.0 for LaRh₂ compound. Fig. 5(b) and Fig. 6(b) illustrates the absorption coefficient of CaRh₂ and LaRh₂ intermetallics. Absorption coefficient implies how far light of particular energy can enter into a compound before being completely absorbed. We observe three peak with the highest peak located at 27 eV for CaRh₂ and 19 eV in case of LaRh₂ compound implying good absorption coefficient in the ultraviolet region. The peaks shift to high energy region when La is replaced by Ca in HRh₂ structure. The real part of refractive index is shown in Fig. 5(c) and Fig. 6(c) for CaRh₂ and LaRh₂ intermetallics respectively. It denotes the phase velocity of wave. For both compounds the value of *n* decreases with the increase in photon energy. Fig. 5(d) and Fig. 6(d) represents the imaginary part of refractive index of $CaRh_2$ and $LaRh_2$ intermetallics. It denotes the absorption loss of electromagnetic wave when propagates into a medium. Except some variation in the peak position we found similar trend between the spectrums of both the phase. The real and imaginary part of the dielectric function for CaRh₂ and LaRh₂ Laves phase compounds are shown in Fig. 5(e), Fig. 5(f) and Fig. 6(e), Fig. 6(f) respectively. The response of a compound to the incident electromagnetic wave is characterized by the dielectric function. We observe no peak in the real part of dielectric function for both the compounds whereas some minor peaks are found in the imaginary part of the dielectric function. The value of imaginary dielectric constant ε_2 becomes zero at about 9 eV and 10 eV for CaRh₂ and LaRh₂ intermetallics respectively. These values indicate that the corresponding compound will be transparent above the corresponding energy values [40]. Non zero value of ε_2 from 0-9 eV for CaRh₂ and 0-10 eV for LaRh₂ implying that absorption occurs in these energy region. The static value of dielectric constant for CaRh₂ and LaRh₂ intermetallics are 58 and 35 respectively indicating that CaRh₂ is a good dielectric material than LaRh₂. Fig. 5(g) and Fig. 6(g) illustrates the conductivity spectra of CaRh₂ and LaRh₂ intermetallics as a function of photon energy. For both the compounds photoconductivity starts from zero photon energy implying the metallic nature of CaRh₂ and LaRh₂

intermetallics. Fig. 5(h) and Fig. 6(h) represents the energy loss spectra of $CaRh_2$ and $LaRh_2$ intermetallics. We observe single peak at around 12 eV for $CaRh_2$ and 13 eV for $LaRh_2$ intermetallic. Though, GGA and LDA results show slight variation. These peaks are related to the rapid demission in the reflectance of the corresponding compound.

IV. Conclusions

In summary, in this letter first-principle simulations based on DFT have been used to predict the detailed physical properties of two Laves phase compounds CaRh₂ and LaRh₂. The present study predicts the metallic nature of these two intermetallics. The study of elastic constants ensures the mechanical stability of the two phases. Both the compounds are stiff and CaRh₂ is stiffer than that of LaRh₂. The value of Zener anisotropy factor shows that both the intermetallics are anisotropic in nature. The analysis of Pugh's ratio shows the ductile nature of both the phases. The study of DOS exhibits that most of the contribution originates from Rh-4d states at Fermi level. The study of bonding characteristics reveals the existence of ionic and metallic bonds in both intermetallics. Both the compounds exhibit rather good optical characteristics. We expect the present study will help to consider these two Laves phase compounds for many technological applications in future.

Acknowledgement

We would like to thank Department of Physics, Pabna University of Science and Technology, Bangladesh, for the laboratory support.

Thoma DJ, Chu F, Peralta P, Kotula PG, Chen KC, Mitchell TE. Elastic and mechanical properties of Nb(Cr, V)2 C15 Laves phases. Materials Science and Engineering A 1997;239, 240:251-9.

^[2] Klein BM, Pickett WE, Papaconstantopoulos DA, Boyer LL. Electronic structure, superconductivity, and magnetism in the C15 compounds ZrV₂, ZrFe₂, and ZrCo₂. Physical Review B 1983;27:6721-31.

^[3] Keitz VA, Sauthoff G. Laves phases for high temperatures e part II: stability and mechanical properties. Intermetallics 2002;10:497-510.

- [4] Okaniwa H, Shindo D, Yoshida M, Takasugi T. Determination of site occupancy of additives X (X=V, Mo, W and Ti) in the NbeCreX Laves phase by ALCHEMI. Acta Materialia 1999;47:1987-92.
- [5] Ö. Rapp, J. Invarsson, and T. Claeson. "Search for superconductivity in Laves phase compounds." *Physics Letters A* 50.3 (1974): 159-160.
- [6] Rahaman, Md Zahidur, and Md Atikur Rahman. "Novel Laves phase superconductor NbBe₂: A theoretical investigation." *Computational Condensed Matter* 8 (2016): 7-13.
- [7] Ohba T, Kitano Y, Komura Y. The charge-density study of the Laves phases, MgZn₂ and MgCu₂. Acta Crystallographica C 1984;40:1-5.
- [8] Smith JF, Ogren JR. Electrical properties and thermal expansion of the Laves Phases, CaMg₂ and MgCu₂. Journal of Applied Physics 1958;29:1523-5
- [9] Zhang H, Shang SL, Saal JE, et al. Enthalpies of formation of magnesium compounds from first-principles calculation. Intermetallics 2009;17:878e85.
- [10] E. Deligoz, K. Colakoglu, H. Ozisik, Y.O. Cifti, Comput. Mater. Sci. 68 (2013) 27e31.
- [11] E. Deligoz, H. Ozisik, K. Colakoglu, Philos. Mag. 94 (13) (2014) 1379-1392.
- [12] Wood, ELIZABETH A., and VERA B. Compton. "Laves-phase compounds of alkaline earths and noble metals." *Acta Crystallographica* 11.6 (1958): 429-433.
- [13] Edwards, A. R. "The lattice dimensions of the AB₂ Laves phases." *Metallurgical and Materials Transactions B* 3.6 (1972): 1365-1372.
- [14] Pauline, S., et al. "Electronic structure and properties of the laves phase compounds YRh₂ and LaRh₂." *Solid state communications* 83.3 (1992): 235-240.
- [15] Segall MD, Lindan PJD, Probert MJ, Pickard CJ, et al. First-principles simulation: ideas, illustrations and the CASTEP code. Journal of Physics: Condensed Matter 2002;14:2717-44.
- [16] S.J. Clark, M.D. Segall, C.J. Pickard, P.J. Hasnip, M.J. Probert, K. Refson, M.C. Payne, Z.Kristallogr.220(2005)567–570.
- [17] Materials Studio CASTEP manual_Accelrys, 2010. pp. 261–262. http://www.tcm.phy.cam.ac.uk/castep/documentation/WebHelp/CASTEP.html>.
- [18] P.Hohenberg, W.Kohn, Phys. Rev. 136(1964) B864–B871.
- [19] J.P. Perdew, A. Ruzsinszky, G.I. Csonka, O.A. Vydrov, G.E. Scuseria, L.A. Constantin, X. Zhou,K.Burke,Phys.Rev.Lett.100(2008)136406–136409.
- [20] J.P. Perdew, A. Ruzsinszky, G.I. Csonka, O.A. Vydrov, G.E. Scuseria, L.A. Constantin, X. Zhou, K. Burke, Phys. Rev. Lett. 100 (2008) 136406.
- [21] H. J. Monkhorst and J. D. Pack, Phys. Rev. B 13, 5188 (1976).
- [22] B. G. Pfrommer, M. Cote, S. G. Louie, and M. L. Cohen, J. Comput. Phys. 131, 233 (1997).
- [23] Fan CZ, Zeng SY, Li LX, Zhan ZJ, Liu RP, et al. Potential superhard osmium dinitride with fluorite and pyrite structure: first-principles calculations. Physical Review B

2006;74:125118-23.

- [24] R. Golesorkhtabar, P. Pavone, J. Spitaler, P. Puschnig and C. Draxl, "*ElaStic: A Tool for Calculating Second-Order Elastic Constants from First-Principles*", Computer Physics Communication, Vol. 184, pp. 1861 1873, 2013.
- [25] H. Koc, A.M. Mamedov, E. Deligoz and H. Ozisik, "First Principles Prediction on the Elastic, Electronic, and Optical Properties of Sb2S3 And Sb2Se3 Compounds", Solid State Sciences, Vol. 14, pp. 1211 – 1220, 2012.
- [26] S. Boucetta ^a,*, F. Zegrar ^b, Journal of Magnesium and Alloys 1 (2013) 128e133.
- [27] J.F. Nye, Proprie te's Physiques des Mate riaux, Dunod, Paris, 1961.
- [28] Hill R. The elastic behaviour of a crystalline aggregate. Proceedings of the Physical Society A 1952;65:349-54.
- [29] Wu ZJ, Zhao EJ, Xiang HP, Hao XF, Liu XJ, Meng J. Physical Review B 2007;76:054115-29.
- [30] M. Born, in On the Stability of Crystal Lattices. I (Cambridge University Press, 1940), p. 160.
- [31] C. Zener, Elasticity and Anelasticity of Metals, University of Chicago Press, Chicago, 1948.
- [32] Yong Liu, Wen-Cheng Hu, De-jiang Li, Xiao-Qin Zeng, Chun-Shui Xu, Xiang-Jie Yang, Intermetallics, 31 (2012) 257-263.
- [33] S.F. Pugh, Philos. Mag. 45 (1954) 823–843.
- [34] Y. Cao, J.C. Zhu, Y. Liu, Z.S. Nong, Z.H. Lai, Comput. Mater. Sci. 69 (2013) 40.
- [35] B. G. Pfrommer, M. Cot_e, S. G. Louie, and M. L. Cohen, J. Comput. Phys. 131, 233 (1997).
- [36] WC Hu, Y Liu, DJ Li, XQ Zeng, CS Xu First-principles study of structural and electronic properties of C14-type Laves phase Al₂Zr and Al₂Hf, Computational Materials Science, 2014, Elsevier.
- [37] R.S. Mulliken, J. Chem. Phys. 23 (1955) p.1833.
- [38] Segall, M. D.; Shah, R.; Pickard, C. J.; Payne, M. C. Phys. Rev. B, 54, 16317-16320 (1996).
- [39] R.P. Singh, Journal of Magnesium and Alloys 2 (2014) 349-356.
- [40] Rahman, Md Afjalur, Md Zahidur Rahaman, and Md Atikur Rahman. "The structural, elastic, electronic and optical properties of MgCu under pressure: A first-principles study." *International Journal of Modern Physics B* 30.27 (2016): 1650199.

Properties	CaRh	2	LaRh ₂			
	This study	Expt. [12]	This study	Expt. [14]		
a_{θ} (Å)	7.65 ^a , 7.45 ^b	7.525	7.82 ^a , 7.63 ^b	7.64		
$V_{ heta}({ m \AA}^3)$	447.69 ^a , 413.49 ^b	426.10	478.21 ^a , 444.19 ^b	445.94		
B_{θ} (GPa)	120.11 ^a , 135.34 ^b	-	122.54 ^a , 160.32 ^b	-		

Table 1. Structural parameters of $CaRh_2$ and $LaRh_2$ intermetallics.

(GGA)^a, (LDA)^b

Table 2. The independent elastic constants C_{ij} (GPa), Cauchy pressure ($C_{12} - C_{44}$), bulk modulus *B* (GPa), shear modulus *G* (GPa), Young's modulus *Y* (GPa), *B/G* values, Poisson's ratio *v* and anisotropy factor *A* of Laves phase CaRh₂ and LaRh₂.

Compou	inds	<i>C</i> ₁₁	<i>C</i> ₁₂	<i>C</i> ₄₄	C_{12} - C_{44}	В	G	Y	B/G	v	A
CaRh ₂	GGA	175	99	64	35	124.33	51.93	135.75	2.39	0.317	1.68
	LDA	209	121	76	45	150.33	61.04	161.29	2.46	0.321	1.727
LaRh ₂	GGA	157	93	65	28	114.33	48.91	128.42	2.34	0.313	1.383
	LDA	206	127	73	54	153.33	57.21	152.65	2.68	0.334	1.484

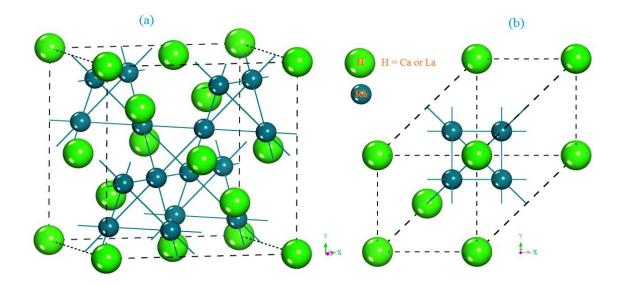


Fig. 1. Crystal structures of HRh_2 (H = Ca or La). (a) conventional unit cell and (b) primitive cell.

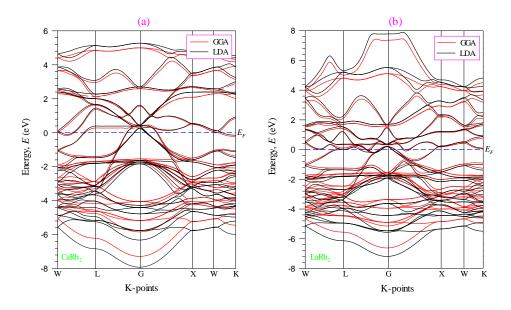


Fig. 2. Electronic band structures of HRh_2 (H = Ca or La).

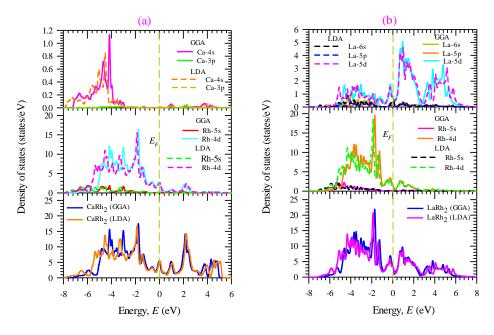


Fig. 3. Total and partial density of states of HRh_2 (H = Ca or La).

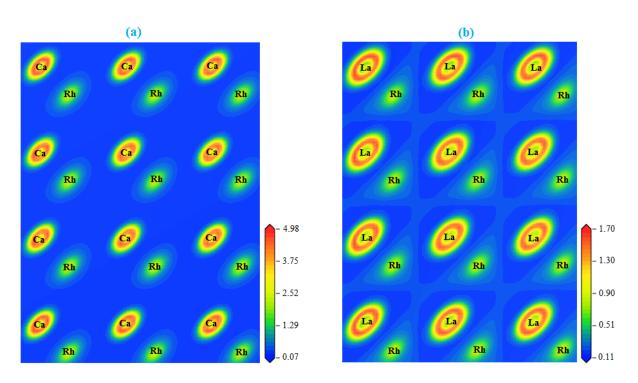


Fig. 4. Total charge density of HRh_2 (H = Ca or La). (a) for CaRh₂ (b) for LaRh₂

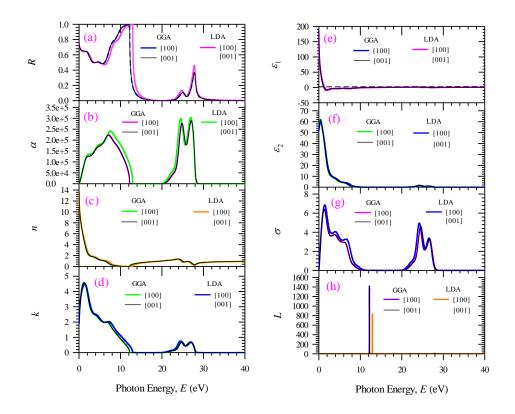


Fig. 5. The optical functions (a) reflectivity, (b) absorption coefficient, (c) real part of refractive index, (d) imaginary part of refractive index, (e) real part of dielectric function, (f) imaginary part of dielectric function (g) conductivity, and (h) loss function of $CaRh_2$ Laves phase for polarization vector [100] and [001].

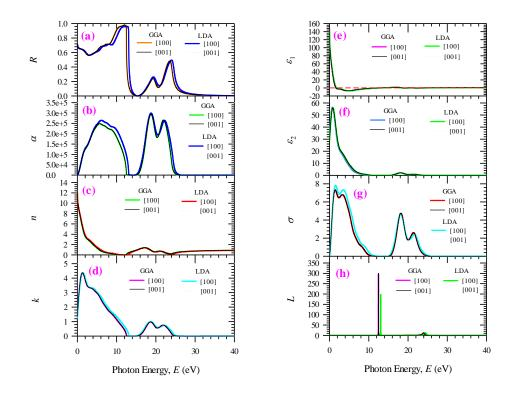


Fig. 6. The optical functions (a) reflectivity, (b) absorption coefficient, (c) real part of refractive index, (d) imaginary part of refractive index, (e) real part of dielectric function, (f) imaginary part of dielectric function (g) conductivity, and (h) loss function of LaRh₂ Laves phase for polarization vector [100] and [001].