LANGUAGE MODELING WITH HIGHWAY LSTM

Gakuto Kurata¹, Bhuvana Ramabhadran², George Saon², Abhinav Sethy²

IBM Research AI

gakuto@jp.ibm.com, {bhuvana,gsaon,asethy}@us.ibm.com

ABSTRACT

Language models (LMs) based on Long Short Term Memory (LSTM) have shown good gains in many automatic speech recognition tasks. In this paper, we extend an LSTM by adding highway networks inside an LSTM and use the resulting Highway LSTM (HW-LSTM) model for language modeling. The added highway networks increase the depth in the time dimension. Since a typical LSTM has two internal states, a memory cell and a hidden state, we compare various types of HW-LSTM by adding highway networks onto the memory cell and/or the hidden state. Experimental results on English broadcast news and conversational telephone speech recognition show that the proposed HW-LSTM LM improves speech recognition accuracy on top of a strong LSTM LM baseline. We report 5.1% and 9.9% on the Switchboard and CallHome subsets of the Hub5 2000 evaluation, which reaches the best performance numbers reported on these tasks to date.

Index Terms— Language Model, Highway Network, Long Short Term Memory, Conversational Telephone Speech Recognition

1. INTRODUCTION

Deep learning based approaches, especially recurrent neural networks and their variants, have been one of the hottest topics in language modeling research for the past few years. Long Short Term Memory (LSTM) based recurrent language models (LMs) have shown significant perplexity gains on well established benchmarks such as the Penn Tree Bank [1] and the more recent One Billion corpus [2]. These results validate the potential of deep learning and recurrent models as being key to further progress in the field of language modeling. Since LMs are one of the core components of natural language processing (NLP) tasks such as automatic speech recognition (ASR) and Machine Translation (MT), improved language modeling techniques have sometimes translated to improvements in overall system performance for these tasks [3, 4, 5].

Enhancements of recurrent neural networks such as deep transition networks, recurrent highway networks, and fastslow recurrent neural networks that add non-linear transformations in the time dimension have shown superior performance especially in NLP tasks [6, 7, 8]. Inspired by these ideas, we extend LSTMs by adding highway networks inside LSTMs and we call the resulting model *Highway LSTM (HW-LSTM)*. The added highway networks further strengthen the LSTM capability of handling long-range dependencies. To the best of our knowledge, this is the first research that uses *HW-LSTM* for language modeling in the context of a state-ofthe-art speech recognition task.

In this paper, we present extensive empirical results showing the advantage of *HW-LSTM* LMs on state-of-the-art broadcast news and conversational ASR systems built on publicly available data. We compare multiple variants of *HW-LSTM* LMs and analyze the configuration that achieves better perplexity and speech recognition accuracy. We also present a training procedure of a *HW-LSTM* LM initialized with a regular LSTM LM. Our results also show that the regular LSTM LM and the proposed *HW-LSTM* LMs are complementary and can be combined to obtain further gains. The proposed methods were instrumental in reaching the current best reported accuracy on the widely-cited Switchboard (SWB) [9] and CallHome (CH) [10, 11] subsets of the NIST Hub5 2000 evaluation testset.

Our paper has three main contributions:

- a novel language modeling technique with HW-LSTM,
- a training procedure of *HW-LSTM* LMs initialized with regular LSTM LMs, and
- the impact of the above proposed methods in stateof-the-art ASR tasks with publicly available broadcast news and conversational telephone speech data.

This paper is organized as follows. We summarize related work in Section 2 and detail our proposed language modeling with *HW-LSTM* in Section 3. Next, we confirm the advantage of *HW-LSTM* LMs through a wide range of speech recognition experiments in Section 4. Finally, we conclude this paper in Section 5.

¹IBM Research - Tokyo, Japan

²IBM T.J. Watson Research Center, USA

2. RELATED WORK

In this section, we summarize related work that serves as a basis for our proposed method which is described in Section 3.

2.1. Highway Networks

Highway networks make it easy to train very deep neural networks [12]. The input x is transformed to output y by a highway network with information flows being controlled by transformation gate g_T and carry gate g_C as follows:

$$g_T = \operatorname{sigm}(W_T x + b_T)$$

$$g_C = \operatorname{sigm}(W_C x + b_C)$$

$$y = x \odot g_C + \operatorname{tanh}(W x + b) \odot g_T$$

 W_T and b_T are the weight matrix and bias vector for the transform gate. W_C and b_C are the weight matrix and bias vector for the carry gate. W and b are the weight matrix and bias vector and non-linearity other than tanh can be used here. Highway networks have been showing strong performance in various applications including language modeling [13], image classification [14], to name a few.

2.2. Recurrent Highway Networks

A typical Recurrent Neural Network (RNN) has one nonlinear transformation from a hidden state h_{t-1} to the next hidden state h_t given by:

$$h_t = \tanh(W_x x_t + W_h h_{t-1} + b)$$

 x_t is the input to the RNN at time step t, W_* are the weight matrices, and b is the bias vector. A Recurrent Highway Network (RHN) was recently proposed by combining RNN and highway network [7]. An RHN applies multiple layers of highway networks when transforming h_{t-1} to h_t . Multiple layers of highway networks serve as a "memory".

2.3. LSTM

An LSTM is a specific architecture of an RNN which avoids the vanishing (or exploding) gradient problem and is easier to train thanks to its internal memory cells and gates. After exploring a few variants of LSTM architectures, we settled on the architecture specified below, which is similar to the architectures of [15, 16] illustrated in Figure 1.

$$i_t = \tanh(W_{xi}x_t + W_{hi}h_{t-1} + b_i)$$

$$j_t = \operatorname{sigm}(W_{xj}x_t + W_{hj}h_{t-1} + b_j)$$

$$f_t = \operatorname{sigm}(W_{xf}x_t + W_{hf}h_{t-1} + b_f)$$

$$o_t = \operatorname{sigm}(W_{xo}x_t + W_{ho}h_{t-1} + b_o)$$

$$c_t = c_{t-1} \odot f_t + i_t \odot j_t$$

$$h_t = \tanh(c_t) \odot o_t$$

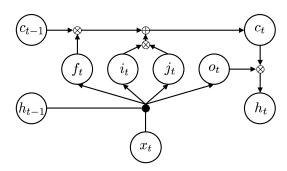


Fig. 1. Regular LSTM architecture [16].

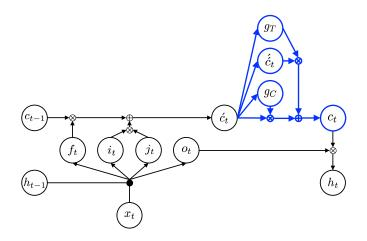


Fig. 2. HW-LSTM-C: One layer highway network transforms regular LSTM cell \dot{c}_t to c_t and hidden state h_t is calculated on top of transformed memory cell c_t .

 x_t is the input to the LSTM at time step t, W_* are the weight matrices, and b_* are the bias vectors. \odot denotes an elementwise product. c_t and h_t represent the memory cell vector and the hidden vector at time step t. Note that this LSTM does not have peephole connections.

3. HIGHWAY LSTM

Inspired by the improved performance achieved by adding multiple layers of highway networks to regular RNNs, we propose *Highway LSTM (HW-LSTM)* in this paper. We also introduce a suitable training procedure for *HW-LSTM*.

3.1. Variants of Highway LSTM

Unlike a regular RNN, an LSTM has two internal states, memory cell c and hidden state h. We explore three variants, *HW-LSTM-C*, *HW-LSTM-H*, and *HW-LSTM-CH*, which differ in whether the highway network is added to c and/or h as below:

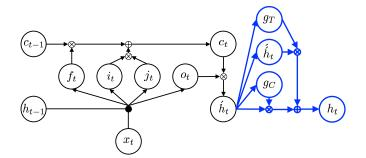


Fig. 3. HW-LSTM-H: One layer highway network transforms the hidden state of regular LSTM h_t to h_t .

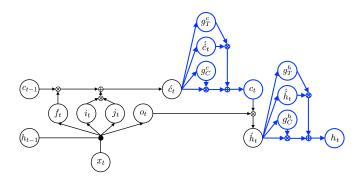


Fig. 4. HW-LSTM-CH: One layer highway network transforms regular LSTM cell c_t to c_t and hidden state h_t is calculated on top of transformed memory cell c_t . Another highway network transforms h_t to h_t .

HW-LSTM-C *HW-LSTM-C* adds a highway network on top of the memory cell as shown in Figure 2. Different from a regular LSTM described in Section 2.3, c and h are calculated as follows:

$$\begin{aligned} \dot{c}_t &= c_{t-1} \odot f_t + i_t \odot j_t \\ g_T &= \operatorname{sigm}(W_T \dot{c}_t + b_T) \\ g_C &= \operatorname{sigm}(W_C \dot{c}_t + b_C) \\ \dot{c}_t &= \operatorname{tanh}(W \dot{c}_t + b) \\ c_t &= \dot{c}_t \odot g_C + \dot{c}_t \odot g_T \\ h_t &= \operatorname{tanh}(c_t) \odot o_t \end{aligned}$$

HW-LSTM-H HW-LSTM-H adds a highway network on top of the hidden state as in Figure 3. Only the calculation of h is different from a regular LSTM as below:

$$\begin{split} & \acute{h}_t &= \ \tanh(c_t) \odot o_t \\ & g_T &= \ \mathrm{sigm}(W_T \acute{h}_t + b_T) \\ & g_C &= \ \mathrm{sigm}(W_C \acute{h}_t + b_C) \\ & \acute{h}_t &= \ \tanh(W \acute{h}_t + b) \\ & h_t &= \ \acute{h}_t \odot g_C + \acute{h}_t \odot g_T \end{split}$$

HW-LSTM-CH *HW-LSTM-CH* adds highway networks on top of both the memory cell and the hidden state as shown in Figure 4.

$$\begin{split} \dot{c}_t &= c_{t-1} \odot f_t + i_t \odot j_t \\ g_T^c &= \operatorname{sigm}(W_T^c \dot{c}_t + b_T^c) \\ g_C^c &= \operatorname{sigm}(W_C^c \dot{c}_t + b_C^c) \\ \dot{\dot{c}}_t &= \operatorname{tanh}(W_c \dot{c}_t + b_c) \\ c_t &= \dot{c}_t \odot g_C^c + \dot{\dot{c}}_t \odot g_T^c \\ \dot{h}_t &= \operatorname{tanh}(c_t) \odot o_t \\ g_T^h &= \operatorname{sigm}(W_T^h \dot{h}_t + b_T^h) \\ g_C^h &= \operatorname{sigm}(W_C^h \dot{h}_t + b_C^h) \\ \dot{\dot{h}}_t &= \operatorname{tanh}(W_h \dot{h}_t + b_h) \\ h_t &= \dot{h}_t \odot g_C^h + \dot{\dot{h}}_t \odot g_T^h \end{split}$$

In the above explanation, for simplicity, the number of highway network layers was set to one. We define the number of highway layers as depth. Same as described in deep transition networks and recurrent highway networks [6, 7], we can increase the depth in *HW-LSTM* by stacking highway network layers inside the LSTM.

In order to reduce the number of parameters in *HW*-*LSTM*-*C* and *HW*-*LSTM*-*H*, we simplified the carry gate to $g_C = 1 - g_T$ as in the original paper [12]. For *HW*-*LSTM*-*CH*, both carry gates are set $g_C^c = 1 - g_T^c$ and $g_C^h = 1 - g_T^h$.

3.2. Training Procedure of Highway LSTM

Due to the additional highway networks, the training of *HW*-*LSTM* LMs is slower than for regular LSTM LMs. To mitigate this, we can: (1) train the regular LSTM LM, (2) convert it to *HW*-*LSTM* by adding highway networks, and (3) conduct additional training of *HW*-*LSTM* LM that is converted from the regular LSTM LM. In other words, *HW*-*LSTM* LM is initialized with the trained regular LSTM LM. To smoothly convert the regular LSTM LM to the *HW*-*LSTM* LM, we set the bias term for the transformation gate to a negative value, say -3, so that the added highway connection is initially biased toward carry behavior, which means that the behavior of the converted *HW*-*LSTM* LM is almost the same as the regular LSTM LM. Next, we conduct the additional training of *HW*-*LSTM* LM.

In LM training, it is common to have a two-stage training procedure where the first stage uses a large generic corpus and the second stage uses a small specific target-domain corpus. Our proposed procedure fits this type of two-stage training.

4. EXPERIMENTS

We compare the three *HW-LSTM* variants, *HW-LSTM-C*, *HW-LSTM-H*, and *HW-LSTM-CH*. In a first set of experiments, we

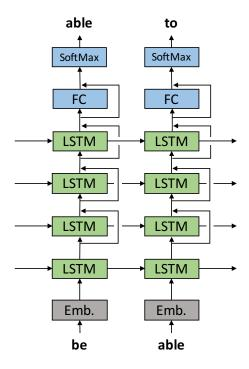


Fig. 5. Baseline LSTM LM. "Emb." and "FC" indicate word embeddings and fully connected layer.

use English broadcast news data for this comparison and report perplexity and speech recognition accuracy. Then we conduct experiments with English conversational telephone speech data and compare the speech recognition accuracy with the strong LSTM baseline. For speech recognition experiments, we generated N-best lists from lattices produced by the baseline system for each task and rescored them with the baseline LSTM and/or the *HW-LSTM* LMs. The evaluation metric for speech recognition accuracy was Word Error Rate (WER). LM probabilities were linearly interpolated and the interpolation weights of LMs were estimated using the heldout data.

4.1. Baseline LSTM

Our baseline LSTM LM consists of one word-embeddings layer, four LSTM layers, one fully-connected layer, and one softmax layer, as described in Figure 5. The second to fourth LSTM layers and the fully-connected layer allow residual connections [17]. Dropout is applied to the vertical dimension only and not applied to the time dimension [1]. This model minimizes the standard cross-entropy objective during training. The competitiveness of this baseline LSTM LM is detailed in Section 4.4

To investigate the advantage of HW-LSTM LMs, we replaced the LSTM with the HW-LSTM (HW-LSTM-C, HW-

Table 1. Perplexity on broadcast news with various LMs.

	Perplexity
<i>n</i> -gram	123
model-M [29]	121
Baseline LSTM	114
HW-LSTM-C	115
HW-LSTM-H	102
HW-LSTM-CH	102

LSTM-H, or *HW-LSTM-CH*). The rest of the topology is same as the baseline LSTM LM.

4.2. Network configuration and hyper-parameters

The baseline LSTM LM uses word embeddings of dimension 256 and 1,024 units in each hidden layer. The fully connected layer uses a gated linear unit [18] and the network is trained with a dropout rate of 0.5.

We used Adam [19] to control the learning rate in an adaptive way and introduced a layer normalization to achieve stable training for deep LSTM [20]. In addition to the initial learning rate of 0.001 that is suggested in the original Adam paper [19], we tried 0.1 and 0.01.

4.3. Broadcast news

Broadcast news evaluation results were reported on the Defense Advanced Research Projects Agency (DARPA) Effective Affordable Reusable Speech-to-Text (EARS) RT'04 test set which contains approximately 4 hours of data. We used two types of acoustic models. The first model is a discriminatively-trained, speaker-adaptive Gaussian Mixture Model (GMM) acoustic model (AM) trained on 430 hours of broadcast news audio [21]. The second model is a Convolutional Neural Net (CNN) acoustic model trained on 2,000 hours of broadcast news, meeting, and dictation data with noise based data augmentation. The CNN-based AM was first trained with cross-entropy training [22] and then with Hessian-free state-level Minimum Bayes Risk (sMBR) sequence training [23, 24].

We trained a conventional word 4-gram model using a total of 350M words from multiple sources [25] with a vocabulary size of 84K words. To compare the baseline LSTM LM and the three types of the proposed *HW-LSTM* LMs, we used a 12M-word subset of the original 350M-word corpus, as done in [26]. For reference, we also trained model-M from the same training data with the baseline LSTM [27, 28, 29]. The hyper-parameters were optimized on a heldout data set.

Table 1 illustrates the perplexity of these models on the heldout set. The *HW-LSTM-H* and *HW-LSTM-CH* achieved the best perplexity, whereas the *HW-LSTM-C* saw a marginal degradation compared with the baseline LSTM.

	WER [%]			
	GMM AM	CNN AM		
<i>n</i> -gram	13.0	10.9		
<i>n</i> -gram + Baseline LSTM	12.2	10.2		
<i>n</i> -gram				
+ HW-LSTM-C	12.2	10.3		
+ HW-LSTM-H	12.0	10.1		
+ HW-LSTM-CH	12.2	10.1		
<i>n</i> -gram + Baseline LSTM				
+ HW-LSTM-C	12.1	10.1		
+ HW-LSTM-H	12.0	10.0		
+ HW-LSTM-CH	12.1	10.0		

Table 2. Word Error Rate (WER) on broadcast news aftervarious configurations of LM rescoring.

* Bold numbers is the best WER for each AM.

Table 2 illustrates the WER on EARS RT'04 obtained by rescoring N-best lists produced by the two acoustic models. For reference, the first section in Table 2 compares the WER with n-gram LM and the WER after rescoring with the baseline LSTM over the lattices generated with the *n*-gram LM. As can be seen, rescoring with the baseline LSTM LM significantly reduces WER for both the GMM AM and the CNN AM. The second section describes the rescoring results by three types of HW-LSTM LMs over the lattice generated by n-gram. The third section describes the rescoring results by the same HW-LSTM LMs, but after rescoring by the baseline LSTM LM. Comparing the first and the second section, HW-LSTM-H showed better WER than the baseline LSTM both for GMM AM and CNN AM. When looking at the second and third sections, using HW-LSTM-H resulted in the best WER both for GMM AM and CNN AM. While HW-LSTM-H and HW-LSTM-CH had similar perplexity, HW-LSTM-H showed slightly better WER than HW-LSTM-CH. HW-LSTM-H has a smaller number of parameters than HW-LSTM-CH and thus is less prone to overfitting.

In the experiments with English conversational telephone speech recognition described in the next section, we will use the pipeline of using both the baseline LSTM and *HW-LSTM-H* that achieved the best WER in these broadcast news experiments.

4.4. Conversational telephone speech

To confirm the advantage of *HW-LSTM*, we conducted experiments with a wide range of conversational telephone speech recognition test sets, including SWB and CH subsets of the NIST Hub5 2000 evaluation data set and also the RT'02, RT'03, RT'04, and DEV'04f test sets of DARPA-sponsored Rich Transcription evaluation. Statistics of these six data sets are described in Table 3.

 Table 3. Discription for test sets for English conversational telephone speech.

<u>enephone spr</u>	Duration	# speakers	# words	
SWB	2.1h	40	21.4K	
СН	1.6h	40	21.6K	
RT'02	6.4h	120	64.0K	
RT'03	7.2h	144	76.0K	
RT'04	3.4h	72	36.7K	
DEV'04f	3.2h	72	37.8K	

The acoustic model uses an LSTM and a ResNet [17] whose posterior probabilities are combined during decoding [10].

The baseline LSTM LM and the *HW-LSTM-H* LMs were built with a vocabulary of 85K words. In the first pass, the LMs were trained with the corpus of 560M words consisting of publicly available text data from LDC, including Switchboard, Fisher, Gigaword, and Broadcast News and Conversations. In a second pass, this model was refined further with just the acoustic transcripts (approximately, 24M words) corresponding to the 1,975 hour audio data used to train the acoustic models [3]. The hyper-parameter was optimized on a heldout data set.

We tried *HW-LSTM-H* LMs with different depths from 1 to 7. Training of *HW-LSTM-H* LMs is slower than that of the baseline LSTM LMs because of their additional highway connections. Thus, we used the training procedure introduced in Section 3.2. In the first pass with larger corpora, we trained the baseline LSTM LM. Then we added the highway connections to the trained baseline LSTM LM to compose the *HW-LSTM-H*. To smoothly convert the baseline LSTM LM to the *HW-LSTM-H* LM, we set the bias term for the transformation gate to a negative value, -3, so that the added highway connection was initially biased toward carry behavior which means that the behavior of the composed *HW-LSTM-H* LM was almost the same with that of the trained baseline LSTM LM. Then we conducted the second pass to further train *HW-LSTM-H* LM by only using the acoustic transcripts.

Again, the interpolation weights when interpolating the baseline LSTM LM and the *HW-LSTM-H* LMs with different depths were optimized on a heldout data set.

The WERs on the six test sets are tabulated in Table 4. The first section shows the reference from previous papers [10, 11]. In the case of "*n*-gram + model-M", lattices were generated using an *n*-gram LM and rescored with model-M [27, 28, 30]. "*n*-gram + model-M + 4 LSTM + CNN" line indicates the previously reported results [10] that achieved the state-of-the-art WER in the SWB and CH test sets.

The second section of "n-gram + model-M + Baseline LSTM" is the baseline in this paper. n-gram and model-M are identical with the ones in the first section, however, our

		1	1		0		
	WER [%]						
	SWB	CH	RT'02	RT'03	RT'04	DEV'04f	
<i>n</i> -gram + model-M [10]	6.1	11.2	9.4	9.4	9.0	8.8	
<i>n</i> -gram + model-M + 4 LSTM + CNN [10, 11]	5.5	10.3	8.3	8.3	8.0	8.0	
<i>n</i> -gram + model-M + Baseline LSTM	5.4	10.1	8.4	8.3	8.0	8.1	
<i>n</i> -gram + model-M + Baseline LSTM							
+ HW-LSTM-H (d=1)	5.3	10.1	8.3	8.3	8.0	8.1	
+ HW-LSTM-H (d=2)	5.3	10.1	8.2	8.2	7.9	7.9	
+ HW-LSTM-H ($d=3$)	5.3	10.0	8.1	8.2	7.8	7.9	
+ HW-LSTM-H ($d=4$)	5.3	10.0	8.1	8.2	7.8	7.9	
+ HW-LSTM-H (d=5)	5.3	10.0	8.1	8.2	7.8	7.9	
+ HW-LSTM-H (d=6)	5.3	9.9	8.2	8.1	7.8	7.9	
+ HW-LSTM-H ($d=7$)	5.2	10.0	8.1	8.1	7.8	7.9	
+ Unsupervised LM Adaptation	5.1	9.9	8.2	8.1	7.7	7.7	

Table 4. Word Error Rate (WER) on conversational telephone speech with various LM configurations.

baseline LSTM explained in Section 4.1 has a different architecture from the LSTM in the first section. Note that the WERs obtained in "*n*-gram + model-M + Baseline LSTM" are comparable with the WERs in "*n*-gram + model-M + 4 LSTM + CNN", which indicates that our baseline in this paper is sufficiently competitive.

The third section is our main results and we conducted rescoring by *HW-LSTM-H* LMs over the lattices prepared in the second section ("*n*-gram + model-M + Baseline LSTM"). Here, we incrementally applied the deeper *HW-LSTM-H* as d = 1 to d = 7. Note that d indicates the number of the highway networks in *HW-LSTM-H* and the number of *HW-LSTM-H* layers were kept unchanged to four in all cases. While there are a marginal number of exceptions, adding deeper *HW-LSTM-H* gradually reduces WERs in all test sets. Comparing with our competitive baseline in this paper, after adding *HW-LSTM-H* (d=7), we obtained absolute 0.2%, 0.1%, 0.3%, 0.2%, 0.2%, 0.2% WER reductions respectively for SWB, CH, RT'02, RT'03, RT'04, and DEV'04f test sets.

Finally, in the fourth section, we conducted an unsupervised LM adaptation after rescoring by *HW-LSTM-H* LMs. We started with re-estimation of the interpolation weights using the rescored results for each test set as a heldout set and conducted rescoring again. Then, we adapted the model-M LM trained only from acoustic transcripts with using the rescored results for each test set obtained in the previous step [28]. We rescored the *N*-best lists with the adapted model-M and obtained the final results. After all of unsupervised LM adaptation steps, we reached 5.1% and 9.9% WER for SWB and CH subsets of the Hub5 2000 evaluation.

5. CONCLUSION

In this paper, we proposed a language modeling with using *HW-LSTM* and confirmed its advantage by conducting a range

of speech recognition experiments. While it may appear that the gains are marginal, it is quite significant at these low WER scenarios obtained with strong LMs and is typical when working with very strong baselines (e.g. 0.2% improvement for the SWB subset was statistically significant at $p = 0.03^1$.).

It is noteworthy that 5.1% and 9.9% WER for SWB and CH subsets of the Hub5 2000 evaluation reach the best reported results [9, 10, 11] to date with being achieved by the same system architecture for both tasks. While a wide range of discussion on the human performance of speech recognition is ongoing [3, 9, 10, 32, 33], the achieved WER of 5.1% for the SWB subset is on par with one of the recently estimated human performance for this subset [10].

We conclude:

- Among the three variants of *HW-LSTM*, *HW-LSTM*-*H* that adds highway network to a hidden state inside LSTM is superior to *HW-LSTM-C* and *HW-LSTM-CH*².
- *HW-LSTM-H* LM reduces WER over the strong baseline LSTM LM in English broadcast news and a wide range of conversational telephone speech recognition tasks.
- Baseline LSTM LM and *HW-LSTM-H* are complementary and a combination of them can result in reduction in WER.

6. ACKNOWLEDGMENT

We would like to thank Michael Picheny, Stanley F. Chen, and Hong-Kwang J. Kuo of IBM T.J. Watson Research Center for their valuable comments and supports.

¹Statistical significance was measured by the Matched Pair Sentence Segment test [31] in sc_stats.

²Comparing with a different combination of highway connection and LSTM that uses a different gating mechanism [34] is worth trying.

7. REFERENCES

- Wojciech Zaremba, Ilya Sutskever, and Oriol Vinyals, "Recurrent neural network regularization," arXiv preprint arXiv:1409.2329, 2014.
- [2] Rafal Jozefowicz, Oriol Vinyals, Mike Schuster, Noam Shazeer, and Yonghui Wu, "Exploring the limits of language modeling," *arXiv preprint arXiv:1602.02410*, 2016.
- [3] Wayne Xiong, Jasha Droppo, Xuedong Huang, Frank Seide, Mike Seltzer, Andreas Stolcke, Dong Yu, and Geoffrey Zweig, "Achieving human parity in conversational speech recognition," *arXiv preprint arXiv:1610.05256*, 2016.
- [4] Tomas Mikolov, Martin Karafiát, Lukas Burget, Jan Cernockỳ, and Sanjeev Khudanpur, "Recurrent neural network based language model," in *Proc. INTERSPEECH*, 2010, pp. 1045–1048.
- [5] Michael Auli, Michel Galley, Chris Quirk, and Geoffrey Zweig, "Joint language and translation modeling with recurrent neural networks.," in *Proc. EMNLP*, 2013, pp. 1044–1054.
- [6] Razvan Pascanu, Caglar Gulcehre, Kyunghyun Cho, and Yoshua Bengio, "How to construct deep recurrent neural networks," arXiv preprint arXiv:1312.6026, 2013.
- [7] Julian Georg Zilly, Rupesh Kumar Srivastava, Jan Koutník, and Jürgen Schmidhuber, "Recurrent highway networks," arXiv preprint arXiv:1607.03474, 2016.
- [8] Asier Mujika, Florian Meier, and Angelika Steger, "Fast-slow recurrent neural networks," *arXiv preprint arXiv:1705.08639*, 2017.
- [9] Wayne Xiong, Lingfeng Wu, Fil Alleva, Jasha Droppo, Xuedong Huang, and Andreas Stolcke, "The Microsoft 2017 conversational speech recognition system," *arXiv* preprint arXiv:1708.06073, 2017.
- [10] George Saon, Gakuto Kurata, Tom Sercu, Kartik Audhkhasi, Samuel Thomas, Dimitrios Dimitriadis, Xiaodong Cui, Bhuvana Ramabhadran, Michael Picheny, Lynn-Li Lim, Bergul Roomi, and Phil Hall, "English conversational telephone speech recognition by humans and machines," in *Proc. INTERSPEECH*, 2017, pp. 132–136.
- [11] Gakuto Kurata, Abhinav Sethy, Bhuvana Ramabhadran, and George Saon, "Empirical exploration of novel architectures and objectives for language models," in *Proc. INTERSPEECH*, 2017, pp. 279–283.

- [12] Rupesh Kumar Srivastava, Klaus Greff, and Jürgen Schmidhuber, "Highway networks," *arXiv preprint arXiv:1505.00387*, 2015.
- [13] Yoon Kim, Yacine Jernite, David Sontag, and Alexander M Rush, "Character-aware neural language models," *arXiv preprint arXiv:1508.06615*, 2015.
- [14] Rupesh K Srivastava, Klaus Greff, and Jürgen Schmidhuber, "Training very deep networks," in *Proc. NIPS*, 2015, pp. 2377–2385.
- [15] Alex Graves, "Generating sequences with recurrent neural networks," *arXiv preprint arXiv:1308.0850*, 2013.
- [16] Rafal Jozefowicz, Wojciech Zaremba, and Ilya Sutskever, "An empirical exploration of recurrent network architectures," in *Proc. ICML*, 2015, pp. 2342–2350.
- [17] Kaiming He, Xiangyu Zhang, Shaoqing Ren, and Jian Sun, "Deep residual learning for image recognition," in *Proc. CVPR*, 2016, pp. 770–778.
- [18] Yann N Dauphin, Angela Fan, Michael Auli, and David Grangier, "Language modeling with gated convolutional networks," *arXiv preprint arXiv:1612.08083*, 2016.
- [19] Diederik Kingma and Jimmy Ba, "Adam: A method for stochastic optimization," *arXiv preprint arXiv:1412.6980*, 2014.
- [20] Jimmy Lei Ba, Jamie Ryan Kiros, and Geoffrey E Hinton, "Layer normalization," *arXiv preprint arXiv:1607.06450*, 2016.
- [21] Stanley F. Chen, Brian Kingsbury, Lidia Mangu, Daniel Povey, George Saon, Hagen Soltau, and Geoffrey Zweig, "Advances in speech transcription at IBM under the DARPA EARS program," *IEEE Transactions on Audio, Speech and Language Processing*, vol. 14, pp. 1596–1608, 2006.
- [22] David E Rumelhart, Geoffrey E Hinton, and Ronald J Williams, "Learning representations by backpropagating errors," *Nature*, vol. 323, pp. 533–536, 1986.
- [23] Brian Kingsbury, "Lattice-based optimization of sequence classification criteria for neural-network acoustic modeling," in *Proc. ICASSP*, 2009, pp. 3761–3764.
- [24] Brian Kingsbury, Tara N Sainath, and Hagen Soltau, "Scalable minimum bayes risk training of deep neural network acoustic models using distributed hessian-free optimization.," in *Proc. INTERSPEECH*, 2012.

- [25] Stanley F. Chen and Joshua Goodman, "An empirical study of smoothing techniques for language modeling," *Computer Speech & Language*, vol. 13, no. 4, pp. 359– 393, 1999.
- [26] Ebru Arisoy, Abhinav Sethy, Bhuvana Ramabhadran, and Stanley Chen, "Bidirectional recurrent neural network language models for automatic speech recognition," in *Proc. ICASSP*, 2015, pp. 5421–5425.
- [27] Stanley F. Chen, "Performance prediction for exponential language models," in *Proc. HLT-NAACL*, 2009, pp. 450–458.
- [28] Stanley F. Chen, "Shrinking exponential language models," in *Proc. HLT-NAACL*, 2009, pp. 468–476.
- [29] Stanley F Chen, Lidia Mangu, Bhuvana Ramabhadran, Ruhi Sarikaya, and Abhinav Sethy, "Scaling shrinkage-based language models," *IBM Research Report:RC24970*, 2010.
- [30] George Saon, Tom Sercu, Steven Rennie, and Hong-Kwang J. Kuo, "The IBM 2016 English conversational telephone speech recognition system," in *Proc. INTER-SPEECH*, 2016, pp. 7–11.
- [31] Laurence Gillick and Stephen J Cox, "Some statistical issues in the comparison of speech recognition algorithms," in *Proc. ICASSP*, 1989, pp. 532–535.
- [32] Wayne Xiong, Jasha Droppo, Xuedong Huang, Frank Seide, Mike Seltzer, Andreas Stolcke, Dong Yu, and Geoffrey Zweig, "The Microsoft 2016 conversational speech recognition system," in *Proc. ICASSP*, 2017, pp. 5255–5259.
- [33] Andreas Stolcke and Jasha Droppo, "Comparing human and machine errors in conversational speech transcription," in *Proc. INTERSPEECH*, 2017, pp. 137–141.
- [34] Kazuki Irie, Zoltán Tüske, Tamer Alkhouli, Ralf Schlüter, and Hermann Ney, "LSTM, GRU, highway and a bit of attention: An empirical overview for language modeling in speech recognition," in *Proc. IN-TERSPEECH*, 2016, pp. 3519–3523.