DPC-Net: Deep Pose Correction for Visual Localization

Valentin Peretroukhin¹, and Jonathan Kelly¹

Abstract-We present a novel method to fuse the power of deep networks with the computational efficiency of geometric and probabilistic localization algorithms. In contrast to other methods that completely replace a classical visual estimator with a deep network, we propose an approach that uses a convolutional neural network to learn difficult-to-model corrections to the estimator from ground-truth training data. To this end, we derive a novel loss function for learning SE(3) corrections based on a matrix Lie groups approach, with a natural formulation for balancing translation and rotation errors. We use this loss to train a Deep Pose Correction network (DPC-Net) that predicts corrections for a particular estimator, sensor and environment. Using the KITTI odometry dataset, we demonstrate significant improvements to the accuracy of a computationally-efficient sparse stereo visual odometry pipeline, that render it as accurate as a modern computationally-intensive dense estimator. Further, we show how DPC-Net can be used to mitigate the effect of poorly calibrated lens distortion parameters.

Index Terms—Deep Learning in Robotics and Automation, Localization

I. INTRODUCTION

EEP convolutional neural networks (CNNs) are at the core of many state-of-the-art classification and segmentation algorithms in computer vision [1]. These CNN-based techniques achieve accuracies previously unattainable by classical methods. In mobile robotics and state estimation, however, it remains unclear to what extent these deep architectures can obviate the need for classical geometric modelling. In this work, we focus on visual odometry (VO): the task of computing the egomotion of a camera through an unknown environment with no external positioning sources. Visual localization algorithms like VO can suffer from several systematic error sources that include estimator biases [2], poor calibration, and environmental factors (e.g., a lack of scene texture). While machine learning approaches can be used to better model specific subsystems of a localization pipeline (e.g., the heteroscedastic feature track error covariance modelling of [3]. [4]), much recent work [5]–[9] has been devoted to completely replacing the estimator with a CNN-based system.

We contend that this type of complete replacement places an unnecessary burden on the CNN. Not only must it learn projective geometry, but it must also understand the environment, and account for sensor calibration and noise. Instead, we take inspiration from recent results [10] that demonstrate that

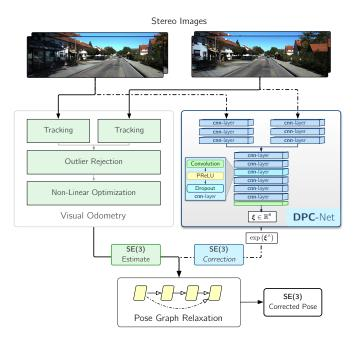


Fig. 1. We propose a Deep Pose Correction network (DPC-Net) that learns SE(3) corrections to classical visual localizers.

CNNs can infer difficult-to-model geometric quantities (e.g., the direction of the sun) to improve an existing localization estimate. In a similar vein, we propose a system (Figure 1) that takes as its starting point an efficient, classical localization algorithm that computes high-rate pose estimates. To it, we add a Deep Pose Correction Network (DPC-Net) that learns low-rate, 'small' *corrections* from training data that we then fuse with the original estimates. DPC-Net does not require any modification to an existing localization pipeline, and can learn to correct multi-faceted errors from estimator bias, sensor mis-calibration or environmental effects.

Although in this work we focus on visual data, the DPC-Net architecture can be readily modified to learn SE(3) corrections for estimators that operate with other sensor modalities (e.g., lidar). For this general task, we derive a pose regression loss function and a closed-form analytic expression for its Jacobian. Our loss permits a network to learn an unconstrained Lie algebra coordinate vector, but derives its Jacobian with respect to SE(3) geodesic distance.

In summary, the main contributions of this work are

- 1) the formulation of a novel deep corrective approach to egomotion estimation,
- 2) a novel cost function for deep SE(3) regression that naturally balances translation and rotation errors, and
- 3) an open-source implementation of DPC-Net in

Manuscript received: September, 10, 2017; Revised November 24, 2017; Accepted November, 8, 2017.

¹Both authors are Terrestrial Autonomous with the Space & Robotic (STARS) laboratory at University Systems the of Studies (UTIAS), Toronto Institute for Aerospace Canada. <firstname>.<lastname>@robotics.utias.utoronto.ca

PyTorch¹.

II. RELATED WORK

Visual state estimation has a rich history in mobile robotics. We direct the reader to [11] and [12] for detailed surveys of what we call *classical*, geometric approaches to visual odometry (VO) and visual simultaneous localization and mapping (SLAM).

In the past decade, much of machine learning and its subdisciplines has been revolutionized by carefully constructed deep neural networks (DNNs) [1]. For tasks like image segmentation, classification, and natural language processing, most prior state-of-the-art algorithms have been replaced by their DNN alternatives.

In mobile robotics, deep neural networks have ushered in a new paradigm of end-to-end training of visuomotor policies [13] and significantly impacted the related field of reinforcement learning [14]. In state estimation, however, most successful applications of deep networks have aimed at replacing a specific sub-system of a localization and mapping pipeline (for example, object detection [15], place recognition [16], or bespoke discriminative observation functions [17]).

Nevertheless, a number of recent approaches have presented convolutional neural network architectures that purport to obviate the need for classical visual localization algorithms. For example, Kendall et al. [7], [18] presented extensive work on PoseNet, a CNN-based camera re-localization approach that regresses the 6-DOF pose of a camera within a previously explored environment. Building upon PoseNet, Melekhov [8] applied a similar CNN learning paradigm to relative camera motion. In related work, Costante et al. [5] presented a CNNbased VO technique that uses pre-processed dense optical flow images. By focusing on RGB-D odometry, Handa et al. [19], detailed an approach to learning relative poses with 3D Spatial Transformer modules and a dense photometric loss. Finally, Oliviera et al. [9] and Clark et al. [6] described techniques for more general sensor fusion and mapping. The former work outlined a DNN-based topometric localization pipeline with separate VO and place recognition modules while the latter presented VINet, a CNN paired with a recurrent neural network for visual-inertial sensor fusion and online calibration.

With this recent surge of work in end-to-end learning for visual localization, one may be tempted to think this is the only way forward. It is important to note, however, that these deep CNN-based approaches do not yet report state-of-the-art localization accuracy, focusing instead on proof-of-concept validation. Indeed, at the time of writing, the most accurate visual odometry approach on the KITTI odometry benchmark leaderboard² remains a variant of a sparse feature-based pipeline with carefully hand-tuned optimization [20].

Taking inspiration from recent results that show that CNNs can be used to inject global orientation information into a visual localization pipeline [10], and leveraging ideas from recent approaches to trajectory tracking in the field of controls [21], [22], we formulate a system that learns *pose*

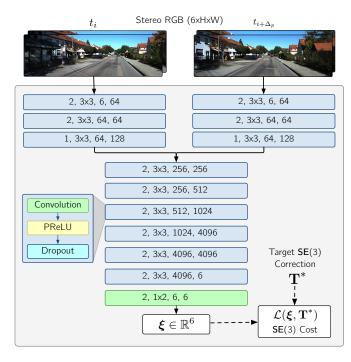


Fig. 2. The Deep Pose Correction network with stereo RGB image data. The network learns a map from two stereo pairs to a vector of Lie algebra coordinates. Each darker blue block consists of a convolution, a PReLU non-linearity, and a dropout layer. We opt to not use MaxPooling in the network, following [19]. The labels correspond to the stride, kernel size, and number of input and output channels of for each convolution.

corrections to an existing estimator, instead of learning the entire localization problem *ab initio*.

III. SYSTEM OVERVIEW: DEEP POSE CORRECTION

We base our network structure on that of [19] but learn SE(3) corrections from stereo images and require no pretraining. Similar to [19], we use primarily 3×3 convolutions and avoid the use of max pooling to preserve spatial information. We achieve downsampling by setting the stride to 2 where appropriate (see Figure 2 for a full description of the network structure). We derive a novel loss function, unlike that used in [7]–[9], based on SE(3) geodesic distance. Our loss naturally balances translation and rotation error without requiring a hand-tuned scalar hyper-parameter. Similar to [5], we test our final system on the KITTI odometry benchmark, and evaluate how it copes with degraded visual data.

Given two coordinate frames $\underline{\mathcal{F}}_i$, $\underline{\mathcal{F}}_{i+\Delta_p}$ that represent a camera's pose at time t_i and $t_{i+\Delta_p}$ (where Δ_p is an integer hyper-parameter that allows DPC-Net to learn corrections across multiple temporally consecutive poses), we assume that our visual localizer gives us an estimate³, $\hat{\mathbf{T}}_{i,i+\Delta_p}$, of the true transform $\mathbf{T}_{i,i+\Delta_p} \in SE(3)$ between the two frames. We aim to learn a target correction,

$$\mathbf{T}_{i}^{*} = \mathbf{T}_{i,i+\Delta_{p}} \hat{\mathbf{T}}_{i,i+\Delta_{p}}^{-1}, \qquad (1)$$

from two pairs of stereo images (collectively referred to as $\mathbf{I}_{t_i,t_{i+\Delta_p}}$) captured at t_i and $t_{i+\Delta_p}^4$. Given a dataset,

¹See https://github.com/utiasSTARS/dpc-net.

²See http://www.cvlibs.net/datasets/kitti/eval_odometry.php.

³We use $(\hat{\cdot})$ to denote an estimated quantity throughout the paper.

⁴Note that the visual estimator does not necessarily compute $\hat{\mathbf{T}}_{i,i+\Delta_p}$ directly. $\hat{\mathbf{T}}_{i,i+\Delta_p}$ may be compounded from several estimates.

 $\{\mathbf{T}_{i}^{*}, \mathbf{I}_{t_{i}, t_{i+\Delta_{p}}}\}_{i=1}^{N}$, we now turn to the problem of selecting an appropriate loss function for learning SE(3) corrections.

A. Loss Function: Correcting SE(3) Estimates

One possible approach to learning \mathbf{T}^* is to break it into constituent parts and then compose a loss function as the weighted sum of translational and rotational error norms (as done in [7]–[9]). This however does not account for the possible correlation between the two losses, and requires the careful tuning of a scalar weight.

In this work, we instead choose to parametrize our correction prediction as $\mathbf{T} = \exp(\boldsymbol{\xi}^{\wedge})$, where $\boldsymbol{\xi} \in \mathbb{R}^{6}$, a vector of Lie algebra coordinates, is the output of our network (similar to [19]). We define a loss for $\boldsymbol{\xi}$ as

$$\mathcal{L}(\boldsymbol{\xi}) = \frac{1}{2}g(\boldsymbol{\xi})^T \boldsymbol{\Sigma}^{-1} g(\boldsymbol{\xi}), \qquad (2)$$

where

$$g(\boldsymbol{\xi}) \triangleq \ln\left(\exp\left(\boldsymbol{\xi}^{\wedge}\right) \mathbf{T}^{*-1}\right)^{\vee}.$$
 (3)

Here, Σ is the covariance of our estimator (expressed using unconstrained Lie algebra coordinates), and $(\cdot)^{\wedge}$, $(\cdot)^{\vee}$ convert vectors of Lie algebra coordinates to matrix vectorspace quantities and back, respectively. Given two stereo image pairs, we use the output of DPC-Net, $\boldsymbol{\xi}$, to correct our estimator as follows:

$$\hat{\mathbf{T}}^{\text{corr}} = \exp\left(\boldsymbol{\xi}^{\wedge}\right)\hat{\mathbf{T}},\tag{4}$$

where we have dropped subscripts for clarity.

B. Loss Function: SE(3) Covariance

Since we are learning estimator *corrections*, we can compute an empirical covariance over the training set as

$$\Sigma = \frac{1}{N-1} \sum_{i=1}^{N} \left(\boldsymbol{\xi}_{i}^{*} - \overline{\boldsymbol{\xi}^{*}} \right) \left(\boldsymbol{\xi}_{i}^{*} - \overline{\boldsymbol{\xi}^{*}} \right)^{T}, \qquad (5)$$

where

$$\boldsymbol{\xi}_{i}^{*} \triangleq \ln\left(\mathbf{T}_{i}^{*}\right)^{\vee}, \quad \overline{\boldsymbol{\xi}^{*}} \triangleq \frac{1}{N} \sum_{i=1}^{N} \boldsymbol{\xi}_{i}^{*}. \tag{6}$$

The term Σ balances the rotational and translation loss terms based on their magnitudes in the training set, and accounts for potential correlations. We stress that if we were learning poses directly, the pose targets and their associated mean would be trajectory dependent and would render this type of covariance estimation meaningless. Further, we find that, in our experiments, Σ weights translational and rotational errors similarly to that presented in [7] based on the diagonal components, but contains relatively large off-diagonal terms.

C. Loss Function: SE(3) Jacobians

In order to use Equation (2) to train DPC-Net with backpropagation, we need to compute its Jacobian with respect to our network output, $\boldsymbol{\xi}$. Applying the chain rule, we begin with the expression

$$\frac{\partial \mathcal{L}(\boldsymbol{\xi})}{\partial \boldsymbol{\xi}} = g(\boldsymbol{\xi})^T \boldsymbol{\Sigma}^{-1} \frac{\partial g(\boldsymbol{\xi})}{\partial \boldsymbol{\xi}}.$$
 (7)

The term $\frac{\partial g(\boldsymbol{\xi})}{\partial \boldsymbol{\xi}}$ is of importance. We can derive it in two ways. To start, note two important identities [23]. First,

$$\exp\left(\left(\boldsymbol{\xi}+\delta\boldsymbol{\xi}\right)^{\wedge}\right)\approx\exp\left(\left(\boldsymbol{\mathcal{J}}\delta\boldsymbol{\xi}\right)^{\wedge}\right)\exp\left(\boldsymbol{\xi}^{\wedge}\right),\qquad(8)$$

where $\mathcal{J} \triangleq \mathcal{J}(\boldsymbol{\xi})$ is the left SE(3) Jacobian. Second, if $\mathbf{T}_1 \triangleq \exp(\boldsymbol{\xi}_1^{\wedge})$ and $\mathbf{T}_2 \triangleq \exp(\boldsymbol{\xi}_2^{\wedge})$, then

$$\ln \left(\mathbf{T}_{1}\mathbf{T}_{2}\right)^{\vee} = \ln \left(\exp \left(\boldsymbol{\xi}_{1}^{\wedge}\right) \exp \left(\boldsymbol{\xi}_{2}^{\wedge}\right)\right)^{\vee} \\ \approx \left\{ \begin{array}{cc} \boldsymbol{\mathcal{J}}(\boldsymbol{\xi}_{2})^{-1}\boldsymbol{\xi}_{1} + \boldsymbol{\xi}_{2} & \text{if } \boldsymbol{\xi}_{1} \text{ small} \\ \boldsymbol{\xi}_{1} + \boldsymbol{\mathcal{J}}(-\boldsymbol{\xi}_{1})^{-1}\boldsymbol{\xi}_{2} & \text{if } \boldsymbol{\xi}_{2} \text{ small.} \end{array} \right\}$$
(9)

See [23] for a detailed treatment of matrix Lie groups and their use in state estimation.

1) Deriving $\frac{\partial g(\xi)}{\partial \xi}$, Method I: If we assume that only ξ is 'small', we can apply Equation (9) directly to define

$$\frac{\partial g(\boldsymbol{\xi})}{\partial \boldsymbol{\xi}} = \boldsymbol{\mathcal{J}}(-\boldsymbol{\xi}^*)^{-1}, \qquad (10)$$

with $\boldsymbol{\xi}^* \triangleq \ln(\mathbf{T}^*)^{\vee}$. Although attractively compact, note that this expression for $\frac{\partial g(\boldsymbol{\xi})}{\partial \boldsymbol{\xi}}$ assumes that $\boldsymbol{\xi}$ is small, and may be inaccurate for 'larger' \mathbf{T}^* (since we will therefore require $\boldsymbol{\xi}$ to be commensurately 'large').

2) Deriving $\frac{\partial g(\boldsymbol{\xi})}{\partial \boldsymbol{\xi}}$, Method II: Alternatively, we can linearize Equation (3) about $\boldsymbol{\xi}$, by considering a small change $\delta \boldsymbol{\xi}$ and applying Equation (8):

$$g(\boldsymbol{\xi} + \delta \boldsymbol{\xi}) = \ln\left(\exp\left((\boldsymbol{\xi} + \delta \boldsymbol{\xi})^{\wedge}\right) \mathbf{T}^{*-1}\right)^{\vee}$$
(11)

$$\approx \ln\left(\exp\left(\left(\mathcal{J}\delta\boldsymbol{\xi}\right)^{\wedge}\right)\exp\left(\boldsymbol{\xi}^{\wedge}\right)\mathbf{T}^{*-1}\right)^{\vee}.$$
 (12)

Now, assuming that $\mathcal{J}\delta\xi$ is 'small', and using Equation (3), Equation (9) gives:

$$g(\boldsymbol{\xi} + \delta \boldsymbol{\xi}) \approx \mathcal{J}(g(\boldsymbol{\xi}))^{-1} \mathcal{J}(\boldsymbol{\xi}) \delta \boldsymbol{\xi} + g(\boldsymbol{\xi}).$$
 (13)

Comparing this to the first order Taylor expansion: $g(\boldsymbol{\xi} + \delta \boldsymbol{\xi}) \approx g(\boldsymbol{\xi}) + \frac{\partial g(\boldsymbol{\xi})}{\partial \boldsymbol{\xi}} \delta \boldsymbol{\xi}$, we see that

$$\frac{\partial g(\boldsymbol{\xi})}{\partial \boldsymbol{\xi}} = \boldsymbol{\mathcal{J}}(g(\boldsymbol{\xi}))^{-1} \boldsymbol{\mathcal{J}}(\boldsymbol{\xi}).$$
(14)

Although slightly more computationally expensive, this expression makes no assumptions about the 'magnitude' of our correction and works reliably for any target. Note further that if $\boldsymbol{\xi}$ is small, then $\mathcal{J}(\boldsymbol{\xi}) \approx 1$ and $\exp(\boldsymbol{\xi}^{\wedge}) \approx 1$. Thus,

$$g(\boldsymbol{\xi}) \approx \ln\left(\mathbf{T}^{*-1}\right)^{\vee} = -\boldsymbol{\xi}^{*},$$
 (15)

and Equation (14) becomes

$$\frac{\partial g(\boldsymbol{\xi})}{\partial \boldsymbol{\xi}} = \boldsymbol{\mathcal{J}}(-\boldsymbol{\xi}^*)^{-1}, \qquad (16)$$

which matches *Method I*. To summarize, to apply backpropagation to Equation (2), we use Equation (7) and Equation (14).

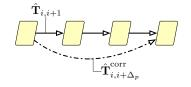


Fig. 3. We apply pose graph relaxation to fuse high-rate visual localization estimates $(\mathbf{T}_{i,i+1})$ with low-rate deep pose corrections $(\mathbf{T}_{i,i+\Delta_n})$.

D. Loss Function: Correcting SO(3) Estimates

Our framework can be easily modified to learn SO(3)corrections only. We can parametrize a similar objective for $\phi \in \mathbb{R}^3$,

$$\mathcal{L}(\boldsymbol{\phi}, \mathbf{C}_*) = \frac{1}{2} f(\boldsymbol{\phi})^T \boldsymbol{\Sigma}^{-1} f(\boldsymbol{\phi}), \qquad (17)$$

where

$$f(\boldsymbol{\phi}) \triangleq \ln\left(\exp\left(\boldsymbol{\phi}^{\wedge}\right) \mathbf{C}_{*}^{-1}\right)^{\vee}.$$
(18)

Equations (8) and (9) have analogous SO(3) formulations:

$$\exp\left(\left(\phi+\delta\phi\right)^{\wedge}\right)\approx\exp\left(\left(\mathbf{J}\delta\phi\right)^{\wedge}\right)\exp\left(\phi^{\wedge}\right),\qquad(19)$$

and

$$\ln \left(\mathbf{C}_{1}\mathbf{C}_{2}\right)^{\vee} = \ln \left(\exp \left(\phi_{1}^{\wedge}\right)\exp \left(\phi_{2}^{\wedge}\right)\right)^{\vee} \\ \approx \begin{cases} \mathbf{J}(\phi_{2})^{-1}\phi_{1} + \phi_{2} & \text{if } \phi_{1} \text{ small} \\ \phi_{1} + \mathbf{J}(-\phi_{1})^{-1}\phi_{2} & \text{if } \phi_{2} \text{ small,} \end{cases}$$
(20)

where $\mathbf{J} \triangleq \mathbf{J}(\boldsymbol{\phi})$ is the left SO(3) Jacobian. Accordingly, the final loss Jacobians are identical in structure to Equation (7) and Equation (14), with the necessary SO(3) replacements.

E. Pose Graph Relaxation

In practice, we find that using camera poses several frames apart (i.e. $\Delta_p > 1$) often improves test accuracy and reduces overfitting. As a result, we turn to pose graph relaxation to fuse low-rate corrections with higher-rate visual pose estimates. For a particular window of $\Delta_p + 1$ poses (see Figure 3), we solve the non linear minimization problem

$$\{\mathbf{T}_{t_i,n}\}_{i=0}^{\Delta_p} = \operatorname*{argmin}_{\{\mathbf{T}_{t_i,n}\}_{i=0}^{\Delta_p} \in \mathrm{SE}(3)} \mathcal{O}_t, \tag{21}$$

where n refers to a common navigation frame, and where we define the total cost, \mathcal{O}_t , as a sum of visual estimation and correction components:

$$\mathcal{O}_t = \mathcal{O}_v + \mathcal{O}_c. \tag{22}$$

The former cost sums over each estimated transform.

$$\mathcal{O}_{v} \triangleq \sum_{i=0}^{\Delta_{p}-1} \mathbf{e}_{t_{i},t_{i+1}}^{T} \boldsymbol{\Sigma}_{v}^{-1} \mathbf{e}_{t_{i},t_{i+1}}, \qquad (23)$$

while the latter incorporates a single pose correction,

$$\mathcal{O}_{c} \triangleq \mathbf{e}_{t_{0}, t_{\Delta_{p}}}^{T} \mathbf{\Sigma}_{c}^{-1} \mathbf{e}_{t_{0}, t_{\Delta_{p}}}, \qquad (24)$$

with the pose error defined as

$$\mathbf{e}_{1,2} = \ln\left(\hat{\mathbf{T}}_{1,2}\mathbf{T}_{2}\mathbf{T}_{1}^{-1}\right)^{\vee}.$$
 (25)

We refer the reader to [23] for a detailed treatment of posegraph relaxation.

IV. EXPERIMENTS

To assess the power of our proposed deep corrective paradigm, we trained DPC-Net on visual data with localization estimates from a sparse stereo visual odometry (S-VO) estimator. In addition to training the full SE(3) DPC-Net, we modified the loss function and input data to learn simpler SO(3) rotation corrections, and simpler still, yaw angle corrections. For reference, we compared S-VO with different DPC-Net corrections to a state-of-the-art dense estimator. Finally, we trained DPC-Net on visual data and localization estimates from radially-distorted and cropped images.

A. Training & Testing

For all experiments, we used the KITTI odometry benchmark training set [24]. Specifically, our data consisted of the eight sequences 00,02 and 05-10 (we removed sequences 01, 03, 04 to ensure that all data originated from the 'residential' category for training and test consistency).

For testing and validation, we selected the first three sequences (00,02, and 05). For each test sequence, we selected the subsequent sequence for validation (i.e., for test sequence 00 we validated with 02, for 02 with 05, etc.) and used the remaining sequences for training. We note that by design, we train DPC-Net to predict corrections for a specific sensor and estimator pair. A pre-trained DPC-Net may further serve as a useful starting point to fine-tune new models for other sensors and estimators. In this work, however, we focus on the aforementioned KITTI sequences and leave a thorough investigation of generalization for future work.

To collect training samples, $\{\mathbf{T}_i^*, \mathbf{I}_{t_i, t_{i+\Delta_n}}\}_{i=0}^N$, we used a stereo visual odometry estimator and GPS-INS ground-truth from the KITTI odometry dataset⁵. We resized all images to [400, 120] pixels, approximately preserving their original aspect ratio⁶. For non-distorted data, we use $\Delta_p \in [3, 4, 5]$ for training, and test with $\Delta_p = 4$. For distorted data, we reduce this to $\Delta_p \in [2,3,4]$ and $\Delta_p = 3$, respectively, to compensate for the larger estimation errors.

Our training datasets contained between 35,000 and 52,000 training samples⁷ depending on test sequence. We trained all models for 30 epochs using the Adam optimizer, and selected the best epoch based on the lowest validation loss.

1) Rotation: To train rotation-only corrections, we extracted the SO(3) component of \mathbf{T}_i^* and trained our network using Equation (17). Further, owing to the fact that rotation information can be extracted from monocular images, we replaced the input stereo pairs in DPC-Net with monocular images from the left camera⁸.

⁵We used RGB stereo images to train DPC-Net but grayscale images for the estimator.

⁶Because our network is fully convolutional, it can, in principle, operate on different image resolutions with no modifications, though we do not investigate this ability in this work.

⁷If a sequence has M poses, we collect $M - \Delta_p$ training samples for each Δ_p . ⁸The *stereo* VO estimator remained unchanged.

2) Yaw: To further simplify the corrections, we extracted a single-degree-of-freedom yaw rotation correction angle⁹ from \mathbf{T}_{i}^{*} , and trained DPC-Net with monocular images and a mean squared loss.

B. Estimators

1) Sparse Visual Odometry: To collect \mathbf{T}_i^* , we first used a frame-to-frame sparse visual odometry pipeline similar to that presented in [3]. We briefly outline the pipeline here.

Using the open-source libviso2 package [25], we detect and track sparse stereo image key-points, $\mathbf{y}_{l,t_{i+1}}$ and \mathbf{y}_{l,t_i} , between stereo image pairs (assumed to be undistorted and rectified). We model reprojection errors (due to sensor noise and quantization) as zero-mean Gaussians with a known covariance, $\Sigma_{\mathbf{y}}$,

$$\mathbf{e}_{l,t_i} = \mathbf{y}_{l,t_{i+1}} - \pi(\mathbf{T}_{t_{i+1},t_i}\pi^{-1}(\mathbf{y}_{l,t_i}))$$
(26)

$$\sim \mathcal{N}\left(\mathbf{0}, \boldsymbol{\Sigma}_{\mathbf{v}}\right),$$
 (27)

where $\pi(\cdot)$ is the stereo camera projection function. To generate an initial guess and to reject outliers, we use three point Random Sample Consensus (RANSAC) based on stereo reprojection error. Finally, we solve for the maximum likelihood transform, $\mathbf{T}_{t+1,t}^*$, through a Gauss-Newton minimization:

$$\mathbf{T}_{t_{i+1},t_i}^* = \operatorname*{argmin}_{\mathbf{T}_{t_{i+1},t_i} \in \mathrm{SE}(3)} \sum_{l=1}^{N_{t_i}} \mathbf{e}_{l,t_i}^T \mathbf{\Sigma}_{\mathbf{y}}^{-1} \mathbf{e}_{l,t_i}.$$
 (28)

2) Sparse Visual Odometry with Radial Distortion: Similar to [5], we modified our input images to test our network's ability to correct estimators that compute poses from degraded visual data. Unlike [5], who darken and blur their images, we chose to simulate a poorly calibrated lens model by applying radial distortion to the (rectified) KITTI dataset using a plumbbob distortion model. The model computes radially-distorted image coordinates, x_d, y_d , from the normalized coordinates x_n, y_n as

$$\begin{bmatrix} x_d \\ y_d \end{bmatrix} = \left(1 + \kappa_1 r^2 + \kappa_2 r^4 + \kappa_3 r^6\right) \begin{bmatrix} x_n \\ y_n \end{bmatrix}, \qquad (29)$$

where $r = \sqrt{x_n^2 + y_n^2}$. We set the distortion coefficients, κ_1 , κ_2 , and κ_3 to -0.3, 0.2, 0.01 respectively, to approximately match the KITTI radial distortion parameters. We solved Equation (29) iteratively and used bilinear interpolation to compute the distorted images for every stereo pair in a sequence. Finally, we cropped each distorted image to remove any whitespace. Figure 4 illustrates this process.

With this distorted dataset, we computed S-VO localization estimates and then trained DPC-Net to correct for the effects of the radial distortion and effective intrinsic parameter shift due to the cropping process.

 9 We define yaw in the camera frame as the rotation about the camera's vertical y axis.

3) Dense Visual Odometry: Finally, we present localization estimates from a computationally-intensive keyframe-based dense, direct visual localization pipeline [26] that computes relative camera poses by minimizing photometric error with respect to a keyframe image. To compute the photometric error, the pipeline relies on an inverse compositional approach to map the image coordinates of a tracking image to the image coordinates of the reference depth image. As the camera moves through an environment, a new keyframe depth image is computed and stored when the camera field-of-view differs sufficiently from the last keyframe.

We used this dense, direct estimator as our benchmark for a state-of-the-art visual localizer, and compared its accuracy to that of a much less computationally expensive sparse estimator paired with DPC-Net.

C. Evaluation Metrics

To evaluate the performance of DPC-Net, we use three error metrics: mean absolute trajectory error, cumulative absolute trajectory error, and mean segment error. For clarity, we describe each of these three metrics explicitly and stress the importance of carefully selecting and defining error metrics when comparing *relative* localization estimates, as results can be subtly deceiving.

1) Mean Absolute Trajectory Error (m-ATE): The mean absolute trajectory error averages the magnitude of the rotational or translational error¹⁰ of estimated poses with respect to a ground truth trajectory defined within the same navigation frame. Concretely, e_{m-ATE} is defined as

$$\mathbf{e}_{\text{m-ATE}} \triangleq \frac{1}{N} \sum_{p=1}^{N} \left\| \ln \left(\hat{\mathbf{T}}_{p,0}^{-1} \mathbf{T}_{p,0} \right)^{\vee} \right\|.$$
(30)

Although widely used, m-ATE can be deceiving because a single poor relative transform can significantly affect the final statistic.

2) Cumulative Absolute Trajectory Error (c-ATE): Cumulative absolute trajectory error sums rotational or translational e_{m-ATE} up to a given point in a trajectory. It is defined as

$$\mathbf{e}_{\text{c-ATE}}(q) \triangleq \sum_{p=1}^{q} \left\| \ln \left(\hat{\mathbf{T}}_{p,0}^{-1} \mathbf{T}_{p,0} \right)^{\vee} \right\|.$$
(31)

c-ATE can show clearer trends than m-ATE (because it is less affected by fortunate trajectory overlaps), but it still suffers from the same susceptibility to poor (but isolated) relative transforms.

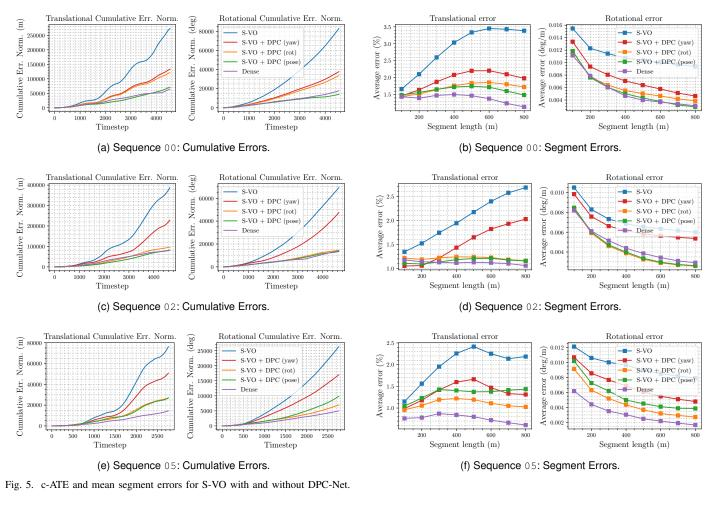
3) Segment Error: Our final metric, segment error, averages the end-point error for all the possible segments of a given length within a trajectory, and then normalizes by the segment length. Since it considers multiple starting points within a trajectory, segment error is much less sensitive to isolated degradations. Concretely, $\mathbf{e}_{seg}(s)$ is defined as

$$\mathbf{e}_{\text{seg}}(s) \triangleq \frac{1}{sN_s} \sum_{p=1}^{N_s} \left\| \ln \left(\hat{\mathbf{T}}_{p+s_p,p}^{-1} \mathbf{T}_{p+s_p,p} \right)^{\vee} \right\|, \qquad (32)$$

 ^{10}For brevity, the notation $\ln{(\cdot)^{\vee}}$ returns rotational or translational components depending on context.



Fig. 4. Illustration of our image radial distortion procedure. Left: rectified RGB image (frame 280 from KITTI odometry sequence 05). Middle: the same image with radial distortion applied. Right: distorted, cropped, and scaled image.



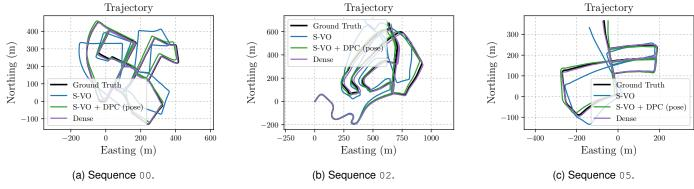


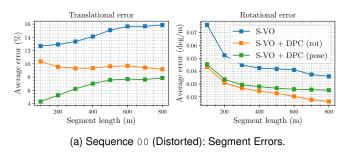
Fig. 6. Top down projections for S-VO with and without DPC-Net.

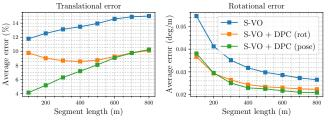
where N_s and s_p (the number of segments of a given length, and the number of poses in each segment, respectively) are computed based on the selected segment length s. In this work, we follow the KITTI benchmark and report the mean segment error norms for all $s \in [100, 200, 300, ..., 800]$ (m).

V. RESULTS & DISCUSSION

A. Correcting Sparse Visual Odometry

Figure 5 plots c-ATE and mean segment errors for test sequences 00, 02 and 05 for three different DPC-Net models





(b) Sequence 02 (Distorted): Segment Errors.

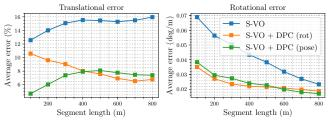




Fig. 7. c-ATE and segment errors for S-VO with radially distorted images with and without DPC-Net.

paired with our S-VO pipeline. Table I summarize the results quantitatively, while Figure 6 plots the North-East projection of each trajectory. On average, DPC-Net trained with the full SE(3) loss reduced translational m-ATE by 72%, rotational m-ATE by 75%, translational mean segment errors by 40% and rotational mean segment errors by 44% (relative to the uncorrected estimator). Mean segment errors of the sparse estimator with DPC approached those observed from the dense estimator on sequence 00, and outperformed the dense estimator on 02. Sequence 05 produced two notable results: (1) although DPC-Net significantly reduced S-VO errors, the dense estimator still outperformed it in all statistics and (2) the full SE(3) corrections performed slightly worse than their SO(3) counterparts. We suspect the latter effect is a result of motion estimates with predominantly rotational errors which are easier to learn with an SO(3) loss.

In general, coupling DPC-Net with a simple frame-to-frame sparse visual localizer yielded a final localization pipeline with accuracy similar to that of a dense pipeline while requiring significantly less visual data (recall that DPC-Net uses resized images).

B. Distorted Images

Figure 7 plots mean segment errors for the radially distorted dataset. On average, DPC-Net trained with the full SE(3) loss reduced translational mean segment errors by 50% and rotational mean segment errors by 35% (relative to the uncorrected sparse estimator, see Table II). The yaw-only DPC-Net corrections did not produce consistent improvements (we suspect due to the presence of large errors in the remaining degrees of freedom as a result of the distortion procedure). Nevertheless, DPC-Net trained with SE(3) and SO(3) losses was able to significantly mitigate the effect of a poorly calibrated camera model. We are actively working on modifications to the network that would allow the corrected results to approach those of the undistorted case.

VI. CONCLUSIONS

In this work, we presented DPC-Net, a novel way of fusing the power of deep, convolutional networks with classical geometric localization pipelines. Using a novel loss function based on matrix Lie groups, DPC-Net learns SE(3) pose *corrections* to improve a baseline estimator and mitigates the effect of estimator bias, environmental factors, and poor sensor calibrations. We demonstrated how DPC-Net can render a sparse stereo visual odometry pipeline as accurate as a stateof-the-art dense estimator, and significantly improve estimates computed with a poorly calibrated lens distortion model. In future work, we plan to investigate the addition of a memory state (through recurrent neural network structures), extend DPC-Net to other sensor modalities (e.g., lidar), and incorporate prediction uncertainty through the use of modern probabilistic approaches to deep learning [27].

REFERENCES

- Y. LeCun, Y. Bengio, and G. Hinton, "Deep learning," *Nature*, vol. 521, no. 7553, pp. 436–444, 2015.
- [2] V Peretroukhin, J Kelly, and T. D. Barfoot, "Optimizing camera perspective for stereo visual odometry," in *Canadian Conference on Comp. and Robot Vision*, May 2014, pp. 1–7.
- [3] V Peretroukhin, W Vega-Brown, N Roy, and J Kelly, "PROBE-GK: Predictive robust estimation using generalized kernels," in *Proc. IEEE Int. Conf. Robot. Automat. (ICRA)*, May 2016, pp. 817–824.
- [4] V Peretroukhin, L Clement, M Giamou, and J Kelly, "PROBE: Predictive robust estimation for visual-inertial navigation," in *Proc. IEEE/RSJ Int. Conf. Intelligent Robots and Syst. (IROS)*, 2015, pp. 3668–3675.
- [5] G Costante, M Mancini, P Valigi, and T. A. Ciarfuglia, "Exploring representation learning with CNNs for Frame-to-Frame Ego-Motion estimation," *IEEE Robot. Autom. Letters*, vol. 1, no. 1, pp. 18–25, Jan. 2016, ISSN: 2377-3766.
- [6] R. Clark, S. Wang, H. Wen, A. Markham, and N. Trigoni, "VINet: Visual-Inertial odometry as a Sequence-to-Sequence learning problem," 2017. arXiv: 1701.08376 [cs.CV].
- [7] A. Kendall and R. Cipolla, "Geometric loss functions for camera pose regression with deep learning," 2017. arXiv: 1704.00390 [cs.CV].
- [8] I. Melekhov, J. Ylioinas, J. Kannala, and E. Rahtu, "Relative camera pose estimation using convolutional neural networks," 2017. arXiv: 1702.01381 [cs.CV].
- [9] G. L. Oliveira, N. Radwan, W. Burgard, and T. Brox, "Topometric localization with deep learning," 2017. arXiv: 1706.08775 [cs.CV].
- [10] V. Peretroukhin, L. Clement, and J. Kelly, "Reducing drift in visual odometry by inferring sun direction using a bayesian convolutional neural network," in *Proc. IEEE Int. Conf. Robot. Automat. (ICRA)*, May 2017.
- [11] D Scaramuzza and F Fraundorfer, "Visual odometry [tutorial]," *IEEE Robot. Autom. Mag.*, vol. 18, no. 4, pp. 80–92, Dec. 2011.
- [12] C Cadena, L Carlone, H Carrillo, Y Latif, D Scaramuzza, J Neira, I Reid, and J. J. Leonard, "Past, present, and future of simultaneous localization and mapping: Toward the Robust-Perception age," *IEEE Trans. Rob.*, vol. 32, no. 6, pp. 1309–1332, Dec. 2016.

Sequence (Length)	Estimator	Corr. Type	m-ATE		Mean Segment Errors	
			Translation (m)	Rotation (deg)	Translation (%)	Rotation (millideg / m)
00 (3.7 km) ¹	S-VO	_	60.22	18.25	2.88	11.18
	Dense		12.41	2.45	1.28	5.42
	S-VO + DPC-Net	Pose	15.68	3.07	1.62	5.59
		Rotation	26.67	7.41	1.70	6.14
		Yaw	29.27	8.32	1.94	7.47
02 (5.1 km) ²	S-VO	_	83.17	14.87	2.05	7.25
	Dense	_	16.33	3.19	1.21	4.67
	S-VO + DPC-Net	Pose	17.69	2.86	1.16	4.36
		Rotation	20.66	3.10	1.21	4.28
		Yaw	49.07	10.17	1.53	6.56
05 (2.2 km) ³	S-VO	_	27.59	9.54	1.99	9.47
	Dense		5.83	2.05	0.69	3.20
	S-VO + DPC-Net	Pose	9.82	3.57	1.34	5.62
		Rotation	9.67	2.53	1.10	4.68
		Yaw	18.37	6.15	1.37	6.90

 TABLE I

 M-ATE AND MEAN SEGMENT ERRORS FOR VO RESULTS WITH AND WITHOUT DPC-NET.

¹Training sequences 05, 06, 07, 08, 09, 10. Validation sequence 02.

² Training sequences 00, 06, 07, 08, 09, 10. Validation sequence 05.

³ Training sequences 00, 02, 07, 08, 09, 10. Validation sequence 06.

⁴ All models trained for 30 epochs. The final model is selected based on the epoch with the lowest validation error.

TABLE II M-ATE AND MEAN SEGMENT ERRORS FOR VO RESULTS WITH AND WITHOUT DPC-NET FOR DISTORTED IMAGES.

	Estimator	Corr. Type	m-ATE		Mean Segment Errors	
Sequence (Length)			Translation (m)	Rotation (deg)	Translation (%)	Rotation (millideg / m)
00-distorted (3.7 km)	S-VO	_	168.27	37.15	14.52	46.43
	S-VO + DPC	Pose	114.35	28.64	6.73	29.93
		Rotation	84.54	21.90	9.58	25.28
02-distorted (5.1 km)	S-VO	_	335.82	51.05	13.74	34.37
	S-VO + DPC	Pose	196.90	23.66	7.49	25.20
		Rotation	269.90	53.11	9.25	25.99
05-distorted (2.2 km)	S-VO	_	73.44	12.27	14.99	42.45
	S-VO + DPC	Pose	47.50	10.54	7.11	24.60
		Rotation	71.42	13.10	8.14	23.56

- [13] S Levine, C Finn, T Darrell, and P Abbeel, "End-to-end training of deep visuomotor policies," J. Mach. Learn. Res., 2016.
- [14] Y. Duan, X. Chen, R. Houthooft, J. Schulman, and P. Abbeel, "Benchmarking deep reinforcement learning for continuous control," in *Proc. Int. Conf. on Machine Learning*, ser. ICML'16, 2016, pp. 1329–1338.
- [15] F. Yang, W. Choi, and Y. Lin, "Exploit all the layers: Fast and accurate cnn object detector with scale dependent pooling and cascaded rejection classifiers," in *Proc. IEEE Int. Conf. Comp. Vision and Pattern Recognition (CVPR)*, 2016, pp. 2129–2137.
- [16] N. Sunderhauf, S. Shirazi, A. Jacobson, F. Dayoub, E. Pepperell, B. Upcroft, and M. Milford, "Place recognition with ConvNet landmarks: Viewpoint-robust, condition-robust, training-free," in *Proc. Robotics: Science and Systems XII*, Jul. 2015.
- [17] T. Haarnoja, A. Ajay, S. Levine, and P. Abbeel, "Backprop KF: Learning discriminative deterministic state estimators," in *Proceedings of Neural Information Processing Systems (NIPS)*, 2016.
- [18] A. Kendall, K. Alex, G. Matthew, and C. Roberto, "PoseNet: A convolutional network for Real-Time 6-DOF camera relocalization," in *Proc. of IEEE Int. Conf. on Computer Vision (ICCV)*, 2015.
- [19] A. Handa, M. Bloesch, V. Pătrăucean, S. Stent, J. McCormac, and A. Davison, "Gvnn: Neural network library for geometric computer vision," in *Computer Vision – ECCV 2016 Workshops*, Springer, Cham, 2016, pp. 67–82.
- [20] I Cvišić and I Petrović, "Stereo odometry based on careful feature selection and tracking," in *Proc. European Conf. on Mobile Robots*, 2015, pp. 1–6.

- [21] Q. Li, J. Qian, Z. Zhu, X. Bao, M. K. Helwa, and A. P. Schoellig, "Deep neural networks for improved, impromptu trajectory tracking of quadrotors," in *Proc. IEEE Int. Conf. Robot. Automat. (ICRA)*, 2017, pp. 5183–5189.
- [22] A Punjani and P Abbeel, "Deep learning helicopter dynamics models," in *Proc. IEEE Int. Conf. Robot. Automat. (ICRA)*, May 2015, pp. 3223–3230.
- [23] T. D. Barfoot, *State Estimation for Robotics*. Cambridge University Press, Jul. 2017.
- [24] A Geiger, P Lenz, C Stiller, and R Urtasun, "Vision meets robotics: The KITTI dataset," *Int. J. Rob. Res.*, vol. 32, no. 11, pp. 1231–1237, 2013.
- [25] A Geiger, J Ziegler, and C Stiller, "StereoScan: Dense 3D reconstruction in real-time," in *Proc. Intelligent Vehicles Symp. (IV)*, IEEE, Jun. 2011, pp. 963–968.
- [26] L. Clement and J. Kelly, "How to train a CAT: Learning canonical appearance transformations for robust direct localization under illumination change," 2017. arXiv-preprint: arXiv:submit/2002132 (cs.CV).
- [27] A. Kendall and Y. Gal, "What uncertainties do we need in bayesian deep learning for computer vision?," 2017. arXiv: 1703.04977 [CS.CV].