Theoretical Analysis of Stochastic Search Algorithms

Per Kristian Lehre

School of Computer Science, University of Birmingham, Birmingham, UK Pietro S. Oliveto

Department of Computer Science, University of Sheffield, Sheffield, UK

September 5, 2017

Abstract

Theoretical analyses of stochastic search algorithms, albeit few, have always existed since these algorithms became popular. Starting in the nineties a systematic approach to analyse the performance of stochastic search heuristics has been put in place. This quickly increasing basis of results allows, nowadays, the analysis of sophisticated algorithms such as populationbased evolutionary algorithms, ant colony optimisation and artificial immune systems. Results are available concerning problems from various domains including classical combinatorial and continuous optimisation, single and multi-objective optimisation, and noisy and dynamic optimisation. This chapter introduces the mathematical techniques that are most commonly used in the runtime analysis of stochastic search heuristics. Careful attention is given to the very popular artificial fitness levels and drift analyses techniques for which several variants are presented. To aid the reader's comprehension of the presented mathematical methods, these are applied to the analysis of simple evolutionary algorithms for artificial example functions. The chapter is concluded by providing references to more complex applications and further extensions of the techniques for the obtainment of advanced results.

1 Introduction

Stochastic search algorithms, also called randomised search heuristics, are general purpose optimisation algorithms that are often used when it is not possible to design a specific algorithm for the problem at hand. Common reasons are the lack of available resources (e.g., enough money and/or time) or because of an insufficient knowledge of the complex optimisation problem which has not been studied extensively before. Other times, the only way of acquiring knowledge about the problem is by evaluating the quality of candidate solutions.

Well-known stochastic search algorithms are random local search and simulated annealing. Other more complicated approaches are inspired by processes observed in nature. Popular examples are evolutionary algorithms (EAs) inspired by the concept of natural evolution, ant colony optimisation (ACO) inspired by ant foraging behaviour and artificial immune systems (AIS) inspired by the immune system of vertebrates.

The main advantage of stochastic search heuristics is that, being general purpose algorithms, they can be applied to a wide range of applications without requiring hardly any knowledge of the problem at hand. Also, the simplicity for which they can be applied implies that practitioners can use them to find high quality solutions to a wide variety of problems without needing skills and knowledge of algorithm design. Indeed, numerous applications report high performance results which make them widely used in practice. However, through experimental work and applications it is difficult to understand the reasons for these successes. In particular, given a stochastic search algorithm, it is unclear on which kind of problems it will achieve good *performance* and on which it will perform poorly. Even more crucial is the lack of understanding of how the parameter settings influence the performance of the algorithms. The goal of a rigorous theoretical foundation of stochastic search algorithms is to answer questions of this nature by *explaining* the success or the failure of these methods in practical applications. The benefits of a theoretical understanding are threefold: (a) guiding the choice of the best algorithm for the problem at hand, (b) determining the optimal parameter settings, and (c) aiding the algorithm design, ultimately leading to the achievement of better algorithms.

Theoretical studies of stochastic optimisation methods have always existed, albeit few, since these algorithms became popular. In particular, the increasing popularity gained by evolutionary and genetic algorithms in the seventies led to various attempts at building a theory for these algorithms. However, such initial studies attempted to provide insights on the behaviour of evolutionary algorithms rather than estimating their performance. The most popular of these theoretical frameworks was probably the schema theory introduced by Holland [13] and made popular by Goldberg [11]. In the early nineties a very different approach appeared to the analysis of evolutionary algorithms and consequently randomised search heuristics in general, driven by the insight that these heuristics are indeed randomised algorithms, albeit general-purpose ones, and as such they should be analysed in a similar spirit to that of classical randomised algorithms [25]. For the last 25 years this field has kept growing considerably and nowadays several advanced and powerful tools have been devised that allow the analysis of the performance of involved stochastic search algorithms for problems from various domains. These include problems from classical combinatorial and continuous optimisation, dynamic optimisation and noisy optimisation. The generality of the developed techniques, has allowed their application to the analyses of several families of stochastic search algorithms including evolutionary algorithms, local search, metropolis, simulated annealing, ant colony optimisation, artificial immune systems, particle swarm optimisation, estimation of distribution algorithms amongst others.

The aim of this chapter is to introduce the reader to the most common and powerful tools used in the performance analysis of randomised search heuristics. Since the main focus is the understanding of the methods, these will be applied to the analysis of very simple evolutionary algorithms for artificial example functions. The hope is that the structure of the functions and the behaviour of the algorithms are easy to grasp so the attention of the reader may be mostly focused on the mathematical techniques that will be presented. At the end of the chapter references to complex applications of the techniques for the obtainment of advanced results will be pointed out for further reading.

2 Computational Complexity of Stochastic Search Algorithms

From the perspective of computer science, stochastic search heuristics are randomised algorithms although more general than problem specific ones. Hence, it is natural to analyse their performance in the classical way as done in computer science. From this perspective an algorithm should be *correct*, i.e., for every instance of the problem (the input) the algorithm halts with the correct solution (i.e., the correct output) and it should be efficient in terms of its *computational complexity* i.e., the algorithm uses the computational resources wisely. The resources usually considered are the number of basic computations to find the solution (i.e., time) and the amount of memory required (i.e., space).

Differently from problem-specific algorithms, the goal behind general-purpose algorithms such as stochastic search heuristics is to deliver good performance independently of the problem at hand. In other words, a general-purpose algorithm is "correct" if it visits the optimal solution of any problem in finite time. If the optimum is never lost afterwards, then a stochastic search algorithm is said to *converge* to the optimal solution. In a formal sense the latter condition for convergence is required because most search heuristics are not capable of recognising when an optimal solution has been found (i.e., they do not halt). However, it suffices to keep track of the best found solution during the run of the algorithm, hence the condition is trivial to satisfy. What is particularly relevant and can make a huge difference on the usefulness of a stochastic search heuristic for a given problem is its *time complexity*. In each iteration the evaluation of the quality of a solution is generally far more expensive than its other algorithmic steps. As a result, it is very common to measure *time* as the number of evaluations of the fitness function (also called objective function) rather than counting the number of basic computations. Since randomised algorithms make random choices during their execution, the runtime of a stochastic search heuristic A to optimise a function f is a random variable $T_{A,f}$. The main measure of interest is:

1. The expected runtime $\mathbb{E}[T_{A,f}]$: the expected number of fitness function evaluations until the optimum of f is found;

For skewed runtime distributions, the expected runtime may be a deceiving measure of algorithm performance. The following measure therefore provides additional information.

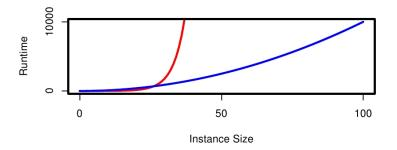


Figure 1: An efficient search heuristic (blue) versus and inefficient search heuristic (red) for a given instance.

2. The success probability in t steps $\Pr(T_{A,f} \leq t)$: the probability that the optimum is found within t steps.

Just like in the classical theory of efficient algorithms the time is analysed in relation to growing input length and usually described using asymptotic notation [3]. A search heuristic A is said to be *efficient* for a function (class) f if the runtime grows as polynomial function of the instance size. On the other hand, if the runtime grows as an exponential function, then the heuristic is said to be *inefficient*. See Figure 1 for an illustrative distinction.

3 Evolutionary Algorithms

A general framework of an evolutionary algorithm is the $(\mu+\lambda)$ EA defined in Algorithm 1. The algorithm evolves a population of μ candidate solutions, generally called the *parent population*. At each generation an *offspring population* of λ individuals is created by selecting individuals from the parent population uniformly at random and by applying a mutation operator to them. The generation is concluded by selecting the μ fittest individuals out of the $\mu + \lambda$ parents and offspring. Algorithm 1 presents a formal definition.

```
Algorithm 1 (\mu + \lambda) EA
1: Initialisation:
   Initialise P_0 = \{x^{(1)}, \ldots, x^{(\mu)}\} with \mu individuals chosen uniformly a random from \{0, 1\}^n;
    t \leftarrow 0;
2: for i = 1, ..., \lambda do
        Selection for Reproduction: Choose x \in P_t uniformly at random;
3:
        Variation: Create y^{(i)} by flipping each bit in x with probability p_m;
 4:
 5: end for
   Selection for Replacement
 6:
    Create the new population P_{t+1} by choosing the best \mu
                                                                                     individuals
                                                                                                    out
                                                                                                           of
    {x^{(1)}, \ldots, x^{(\mu)}, y^{(1)}, \ldots, y^{(\lambda)}};
```

7: $t \leftarrow t + 1$; Continue at 2;

In order to apply the algorithm for the optimisation of a fitness function $f: \{0, 1\}^n \to \mathbb{R}$, some parameters need to be set. The population size μ , the offspring population size λ and the mutation rate p_m . Generally $p_m = 1/n$ is considered a good setting for the mutation rate. Also, in practical applications a stopping criterion has to be defined since the algorithm does not halt. A fixed number of generations or a fixed number of fitness function evaluations are usually decided in advance. Since the objective of the analysis is to calculate the time required to reach the optimal (approximate) solution for the first time, no stopping condition is required, and one can assume that the algorithms are allowed to run forever. The + symbol in the algorithm's name indicates that *elitist truncation selection* is applied. This means that the whole population consisting of both parents and offspring are sorted according to fitness and the best μ are retained for the next generation. Some criterion needs to be decided in case the best μ individuals are not uniquely defined. Ties between solutions of equal fitness may be broken uniformly at random. Often offspring are preferred over parents of equal fitness. In the latter case if $\mu = \lambda = 1$ are set, then the standard (1+1) EA is obtained, a very simple and well studied evolutionary algorithm. On the other hand if some stochastic selection mechanism was used instead of the elitist mechanism and a crossover operator was added as variation mechanism, then Algorithm 1 would become a genetic algorithm (GA) [11]. Given the importance of the (1+1) EA in this chapter, a formal definition is given in Algorithm 2.

Algorithm 2 (1+1) EA		
1:	Initialisa	
	Initialise <i>x</i>	$x^{(0)}$ uniformly a random

Initialise $x^{(0)}$ uniformly a random from $\{0,1\}^n$; $t \leftarrow 0$; 2: Variation: Create y by flipping each bit in $x^{(t)}$ with probability $p_m = 1/n$; 3: Selection for Replacement 4: if $f(y) \ge f(x^{(t)})$ then 5: $x^{(t+1)} \leftarrow y$

6: **end if**

7: $t \leftarrow t + 1$; Continue at 2;

The algorithm is initialised with a random bitstring. At each generation a new candidate solution is obtained by flipping each bit with probability $p_m = 1/n$. The number of bits that flip can be represented by a binomial random variable $X \sim Bin(n, p)$ where n is the number of bits (i.e., the number of trials) and p = 1/n is the probability of a success (i.e. a bit actually flips), while 1 - p = 1 - 1/n is the probability of a failure (i.e., the bit does not flip). Then, the expected number of bits that flip in one generation is given by the expectation of the binomial random variable, $\mathbb{E}[X] = n \cdot p = n \cdot 1/n = 1$.

The algorithm behaves in a very different way compared to the random local search (RLS) algorithm that flips *exactly* one bit per iteration. Although the (1+1) EA flips exactly one bit in expectation per iteration, many more bits may flip or even none at all. In particular, the (1+1) EA is a *global optimiser* because there is a positive probability that any point in the search space is reached in each generation. As a consequence, the algorithm will find the global optimum in finite time. On the other hand, RLS is a local optimiser since it gets stuck once it reaches a local optimum because it only flips one bit per iteration.

The probability that a binomial random variable $X \sim Bin(n, p)$ takes value j (i.e., j bits flip) is

$$\Pr\left(X=j\right) = \binom{n}{j} p^{j} (1-p)^{n-j}.$$

Hence, the probability that the (1+1) EA flips exactly one bit is

$$\Pr\left(X=1\right) = \binom{n}{1} \cdot \left(\frac{1}{n}\right) \cdot \left(1-\frac{1}{n}\right)^{n-1} = \left(1-\frac{1}{n}\right)^{n-1} \ge 1/e \approx 0.37$$

So the outcome of one generation of the (1+1) EA is similar to that of RLS only approximately 1/3 of the generations. The probability that two bits flip is exactly half the probability that one flips:

$$\Pr(X=2) = {\binom{n}{2}} \left(\frac{1}{n}\right)^2 \left(1-\frac{1}{n}\right)^{n-2}$$
$$= \frac{n(n-1)}{2} \left(\frac{1}{n}\right)^2 \left(1-\frac{1}{n}\right)^{n-2}$$
$$= \frac{1}{2} \left(1-\frac{1}{n}\right)^{n-1} \approx 1/(2e)$$

On the other hand the probability no bits flip at all is:

$$\Pr(X=0) = \binom{n}{0} (1/n)^0 \cdot (1-1/n)^n \approx 1/e$$

The latter result implies that in more than 1/3 of the iterations no bits flip. This should be taken into account when evaluating the fitness of the offspring, especially for expensive fitness functions.

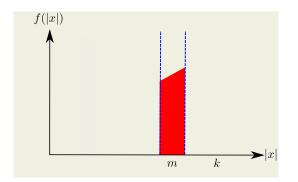


Figure 2: A linear unitation block of length m starting at position m + k and ending at position k. A linear unitation block of length n is the ONEMAX function.

In general, the probability that i bits flip decreases exponentially with i:

$$\Pr\left(X=i\right) = \binom{n}{i} \cdot \frac{1}{n^{i}} \cdot \left(1 - \frac{1}{n}\right)^{n-i} = \frac{1}{i!} \cdot \left(1 - \frac{1}{n}\right)^{n-i} \approx \frac{1}{i! \cdot e}$$

In the worst case all the bits may need to flip to reach the optimum in one step. This event has probability $1/n^n$. Since, this is always a lower bound on the probability of reaching the optimum in each generation, by a simple waiting time argument an upper bound of $O(n^n)$ may be derived for the expected runtime of the (1+1) EA on any pseudo-Boolean function $f : \{0, 1\}^n \to \mathbb{R}$. It is simple to design an example trap function for which the algorithm actually requires $\Theta(n^n)$ expected steps to reach the optimum [10]. This simple result further motivates why it is fundamental to gain a foundational understanding of how the runtime of stochastic search heuristics depends on the parameters of the problem and on the parameters of the algorithms.

4 Test Functions

Test functions are artificially designed to analyse the performance of stochastic search algorithms when they face optimisation problems with particular characteristics. These functions are used to highlight characteristics of function classes which may make the optimisation process easy or hard for a given algorithm. For this reason they are often referred to as *toy problems*. The analysis on test functions of simple and well understood structure has allowed the development of several general techniques for the analysis. Afterwards these techniques have allowed to analyse the same algorithms for more complicated problems with practical applications such as classical combinatorial optimisation problems. Furthermore, in recent years several standard techniques originally developed for simple algorithms have been extended to allow the analyses of more realistic algorithms. In this section the test functions that will be used as example functions throughout the chapter are introduced.

The most popular test function is ONEMAX (x) := $\sum_{i=1}^{n} x_i$ which simply counts the number of one-bits in the bitstring. The global optimum is a bitstring of only one-bits. ONEMAX is the easiest function with unique global optimum for the (1+1) EA [5].

A particularly difficult test function for stochastic search algorithms is the *needle-in-a-haystack* function. NEEDLE $(x) := \prod_{i=1}^{n} x_i$ consists of a huge plateau of fitness value zero apart from only one optimal point of fitness value one represented by the bitstring of only one-bits. This function is hard for search heuristics because all the search points apart from the optimum have the same fitness. As a consequence, the algorithms cannot gather any information about where the needle is by sampling search points.

Both ONEMAX and NEEDLE (as defined above) have the property that the function values only depend on the number of ones in the bitstring. The class of functions with this property is called *functions of unitation*

UNITATION
$$(x) := f\left(\sum_{i=1}^{n} x_i\right)$$

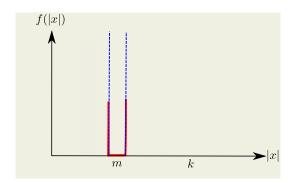


Figure 3: A gap unitation block of length m starting at position m + k and ending at position k. A gap unitation block of length n - 1 is the NEEDLE function.

Throughout this chapter, functions of unitation will be used as a general example class to demonstrate the use of the techniques that will be introduced. For simplicity of the analysis, the optimum is assumed to be the bitstring of only one-bits.

For the analysis the function of unitation will be divided into three different kinds of subblocks: linear blocks, gap blocks and plateau blocks. Each block will be defined by its length parameter m (i.e. the number of bits in the block) and by its position parameter k (i.e., each block starts at bitstrings with m + k zeroes and ends at bitstrings with k zeroes). Given a unitation function it is divided into sub-blocks proceeding from left to right from the all-zeroes bitstring towards the all-ones bitstring. If the fitness increases with the number of ones, then a *linear block* is created. The linear block ends when the function value stops increasing with the number of ones.

$$\text{LINEAR}(|x|) = \begin{cases} a|x| + b & \text{if } k < n - |x| \le k + m \\ 0 & \text{otherwise.} \end{cases}$$

See Figure 2 for an illustration.

If the fitness function decreases with the number of ones, then a *gap block* is created. The gap block ends when the fitness value reaches for the first time a higher value than the value at the beginning of the block.

$$GAP(|x|) = \begin{cases} a & \text{if } n - |x| = k + m \\ 0 & \text{otherwise.} \end{cases}$$

See Figure 3 for an illustration.

If the fitness remains the same as the number of ones in the bitstrings increases, then a *plateau block* is created. The block ends at the first point where the fitness value changes.

$$PLATEAU(|x|) = \begin{cases} a & \text{if } k < n - |x| \le k + m \\ 0 & \text{otherwise.} \end{cases}$$

See Figure 4 for an illustration.

By proceeding from left to right the whole search space is subdivided into blocks. See Figure 5 for an illustration. Let the unitation function be subdivided into r sub-functions f_1, f_2, \ldots, f_r , and let T_i be the runtime for an elitist search heuristic to optimise each sub-function f_i . Then by linearity of expectation, an upper bound on the expected runtime of an elitist stochastic search heuristic for the unitation function is:

$$\mathbb{E}[T] \leq \mathbb{E}\left[\sum_{i=1}^{r} T_{i}\right] = \sum_{i=1}^{r} \mathbb{E}[T_{i}].$$

Hence, an upper bound on the total runtime for the unitation function may be achieved by calculating upper bounds on the runtime for each block separately. Once these are obtained, summing all the bounds yields an upper bound on the total runtime. Attention needs to be put when calculating upper bounds on the runtime to overcome a plateau block when this is followed by a gap block because points straight after the end of the plateau will have lower fitness values, hence will not be accepted. In these special cases, the upper bound for the

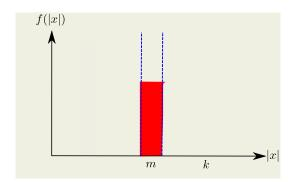


Figure 4: A plateau unitation block of length m starting at position m + k and ending at position k.

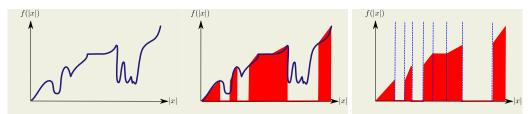


Figure 5: An illustration of how the search space of a unitation function may be subdivided into blocks of the three kinds.

PLATEAU block needs to be multiplied by the upper bound for the GAP block to achieve a correct upper bound on the runtime to overcome both blocks. In the remainder of the chapter upper and lower bounds for each type of block will be derived as example applications of the presented runtime analysis techniques. The reader, will then be able to calculate the runtime of the (1+1) EA and other evolutionary algorithms for any such unitation function.

By simply using waiting time arguments it is possible to derive upper and lower bounds on the runtime of the (1+1) EA for the GAP block. Assuming that the algorithm is at the beginning of the gap block then to reach the end it is *sufficient* to flip m zero-bits into one-bits and leave the other bits unchanged. On the other hand it is a *necessary* condition to flip at least m zero-bits because all search points achieved by flipping less than m zero-bits have a fitness value of zero and would not be accepted by selection. Given that there are m + kzero-bits available at the beginning of the block, the following upper and lower bounds on the probability of reaching the end of the block follows

$$\left(\frac{m+k}{nm}\right)^m \frac{1}{e} \le \binom{m+k}{m} \left(\frac{1}{n}\right)^m \frac{1}{e} \le p \le \binom{m+k}{m} \left(\frac{1}{n}\right)^m \le \left(\frac{(m+k)e}{nm}\right)^m.$$

Here the outer inequalities are achieved by using $\left(\frac{n}{k}\right)^k \leq {\binom{n}{k}} \leq {\binom{en}{k}}^k$ for $k \geq 1$. Then by simple waiting time arguments, the expected time for the (1+1) EA to optimise a GAP block of length m and position k is upper and lower bounded by

$$\left(\frac{nm}{(m+k)e}\right)^m \le \binom{m+k}{m}^{-1} n^m \le \mathbb{E}\left[T\right] \le en^m \binom{m+k}{m}^{-1} \le e\left(\frac{nm}{m+k}\right)^m.$$

5 Tail Inequalities

The runtime of a stochastic search algorithm A for a function (class) f is a random variable $T_{A,f}$ and the main goal of a runtime analysis is to calculate its expectation $\mathbb{E}[T_{A,f}]$. Sometimes the expected runtime may be particularly large, but there may also be a high probability that the actual optimisation time is significantly lower. In these cases a result about the *success probability* within t steps, helps considerably the understanding of the algorithm's performance. In other occasions it may be interesting to simply gain knowledge about the probability that the actual optimisation time deviates from the expected runtime. In such circumstances *tail*

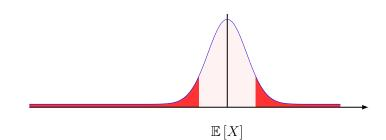


Figure 6: The expectation of a random variable and its probability distribution. The tails are highlighted in red.

inequalities turn out to be very useful tools by allowing to obtain bounds on the runtime that hold with high probability. An example of the expectation of a random variable and its probability distribution are given in Figure 6.

Given the expectation of a random variable, which often may be estimated easily, tail inequalities give bounds on the probability that the actual random variable deviates from its expectation [25, 24]. The most simple tail inequality is Markov's inequality. Many strong tail inequalities are derived from Markov's inequality.

Theorem 1 (Markov's Inequality). Let X be a random variable assuming only non-negative values. Then for all $t \in \mathbb{R}^+$,

$$\Pr(X \ge t) \le \frac{\mathbb{E}[X]}{t}.$$

The power of the inequality is that no knowledge about the random variable is required apart from it being non-negative.

Let X be a random variable indicating the number of bits flipped in one iteration of the (1+1) EA. As seen in the previous section, one bit is flipped per iteration in expectation, i.e., $\mathbb{E}[X] = 1$. One may wonder what is the probability that more than one bit is flipped in one time step. A straightforward application of Markov's Inequality reveals that in at least half of the iterations either one bit is flipped or none:

$$\Pr\left(X \ge 2\right) \le \frac{\mathbb{E}\left[X\right]}{2} = \frac{1}{2}$$

Similarly, one may want to gain some information on how many *ones* are contained in the bitstring at initialisation, given that in expectation there are $\mathbb{E}[X] = n/2$ (here X is a binomial random variable with parameters n and p = 1/2). An application of Markov's inequality yields that the probability of having more than (2/3)n ones at initialisation is bounded by

$$\Pr\left(X \ge (2/3)n\right) \le \frac{\mathbb{E}\left[X\right]}{(2/3)n} = \frac{n/2}{(2/3)n} = 3/4 \tag{1}$$

Since X is binomially distributed it is reasonable to expect that, for large enough n, the actual number of obtained ones at initialisation would be more concentrated around the expected value. In particular while the bound is obviously correct, the probability that the initial bitstring has more than (2/3)n ones is much smaller than 3/4. However, to achieve such a result more information about the random variable should be required by the tail inequality (i.e., that it is binomially distributed). An important class of tail inequalities used in the analysis of stochastic search heuristics are Chernoff bounds.

Theorem 2 (Chernoff Bounds). Let $X_1, X_2, ..., X_n$ be independent random variables taking values in $\{0, 1\}$. Define $X = \sum_{i=1}^n X_i$, which has expectation $E(X) = \sum_{i=1}^n \Pr(X_i = 1)$.

(a)
$$\Pr(X \le (1-\delta)\mathbb{E}[X]) \le e^{\frac{-\mathbb{E}[X]\delta^2}{2}}$$
 for $0 \le \delta \le 1$.

(b)
$$\Pr(X > (1+\delta)\mathbb{E}[X]) \le \left(\frac{e^{\delta}}{(1+\delta)^{1+\delta}}\right)^{\mathbb{E}[X]}$$
 for $\delta > 0$.

An application of Chernoff bounds reveals that the probability that the initial bitstring has more than (2/3)n one-bits is exponentially small in the length of the bitstring. Let $X = \sum_{i=1}^{n} X_i$ be the random variable summing up the random values X_i of each of the n

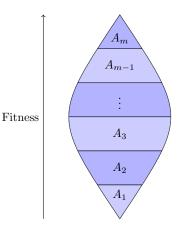


Figure 7: A partition of the search space satisfying the conditions of an f-based partition.

bits. Since each bit is initialised with probability 1/2, it holds that $Pr(X_i = 1) = 1/2$ and $\mathbb{E}[X] = n/2$. By fixing $\delta = 1/3$ it follows that $(1 + \delta)\mathbb{E}[X] = (2/3)n$ and finally by applying inequality (b),

$$\Pr(X > (2/3)n) \le \left(\frac{e^{1/3}}{(4/3)^{4/3}}\right)^{n/2} < \left(\frac{29}{30}\right)^{n/2}$$

In fact an exponentially small probability of deviating from n/2 by a constant factor of the search space c/n for any constant c > 0 may easily be obtained by Chernoff bounds.

6 Artificial Fitness Levels (AFL)

The artificial fitness levels technique is a very simple method to achieve upper bounds on the runtime of elitist stochastic optimisation algorithms. Albeit its simplicity, it often achieves very good bounds on the runtime.

The idea behind the method is to divide the search space of size 2^n into m disjoint fitnessbased partitions A_1, \ldots, A_m of increasing fitness such that $f(A_i) < f(A_j) \forall i < j$. The union of these partitions should cover the whole search space and the level of highest fitness A_m should contain the global optimum (or all global optima if there is more than one).

Definition 3. A tuple (A_1, A_2, \ldots, A_m) is an f-based partition of $f : \mathcal{X} \to \mathbb{R}$ if

- 1. $A_1 \cup A_2 \cup \cdots \cup A_m = \mathcal{X}$
- 2. $A_i \cap A_j = \emptyset$ for $i \neq j$
- 3. $f(A_1) < f(A_2) < \dots < f(A_m)$
- 4. $f(A_m) = \max_x f(x)$

For functions of unitation, a natural way of defining a fitness-based partition is to divide the search space into n + 1 levels, each defined by the number of ones in the bitstring. For the ONEMAX function, where fitness increases with the number of ones in the bitstring, the fitness levels would be naturally defined as $A_i := \{x \in \{0, 1\}^n \mid \text{ONEMAX}(x) = i\}.$

6.1 AFL - Upper Bounds

Given a fitness-based partition of the search space, it is obvious that an elitist algorithm using only one individual will only accept points of the search space that belong to levels of higher or equal fitness to the current level. Once a new fitness level has been reached, the algorithm will never return to previous levels. This implies that each fitness level has to be left at most once by the algorithm. Since in the worst case all fitness levels are visited, the sum of the expected times to leave all levels is an upper bound on the expected time to reach the global optimum. The artificial fitness levels method simplifies this idea by only requiring a lower bound s_i on the probability of leaving each level A_i rather than asking for the exact probabilities to leave each level. **Theorem 4** (Artificial Fitness Levels). Let $f : \mathcal{X} \to \mathbb{R}$ be a fitness function, $A_1 \ldots A_m$ a fitness-based partition of f and $s_1 \ldots s_{m-1}$ be lower bounds on the corresponding probabilities of leaving the respective fitness levels for a level of better fitness. Then the expected runtime of an elitist algorithm using a single individual is $\mathbb{E}[T_{A,f}] \leq \sum_{i=1}^{m-1} 1/s_i$.

The artificial fitness level method will now be applied to derive an upper bound on the expected runtime of (1+1) EA for the ONEMAX function. Afterwards, the bound will be generalised to general linear blocks of unitation.

Theorem 5. The expected runtime of the (1+1) EA on ONEMAX is $O(n \ln n)$.

Proof. The artificial fitness levels method will be applied to the n + 1 partitions defined by the number of ones in the bitstring, i.e., $A_i := \{x \in \{0,1\}^n \mid \text{ONEMAX}(x) = i\}$. This means that all bitstrings with i ones and n - i zeroes belong to fitness level A_i . For each level A_i , the method requires a lower bound on the probability of reaching any level A_j where j > i. To reach a level of higher fitness it is necessary to increase the number of ones in the bitstring. However, it is sufficient to flip a zero into a one and leave the remaining bits unchanged. Since the probability of flipping a bit is 1/n and there are n - i zeroes that may be flipped, a lower bound on the probability to reach a level of higher fitness from level A_i is:

$$s_i \ge (n-i) \cdot \frac{1}{n} \cdot \left(1 - \frac{1}{n}\right)^{n-1} \ge \frac{n-i}{en}$$

where $(1-1/n)^{n-1}$ is the probability of leaving n-1 bits unchanged and the inequality follows because $(1-1/n)^{n-1} \ge 1/e$ for all $n \in \mathbb{N}$.

Then by the artificial fitness levels method (Theorem 4),

$$\mathbb{E}\left[T_{(1+1) \ EA, ONEMAX}\right] \le \sum_{i=0}^{m-1} 1/s_i \le \sum_{i=0}^{n-1} \frac{en}{n-i} = en \sum_{i=1}^n \frac{1}{i} = O(n \ln n).$$

Theorem 6. The expected runtime of the (1+1)-EA for a linear block of length m ending at position k is $O(n \ln((m+k)/k))$.

Proof. Apply the artificial fitness levels method where each partition A_i consists of the bitstrings in the block with *i* zeroes. Then the probability of leaving a fitness level is bounded by $s_i \ge i/n \cdot (1-1/n)^{n-1} \ge i/en$. Given that at most *m* fitness levels need to be left and that the block starts at position m + k and ends at position *k*, by Theorem 4 the expected runtime is:

$$\mathbb{E}[T] \le \sum_{i=k+1}^{k+m} \frac{en}{i} \le en \sum_{i=k+1}^{k+m} \frac{1}{i} \le en \left(\sum_{i=1}^{k+m} \frac{1}{i} - \sum_{i=1}^{k} \frac{1}{i} \right) \le en \ln\left(\frac{m+k}{k}\right)$$

6.2 AFL - Lower Bounds

Recently Sudholt introduced an artificial fitness levels method to obtain lower bounds on the runtime of stochastic search algorithms [35]. Since lower bounds are aimed for, apart from the probabilities of leaving each fitness level, the method needs to also take into account the probability that some levels may be skipped by the algorithm.

Theorem 7. Consider a fitness function $f : \mathcal{X} \to \mathbb{R}$ and $A_1 \dots A_m$ a fitness-based partition of f. Let u_i be the probability of starting in level A_i , s_i be an upper bound on the probability of leaving A_i and $p_{i,j}$ be an upper bound on the probability of jumping from level A_i to level A_j . If there exists some $0 < \chi \leq 1$ such that for all j > i

$$p_{i,j} \ge \chi \cdot \sum_{k=j}^{m-1} p_{i,k},$$

then the expected runtime of an elitist algorithm using a single individual is

$$\mathbb{E}[T_{A,f}] \ge \chi \cdot \sum_{i=1}^{m-1} u_i \sum_{j=i}^{m-1} \frac{1}{s_j}$$

The method will first be illustrated for the (1+1) EA on the ONEMAX function. Afterwards, the result will be generalised to general linear blocks of unitation.

Theorem 8. The expected runtime of the (1+1) EA on ONEMAX is $\Omega(n \ln n)$.

Proof. Apply the artificial fitness levels method on the n+1 partitions defined by the number of ones in the bitstring, i.e., $A_i := \{x \in \{0, 1\}^n \mid \text{ONEMAX}(x) = i\}$. This means that all bitstrings with i ones and n-i zeroes belong to fitness level A_i . To apply the artificial fitness levels method, bounds on s_i and χ need to be derived. An upper bound on the probability of leaving fitness level A_i is simply $s_i \leq (n-i)/n$ because it is a necessary condition that at least one zero flips to reach a better fitness level. The bound follows because each bit flips with probability 1/n and there are n-i zeroes available to be flipped. In order to obtain an upper bound on χ , the method requires a lower bound on $p_{i,j}$ and an upper bound on $\sum_{k=j}^{m-1} p_{i,k}$. For the lower bound on $p_{i,j}$ notice that in order to reach level A_j , it sufficient to flip j-i zeroes out of the n-i zeroes available and leave all the other bits unchanged. Hence the following bound is obtained:

$$p_{ij} \ge {\binom{n-i}{j-i}} \left(\frac{1}{n}\right)^{j-i} \left(1-\frac{1}{n}\right)^{n-(j-i)}$$

For an upper bound on the sum, notice that to reach any level A_k $k \ge j$ from level A_i it is necessary to flip at least j - i zeroes out of the n - i available zeroes. So,

$$\sum_{k=j}^{n-1} p_{i,k} \le \binom{n-i}{j-i} \left(\frac{1}{n}\right)^{j-i}$$

and for $\chi := 1/e$ the condition of Theorem 7 is satisfied as follows:

$$p_{i,j} \ge \left(1 - \frac{1}{n}\right)^{n - (j-i)} \cdot \sum_{k=j}^{n-1} p_{i,k} \ge \chi \cdot \sum_{k=j}^{n-1} p_{i,k}$$

By Eq. (1), the probability that the initial search point has less than (2/3)n 1-bits is at least

$$\sum_{i=1}^{(2/3)n} u_i \ge 1 - \frac{3}{4}$$

The statement of Theorem 7 now yields

$$\mathbb{E}\left[T_{A,f}\right] \ge \left(\frac{1}{e}\right) \cdot \sum_{i=1}^{n-1} u_i \sum_{j=i}^{n-1} \frac{1}{s_j}$$
$$> \left(\frac{1}{e}\right) \cdot \left(\sum_{i=1}^{(2/3)n} u_i\right) \sum_{j=(2/3)n}^{n-1} \frac{1}{s_j}$$
$$\ge \left(\frac{1}{e}\right) \cdot \left(1 - \frac{3}{4}\right) \sum_{j=(2/3)n}^{n-1} \frac{n}{n-j}$$
$$\ge \left(\frac{n}{4e}\right) \cdot \sum_{j=1}^{n/3} \frac{1}{j}.$$

It now follows that $\mathbb{E}[T_{A,f}] = \Omega(n \log n)$.

Similarly the following result may also be proved for linear blocks of unitation functions by defining the fitness partitions as $A_i := \{x : n - |x| = k + m - i\}$ for $0 \le i \le m$.

Theorem 9. The expected runtime of the (1+1)-EA for a linear block of length m ending at position k is $\Omega(n \ln((m+k)/k))$.

6.3 Level-based analysis of non-elitist populations

A weakness with the classical artificial fitness level technique is that it is limited to search heuristics that only keep one solution, such as the (1+1) EA, and it heavily relies on the selection mechanism to use elitism. [4] recently introduced the so-called *level-based analysis*, a generalisation of fitness level theorems for non-elitist evolutionary algorithms which is also applicable to search heuristics with populations, and using higher arity operators such as crossover.

Their theorem applies to any algorithm that can be expressed in the form of Algorithm 3, such as genetic algorithms [4] and estimation of distribution algorithms UMDA [7]. The main component of the algorithm is a random operator D which given the current population $P_t \in \mathcal{X}^{\lambda}$ returns a probability distribution $D(P_t)$ over the search space \mathcal{X} . The next population P_{t+1} is obtained by sampling individuals independently from this distribution.

Algorithm 3 Population-based algorithm with independent sampling

1: Initialisation:

- $t \leftarrow 0$; Initialise P_t uniformly at random from \mathcal{X}^{λ} .
- 2: Variation and Selection:
- 3: for $i = 1 \dots \lambda$ do
- Sample $P_{t+1}(i) \sim D(P_t)$
- 4: end for
- 5: $t \leftarrow t + 1$; Continue at 2

In contrast to classical fitness-level theorems, the level-based theorem (Theorem 10) only assumes a partition (A_1, \ldots, A_{m+1}) of the search space \mathcal{X} , and not an *f*-based partition (see Definition 3). Each of the sets $A_j, j \in [m+1]$ is called a *level*, and the symbol $A_j^+ := \bigcup_{i=j+1}^{m+1} A_i$ denotes the set of search points above level A_j . Given a constant $\gamma_0 \in (0, 1)$, a population $P \in \mathcal{X}^{\lambda}$ is considered to be at level A_j with respect to γ_0 if $|P \cap A_{j-1}^+| \ge \gamma_0 \lambda$ and $|P \cap A_j^+| < \gamma_0 \lambda$ meaning that at least a γ_0 fraction of the population is in level A_j or higher.

Theorem 10 ([4]). Given any partition of a finite set \mathcal{X} into m non-overlapping subsets (A_1, \ldots, A_{m+1}) , define $T := \min\{t\lambda \mid |P_t \cap A_{m+1}| > 0\}$ to be the first point in time that elements of A_{m+1} appear in P_t of Algorithm 3. If there exist parameters $z_1, \ldots, z_m, z_* \in (0, 1]$, $\delta > 0$, and a constant $\gamma_0 \in (0, 1)$ such that for all $j \in [m]$, $P \in \mathcal{X}^{\lambda}$, $y \sim D(P)$ and $\gamma \in (0, \gamma_0]$ it holds

(C1)
$$\Pr\left(y \in A_{j}^{+} \mid |P \cap A_{j-1}^{+}| \geq \gamma_{0}\lambda\right) \geq z_{j} \geq z_{*}$$

(C2) $\Pr\left(y \in A_{j}^{+} \mid |P \cap A_{j-1}^{+}| \geq \gamma_{0}\lambda \text{ and } |P \cap A_{j}^{+}| \geq \gamma\lambda\right) \geq (1+\delta)\gamma, \text{ and}$
(C3) $\lambda \geq \frac{2}{a} \ln\left(\frac{16m}{ac\varepsilon z_{*}}\right) \text{ with } a = \frac{\delta^{2}\gamma_{0}}{2(1+\delta)}, \varepsilon = \min\{\delta/2, 1/2\} \text{ and } c = \varepsilon^{4}/24$
then

$$\mathbb{E}[T] \le \frac{2}{c\varepsilon} \left(m\lambda(1 + \ln(1 + c\lambda)) + \sum_{j=1}^{m} \frac{1}{z_j} \right).$$

The theorem provides an upper bound on the expected optimisation time of Algorithm 3 if it is possible to find a partition (A_1, \ldots, A_{m+1}) of the search space \mathcal{X} and accompanying parameters $\gamma_0, \delta, z_1, \ldots, z_m, z_*$ such that conditions (C1), (C2), and (C3) are satisfied. Condition (C1) requires a non-zero probability z_j of creating an individual in level A_{j+1} or higher if there are already at least $\gamma_0 \lambda$ individuals in level A_j or higher. In typical applications, this imposes some conditions on the variation operator. The condition is analogous to the probability s_j in the artificial fitness level technique. Condition (C2) requires that if in addition there are $\gamma \lambda$ individuals at level A_{j+1} or better, then the probability of producing an individual in level A_{j+1} or better should be larger than γ by a multiplicative factor $1 + \delta$. In typical applications, this imposes some conditions on the strength of the selective pressure in the algorithm. Finally, condition (C3) imposes minimal requirements on the population size in terms of the parameters above.

As an example application of the level-based theorem, the (μ, λ) EA is analysed, which is the non-elitist variant of the $(\mu + \lambda)$ EA shown in Algorithm 1. The two algorithms differ in the selection step (line 6) where the new population P_{t+1} in (μ, λ) EA is chosen as the best μ individuals out of $\{y_1, \ldots, y_\lambda\}$ and breaking ties uniformly at random. While the $(\mu + \lambda)$ EA always retains the best μ individuals in the population (hence the name elitist), the (μ, λ) EA always discards the old individuals $x^{(1)}, \ldots, x^{(\mu)}$.

At first sight, it may appear as if the (μ, λ) EA cannot be expressed in the form of Algorithm 3. The μ individuals $x^{(1)}, \ldots, x^{(\mu)}$ that are kept in each generation are not independent due to the inherent sorting of the offspring. However, taking a different perspective, the population of the algorithm at time t could also be interpreted as the λ offspring $y^{(1)}, \ldots, y^{(\lambda)}$. In this alternative interpretation, the new population is now created by sampling uniformly at random among the μ best individuals in the population, and applying the mutation operator. The operator D in Algorithm 3 can now be defined as in Algorithm 4.

Algorithm 4 Operator D corresponding to (μ, λ) EA

1: Selection:

Sort the population $P_t = (y^{(1)}, \ldots, y^{(\lambda)})$ such that $f(y^{(1)}) \ge f(y^{(2)}) \ge \ldots \ge f(y^{(\lambda)})$. Select x uniformly at random among $\{y^{(1)}, \ldots, y^{(\mu)}\}$. 2: Variation (mutation):

- Create x' by flipping each bit in x with probability χ/n .
- 3: return x'

The following lemma will be useful when estimating the probability that the mutation operator does not flip any bit positions.

Lemma 11. For any $\delta \in (0,1)$ and $\chi > 0$, if $n \ge (\chi + \delta)(\chi/\delta)$ then

$$\left(1-\frac{\chi}{n}\right)^n \ge (1-\delta)e^{-\chi}.$$

Proof. Note first that $\ln(1-\delta) < -\delta$, hence

$$\left(\frac{n}{\chi}-1\right)(\chi-\ln(1-\delta)) \ge n+\frac{n\delta}{\chi}-(\chi+\delta) \ge n.$$

By making use of the fact that $(1-1/x)^{x-1} \ge 1/e$ and simplifying the exponent n as above

$$\left(1-\frac{\chi}{n}\right)^n \ge \left[\left(1-\frac{\chi}{n}\right)^{(n/\chi)-1}\right]^{\chi-\ln(1-\delta)} \ge (1-\delta)e^{-\chi}.$$

The expected optimisation time of the (μ, λ) EA on ONEMAX can now be expressed in terms of the mutation rate χ/n and the problem size n assuming some constraints on the population sizes μ and λ . The theorem is valid for a wide range of mutation rates χ/n . In the classical setting of $\chi = 1$, the expected optimisation time reduces to $O(n\lambda \ln \lambda)$.

Theorem 12. The expected optimisation time of the (μ, λ) EA with bitwise mutation rate χ/n where $\chi \in (0, n/2)$, and population sizes μ and λ satisfying for any constant $\delta \in (0, 1)$

$$\frac{\lambda}{\mu} \ge \left(\frac{1+\delta}{1-\delta}\right)e^{\chi}, \quad and \quad \lambda \ge \frac{4}{\delta^2 e^{\chi}}\ln\left(\frac{24576n(n+1)}{\delta^7\chi}\right)$$

on ONEMAX is for any $n \ge (\chi + \delta)/(\chi/\delta)$ no more than

$$\frac{1536n}{\delta^5} \left(\lambda \ln(\lambda) + \frac{e^{\chi} \ln(n+2)}{\chi(1-\delta)} \right) + O(n\lambda).$$

Proof. Apply the level-based theorem with the same m := n + 1 partitions as in the proof of Theorem 8. Since the parameter δ is assumed to be some constant $\delta \in (0, 1)$, it also holds that the parameters a, ε , and c are positive constants. The parameters $\gamma_0, z_1, \ldots, z_m$, and z_* will be chosen later.

To verify that conditions (C1) and (C2) hold for any $j \in [m]$, it is necessary to estimate the probability that operator D produces a search point x' with j + 1 one-bits when applied to a population P containing at least $\gamma_0 \lambda$ individuals, each having at least j one-bits (formally $|P \cap A_{j-1}^+| \geq \gamma_0 \lambda$). Such an event is called a *successful sample*.

Condition (C1) asks for bounds z_j for each $j \in [m]$ on the probability that the search point x' returned by Algorithm 4 contains j + 1 one-bits. First chose the parameter setting $\gamma_0 := \mu/\lambda$. This parameter setting is convenient, because the selection step in Algorithm 4 always picks an individual x among the best $\mu = \gamma_0 \lambda$ individuals in the population. By the assumption that $|P \cap A_{j-1}^+| \ge \gamma_0 \lambda$, the algorithm will always select an individual x containing at least j + i one-bits for some non-negative integer $i \ge 0$.

Assume without loss of generality, that the first j bit-positions in the selected individual x are one-bits, and let $k, j < k \leq n$, be any of the other bit positions. If there is a zero-bit in position k or if $i \geq 2$, then a successful sample occurs if the mutation operator flips only bit position k. If there is a one-bit in position k, and if i = 1, then the step is still successful if the mutation operator flips none of the bit positions. Since the probability of not flipping a position is higher than the probability of flipping a position, i.e., $1 - \chi/n \geq \chi/n$, the probability of a successful sample is therefore in both cases at least

$$(n-j)(\chi/n)(1-\chi/n)^{n-1}.$$
 (2)

By Lemma 11, the probability above is at least $z_j := (n - j)(\chi/n)e^{-\chi}(1 - \delta)$. The parameter z_* is chosen to be the minimal among these probabilities, i.e. $z_* := (\chi/n)e^{-\chi}(1 - \delta)$.

Condition (C2) assumes in addition that $\gamma \lambda < \mu$ individuals have fitness j + 1 or higher. In this case, it suffices that the selection mechanism picks one of the best $\gamma \lambda$ individuals among the μ individuals, and that none of the bits are mutated in the selected individual. The probability of this event is at least

$$\frac{\gamma\lambda}{\mu}(1-\chi/n)^n \ge \frac{\gamma\lambda}{\mu}e^{-\chi}(1-\delta)$$

Hence, to satisfy condition (C2), it suffices to require that

$$\frac{\gamma\lambda}{\mu}\exp(-\chi)(1-\delta) \ge \gamma(1+\delta),$$

which is true whenever

$$\frac{\lambda}{\mu} \ge \left(\frac{1+\delta}{1-\delta}\right)e^{\chi}.$$

To check condition (C3), notice that $\varepsilon = \delta/2$, and $c = \delta^4/384$, hence

$$a = \frac{\delta^2(\lambda/\mu)}{2(1+\delta)} \ge \frac{\delta^2 e^{\chi}}{2(1-\delta)}, \text{ and}$$
$$c\varepsilon z_* \ge \frac{\delta^2 \chi}{2n} c\varepsilon = \frac{\delta^7 \chi}{1536n}$$

Condition (C3) is now satisfied, because the population size λ is required to fulfil

$$\frac{2}{a}\ln\left(\frac{16m}{ac\varepsilon z_*}\right) \le \frac{4(1-\delta)}{\delta^2 e^{\chi}}\ln\left(\frac{24576mn}{\delta^7\chi}\right) \le \lambda$$

All conditions are satisfied, and the theorem follows.

a

6.4 Conclusions

The artificial fitness levels method was first described by Wegener [37]. The original method was designed for the achievement of upper bounds on the runtime of stochastic search heuristics using only one individual such as the (1+1) EA. Since then, several extensions of the method have been devised for the analysis of more sophisticated algorithms. Sudholt introduced the method presented in Section 7 for the obtainment of lower bounds on the runtime [35]. In an early study, [38] used a potential function that generalises the fitness level argument of [37] to analyse the $(\mu+1)$ EA. His analysis achieved tight upper bounds on the runtime of the $(\mu+1)$ EA on LEADINGONES and ONEMAX by waiting for a sufficient amount of individuals of the population to take over a given fitness level A_i before calculating the probability to reach a fitness level of higher fitness. Chen et al. extended the analysis to offspring populations by analysing the (N+N) EA, also taking into account the take over process [2]. Lehre introduced a general fitness-level method for arbitrary population-based EAs with non-elitist selection mechanisms and unary variation operators [20]. This technique was later generalised further into the level-based method presented in Section 6.3 [4]. The method allows the analysis of sophisticated non-elitist heuristics such as genetic algorithms equipped with mutation, crossover and stochastic selection mechanisms, both for classical as well as noisy and uncertain optimisation [6].

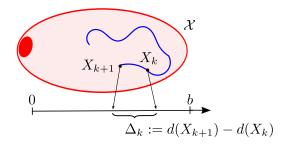


Figure 8: An illustration of the drift Δ at time step k of a process represented by the random variable X and a distance function d.

7 Drift Analysis

Drift analysis is a very flexible and powerful tool that is widely used in the analysis of stochastic search algorithms. The high level idea is to predict the long term behaviour of a stochastic process by measuring the expected progress towards a target in a single step. Naturally, a measure of progress needs to be introduced, which is generally called a *distance function*. Given a random variable X_k representing the current state of the process at step k, over a finite set of states S, a distance function $d: S \to \mathbb{R}^+_0$ is defined such that $d(X_k) = 0$ if and only if X_k is a target point (e.g., the global optimum). Drift analysis aims at deriving the expected time to reach the target by analysing the decrease in distance in each step, i.e., $d(X_{k+1}) - d(X_k)$. The expected value of this decrease in distance, $\Delta_k = \mathbb{E}[d(X_{k+1}) - d(X_k) | X_k]$ is called the *drift*. See Figure 8 for an illustration. If the initial distance from the target is $d(X_0)$ and a bound on the drift Δ (i.e., the expected improvement in each step) is known, then bounds on the expected runtime to reach the target may be derived.

7.1 Additive Drift Theorem

The additive drift theorem was introduced to the field of evolutionary computation by He and Yao [12]. The theorem allows to derive both upper and lower bounds on the runtime of stochastic search algorithms. Consider a distance function $Y_k = d(X_k)$ indicating the current distance, at time k, of the stochastic process from the optimum. The theorem simply states that if at each time step k, the drift is *at least* some value $-\varepsilon$ (i.e., the process has moved closer to the target) then the expected number of steps to reach the target is *at most* Y_0/ε .

Theorem 13 (Additive Drift Theorem). Given a stochastic process X_1, X_2, \ldots over an interval $[0, b] \subset \mathbb{R}$ and a distance function $d : S \to \mathbb{R}^+_0$ such that $d(X_k) = 0$ if and only if X contains the target. Let $Y_k = d(X_k)$ for all k, define $T := \min\{k \ge 0 \mid Y_k = 0\}$, and assume $\mathbb{E}[T] < \infty$.

Verify the following conditions:

 $(C1+) \forall k \quad \mathbb{E}\left[Y_{k+1} - Y_k \mid Y_k > 0\right] \le -\varepsilon$

$$(C1-) \ \forall k \quad \mathbb{E}\left[Y_{k+1} - Y_k \mid Y_k > 0\right] \ge -\varepsilon$$

Then,

- 1. If (C1+) holds for an $\varepsilon > 0$, then $\mathbb{E}[T \mid Y_0] \leq b/\varepsilon$.
- 2. If (C1-) holds for an $\varepsilon > 0$, then $\mathbb{E}[T \mid Y_0] \ge Y_0/\varepsilon$.

An Example application of the additive drift theorem follows concerning the (1+1) EA for plateau blocks of functions of unitation of length m positioned such that $k > n/2 + \varepsilon n$.

Theorem 14. The expected runtime of the (1+1)-EA for a plateau block of length m ending at position $k > n/2 + \varepsilon n$ is $\Theta(m)$.

Proof. The additive drift theorem will be applied to derive both upper and lower bounds on the expected runtime. The starting point is a bitstring X_0 with m + k zeroes and the target point is a bitstring X_t with k zeroes. Choose to use the natural distance function

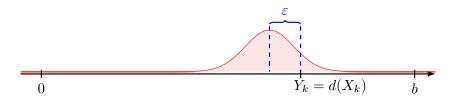


Figure 9: An illustration of the condition of the Additive Drift Theorem. If the expected distance to the optimum decreases of at least ε at each step (i.e., condition C1+), then an upper bound on the runtime is achieved. If the distance decreases of at most ε at each step (i.e., condition C1-), then a lower bound on the runtime is obtained.

 $Y_t = d(X_t) := n - |X_t|$ that counts the number of zeroes in the bitstring. Subtract k from the distance such that target points with k zeroes have distance 0 and the initial point has distance m. As long as points on the plateau are generated, they will be accepted because all plateau points have equal fitness. Given that each bit flips with probability 1/n, and at each step the current search point has Y_t zeroes and $n - Y_t$ ones, the drift is

$$\Delta_t := \mathbb{E}\left[Y_t - Y_{t+1} \mid Y_t > 0\right] = \frac{Y_t}{n} - \frac{n - Y_t}{n} = \frac{2 \cdot Y_t}{n} - 1$$

A lower bound on the drift is obtained by considering that as long as the end of the plateau has not been reached there are always at least k zeroes that may be flipped (i.e., $Y_t \ge k$). Accordingly for an upper bound, at most m + k zeroes may be available to be flipped (i.e., $Y_t \le m + k$). Hence,

$$\frac{2k}{n} - 1 \le \Delta_t \le \frac{2(m+k)}{n} - 1$$

Then by additive drift analysis (Theorem 13),

$$\mathbb{E}\left[T \mid Y_0\right] \le \frac{m}{(2k)/n - 1} = \frac{mn}{2k - n} = O(m)$$

and

$$\mathbb{E}\left[T \mid Y_0\right] \ge \frac{m}{2(m+k)/n - 1} = \frac{mn}{2(m+k) - n} = \Omega(m)$$

where the last equalities hold as long as $k > n/2 + \varepsilon n$.

Note again that if the plateau block is followed by a gap block, then an upper bound on the expected time to optimise both blocks is achieved by multiplying the upper bounds obtained for each block. This is necessary because points in the gap will not be accepted by the (1+1) EA.

7.2 Multiplicative Drift Theorem

In the additive drift theorem the worst case decrease in distance is considered. If the expected decrease in distance changes considerably in different areas of the search space, then the estimate on the drift may be too pessimistic for the obtainment of tight bounds on the expected runtime.

Drift analysis of the (1+1) EA for the classical ONEMAX function will serve as an example of this problem. Since the global optimum is the all-ones bitstring and the fitness increases with the number of ones a natural distance function is $Y_t = d(X_t) = n - \text{ONEMAX}(X_t)$ which simply counts the number of zeroes in the current search point. Then the distance will be zero once the optimum is found. Points with less one-bits than the current search point will not be accepted by the algorithm because of their lower fitness. So the drift is always positive, i.e., $\Delta_t \geq 0$ and the amount of progress is the expected number of ones gained in each step. In order to find an upper bound on the runtime, a lower bound on the drift is needed (i.e., the worst case improvement). Such worst case occurs when the current search point is optimal except for one 0-bit. In this case the maximum decrease in distance that may be achieved in a step is $Y_t - Y_{t+1} = 1$ and to achieve such progress it is necessary that the algorithm flips the zero into a one and leaves the other bits unchanged. Hence, the drift is

$$\Delta_t \ge 1 \cdot \frac{1}{n} \left(1 - \frac{1}{n} \right)^{n-1} \ge \frac{1}{en} := \varepsilon$$

Since the expected initial distance is $\mathbb{E}[Y_0] = n/2$ due to random initialisation, the drift theorem yields

$$\mathbb{E}\left[T \mid Y_0\right] \le \frac{\mathbb{E}\left[Y_0\right]}{\varepsilon} = \frac{n/2}{1/(en)} = e/2 \cdot n^2 = O(n^2)$$

In Section 6 it was proven that the runtime of the (1+1) EA for ONEMAX is $\Theta(n \ln n)$, hence a bound of $O(n^2)$ is not tight. The reason is that on functions such as ONEMAX the amount of progress made by the algorithm depends crucially on the distance from the optimum. For ONEMAX in particular, larger progress per step is achieved when the current search point has many zeroes that may be flipped. As the algorithm approaches the optimal solution the amount of expected progress in each step becomes smaller because search points have increasingly more one-bits than zero-bits in the bitstring. In such cases a distance function that takes into account these properties of the objective function needs to be used. For ONEMAX a correct bound is achieved by using a distance function that is logarithmic in the number of zeroes *i*, i.e., $Y_t = d(X_t) := \ln(i+1)$ where a 1 is added to *i* in the argument of the logarithm such that the global optimum has distance zero (i.e., $\ln(1) = 0$). With such distance measure, the decrease in distance when flipping a zero and leaving the rest of the bitstring unchanged is

$$\ln(i+1) - \ln(i) = \ln\left(1 + \frac{1}{i}\right) \ge \frac{1}{2i}$$

where the last inequality holds for all $i \ge 1$. Since it is sufficient to flip a zero and leave everything else unchanged to obtain an improvement, the drift is

$$\Delta_t \ge \frac{i}{en} \cdot \frac{1}{2i} = \frac{1}{2en} := \epsilon$$

Given that the maximum possible distance is $Y_0 \ge \ln(n+1)$, the drift theorem yields

$$\mathbb{E}\left[T\right] \le \frac{Y_0}{1/(2en)} = 2en \cdot \ln(n+1) = O(n\ln n).$$

The multiplicative drift theorem was introduced as a handy tool to deal with situations as the one described above where the amount of progress depends on the distance from the target.

Theorem 15 (Multiplicative Drift Theorem [8]). Let $\{X_t\}_{t\in\mathbb{N}_0}$ be random variables describing a Markov process over a finite state space $S \subseteq \mathbb{R}$. Let T be the random variable that denotes the earliest point in time $t \in \mathbb{N}_0$ such that $X_t = 0$. If there exist δ , c_{\min} , $c_{\max} > 0$ such that for all t < T,

1. $\mathbb{E}[X_t - X_{t+1} \mid X_t] \geq \delta X_t$ and

2. $c_{\min} \leq X_t \leq c_{\max}$,

then

$$\mathbb{E}\left[T\right] \le \frac{2}{\delta} \cdot \ln\left(1 + \frac{c_{\max}}{c_{\min}}\right)$$

The following derivation of an upper bound on the runtime of the (1+1) EA for linear blocks illustrates the multiplicative drift theorem.

Theorem 16. The expected time for the (1+1)-EA to optimise a linear unitation block of length m ending at position k is $O(n \ln((m+k)/k))$

Proof. Let X_t be the number of zero-bits in the bitstring at time step t, representing the distance from the end of the linear block. By remembering that increases in distance are not accepted due to elitism, the expected decrease in distance at time step can be bounded by

$$\mathbb{E}\left[X_{t+1}|X_t\right] \le X_t - 1 \cdot \frac{X_t}{en} = X_t \left(1 - \frac{1}{en}\right)$$

simply by considering that if a zero-bit is flipped and nothing else then the distance decreases by 1. Then the drift is:

$$\mathbb{E}\left[X_t - X_{t+1} | X_t\right] \ge X_t - X_t \left(1 - \frac{1}{en}\right) = \frac{1}{en} X_t := \delta X_t$$

By fixing $k = c_{\min} \leq X_t \leq c_{\max} = m + k$ the multiplicative drift theorem yields

$$\mathbb{E}\left[T\right] \le \frac{2}{\delta} \cdot \ln\left(1 + \frac{c_{\max}}{c_{\min}}\right) = 2en\ln(1 + (m+k)/k) = O(n\ln((m+k)/k))$$

By fixing $1 = c_{\min} \leq X_t \leq c_{\max} = n$ an $O(n \ln n)$ bound on the expected runtime of the (1+1) EA for ONEMAX is achieved.

7.3 Variable Drift Theorem

The multiplicative drift theorem is applicable when the drift of a stochastic process is linear with respect to the current position. However, in some stochastic processes, the drift is non-linear in the current position, i.e.,

$$\mathbb{E}\left[X_t - X_{t+1} \mid X_t \ge x_{\min}\right] \ge h(X_t) \tag{3}$$

for some function h. The following variable drift theorem provides bounds on the expectation and the tails of the hitting time distribution of such processes, given some assumptions about the function h.

Theorem 17 (Corollary 1 in [22]). Let $(X_t)_{t\geq 0}$, be a stochastic process over some state space $S \subseteq \{0\} \cup [x_{\min}, x_{\max}]$, where $x_{\min} \geq 0$. Let $h: [x_{\min}, x_{\max}] \to \mathbb{R}^+$ be a differentiable function. Then the following statements hold for the first hitting time $T := \min\{t \mid X_t = 0\}$.

(i) If $\mathbb{E}[X_t - X_{t+1} \mid X_t \ge x_{\min}] \ge h(X_t)$ and $h'(x) \ge 0$, then

$$\mathbb{E}\left[T \mid X_0\right] \le \frac{x_{\min}}{h(x_{\min})} + \int_{x_{\min}}^{X_0} \frac{1}{h(y)} \,\mathrm{d}y.$$

(ii) If $\mathbb{E}[X_t - X_{t+1} \mid X_t \ge x_{\min}] \le h(X_t)$ and $h'(x) \le 0$, then

$$\mathbb{E}\left[T \mid X_0\right] \ge \frac{x_{\min}}{h(x_{\min})} + \int_{x_{\min}}^{X_0} \frac{1}{h(y)} \,\mathrm{d}y.$$

(iii) If $\mathbb{E}[X_t - X_{t+1} \mid X_t \ge x_{\min}] \ge h(X_t)$ and $h'(x) \ge \lambda$ for some $\lambda > 0$, then

$$\Pr\left(T \ge t \mid X_0\right) < \exp\left(-\lambda\left(t - \frac{x_{\min}}{h(x_{\min})} - \int_{x_{\min}}^{X_0} \frac{1}{h(y)} \,\mathrm{d}y\right)\right).$$

(iv) If $\mathbb{E}[X_t - X_{t+1} \mid X_t \ge x_{\min}] \le h(X_t)$ and $h'(x) \le -\lambda$ for some $\lambda > 0$, then

$$\Pr\left(T < t \mid X_0 > 0\right) < \frac{e^{\lambda t} - e^{\lambda}}{e^{\lambda} - 1} \exp\left(-\frac{\lambda x_{\min}}{h(x_{\min})} - \int_{x_{\min}}^{X_0} \frac{\lambda}{h(y)} \,\mathrm{d}y\right)$$

To illustrate the variable drift theorem, an upper bound on the optimisation time of the (1+1) EA on the class of linear functions with bounded coefficients will be derived. More formally, this class of functions contains any function of the form

$$f(x) := \sum_{i=1}^{n} w_i x_i,$$

with bounded, positive coefficients $w_1, \ldots, w_n \in (w_{\min}, w_{\max})$ where $0 < w_{\min} < w_{\max}$.

The drift function h in this example turns out to be linear, hence the multiplicative drift theorem could have been applied instead.

Theorem 18. The expected optimisation time of the (1+1) EA on linear functions is less than $t(n) := en(\ln(n) + \ln(w_{\max}/w_{\min}) + 1)$, and the probability that the optimisation time exceeds t(n) + ren for any $r \ge 0$ is no more than e^{-r} .

Proof. Define the distance X_t at time k to be the function value that "remains" at time k, i.e.,

$$X_t := \left(\sum_{i=1}^n w_i\right) - \left(\sum_{i=1}^n w_i x_i^{(t)}\right) = \sum_{i=1}^n w_i \left(1 - x_i^{(t)}\right),$$

where $x_i^{(t)}$ is the *i*-th bit in the current search point at time *t*. For any $i \in [n]$, assume that the mutation operator flipped only bit position *i*, and no other bit positions, an event denoted by the symbol \mathcal{E}_i . If $x_i^{(t)} = 0$, then bit position *i* flipped from 0 to 1 and the distance reduced by w_i . Otherwise, if $x_i^{(t)} = 1$, then bit position *i* flipped from 1 to 0, the new search point was not accepted, and the distance reduced by 0. Hence, the distance always reduces by $w_i(1 - x_i^{(t)})$

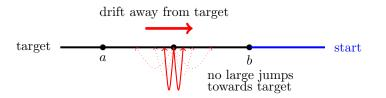


Figure 10: An illustration of the two conditions of the Negative-Drift Theorem.

when event \mathcal{E}_i occurs. Using the law of total probability, and noting that the distance can never increase, one obtains

$$\mathbb{E}\left[X_t - X_{t+1} \mid X_t = r\right] \ge \sum_{i=1}^n \Pr\left(\mathcal{E}_i \mid X_t = r\right) \mathbb{E}\left[X_t - X_{t+1} \mid \mathcal{E}_i \land X_t = r\right]$$
$$\ge \left(\frac{1}{n}\right) \left(1 - \frac{1}{n}\right)^{n-1} \sum_{i=1}^n w_i \left(1 - x_i^{(t)}\right) \ge \frac{r}{en}.$$

Therefore $\mathbb{E}[X_t - X_{t+1} | X_t] \ge h(X_t)$ for the function h(x) = x/en which has derivative h'(x) = 1/en. By Theorem 17 part (i), it follows that

$$\mathbb{E}\left[T \mid X_0\right] \le \frac{x_{\min}}{h(x_{\min})} + \int_{x_{\min}}^{X_0} \frac{1}{h(y)} \,\mathrm{d}y$$
$$= \frac{w_{\min}}{h(w_{\min})} + \int_{w_{\min}}^{nw_{\max}} \frac{en}{y} \,\mathrm{d}y$$
$$= en + en(\ln(nw_{\max}) - \ln(w_{\min}))$$
$$= en(\ln(n) + \ln(w_{\max}/w_{\min}) + 1) =: t(n)$$

Furthermore, Theorem 17 part (iii) with $\lambda := 1/en$ gives for any $r \ge 0$

$$\Pr\left(T \ge t(n) + enr\right) \le e^{-r}$$

7.4 Negative-Drift Theorem

The drift theorems presented in previous subsections are designed to prove polynomial bounds on the runtime of stochastic search algorithms. For this a positive drift towards the optimum is required. On the other hand, a negative drift indicates that the stochastic process moves away from the optimum in expectation at each step. In such a case it is unlikely that the algorithm is efficient for the function it is attempting to optimise. Rather, an exponential lower bound on the runtime could probably be proved. The negative-drift theorem is the standard technique used for the purpose.

Apart from a negative drift, the theorem also requires a second condition showing that large jumps are unlikely. The intuitive reason for this second condition is that if large jumps were possible, then the algorithm could maybe be able to jump to the optimum even if in expectation it is drifting away. For technical reasons also large jumps heading away from the optimum need to be excluded (see [30]).

Theorem 19 (Negative-Drift Theorem). Let X_t , $t \ge 0$ be the random variables describing a Markov process over the state space S and denote the increase in distance in one step $D_t(i) := (X_{t+1} - X_t | X_t = i)$ for $i \in S$ and $t \ge 0$. Suppose there exists an interval [a, b] of the state space and three constants $\delta, \varepsilon, r > 0$ such that for all $t \ge 0$ the following conditions hold:

- 1. $\Delta_t(i) = \mathbb{E}[D_t(i)] \ge \varepsilon \text{ for } a < i < b$
- 2. $\Pr(|D_t(i)|) = j) \le \frac{1}{(1+\delta)^{j-r}}$ for i > a and $j \ge 1$

Then there exists a constant c^* such that for $T := \min\{t \ge 0 : X_t \le a | X_0 \ge b\}$ it holds $Pr(T \le 2^{c^*(b-a)}) = 2^{-\Omega(b-a)}$.

The following theorem is an example application showing exponential runtime of the (1+1) EA for the NEEDLE function.

Theorem 20. Let $\eta > 0$ be constant. Then there is a constant c > 0 such that with probability $1 - 2^{-\Omega(n)}$ the (1+1) EA on NEEDLE creates only search points with at most $n/2 + \eta n$ ones in 2^{cn} steps.

Proof. Apply the negative-drift theorem and set the interval [a, b] as $a := n/2 - 2\gamma n$ zeroes and $b := n/2 - \gamma n$ zeroes, with γ a positive constant. By Chernoff bounds the probability that the initial random search point has less than $n/2 - \gamma n$ zeroes is $e^{-\Omega(n)}$, implying that the algorithm starts outside the interval [a, b] as desired. The remainder of the proof shows that the two conditions of the drift theorem hold.

Since the interval is a plateau, all created points have the same fitness and are accepted. Given that the current search point has i zeroes and that each bit is flipped with probability 1/n, the drift is

$$\Delta_t(i) = \frac{n-i}{n} - \frac{i}{n} = \frac{n-2i}{n} \ge 2\gamma := \varepsilon$$

where the last inequality is achieved because in the interval there are always at least b zeroes, i.e., $i \ge n/2 - \gamma n$. Concerning the second condition for standard bit mutation, the probability of flipping j bits decreases exponentially with the number of bits j

$$\Pr\left(|\Delta_t(i)| \ge j\right) \le {\binom{n}{j}} \left(\frac{1}{n}\right)^j \le {\binom{n^j}{j!}}^j \le \frac{1}{j!} \le {\left(\frac{1}{2}\right)}^{j-1}$$

and the condition holds for $\delta = r = 1$. By the negative drift theorem the optimum is found within $2^{c*(b-a)} = 2^{cn}$ steps with probability at most $2^{-\Omega(b-a)} = 2^{-\Omega(n)}$.

The proof can be generalised to plateau blocks of functions of unitation positioned such that $k + m < (1/2 - \varepsilon)n$.

Theorem 21. The time for the (1+1) EA to optimise a plateau block of length m at position such that $k + m < (1/2 - \varepsilon)n$ is at least $2^{\Omega(m)}$ with probability at least $1 - 2^{-\Omega(m)}$.

Proof. The proof follows the same arguments as the proof of Theorem 20 by setting b := m + k zeroes and a := k zeroes.

7.5 Conclusions

Drift analysis dates back to 1892 when it was applied for the analysis of stability equilibria in ordinary differential equations [23]. The first use of drift techniques for the runtime analysis of stochastic search heuristics was performed by Sasaki and Hajek to analyse simulated annealing on instances of the maximum matching problem [34]. Drift analysis was applied in a considerable number of applications in evolutionary computation after He and Yao introduced the additive drift technique to the field [12]. Several extensions for the analysis of more sophisticated algorithms and processes have been since devised. The multiplicative drift method introduced in Section 7.2 is due to Doerr et al. [8]. An improved version introduced by Doerr and Goldberg allows to derive bounds also on the probability to deviate from the expected runtime. Witt recently introduced a multiplicative drift theorem to achieve lower bounds on the runtime [39]. While the multiplicative drift theorem may only be used when the drift is linear, a variable drift theorem was introduced to deal with cases where the expected progress is non-linear [18] with respect to the current position. A general variable drift theorem with tail bounds was introduced in [22]. This theorem subsumes most existing drift theorems, and a special case of this theorem was given in Section 7.3 (see Theorem 17).

Oliveto and Witt proposed the negative-drift theorem presented in Section 7.4 to derive exponential lower bounds on the runtime of randomised search heuristics [29]. This theorem was the main tool used in the first analysis of the standard *simple genetic algorithm (SGA)* [31, 32]. Finally, Lehre extended the negative drift theorem to allow a systematic analysis of population-based heuristics using non-elitist selection mechanisms [19].

8 Final Overview

This chapter has presented the most commonly used techniques for the time complexity analysis of stochastic search heuristics. Example applications have been shown concerning simple evolutionary algorithms on classical test problems. The same techniques have allowed the obtainment of time complexity results on more sophisticated function classes, such as standard combinatorial optimisation problems. The reader is referred to [27] for an overview of such advanced results concerning evolutionary algorithms and ant colony optimisation. Several other techniques have been used to analyse stochastic search heuristics, such as typical runs, family trees, martingales, probability generating functions and branching processes. For an introduction to these tools for the analysis of evolutionary algorithms, the reader is referred to a recent extensive monograph [14] which covers a more extensive set of techniques than is possible in this book chapter. Apart from EAs and ACO for discrete single-objective optimisation, several other aspects of stochastic search optimisation have been investigated theoretically, such as simulated annealing, evolution strategies for continuous optimisation, particle swarm optimisation, memetic algorithms, and multi-objective optimisation techniques. These topics are overviewed in [1]. Significant results have been achieved recently that have not yet been covered in monographs and edited book collections. Amongst these, certainly worth mentioning are the recent considerable advances in black box optimisation [21, 9], which may be regarded as a complementary line of research to runtime analysis. Rather than determining the time required by a given heuristic for a problem class, black box optimisation focuses on determining the best possible performance achievable by any search heuristic for that class of problems. A recent interesting variation to classical runtime analysis is to determine the expected solution quality achieved by a stochastic search heuristic if it is only allowed a predefined budget [17]. Fixed budget computation analyses are driven by the consideration that in practical applications only a predefined amount of resources are available and the hope is to use such resources at best to achieve solutions of the highest quality. Recent years have witnessed considerable advances in the theory of artificial immune systems (AISs). Results concerning standard AISs, such as the B-Cell algorithm, for classical combinatorial optimisation problems have appeared [15, 16] together with analyses of sophisticated AIS operators such as stochastic ageing mechanisms [28]. Complexity analyses of parallel evolutionary algorithms [36] and genetic programming [26] have also recently appeared. Finally, systematic work has been carried out in unifying theories of evolutionary algorithms and population genetics [33].

9 Acknowledgement

The research leading to these results has received funding from the European Union Seventh Framework Programme (FP7/2007-2013) under grant agreement no 618091 (SAGE) and by the EPSRC under grant agreement no EP/M004252/1 (RIGOROUS).

References

- A. Auger and B. Doerr, editors. Theory of Randomized Search Heuristics. World Scientific Review, 2011.
- [2] T. Chen, J. He, G. Sun, G. Chen, and X. Yao. A new approach for analyzing average time complexity of population-based evolutionary algorithms on unimodal problems. *IEEE* transactions on systems, man, and cybernetics. Part B, Cybernetics : a publication of the *IEEE Systems, Man, and Cybernetics Society*, 39(5):1092–106, Oct. 2009.
- [3] T. H. Cormen, C. E. Leiserson, R. L. Rivest, and C. Stein. Introduction to Algorithms. MIT Press, 2001.
- [4] D. Corus, D.-C. Dang, A. V. Eremeev, and P. K. Lehre. Level-based analysis of genetic algorithms and other search processes. In *Proceedings of the 13th International Conference* on Parallel Problem Solving from Nature (PPSN XI), volume 8672 of Lecture Notes in Computer Science, pages 912–921. Springer, 2014.
- [5] D. Corus, J. He, T. Jansen, P. E. Oliveto, D. Sudholt, and C. Zarges. On easiest functions for somatic contiguous hypermutations and standard bit mutations. In *Proceedings of the* 2015 conference on Genetic and evolutionary computation - GECCO '15, pages 1399– 1406. ACM Press, 2015.
- [6] D.-C. Dang and P. K. Lehre. Efficient Optimisation of Noisy Fitness Functions with Population-based Evolutionary Algorithms. In *Proceedings of the 2015 ACM Conference* on Foundations of Genetic Algorithms XIII - FOGA '15, pages 62–68, New York, New York, USA, Jan. 2015. ACM Press.
- [7] D.-C. Dang and P. K. Lehre. Simplified runtime analysis of estimation of distribution algorithms. In *Proceedings of the 2015 on Genetic and Evolutionary Computation Conference*, GECCO '15, pages 513–518, New York, NY, USA, 2015. ACM.

- [8] B. Doerr, D. Johannsen, and C. Winzen. Drift analysis and linear functions revisited. In IEEE Congress on Evolutionary Computation (CEC '10), pages 1967–1974, 2010.
- [9] B. Doerr and C. Winzen. Reducing the arity in unbiased black-box complexity. *Theoretical Computer Science*, 545:108–121, 2014.
- [10] S. Droste, T. Jansen, and I. Wegener. On the analysis of the (1+1) evolutionary algorithm. *Theoretical Computer Science*, 276:51–81, 2002.
- [11] D. E. Goldberg. Genetic Algorithms in Search, Optimization and Machine Learning. Addison-Wesley, Reading, 1989.
- [12] J. He and X. Yao. Drift analysis and average time complexity of evolutionary algorithms. *Artificial Intelligence*, 127(1):57–85, 2001.
- [13] J. Holland. Adaptation in natural and Artificial Systems. University of Michigan Press, Ann Arbor, 1975.
- [14] T. Jansen. Analyzing Evolutionary Algorithms. The Computer Science Perspective. Springer, 2013.
- [15] T. Jansen, P. S. Oliveto, and C. Zarges. On the analysis of the immune-inspired B-cell algorithm for the vertex cover problem. In *Proc. of ICARIS*, pages 117–131. Springer, 2011.
- [16] T. Jansen and C. Zarges. Computing longest common subsequences with the B-cell algorithm. In Proc. of ICARIS, pages 111–124. Springer, 2012.
- [17] T. Jansen and C. Zarges. Reevaluating immune-inspired hypermutations using the fixed budget perspective. *IEEE Trans. Evolut. Comput.*, 18(5):674–688, 2014.
- [18] D. Johannsen. Random combinatorial structures and randomized search heuristics. PhD thesis, University of Saarland, Germany, 2012.
- [19] P. K. Lehre. Negative drift in populations. In PPSN (1), pages 244-253, 2010.
- [20] P. K. Lehre. Fitness-levels for non-elitist populations. In Proceedings of the 13th annual conference on Genetic and evolutionary computation - GECCO '11, page 2075, New York, New York, USA, July 2011. ACM Press.
- [21] P. K. Lehre and C. Witt. Black-box search by unbiased variation. Algorithmica, 64(4):623– 642, 2012.
- [22] P. K. Lehre and C. Witt. Concentrated hitting times of randomized search heuristics with variable drift. In Proc. of 25th International Symposium on Algorithms and Computation - ISAAC 2014, pages 686–697, 2013.
- [23] A. M. Lyapunov. The General Problem of the Stability if Motion (in Russian). Kharkov Mathematical Society, 1892.
- [24] M. Mitzenmacher and E. Upfal. Probability and Computing: Randomized Algorithms and Probabilistic Analysis. Cambridge University Press, Cambridge, 2005.
- [25] R. Motwani and P. Raghavan. Randomized Algorithms. Cambridge University Press, Cambridge, 1995.
- [26] F. Neumann, U.-M. OReilly, and M. Wagner. Computational complexity analysis of genetic programming - initial results and future directions. In R. Riolo, E. Vladislavleva, and J. H. Moore, editors, *Genetic Programming Theory and Practice IX*, pages 113–128. Springer, 2011.
- [27] F. Neumann and C. Witt. Bioinspired Computation in Combinatorial Optimization Algorithms and Their Computational Complexity. Springer, 2010.
- [28] P. S. Oliveto and D. Sudholt. On the runtime analysis of stochastic ageing mechanisms. In GECCO '14: Proceedings of the 2014 annual conference on Genetic and evolutionary computation, pages 113–120, 2010.
- [29] P. S. Oliveto and C. Witt. Simplified drift analysis for proving lower bounds in evolutionary computation. Algorithmica, 59(3):369–386, 2011.
- [30] P. S. Oliveto and C. Witt. Erratum: Simplified drift analysis for proving lower bounds in evolutionary computation. Technical Report arXiv:1211.7184, arXiv preprint, 2012.
- [31] P. S. Oliveto and C. Witt. On the runtime analysis of the simple genetic algorithm. *Theoretical Computer Science*, 545:2–19, 2014.

- [32] P. S. Oliveto and C. Witt. Improved time complexity analysis of the simple genetic algorithm (in press). *Theoretical Computer Science*, 2015.
- [33] T. Paixao, G. Badkobeh, N. Barton, D. Corus, D.-C. Dang, T. Friedrich, P. K. Lehre, D. Sudholt, A. M. Sutton, and B. Trubenová. Toward a unifying framework for evolutionary processes. *Journal of Theoretical Biology*, 383:28 – 43, 2015.
- [34] G. H. Sasaki and B. Hajek. The time complexity of maximum matching by simulated annealing. Journal of the Association for Computing Machinery, 35(2):387–403, 1988.
- [35] D. Sudholt. General lower bounds for the running time of evolutionary algorithms. In Proceedings of the 11th International Conference on Parallel Problem Solving from Nature (PPSN XI), volume 6238 of Lecture Notes in Computer Science, pages 124–133. Springer, 2010.
- [36] D. Sudholt. Parallel evolutionary algorithms (to appear). In J. Kacprzyk and W. Pedrycz, editors, *Handbook of Computational Intelligence*, pages –. Springer, 2015.
- [37] I. Wegener. Methods for the analysis of evolutionary algorithms. In R. Sarker and X. Yao, editors, *Evolutionary Optimization*, pages 125–141. Kluwer Academic, New York, 2002.
- [38] C. Witt. Runtime analysis of the $(\mu+1)$ ea on simple pseudo-boolean functions. Evolutionary Computation, 14(1):65–86, 2006.
- [39] C. Witt. Optimizing linear functions with randomized search heuristics the robustness of mutation. In C. Dürr and T. Wilke, editors, 29th International Symposium on Theoretical Aspects of Computer Science (STACS 2012), volume 14 of Leibniz International Proceedings in Informatics (LIPIcs), pages 420–431, Dagstuhl, Germany, 2012. Schloss Dagstuhl-Leibniz-Zentrum fuer Informatik.