## Channel Multiplexing in Wireless Terahertz Communications Using Orbital Angular Momentum States

## KATHIRVEL NALLAPPAN<sup>1</sup>, HICHEM GUERBOUKHA<sup>1</sup>, MOHAMED SEGHILANI<sup>2</sup>, JOSÉ AZANA<sup>2</sup>, CHAHÉ NERGUIZIAN<sup>1</sup>, AND MAKSIM SKOROBOGATIY<sup>1,\*</sup>

<sup>1</sup>École Polytechnique de Montréal, Montréal, Québec, H3T 1J4, Canada <sup>2</sup>Institute National de la Recherche Scientifique, Montréal, Québec, H5A 1K6, Canada \*Corresponding author: <u>maksim.skorobogatiy@polymtl.ca</u>

Received XX Month XXXX; revised XX Month, XXXX; accepted XX Month XXXX; posted XX Month XXXX (Doc. ID XXXXX); published XX Month XXXX

We present design and experimental validation of the system for the generation of the Orbital Angular Momentum (OAM) states using 3D-printed low-loss metamaterial phase plates for application in the terahertz (THz) wireless communications. By azimuthally varying the hole pattern density within the phase plate, the local effective refractive index is varied, thus also changing the local propagation constant in the azimuthal direction. The OAM of any topological charge can be created by simply varying the thickness of the phase plate. The phase plate with topological charge (m=1) is 3D printed and the amplitude and the phase of the terahertz signal after passing the plate is characterized using the THz-time domain imaging system. Finally, we present the experimental setup and theoretical simulation on the multiplexing and de-multiplexing of several different OAM states for applications in wireless terahertz communication.

**OCIS codes:** (040.2235) Far infrared or terahertz; (060.2330) Fiber optics communications; (060.3735) Fiber Bragg Gratings; (060.5625) Radio frequency photonics;

http://dx.doi.org/10.1364/OL.99.099999

Space division multiplexing (SDM) is continuously growing in order to increase the information capacity and the spectral efficiency of the communication channel. One among the SDM technique is the multiplexing using orbital angular momentum (OAM) [1, 2] which increases the transmission capacity by a factor equal to the number of transmitted spatial modes [3]. An electromagnetic wave carrying OAM has a helical transverse phase in the form of exp(im $\varphi$ ), where 'm' is the charge of the OAM and ' $\varphi$ ' is the azimuthal angle. The value of 'm' is either positive or negative which represents the number of  $2\pi$  changes in the azimuthal direction [4]. OAM multiplexing can be added to the existing multiplexing techniques such as wavelength

division multiplexing and polarization division multiplexing [5]. Other than using OAM in free-space optical communication (FSO), it can be employed in the line of sight (LOS) microwave and millimeter wave link for the transmission of multiple data channels through a single aperture [6-8]. The effects of other channel conditions beyond LOS such as multipath and object obstructions have also been studied [9]. It was shown that the multipath propagation due to reflections distorts the OAM beams resulting in the intra and inter-channel crosstalk, thereby degrading the link performance [10]. Several techniques have been used to generate the OAM beams in the radio frequencies. The OAM beams at 90 GHz were generated using spiral phase plate [11, 12]. A conventional phase array antennas were used to generate OAM by configuring each antenna element with an appropriate phase delay [13]. This technique can also be used simultaneously in the generation of OAM and beam steering [14]. Radially symmetric airy beams are also demonstrated recently to carry the OAM charge in the terahertz region [15].

In this article, we present the design for the generation of OAM using patterned phase plate in the THz region (100 GHz-10 THz). We also show the theoretical simulation on de-multiplexing the different OAM states spatially in real-time THz wireless communication experiements. The pattern phase plate is printed using the 3D stereo-lithography technique (Asiga) with PlasCLEAR as the photoresist material.

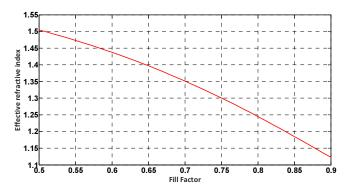


Fig.1. The variation of effective refractive index as a function of fill factor for the patterned metamaterial

The refractive index and the loss of the material is ~1.6 and 0.5 cm<sup>-1</sup> at 100 GHz respectively [16]. By azimuthally varying the hole size of the phase plate, the effective refractive index is varied and thereby changing the local propagation constant in the azimuthal direction. The effective refractive index is proportional to the fill factor (hole diameter/grating period). The patterned phase plate is designed with the fill factor varied from 0.5 to 0.9 which results in the effective index variation from 1.504 to 1.123 as shown in fig.1. The printed phase plate is soaked in the beaker containing isopropanol for a period of 5 hours to remove the residual photoresist and then polished to get the smooth surface. The polished phase plate is then UV cured for 2 minutes using Pico Flash (Asiga). The printed design and the UV cured phase plate are shown in fig.2. (a) and (b) respectively.




Fig.2. (a) The proposed design of patterned phase plate and (b) The 3D printed phase plate after UV curing.

The phase plate is characterized using the THz-Time domain system. The schematic of the imaging set up is shown in fig.3. A high power interdigitated antenna is used as the THz emitter and a photoconductive antenna is used as the THz detector. The emitter antenna is excited by the free space coupling of femtosecond laser whereas, the detector antenna is fiber coupled. In order to compensate the pulse broadening due to the dispersion in the fiber, a grating-based dispersion-compensation system is used before coupling the femtosecond pulse into the polarization maintaining fiber [17].

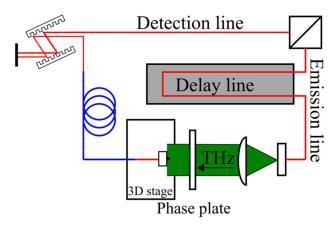


Fig.3. Schematic of the THz-Time domain system for characterizing the Phase plate. The detector antenna is mounted on a 3D stage and phase plate is raster scanned to record the THz beam profile after passing through the phase plate.

A Teflon lens is used to collimate the emitted THz wave and the phase plate is aligned perpendicular to the THz wave propagation. The detector antenna is mounted on a 3D stage and the phase plate is raster scanned with a step resolution of 1 mm to obtain the THz beam profile as shown in fig.4.

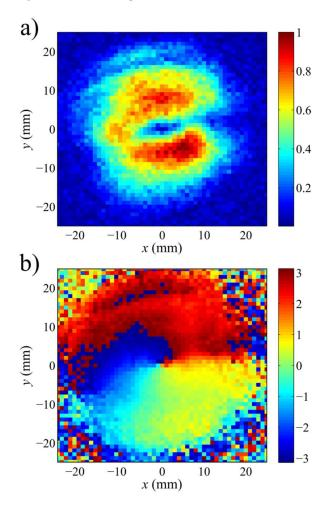


Fig.4. (a) Amplitude (b) phase image of the patterned phase plate at 100 GHz.

The donut shape of the amplitude image from fig.4. (a) confirms the conversion of a Gaussian beam into OAM beam. Fig.4. (b) shows the smooth  $2\pi$  delay in the phase profile confirming the generation of OAM.

The OAM beam divergence is theoretically calculated in order to use the patterned phase plate in the real-time wireless communication for multiplexing and de-multiplexing respectively. For that the Gaussian beam is expressed in terms of Bessel beams as they are the Eigen states of the solution of Maxwell equations in free space. A linearly polarized Gaussian beam excites the Angular momentum of state m=+1 and m=-1 in the free space. After passing through the phase plate of topological charge m=1, two states of Angular momentum, m=0 and m=2 is excited. The excited states will have different divergence in the free space which will be used for de-multiplexing the channels in space domain. The simulation of beam divergence of the sum of linearly polarized field components at 140 GHz carrier frequency as a function of propagation distance (X-direction) is shown in fig.5, where  $\omega_0$  is the beam waist.

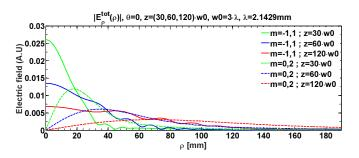
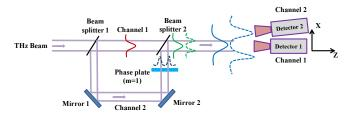
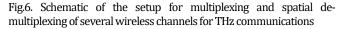


Fig.5. Linearly polarized Electric field distribution as a function of propagation distance (X-direction) at 140 GHz carrier frequency. The beam profile for different propagation distance (z-direction) is plotted.

The schematic of the proposed design for real-time channel demultiplexing in spatial domain is shown in fig.6. Shifting the incoming THz beam spatially by 1 bit of the digital signal, we can effectively realize two independent data streams for the Bit error rate (BER) measurements. The phase plate (m=1) is placed in one of the channels and then both the independent channels are combined using the second beam splitter. The detector antenna is sensitive to one polarization alone.





The electric field intensity of the channel 1 is maximum and channel 2 is minimum at X=0, so that the channel 1 can be demultiplexed from the incoming multiplexed signal. Again, as moving the detector antenna along the X-direction, the electric field intensity of the channel 1 drops to a minimum value where we can de-multiplex channel 2. Thus, an OAM beams can be spatially demultiplexed without using any phase plate of corresponding negative charge for de-multiplexing in the receiver end.

To conclude, we have presented the design for the generation of OAM using patterned phase plate and experimentally validated using the THz-Time domain system. The advantages of using patterned phase plate over the conventional spiral phase plate is that, the OAM charges can be tuned by simply stacking the additional phase plate. Due to the flat surface of the patterned phase plate, the system design can be compact for practical applications. We have also discussed the theoretical simulation on the demultiplexing of different OAM states spatially along with the schematic of the proposed experiment.

## References

[1] G. Gibson, J. Courtial, M. J. Padgett, M. Vasnetsov, V. Pas'ko, S. M. Barnett, and S. Franke-Arnold, "Free-space information transfer using light beams carrying orbital angular momentum," *Optics Express*, vol. 12, pp. 5448-5456, 2004.

[2] J. Wang, J.-Y. Yang, I. M. Fazal, N. Ahmed, Y. Yan, H. Huang, Y. Ren, Y. Yue, S. Dolinar, and M. Tur, "Terabit free-space data transmission employing orbital angular momentum multiplexing," *Nature Photonics*, vol. 6, pp. 488-496, 2012.

[3] Y. Yan, G. Xie, M. P. Lavery, H. Huang, N. Ahmed, C. Bao, Y. Ren, Y. Cao, L. Li, and Z. Zhao, "High-capacity millimetre-wave communications with orbital angular momentum multiplexing," *Nature communications*, vol. 5, 2014.

[4] A. M. Yao and M. J. Padgett, "Orbital angular momentum: origins, behavior and applications," *Advances in Optics and Photonics*, vol. 3, pp. 161-204, 2011.

[5] H. Huang, G. Xie, Y. Yan, N. Ahmed, Y. Ren, Y. Yue, D. Rogawski, M. J. Willner, B. I. Erkmen, and K. M. Birnbaum, "100 Tbit/s freespace data link enabled by three-dimensional multiplexing of orbital angular momentum, polarization, and wavelength," *Optics letters*, vol. 39, pp. 197-200, 2014.

[6] F. E. Mahmouli and S. D. Walker, "4-Gbps uncompressed video transmission over a 60-GHz orbital angular momentum wireless channel," *IEEE Wireless Communications Letters*, vol. 2, pp. 223-226, 2013.

[7] Z. Li, Y. Ohashi, and K. Kasai, "A dual-channel wireless communication system by multiplexing twisted radio wave," in *Microwave Conference (EuMC), 2014 44th European*, 2014, pp. 235-238.

[8] Z. Zhao, Y. Yan, L. Li, G. Xie, Y. Ren, N. Ahmed, Z. Wang, C. Liu, A. J. Willner, and P. Song, "A dual-channel 60 GHz communications link using patch antenna arrays to generate data-carrying orbitalangular-momentum beams," in *Communications (ICC), 2016 IEEE International Conference on*, 2016, pp. 1-6.

[9] N. Ahmed, Z. Zhao, L. Li, H. Huang, M. P. Lavery, P. Liao, Y. Yan, Z. Wang, G. Xie, and Y. Ren, "Mode-division-multiplexing of multiple Bessel-Gaussian beams carrying orbital-angular-momentum for obstruction-tolerant free-space optical and millimetre-wave communication links," *Scientific reports*, vol. 6, p. 22082, 2016.

[10] Y. Yan, L. Li, G. Xie, C. Bao, P. Liao, H. Huang, Y. Ren, N. Ahmed, Z. Zhao, and M. P. Lavery, "Experimental measurements of multipath-induced intra-and inter-channel crosstalk effects in a millimeter-wave communications link using orbital-angular-momentum multiplexing," in *Communications (ICC), 2015 IEEE International Conference on*, 2015, pp. 1370-1375.

[11] G. Turnbull, D. Robertson, G. Smith, L. Allen, and M. Padgett, "The generation of free-space Laguerre-Gaussian modes at millimetre-wave frequencies by use of a spiral phaseplate," *Optics communications*, vol. 127, pp. 183-188, 1996.

[12] X. Wei, L. Zhu, Z. Zhang, K. Wang, J. Liu, and J. Wang, "Orbit angular momentum multiplexing in 0.1-THz free-space communication via 3D printed spiral phase plates," in *Lasers and Electro-Optics (CLEO), 2014 Conference on*, 2014, pp. 1-2.

[13] A. Tennant and B. Allen, "Generation of OAM radio waves using circular time-switched array antenna," *Electronics Letters*, vol. 48, pp. 1365-1366, 2012.

[14] G. Xie, Y. Yan, Z. Zhao, L. Li, Y. Ren, N. Ahmed, A. J. Willner, C. Bao, Z. Wang, and C. Liu, "Tunable generation and angular steering of a millimeter-wave orbital-angular-momentum beam using differential time delays in a circular antenna array," in *Communications (ICC), 2016 IEEE International Conference on*, 2016, pp. 1-6.

[15] C. Liu, J. Liu, L. Niu, X. Wei, K. Wang, and Z. Yang, "Terahertz circular Airy vortex beams," *Scientific reports*, vol. 7, p. 3891, 2017.

[16] J. Li, K. Nallappan, H. Guerboukha, and M. Skorobogatiy, "3D printed hollow core terahertz Bragg waveguides with defect layers for surface sensing applications," *Optics Express*, vol. 25, pp. 4126-4144, 2017.

[17] F. Ellrich, T. Weinland, D. Molter, J. Jonuscheit, and R. Beigang, "Compact fiber-coupled terahertz spectroscopy system pumped at 800 nm wavelength," *Review of Scientific Instruments*, vol. 82, p. 053102, 2011.