Transmitting qubits through relativistic fields

Robert H. Jonsson,^{1,2} Katja Ried,^{3,4,5,6} Eduardo Martín-Martínez,^{3,4,5,7} and Achim Kempf^{3,4,5,7}

¹Microtechnology and Nanoscience, MC2, Chalmers University of Technology, SE-412 96 Göteborg, Sweden

²QMATH, Department of Mathematical Sciences, University of Copenhagen,

Universitetsparken 5, 2100 Copenhagen, Denmark

³Institute for Quantum Computing, University of Waterloo, Waterloo, Ontario, N2L 3G1, Canada

⁴Department of Physics & Astronomy, University of Waterloo, Waterloo, Ontario, Canada, N2L 3G1

⁵Perimeter Institute for Theoretical Physics, 31 Caroline St N, Waterloo, Ontario, N2L 2Y5, Canada

⁶Institut für Theoretische Physik, Universität Innsbruck, Technikerstraße 21a, 6020 Innsbruck, Austria ⁷Department of Applied Mathematics, University of Waterloo, Waterloo, Ontario, N2L 3G1, Canada

Department of Applica Mathematics, University of Waterloo, Waterloo, Unitatio, 1121 301, Can

Wireless communication derives its power from the simultaneous emission of signals in multiple directions. However, in the context of quantum communication, this phenomenon must be reconciled carefully with the no-cloning principle. In this context, we here study how wireless communication of quantum information can be realized via relativistic fields. To this end, we extend existing frameworks to allow for a non-perturbative description of, e.g., quantum state transfer. We consider, in particular, the case of 1+1 spacetime dimensions, which already allows a number of interesting scenarios, pointing to, for example, new methods for tasks similar to quantum secret sharing.

I. INTRODUCTION

Wireless communication, be it through fundamental fields such as the electromagnetic field in the vacuum or through the fields of collective degrees of freedom in condensed matter systems, can be a powerful tool, allowing a sender to transmit information to multiple receivers without the need for much infrastructure. This raises the question of whether wireless communication can be used to transmit not only classical, but also quantum information. This is particularly interesting in light of the latest development in satellite-based quantum communication [1, 2], which may open up new prospects for studying the impact of relativistic effects on quantum communication [3-11].

In the context of classical information, a key advantage of wireless communication is that it enables a sender to transmit to many receivers, in different directions. However, any attempt to transmit quantum information through a quantum field to many receivers faces a major obstacle in the form of the no-cloning principle. Concretely, one can show that the channel from the sender to any single receiver in such a permutationally invariant scenario is anti-degradable, and consequently has zero quantum capacity ¹ (see Appendix A 1.) There are two workarounds. A non-zero quantum capacity can be achieved when transmitting quantum information through a quantum field if the sender's signal is highly focused towards a single receiver. Alternatively, when two or more receivers receive signals from the sender, these receivers can cooperate and thereby establish a channel with non-zero quantum capacity with the sender. The fact that the receivers need to cooperate is of interest because it may enable the implementation of tasks such as quantum bit commitment or quantum secret sharing [15-18]. (See Appendix A 2.)

In this context, the present Article studies the transmission of quantum information in wireless communication between localized signaling devices, focusing, in particular, on the task of *quantum state transfer* [19].

The conventional account of communication through, e.g., the electromagnetic field is straightforward: for example, an excited atom decays, emitting a photon, and another atom in its ground state absorbs the photon. However, a rigorous analysis in quantum field theory shows that there are pitfalls that need to be carefully navigated regarding, in particular, often-used approximations that can introduce a subtle break of causality [20]. Important for our purposes here is the quantum channel between localized quantum systems, such as atoms, that communicate through a relativistic quantum field, a concept that was first introduced in [5]. It has been shown that such quantum channels exhibit surprising phenomena, such as the ability to transmit classical information without transmitting energy in certain circumstances [10, 21, 22].

In the present work we propose a non-perturbative protocol for wireless quantum communication in this scenario. Going beyond previous work by Landulfo [9], our protocol achieves non-zero quantum capacity. To this end, we use an extension of non-relativistic quantum state transfer protocols that were originally designed for electromagnetic fields in an optical cavity [23].

Within the scope of this article we model the senders and receivers, i.e., the localized quantum systems, such as atoms, which couple to a quantum field, such as the electromegnetic field as Unruh-DeWitt particle detectors that are coupled to a massless scalar field in 1+1 di-

¹ Since this article focuses on fundamental questions concerning quantum fields as a medium for wireless quantum communication in relativistic scenarios, no other additional side-channels are assumed. Therefore, the article considers the quantum capacity Q, as first introduced by Lloyd [12]. (See also [13] for a thorough discussion of many equivalent definitions found in the literature.) In particular, we preclude the additional possibilities offered by two-way classical communication (which are explored, e.g., in [14]).

mensional spacetime. On one hand, working in 1+1 dimensions has the advantage that signals there can only propagate to the right or to the left, but do not dilute as the distance from the emitter increases.

On the other hand, and more importantly, the scenario considered here closely resembles the effectively one-dimensional cavities and waveguides that are used for current implementations of quantum information processing using superconducting circuits [24–26]. These technologies are entering regimes where the finite speed of propagation of light becomes relevant, and where, consequently, relativistic effects may impede or enable quantum information processing in novel ways.

Within the setting described above, we develop a state transfer protocol between two atoms, as detailed in Sections II and III, which achieves approximate quantum state transfer with arbitrary small error. We further show, in Section IV, how a sender who couples to both left- and right-moving momentum of the field can delocalize quantum information in the cavity field such that a receiver can only access the message at specific focal points. We conclude with an outlook, addressing, among other points, how our protocols can be generalized to higher spacetime dimensions by coupling sender and receiver to field observables with narrow directional propagation profiles.

In higher spacetime dimensions, where scenarios with many receivers arise generically, the consequences of the no-cloning principle discussed above will naturally be of high importance. Appendix A therefore gives a review of quantum information theoretical notions useful for analysing such scenarios. In particular, Section A 1 derives the anti-degradability of the quantum channel between sender and single receivers in permutationally invariant scenarios. Based on this, Section A 2 discusses some examples of interesting quantum information processing tasks that may be possible despite – or precisely because of – the presence of symmetric signals in wireless communication.

Throughout the paper we use natural units, $c = \hbar = 1$.

II. TRANSMITTING A QUBIT STATE INTO THE FIELD

In the following, we develop a concrete model of quantum information transmission between local observers via relativistic quantum fields. The impact of relativistic and gravitational effects on the propagation of quantum information inside a relativistic quantum field was addressed in [7, 8]. The quantum optical communication protocols considered there are based on direct access of the sender and receiver to localized modes of the field. In contrast, here we include the signaling devices into our framework. To this end, we model sender and receiver as local quantum systems that couple to the field via a unitary interaction. This section begins with a brief review of the Unruh-DeWitt particle detector model that we use, followed by a discussion of earlier studies of quantum information transmission between detectors.

The framework studied in this article is not only interesting from a fundamental point of view, but also provides a prototype model which can be used to explore novel methods of quantum information processing with relativistic fields. In particular the 1+1 dimensional scenarios on which this article focuses may be implementable in cavities or superconducting circuits, for example. These have already been used to demonstrate relativistic effects like the Casimir effect, and recent experiments implemented ultra-strong and fast switchable couplings [24–28].

A. Modelling the light-matter interaction with Unruh-DeWitt detectors

We will model the interaction of the detectors operated by Alice and Bob by variations of the well-known Unruh-DeWitt model [29]. Although simple, this detector model captures most of the fundamental features of the light-matter interaction when there is no exchange of angular momentum [30–32].

The Unruh-DeWitt detectors (from now on referred to as the 'atoms' or 'detectors') are two-level systems, with energy eigenstates $|g\rangle$ and $|e\rangle$, which interact with a background scalar field ϕ . The interaction Hamiltonian takes the general form

$$H_{\rm int}(t) = \sum_{\nu \in \{A,B\}} \lambda_{\nu} \chi_{\nu}(t) m_{\nu}(t) \int d^{n} \boldsymbol{x} f_{\nu}(\boldsymbol{x} - \boldsymbol{x}_{\nu}) \phi(\boldsymbol{x},t)$$
(1)

in the interaction picture. Here $\nu \in \{A, B\}$ labels Alice's and Bob's detectors, λ_{ν} is the overall coupling strength, and $\chi_{\nu}(t)$ is the switching function, which controls the interaction time of each detector with the field. $m_{\nu}(t)$ is the monopole moment of each detector, whose timedependence in the interaction picture is given by

$$m_{\nu}(t) = |e\rangle \langle g|_{\nu} e^{\mathrm{i}\Omega_{\nu}t} + |g\rangle \langle e|_{\nu} e^{-\mathrm{i}\Omega_{\nu}t}, \qquad (2)$$

where Ω_{ν} is the energy gap between the stationary states of the detector. Finally, $f_{\nu}(\boldsymbol{x})$ is the spatial profile of each detector, with \boldsymbol{x}_{ν} denoting the center-of-mass position. The interaction $H_{\text{int}}(t)$ can also couple the detector to other field observables than the amplitude $\phi(\boldsymbol{x}, t)$. We will make use of this in the following, and consider detectors that couple, e.g., to the right-moving momentum of the field.

The time evolution under this coupling is commonly studied using perturbation theory. However, perturbative methods are insufficient for the study of quantum information transmission, since (e.g., in quantum state transfer) the receiver may end up in a state orthogonal to their initial state, which clearly cannot be viewed as merely a perturbative change of state. The quantum capacity of the channel between two particle detectors has been addressed recently by Landulfo [9]. There, for detectors with a vanishing energy gap, it was shown that the quantum channel is *entanglementbreaking*, which implies zero quantum capacity. (A channel is entanglement-breaking if it can be simulated by performing a measurement on the input state and transmitting only the classical information about the outcome to the receiver.)

In fact, a closer analysis of the scenario in [9] shows that not only the channel from the sender to the receiver, but already the channel from the sender to the field is entanglement-breaking, meaning that only classical information is transmitted from the sender to the field in the first place. This is due to the vanishing energy gap $\Omega_{\nu} = 0$ of the detectors. For zero-gap detectors, the free detector Hamiltonian is effectively zero (formally, proportional to the identity): as a result, the state of the field after interacting with Alice's detector depends only on the measurement outcome of a single fixed observable – the interaction Hamiltonian – with respect to Alice's initial state.

One way to achieve non-zero quantum capacity would be to use detectors with a non-zero energy gap, since the non-trivial free Hamiltonian can be thought of as dynamically changing the observables while the detector is coupled to the field. However, general solutions for this case have not yet been developed.

We will avoid this problem by instead allowing two instantaneous interactions, at different times $t = t_i$ and with different observables. This idealization (see e.g., [33, 34]) still admits a straightforward nonperturbative treatment. With this kind of coupling, if we choose two interaction Hamiltonians that do not commute, we can achieve quantum state transfer from the detector to the field.

B. Instantaneous interaction yields a controlled displacement operator

Using Unruh-DeWitt detectors, we will now construct a coupling that effectively applies a displacement operator to the field, conditioned on the state of the detector. We assume the detector to be a two-level system and take the coupling to be localized at a single time $t = t_i$. For the remainder of this article, we assume the field to be a massless scalar Klein-Gordon field in (1+1)dimensional Minkowski spacetime. (Section IV considers a one-dimensional cavity.)

All couplings in our signalling protocol are of the same general form, which is a slight variation of the general Unruh-DeWitt interaction Hamiltonian introduced above. We introduce and discuss it here, using the example of the Hamiltonian of Alice's first coupling to the field, which reads

$$H_{\text{int},A}^{(1)}(t) = \mu_A \,\delta(t-t_0) \frac{1}{2} \left(\mathbb{I} + \sigma_X\right) \otimes \int dx \, f(x) \pi_-(x,t).$$
(3)

We highlight the following differences from the general case: The coupling constant that sets the overall strength of the interaction is now denoted by μ_A (instead of λ_A). This reflects the fact that it has the dimension of mass, which ensures the correct dimension of the overall Hamiltonian. The Dirac distribution $\delta(t-t_0)$ serves as switching function, modelling an instantaneous interaction at time $t = t_0$.

For the purpose of constructing a basic protocol of quantum state transfer, a convenient choice of the detector observable is

$$\frac{1}{2}\left(\mathbb{I}+\sigma_X\right) = |+X\rangle\langle+X|\,,\tag{4}$$

i.e., the projector onto the +1 eigenstate of σ_X , instead of the standard monopole operator in equation (2).

Finally, $\int dx f(x)\pi_{-}(x,t_0)$ is the field observable to which the detector is coupled. The function f(x) describes the spatial profile of the detector. We choose it real-valued and compactly supported. Weighted by this profile function, the detector couples to the right-moving part $\pi_{-}(x,t)$ of the conjugate momentum of the field. (In 1+1 spacetime dimensions, the conjugate momentum of the field $\pi(x,t) = \partial_t \phi(x,t)$ splits up into a right-moving and a left-moving part, $\pi = \pi_{-} + \pi_{+}$. More details on this can be found, e.g., in [22].) The right-moving momentum is given by

$$\pi_{-}(x,t) = \frac{1}{2} \left(\partial_{t} \phi(x,t) - \partial_{x} \phi(x,t) \right)$$
$$= \int_{0}^{\infty} \mathrm{d}k \, (-\mathrm{i}) \sqrt{\frac{k}{4\pi}} \left(\mathrm{e}^{-\mathrm{i}k(t-x)} a_{k} - \mathrm{e}^{\mathrm{i}k(t-x)} a_{k}^{\dagger} \right). \tag{5}$$

By coupling the detector to a right-moving observable of the field, we ensure that all information about Alice's initial state only propagates in one direction. This overcomes the obstacles that would arise from a symmetric coupling to the field, which are discussed in Appendix A.

We will now show that the time evolution under $H_{\text{int}}^{(1)}(t)$ implements a conditional multi-mode coherent state displacement. First, note how the instantaneous coupling allows straightforwardly for a non-perturbative treatment of the interaction by eliminating the time ordering \mathcal{T} from the Dyson series expansion of the time evolution operator. Therefore, the unitary relating the joint field-detector states before and after the interaction can be written as

$$U^{(1)} = \mathcal{T} \exp\left(-i \int dt \, H^{(1)}_{int}(t)\right)$$
$$= \exp\left(-i\mu_A \frac{1}{2} \left(\mathbb{I} + \sigma_X\right) \otimes \int dx \, f(x)\pi_-(x,t_0)\right)$$

$$= |+X\rangle\langle+X| \otimes \exp\left(-\mathrm{i}\mu_A \int \mathrm{d}x \, f(x)\pi_-(x,t_0)\right) \\ + |-X\rangle\langle-X| \otimes \mathbb{I}.$$
(6)

Notice that the field operator can be written as

$$-i\mu_{A}\int dx f(x)\pi_{-}(x,t_{0})$$

$$=\mu_{A}\int dx f(x)\int_{0}^{\infty} dk \sqrt{\frac{k}{4\pi}} \left(e^{ik(t_{0}-x)}a_{k}^{\dagger}-h.c.\right)$$

$$=\int_{0}^{\infty} dk \left(\frac{\mu_{A}e^{ikt_{0}}\sqrt{k}}{2\sqrt{\pi}}\tilde{f}(k)a_{k}^{\dagger}-h.c.\right)$$
(7)

where we denote

$$\tilde{f}(k) = \int \mathrm{d}x \, f(x) \mathrm{e}^{\mathrm{i}kx}.\tag{8}$$

Defining

$$\alpha_1(k) = \mu_A \mathrm{e}^{\mathrm{i}kt_0} \sqrt{\frac{k}{4\pi}} \tilde{f}(k)\theta(k), \qquad (9)$$

where $\theta(k)$ denotes the Heaviside function, one can then write the time evolution operator as

$$U^{(1)} = U^{(+X)}_{\alpha_1} := |+X\rangle\langle+X| \otimes D_{\alpha_1} + |-X\rangle\langle-X| \otimes \mathbb{I}$$
(10)

where $D_{\alpha_1} = \exp\left(\int dk \left[\alpha_1(k)a_k^{\dagger} - \alpha_1(k)^*a_k\right]\right)$ is a continuous multi-mode displacement operator (see Appendix B). By the notation $U_{\alpha_1}^{(+X)}$ we indicate that the operator displaces the field by α_1 conditioned on Alice's detector being in the state $|+X\rangle$.

C. Transferring Alice's state to the field

We will now show how one can transfer Alice's state to the field by using two non-commuting controlled displacement couplings.

We assume that Alice's detector and the field start out in the pure product state

$$\left|\zeta\right\rangle = \left|\psi\right\rangle_{A}\left|0\right\rangle = \left(x_{+}\left|+X\right\rangle_{A} + x_{-}\left|-X\right\rangle_{A}\right)\left|0\right\rangle.$$
(11)

The first interaction $U^{(1)}$, discussed in the previous section, evolves this initial state into

$$U^{(1)} |\zeta\rangle = U^{(+X)}_{\alpha_1} |\zeta\rangle = x_+ |+X\rangle_A |\alpha_1\rangle + x_- |-X\rangle_A |0\rangle.$$
(12)

The partial state of the field after this first coupling is

$$\operatorname{Tr}_{A} U^{(1)} |\zeta\rangle \langle \zeta | U^{(1)\dagger} = |x_{+}|^{2} |\alpha_{1}\rangle \langle \alpha_{1}| + |x_{-}|^{2} |0\rangle \langle 0|.$$
(13)

Note that this is a function only of the expectation value $\langle \psi | \sigma_X | \psi \rangle_A = |x_+|^2 - |x_-|^2 = 2 |x_+|^2 - 1$. This implies

that the channel from Alice's initial state to the field state is entanglement-breaking and thus has zero quantum capacity.

In order to enable the transmission of quantum information to the field, we add a second interaction, at a later time $t = t_1$, which couples the detector through the σ_Z Pauli matrix instead of σ_X in (3). This implies a unitary

$$U^{(2)} = U^{(+Z)}_{\alpha_2} = |+Z\rangle\langle+Z| \otimes D_{\alpha_2} + |-Z\rangle\langle-Z| \otimes \mathbb{I}$$
(14)

with the displacement

$$\alpha_2(k) = \mu_A \mathrm{e}^{\mathrm{i}kt_1} \sqrt{\frac{k}{4\pi}} \tilde{f}(k)\theta(k). \tag{15}$$

This displacement differs from the first coupling only by a k-dependent phase, $\alpha_1(k) = \alpha_0(k)e^{ik(t_1-t_0)}$, because we assume the detector profile to remain constant.

To simplify subsequent calculations, we assume that the time delay $t_1 - t_0$ between the two interactions is larger than the maximal diameter of the support of the detector profile function f(x). This means that the spacetime points at which the detector couples the second time lie inside the future lightcone of the spacetime points at which the detector interacts with the field the first time, at $t = t_0$. Under this assumption, the two displacement operators D_{α_1} and D_{α_2} commute, as discussed in (B13):

$$[D_{\alpha_1}, D_{\alpha_2}] = 0. \tag{16}$$

This allows us to write the state after the second coupling as

$$U |\zeta\rangle = U^{(2)}U^{(1)} |\zeta\rangle$$

= $\frac{1}{\sqrt{2}} (|+Z\rangle_A (x_+ |\alpha_2 + \alpha_1\rangle + x_- |\alpha_2\rangle)$
+ $|-Z\rangle_A (x_+ |\alpha_1\rangle - x_- |0\rangle)).$ (17)

Note that Alice, independently of what her initial state was, is (almost) maximally entangled with the field after the two couplings if the four field states $\{|0\rangle, |\alpha_1\rangle, |\alpha_2\rangle, |\alpha_1 + \alpha_2\rangle\}$ are pairwise (almost) orthogonal, i.e., if their mutual overlap is neglible ($\langle \alpha_1 | \alpha_2 \rangle \approx$ This is the case when $\int dk |\alpha_1(k)|^2$ and 0 etc.). $\int dk |\alpha_2(k)|^2$ are large (see (B3)), which can be achieved by choosing the coupling constant μ_A large enough. However, despite Alice being maximally entangled with the field, a measurement of Alice's detector can only reveal in which way her initial state (parametrized by the coefficients x_+) is now encoded in the field, but it cannot reveal information about that state itself. All information about Alice's initial state has been transferred to the field.

D. Quantum capacity of the channel from Alice to the field

In order to assess the quantum capacity of the channel from Alice's initial state to the state of the field after the second coupling, we now calculate a lower bound on it. To this end, we introduce a fictitious ancillary qubit A', which is initially maximally entangled with Alice's detector,

$$\left|\psi\right\rangle_{AA'} = \frac{1}{\sqrt{2}} \left(\left|+X\right\rangle_{A}\left|+X\right\rangle_{A'} - \left|-X\right\rangle_{A}\left|-X\right\rangle_{A'}\right).$$
(18)

The coherent information I(A' > F) between the ancilla and the field after the field-detector interaction has taken place then provides a lower bound to the capacity of the channel from input qubit A to the final state of the field [12, 35, 36]. This coherent information can be conveniently rewritten (see Appendix C) in terms of the marginal final state $\rho_{AA'} \equiv \operatorname{Tr}_F U |\psi\rangle_{AA'} |0\rangle_F \langle \psi|_{AA'} \langle 0|_F U^{\dagger}$ as

$$I(A' > F) = S(\rho_{AA'}) - S(\operatorname{Tr}_{A'} \rho_{AA'}), \quad (19)$$

eliminating the need to compute states of the infinitedimensional field.

In order to obtain $\rho_{AA'}$, we note that the overall state after the two couplings is

$$U |\psi\rangle_{AA'} |0\rangle_F$$

$$= \frac{1}{2} |+Z\rangle_A (|+X\rangle_{A'} |\alpha_2 + \alpha_1\rangle + |-X\rangle_{A'} |\alpha_2\rangle)$$

$$+ \frac{1}{2} |-Z\rangle_A (|+X\rangle_{A'} |\alpha_1\rangle - |-X\rangle_{A'} |0\rangle). \quad (20)$$

One can see immediately that, independently of the result of a hypothetical measurement on Alice's detector, the field and the ancilla end up in an entangled state, suggesting that coherence is preserved. In the limit where the overlap between the coherent field states $\{|\alpha_1 + \alpha_2\rangle, |\alpha_1\rangle, |\alpha_2\rangle, |0\rangle\}$ can be neglected, the marginal $\rho_{AA'}$ becomes maximally mixed, hence the coherent information is I(A' > F) = 1.

In order to verify that the protocol yields non-zero quantum capacity from Alice to the field even when there is some overlap between the field states, we performed numerical calculations for a particular case. We chose the spatial profile of Alice's detector to be a triangle function,

$$f(x) = \frac{2}{L} \left(1 - \frac{2|x|}{L} \right) \theta \left(\frac{2}{L} - |x| \right), \qquad (21)$$

which has support on the interval -L/2 < x < L/2 and $\int dx f(x) = 1$. The size of the displacement resulting from this profile function is given by

$$\|\alpha_1\|^2 = \int dk \, |\alpha_1(k)|^2 = \int_0^\infty dk \, \frac{\mu_A^2}{4\pi} k \left| \tilde{f}(k) \right|^2$$
$$= \frac{4\ln 2}{\pi} \left(\frac{\mu_A}{L} \right)^2, \tag{22}$$

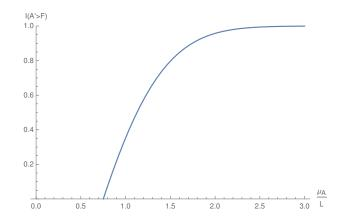


FIG. 1. Lower bound on the coherent information I(A' > F) in (C2) of the channel from Alice's detector to the field for a triangle-shaped detector profile (21). The lower bound is obtained by evaluating (19) for the initial state (18). As long as the separation between the two couplings is strictly timelike $t_1 - t_0 > L$, the influence of the time delay $t_1 - t_0$ is negligible. (The plot shows $t_1 - t_0 = 1.5L$.) For strong enough couplings the coherent information soon approaches its maximum possible value of 1 bit. This means that all information about Alice's initial state is transferred to the field.

i.e., the overlap of the displaced field state $|\alpha_1\rangle$ and the vacuum state is $\langle \alpha_1 | 0 \rangle = e^{-\|\alpha_1\|^2/2} = 4^{-(\mu_A/L)^2/\pi}$. Note that it is a function only of the ratio between the coupling constant μ_A and the detector diameter L. Since we assume that the two interactions of Alice with the field are strictly timelike separated, we have $t_1 - t_0 > L$. Under this condition, the influence of the exact value $t_1 - t_0$ on (the lower bound on) the coherent information is negligible.

The results for the lower bound on the coherent information of the channel from the detector to the field, as a function of the coupling strength, are shown in Figure 1. One can see that, with increasing coupling strength, the coherent information - and thus the quantum capacity of the channel from Alice's detector to the field - approaches 1 bit, which is the maximum value possible. In particular, for coupling strengths $\mu_A \gtrsim 0.75L$, Alice can transmit quantum information into the field with nonzero quantum capacity.

III. RETRIEVING THE QUBIT STATE FROM THE FIELD

In the previous section we demonstrated how Alice can transmit the initial state of her detector coherently to the quantum field. The information about Alice's initial state is imprinted into the field observables in the two spacetime patches in which Alice couples to the field. (These are determined by the support of the detector profile function.) These observables propagate to the right at the speed of light since Alice coupled to the right-moving momentum of the field.

In order to achieve quantum state transfer from Alice's to Bob's detector, Bob has to retrieve the information about Alice's initial state from the field. We will now show how to do this using a sequence of three interactions between Bob's detector and the field (see the spacetime diagram in Figure 2) that essentially implement a SWAP gate. Our protocol makes use of the methods developed in [23, 37].

The first and the third coupling are designed to change the state of Bob's detector conditional on the field state. For the fidelity of the state transfer protocol to be high, it is important that these interactions change the field state as little as possible. The second interaction between Bob and the field is designed to erase information about Alice's initial state from the field. More specifically, by acting on the field conditional on Bob's state, it undoes the displacement that Alice imprinted on the field in her first interaction, which was specified by α_1 . All three interactions have the same structure as Alice's interactions, and consequently the corresponding unitaries also have the form of controlled displacement operators, as in (10).

Bob's coupling parameters need to be chosen so as to reflect the different role of the interactions and, of course, need to be tuned to Alice's choice of coupling parameters α_1 and α_2 . However, we note that Alice's and Bob's coupling parameters are independent of which particular state is being transmitted, and therefore our protocol does not require a classical side channel.

In the following we discuss how the three couplings transfer Alice's message from the field to Bob's detector. We recall that an ideal state transfer protocol would be achieved if Bob's detector ended up in the pure state $|\psi\rangle_B = x_+ |+X\rangle_B + x_- |-X\rangle_B$. However, the scheme presented here is only an approximate state transfer protocol. Nevertheless, Bob's final state can be brought arbitrarily close to the target state. We discuss below how Bob's couplings need to be designed to achieve this goal. Appendix E gives a detailed calculation of the overlap between Bob's final state and the ideal target state.

A. Bob sensing the displacement of the field

In full generality, Alice's interaction with the field left her detector and the field in the state (17). In order to simplify the following discussion, we will explicitly consider the cases where Alice sent one of the basis states $|\pm X\rangle_A$, and subsequently combine the two cases to address arbitrary states.

If Alice's detector started in the state $|+X\rangle_A$, then the field and her detector are now in the state

$$|x_{+}\rangle_{A,F} = U |+X\rangle_{A} |0\rangle_{F}$$

= $\frac{1}{\sqrt{2}} (|+Z\rangle_{A} |\alpha_{2} + \alpha_{1}\rangle + |-Z\rangle_{A} |\alpha_{1}\rangle), \quad (23)$

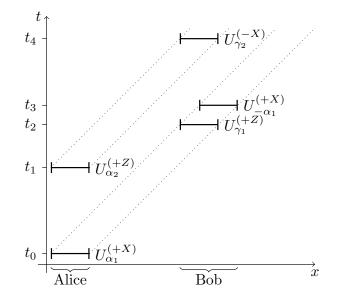


FIG. 2. Spacetime diagram of the state transfer protocol. The dotted lines represent lightrays emanating from Alice's interaction with the field. The couplings correspond to controlled displacement operators as defined in (10),(14),(27),(42) and (45). Displacements denoted by α_i correspond to a strong interaction with the field, whereas γ_i denote weak interactions with the field which Bob uses to sense Alice's displacement of the field.

whereas $|-X\rangle_A$ evolved to

$$|x_{-}\rangle_{A,F} = \frac{1}{\sqrt{2}} \left(|+Z\rangle_{A} |\alpha_{2}\rangle - |-Z\rangle_{A} |0\rangle \right).$$
(24)

Note that the field is displaced by α_1 if Alice started in the state $|+X\rangle_A$, but not if she started in $|-X\rangle_A$. (This displacement by α_1 is in addition to a possible displacement by α_2 , which we will address later on.) The first coupling is designed to transfer this information onto Bob's detector.

We assume that Bob couples his detector to the field exactly at a time $t = t_2$ when the lightrays emanating from Alice's first coupling reach him. (See Figure 2.) Furthermore, we take Bob's detector to be initialized in the state $|-X\rangle_B$ and choose the first coupling such that it flips Bob's detector state to $|+X\rangle_B$ if the field is displaced along α_1 , but leaves it unchanged otherwise. That is, we want $V^{(1)}$ to yield

$$V^{(1)} |x_{+}\rangle_{A,F} |-X\rangle_{B} \approx \frac{-1}{\sqrt{2}} |+X\rangle_{B} (|+Z\rangle_{A} |\alpha_{2} + \alpha_{1}\rangle + |-Z\rangle_{A} |\alpha_{1}\rangle) \quad (25)$$

while

$$V^{(1)} |x_{-}\rangle_{A,F} |-X\rangle_{B}$$

$$\approx \frac{1}{\sqrt{2}} |-X\rangle_{B} \left(|+Z\rangle_{A} |\alpha_{2}\rangle - |-Z\rangle_{A} |0\rangle\right) \qquad (26)$$

up to some small error term. This can be achieved by a unitary of the same form as in previous steps,

$$V^{(1)} = U^{(+Z)}_{\gamma_1}$$

= $|+Z\rangle\langle+Z|_B \otimes D_{\gamma_1} + |-Z\rangle\langle-Z|_B \otimes \mathbb{I}$
= $\frac{1}{2} [(|+X\rangle\langle+X| + |-X\rangle\langle-X|) \otimes (D_{\gamma_1} + \mathbb{I})$
+ $(|+X\rangle\langle-X| + |-X\rangle\langle+X|) \otimes (D_{\gamma_1} - \mathbb{I})],$
(27)

if the displacement γ_1 is chosen such that

$$D_{\gamma_1} |0\rangle \approx +|0\rangle, \ D_{\gamma_1} |\alpha_2\rangle \approx +|\alpha_2\rangle$$
 (28)

while

$$D_{\gamma_1} |\alpha_1\rangle \approx - |\alpha_1\rangle, \ D_{\gamma_1} |\alpha_2 + \alpha_1\rangle \approx - |\alpha_2 + \alpha_1\rangle.$$
 (29)

In the following we discuss how such a displacement operator can be constructed.

First, note that the action of D_{γ_1} is generally independent of whether the field is displaced by α_2 or not, because the two couplings $V^{(1)}$ and $U^{(2)}$ are spacelike separated (see Figure 2), and therefore the respective displacement operators commute, $[D_{\gamma_1}, D_{\alpha_2}] = 0$ (see (B12)).

In order for D_{γ_1} to have the desired effect, the displacement γ_1 has to fulfill two requirements, namely

$$\varphi(\gamma_1, \alpha_1) := \operatorname{Im} \int dk \, \gamma_1(k) \alpha_1(k)^* = \frac{\pi}{2} \qquad (30)$$

and

$$\|\gamma_1\|^2 := \int dk \, |\gamma_1(k)|^2 << 1.$$
(31)

Condition (30) ensures that, under the action of D_{γ_1} , the states that are displaced by α_1 acquire a phase, $e^{i\varphi(\gamma_1,\alpha_1)} = e^{i\pi/2}$, in addition to the displacement by γ_1 . That is,

$$D_{\gamma_1} |\alpha_1\rangle = e^{i\varphi(\gamma_1,\alpha_1)} |\gamma_1 + \alpha_1\rangle$$
(32)

$$D_{\gamma_1} |\alpha_1 + \alpha_2\rangle = e^{i\varphi(\gamma_1, \alpha_1)} |\gamma_1 + \alpha_1 + \alpha_2\rangle$$
(33)

while

$$D_{\gamma_1} |0\rangle = |\gamma_1\rangle, \qquad D_{\gamma_1} |\alpha_2\rangle = |\alpha_2 + \gamma_1\rangle, \qquad (34)$$

as follows from the composition formula for displacement operators (B9).

These states differ from the desired outcomes by an additional displacement γ_1 . Now condition (31) ensures that this displacement is small, so that the error in (25) and (26) is also small. In fact, by (B5), we have, e.g.,

$$|\gamma_1 + \alpha_1\rangle \sim e^{i\varphi(\gamma_1,\alpha_1)} |\alpha_1\rangle + \mathcal{O}(||\gamma_1||^2)$$
 (35)

such that

$$D_{\gamma_1} |\alpha_1\rangle \sim - |\alpha_1\rangle + \mathcal{O}\left(\|\gamma_1\|^2\right) \tag{36}$$

and analogously $D_{\gamma_1} |\alpha_1 + \alpha_2\rangle \sim - |\alpha_1 + \alpha_2\rangle + \mathcal{O}(||\gamma_1||^2)$, which is what we required in (29). Therefore, the interaction $V^{(1)}$ as defined in (27) fulfills equations (25) and (26) up to error terms of order $\mathcal{O}(||\gamma_1||^2)$, given that γ_1 fulfills the two requirements (30) and (31).

The question now is how Bob can design a coupling that fulfills requirements (30) and (31). Since the signal is encoded into the momentum of the field, it may appear natural to have Bob read out the signal by coupling to the amplitude of the field. This is possible, as we discuss in Appendix D, but in the present (1+1)-dimensional setting, this gives rise to well-known infrared divergences which need to be addressed carefully.

The problem of IR divergence can be avoided altogether by coupling Bob to the right-moving momentum of the field, like Alice. Of course, in order for Bob to be able to read out any information, he must couple to the field through a field observable that does not commute with the observable through which Alice coupled (see (3)). This can be achieved if Bob uses a different detector profile from Alice. For example, Alice could use an asymmetric profile function and Bob the mirrored version thereof.

Based on these considerations, we let Bob couple to the right-moving field momentum, with

$$H_{\text{int, }B}^{(1)} = \frac{\mu_B}{2} \delta(t - t_2) \left(\mathbb{I} - \sigma_X \right) \otimes \int dx \, g(x) \pi_-(x, t),$$
(37)

to generate $V^{(1)}$. Then

$$\varphi(\gamma_1, \alpha_1) = -\frac{\mathrm{i}}{2} \left[\mu_A \int \mathrm{d}x \, f(x) \pi_-(x, t_0), \mu_B \int \mathrm{d}x \, g(x) \pi_-(x, t_2) \right]$$
$$= \frac{1}{4} \mu_A \mu_B \int \mathrm{d}x \, f'(x) \, h(x), \tag{38}$$

where $h(x) = g(x + (t_2 - t_0))$ is Bob's shifted profile function, and we use the commutation relation (see, e.g., [22])

$$[\pi_{-}(x,t_{0}),\pi_{-}(y,t_{2})] = \frac{-\mathrm{i}}{2}\delta'((t_{2}-t_{0})-(y-x)).$$
(39)

Here, $\delta'(x)$ is the distributional derivative of the Dirac δ -distribution, satisfying $\int dx \, \delta'(x) f(x) = -f'(0)$.

This allows us to fulfill both requirements on γ_1 , (30) and (31): choosing

$$\frac{1}{\mu_B} = \frac{\mu_A}{2\pi} \int \mathrm{d}x \, f'(x) \, h(x), \tag{40}$$

ensures that $\varphi(\gamma_1, \alpha_1) = \pi/2$, while

$$\gamma_1(k) = \mu_B \mathrm{e}^{\mathrm{i}kt_2} \sqrt{\frac{k}{4\pi}} \tilde{g}(k)\theta(k) \tag{41}$$

makes $\|\gamma_1\|^2$ finite and inversely proportional to Alice's coupling strength μ_A .

B. Bob acting back on the field

The objective of the second coupling is to undo the displacement of the field along α_1 , so as to delete this piece of information from the field. Since Bob has just read out whether the field is displaced along α_1 , he can use the coupling

$$V^{(2)} = U^{(+X)}_{-\alpha_1}$$

= $|+X\rangle\langle+X|_B \otimes D(-\alpha_1) + |-X\rangle\langle-X|_B \otimes \mathbb{I},$
(42)

which is essentially the inverse of Alice's first coupling. If Alice, in her first coupling, displaced the field by α_1 , then Bob's detector, after his first coupling, is now in the state $|+X\rangle_B$. In this case, his second coupling undoes the displacement by $D(-\alpha_1)$:

$$V^{(2)}V^{(1)}|x_{+}\rangle \sim \frac{-1}{\sqrt{2}} |+X\rangle_{B} (|+Z\rangle_{A} |\alpha_{2}\rangle + |-Z\rangle_{A} |0\rangle) + \mathcal{O} (||\gamma_{1}||^{2}), \qquad (43)$$

where we abbreviate $|x_+\rangle = |x_+\rangle_{A,F} |-X\rangle_B$. If, on the other hand, Bob remained in the state $|-X\rangle_B$ after his first coupling, then the field state is also unchanged by $V^{(2)}$:

$$V^{(2)}V^{(1)}|x_{-}\rangle \sim \frac{1}{\sqrt{2}}|-X\rangle_{B}\left(|+Z\rangle_{A}|\alpha_{2}\rangle - |-Z\rangle_{A}|0\rangle\right) + \mathcal{O}\left(\|\gamma_{1}\|^{2}\right).$$
(44)

A challenging feature of this second coupling is that, in order to realize the displacement operator $D_{-\alpha_1}$, Bob needs to interact with the same field observables as Alice did in her first interaction. However, these are the same observables with which Bob already had to interact in his first coupling. This raises the question of how Bob can access the field observables, which are propagating at the speed of light, at two different points in time.

A simple answer to this question is to put the entire setup in a Dirichlet cavity: Here Bob can just wait for Alice's signal to return to him after it is reflected by the cavity walls, and implement $V^{(2)}$ then. (Since Bob's second and third coupling, which will be defined in (45), always commute by construction, Bob can swap the order of the second and third couplings if necessary.) In free Minkowski spacetime the situation is more difficult: in this setting, in order to access the observables to which Alice coupled at two different points in time, Bob's detector profile would have to shift along with the signal's propagation, at the speed of light.

Furthermore, we note that a model that assigns finite spatial extension to the detector fully respects causality if predictions are restricted to timescales longer than the light-crossing time of the detector's spatial extension [20]. On shorter scales, the assumption of spatially extended detectors leads to the problematic implication that the interaction between the detector and the field takes places simultaneously at space-like separated points. For example, in the protocol at hand, in order for the interaction of Bob and the field on the left boundary of Bob's detector profile during the first interaction $V^{(1)}$ to have an influence on the interaction on the right boundary of Bob's detector profile during the second interaction $V^{(2)}$, the information obtained in the first interaction would have to propagate faster than light across the detector.

C. Bob disentangling from Alice and the field

The first two couplings of Bob's detector are sufficient to bring it into the correct final state if Alice's initial state was either $|+X\rangle_A$ or $|-X\rangle_A$. However, for general initial states, i.e., superpositions of these two states, state transfer is not complete yet. This is because Bob, in general, is still entangled with the field and Alice after his first two couplings, so that his partial state is an incoherent mixture of $|+X\rangle_B$ and $|-X\rangle_B$. In order to put Bob's detector in the final (pure) target state, the third coupling needs to disentangle Bob from the field and Alice.

We see in equations (43) and (44) that Bob's entanglement with Alice and the field arises because the two states of Alice and the field, $\frac{1}{\sqrt{2}} (\mp |+Z\rangle_A |\alpha_2\rangle - |-Z\rangle_A |0\rangle)$, are orthogonal to each other. This can be remedied by choosing Bob's third coupling such that it applies a phase -1 if Bob is in the state $-X_B$ and the field is displaced by α_2 . That is, let

$$V^{(3)} = U^{(-X)}_{\gamma_2}$$

= $|-X\rangle\langle -X|_B \otimes D_{\gamma_2} + |+X\rangle\langle +X|_B \otimes \mathbb{I}, \quad (45)$

where γ_2 is chosen such that

$$\varphi(\gamma_2, \alpha_2) = \frac{\pi}{2} \text{ and } \|\gamma_2\|^2 << 1.$$
 (46)

This coupling $V^{(3)}$ relates to Alice's second coupling in the same way as Bob's first coupling relates to Alice's first coupling. As indicated in Figure 2, it takes place at time $t = t_4$ when the lightrays from Alice's second coupling reach Bob.

For simplicity, we assume that both of Alice's couplings use the same profile function of the detector, so that $\|\alpha_1\|^2 = \|\alpha_2\|^2$, and accordingly $\|\gamma_1\|^2 = \|\gamma_2\|^2$. This allows us to express the errors in the subsequent calculations in terms of a single parameter.

Analogously to (36), we have $D_{\gamma_2} |\alpha_2\rangle \sim - |\alpha_2\rangle + O(||\gamma_1||^2)$, therefore

$$V |x_{-}\rangle = V^{(3)}V^{(2)}V^{(1)} |x_{-}\rangle$$

$$\sim \frac{-1}{\sqrt{2}} |-X\rangle_{B} \left(|+Z\rangle_{A} |\alpha_{2}\rangle + |-Z\rangle_{A} |0\rangle\right) + \mathcal{O}\left(||\gamma_{1}||^{2}\right),$$
(47)

whereas if Alice started in $|+X\rangle_A$, then Bob's final coupling has no effect,

$$V |x_{+}\rangle \sim V^{(2)}V^{(1)} |x_{+}\rangle \mathcal{O}\left(||\gamma_{1}||^{2}\right)$$

$$\sim \frac{-1}{\sqrt{2}} |+X\rangle_{B}\left(|+Z\rangle_{A} |\alpha_{2}\rangle + |-Z\rangle_{A} |0\rangle\right) + \mathcal{O}\left(||\gamma_{1}||^{2}\right).$$
(48)

We see that after Bob's final coupling, the field and Alice are in the same state in both cases. This means that also for an arbitrary state $|\psi\rangle = x_+ |+X\rangle + x_- |-X\rangle$ we obtain

$$VU |\psi\rangle_A |0\rangle |-X\rangle_B$$

$$\sim \frac{1}{\sqrt{2}} \left(|+Z\rangle_A |\alpha_2\rangle + |-Z\rangle_A |0\rangle \right) |\psi\rangle_B + \mathcal{O} \left(||\gamma_1||^2 \right).$$
(49)

In other words, up to order $\mathcal{O}(||\gamma_1||^2)$, Bob's detector ends up in the pure state that Alice initially sent. In fact, as shown in Appendix E, the overlap of Bob's exact final state ρ_B and the ideal (pure) target state is lowerbounded by

$$\operatorname{Tr}\left(\rho_{B} \left|\psi\right\rangle \left\langle\psi\right|_{B}\right) \geq 1 - \frac{1}{2} \|\gamma_{1}\|^{2}.$$
(50)

We conclude that arbitrarily state transfer is possible if Bob's sensing interactions can be designed such that the field states are hardly displaced by them, i.e., $\|\gamma_1\|^2$, $\|\gamma_2\|^2 \ll 1$ are very small.

IV. DELOCALIZING QUANTUM INFORMATION IN A CAVITY FIELD

The previous section showed that quantum state transfer is possible between detectors that couple to the rightmoving momentum of the field. In this way, the complete information about Alice's initial state propagates towards a single receiver without being dispersed in different directions. Consequently, a single Bob is able to receive all the information and recover Alice's initial state from the signal.

Coupling Alice to the field symmetrically would be a hindrance to the transmission of quantum information: If Alice couples symmetrically to both the left- and rightmoving observables, emitting equally in both directions, then a receiver must have access to both parts of the signal in order to retrieve Alice's initial state from the field.

However, this particular obstacle to quantum state transfer may be a key feature for implementing other information processing tasks, akin to quantum bit commitment or quantum secret sharing [15–18], because it forces receivers to cooperate if they want to retrieve quantum information from the sender's signal.

As a first step towards such implementations, we here consider a scenario related to quantum state merging [38]: The sender encodes a qubit state into the relativistic field, in such a way that it is delocalized between two parts of the signal, propagating in opposite directions. Since the signals propagate at the speed of light, they cannot be accessed by a single localized observer, but only by two parties who cooperate. For example, one party could reflect the signal with a mirror, or else both parties capture their respective parts of the signal, then bring their detectors together and perform a joint unitary on them. However, from the point in time when the sender emits the state until the point in time when the two parts of her signal can first be reunited, the message is delocalized in the field. The field's relativistic properties ensure that it is inaccessible to any (localized) party in the mean time.²

One possible way to implement such a protocol is based on the same couplings discussed in the previous sections: Alice performs essentially the same steps as in Section II, but now coupling to the full conjugate momentum of the field, $\pi = \pi_{-} + \pi_{+}$, including both left- and rightmoving momentum. Two receivers, one on the left (L)and one on the right (R) of Alice, can then extract Alice's initial state from the field by coupling their detectors to the left-moving (respectively right-moving) momentum of the field, as in Section III. One additional modification is necessary in the final step, when the Bobs seek to get disentangled from Alice and the field: here, each Bob must acquire only half of the phase compared to the original protocol (46). That is, they must choose γ_2 such that $\varphi(\gamma_2, \alpha_2) = \frac{\pi}{4}$. This ensures that an arbitrary initial state $|\psi\rangle = x_+ |+X\rangle + x_- |-X\rangle$ of Alice leads to the final state

$$\begin{split} |\psi\rangle_{A} |-X\rangle_{L} |-X\rangle_{R} |0\rangle \\ \mapsto \frac{1}{\sqrt{2}} \left(|+Z\rangle_{A} |\alpha_{2}\rangle + |-Z\rangle_{A} |0\rangle\right) \otimes \\ (x_{+} |+X\rangle_{L} |+X\rangle_{R} + x_{-} |-X\rangle_{L} |-X\rangle_{R}\right), \ (51) \end{split}$$

where Alice's initial state is now encoded in a generally entangled joint state of the two receivers.

In the following we discuss a slightly different scenario, depicted in Figure 3, which couples the detectors to the amplitude of a (massless, scalar Klein-Gordon) field inside a Dirichlet cavity. This comes with several advantages:

Inside a cavity, the protocol only requires a single receiver, because Alice's signal is reflected by the cavity walls such that both parts of the signal naturally recombine periodically. Therefore, as far as potential future experimental implementations are concerned, a Dirichlet cavity may not only resemble an experimental setup more closely, but also allow for a less complex implementation.

A second advantage is that realizing the protocol inside a cavity reduces the total number of couplings between detectors and field to four (from five in the previous section) and also avoids the causality issue discussed

 $^{^2}$ We recall that, as discussed in the introduction, we preclude classical communication via additional side-channels between the parties.

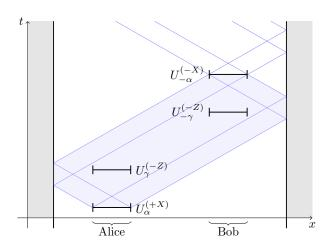


FIG. 3. Spacetime diagram of the protocol discussed in Section IV which delocalizes Alice's initial detector state into left- and right-moving modes of the cavity. Since Alice emits her initial state equally to the right and left it can only be retrieved by Bob at the specific focal points where the two parts of the signals periodically recombine. In between those points the qubit state is inaccessible.

in Section III B. This is possible because inside the cavity the detectors can be coupled to the field *amplitude* rather than the field momentum. In free 1+1 dimensional Minkowski spacetime, this would have been problematic because of IR divergences, as discussed in Appendix D. Inside a Dirichlet cavity, on the other hand, the discrete mode structure of the field and the absence of a zeromode ensure that there occur no infrared divergences.

This allows us to make use of the particular property of the field amplitude commutator, which is constant between strictly timelike separated points in 1+1 dimensions [22]. This we use to implement two non-commuting couplings between the field and a detector without having to move the detector at all.

A. Disentangling Alice from the field

Using these features of the cavity setting, we choose Alice's couplings to the field such that they already disentangle her detector from the field. This is in contrast with the previous protocol, which left Alice's detector and the field maximally entangled. Disentangling Alice from the field is possible by designing Alice's second coupling in a manner analogous to Bob's first coupling to the field.

Just as in Section II, we denote Alice's initial state by $|\psi\rangle = x_+ |+X\rangle + x_- |-X\rangle$ and assume that the field starts out in the vacuum $|0\rangle$. Formally, also the first coupling between Alice and the field looks identical

$$U^{(1)} = U^{(+X)}_{\alpha} = |+X\rangle\langle+X|_A \otimes D_{\alpha} + |-X\rangle\langle-X|_A \otimes \mathbb{I}.$$
(52)

However, there are a few differences between this coupling and the first coupling of Section II: Most importantly, the interaction here is generated by coupling the detector to the field amplitude, instead of the field momentum, through

$$H_{\rm int}^{(1)} = \lambda_1 \int dx \, f(x) \phi(x, t_0) \otimes |+X\rangle \langle +X| \,. \tag{53}$$

Note that for the coupling to the field amplitude, the coupling constant λ_1 is dimensionless, in contrast to the coupling constants for the field momentum in the previous sections.

Inside the cavity the field is expanded into the discrete set of modes

$$\phi(t,x) = \sum_{j=1}^{\infty} \frac{1}{\sqrt{j\pi}} \sin(j\pi x/L) \left(a_j \mathrm{e}^{-\mathrm{i}\frac{j\pi}{L}t} + a_j^{\dagger} \mathrm{e}^{\mathrm{i}\frac{j\pi}{L}t} \right).$$
(54)

Accordingly, the multi-mode displacement operator D_{α} now acts on a discrete set of modes, instead of a continuous set of modes. This means that the displacement amplitude is now a function of the mode number j. In particular, Alice's first coupling (53) results in a displacement

$$\alpha(j) = \frac{-i e^{i\pi t_0/L}}{\sqrt{j\pi}} \tilde{f}_j, \qquad j = 1, 2, \dots$$
 (55)

with $\tilde{f}_j = \int_0^L dx f(x) \sin(j\pi x/L)$. Accordingly, for discrete modes we define

$$\|\alpha\|^2 = \sum_j \|\alpha(j)\|^2, \quad \varphi(\alpha, \epsilon) = \operatorname{Im} \sum_j \alpha(j)\epsilon(j)^*.$$
 (56)

Adapting the formulae in Appendix B amounts to replacing the momentum space integrations $\int dk \rightarrow \sum_{j=1,2,...} b_j$ sums over the mode number.

After the first coupling, Alice and the field consequently are in the state

$$U^{(1)} |\psi\rangle |0\rangle = x_{+} |+X\rangle |\alpha\rangle + x_{-} |-X\rangle |0\rangle.$$
(57)

which formally is the same as (12), but with the displacement now given by (55).

The second coupling between Alice and the field is different from the second coupling in Section II. Instead of acting strongly for a second time on the field, we now use a sensing interaction, like Bob's first coupling. It flips the detector state conditioned on the field state, but its effect on the field, in turn, is negligible. We denote it by

$$U^{(2)} = U_{\gamma}^{(-Z)} = |-Z\rangle\langle -Z|_A \otimes D_{\gamma} + |+Z\rangle\langle +Z|_A \otimes \mathbb{I}$$

$$\tag{58}$$

and require $\varphi(\gamma, \alpha) = -\pi/2$ and $\|\gamma\|^2 << 1$. From these requirements, as shown in (36), it follows that $D_{\gamma} |\alpha\rangle \sim - |\alpha\rangle + \mathcal{O}(\|\gamma\|^2)$, whereas $D_{\gamma} |0\rangle \sim |0\rangle + \mathcal{O}(\|\gamma\|^2)$. Hence,

$$U^{(2)}U^{(1)} |\psi\rangle |0\rangle \sim |-X\rangle \left(x_{+} |\alpha\rangle + x_{-} |0\rangle\right) + \mathcal{O}(||\gamma||^{2})$$
(59)

which means that, up to corrections of order $\mathcal{O}(\|\gamma\|^2)$, Alice and the field are left in a product state. In contrast to this, note that in Section II Alice and the field ended up in an (almost) maximally entangled state. (See (17) and discussion thereafter.)

To implement the second coupling we can use the fact that the commutator of the field amplitude of a massless field has timelike support: In free Minkowski spacetime it is constantly $[\phi(x, t_0), \phi(y, t_1)] = i/2$ if (y, t_1) is inside the future lightcone of (x, t_0) . Inside a Dirichlet cavity this still holds true if by the time t_1 no lightrays reflected by the cavity walls have reached from x to y (see, e.g., [22]). This allows Alice to implement the second coupling inside the future lightcone of her first coupling. Thus we avoid the causality issue discussed in Section III B, where Bob had to move at the speed of light in order to couple to the same field observables twice.

We choose Alice's second coupling to take place at time $t = t_1$ such that the delay $t_1 - t_0$ is long enough for the couplings to be timelike separated, but short enough such that reflected lightrays emanating from the first coupling have not yet returned to Alice. Then, if we denote the interaction Hamiltonian of the second interaction by

$$H_{\rm int}^{(2)} = \lambda_2 \int dx \, f(x) \phi(x, t_1) \otimes |-Z\rangle \langle -Z| \,, \qquad (60)$$

we obtain, by (B12),

$$\varphi(\gamma, \alpha) = -\frac{\lambda_1 \lambda_2}{4} \left(\int dx f(x) \right)^2.$$
 (61)

Assuming a normalized profile function, $\int dx f(x) = 1$, we can achieve the first requirement on γ by choosing the coupling constant of the second coupling to be

$$\lambda_2 = \frac{2\pi}{\lambda_1}.\tag{62}$$

The coupling constants being inversely proportional to each other also helps to fulfill the second requirement of $\|\gamma\|^2 << 1$, because

$$\|\gamma\|^{2} = \frac{4\pi^{2}}{(\lambda_{1})^{4}} \|\alpha\|^{2} \sim \frac{1}{(\lambda_{1})^{2}}$$
(63)

as $\lambda_1 \to \infty$ increases.

B. Bob reading out the field state

The advantage of disentangling Alice from the field is that it allows Bob to read out the transmitted qubit state with just two couplings, instead of the three couplings of Section III.

Since Bob starts in the state $|-X\rangle$, it is easy to see from (59) that the couplings that allow Bob to transfer the state from the field into his own detector are given by unitaries which are exactly the inverses of the $U^{(2)}$ and $U^{(1)}$: this gives

$$V^{(2)}V^{(1)}U^{(2)}U^{(1)}|\psi\rangle|0\rangle|-X\rangle_{B}$$

$$\sim |-X\rangle_{A}|0\rangle|\psi\rangle_{B} + \mathcal{O}\left(\|\gamma_{1}\|^{2}\right). \tag{64}$$

More precisely, Bob's first coupling needs to correspond to the inverse of Alice's second coupling. This means it should read

$$V^{(1)} = U^{(-Z)}_{-\gamma} = |-Z\rangle\langle -Z| \otimes D_{-\gamma} + |+Z\rangle\langle +Z| \otimes \mathbb{I},$$
(65)

such that

$$V^{(1)} |0\rangle |-X\rangle_B \sim |-X\rangle x_- |0\rangle + |+X\rangle x_+ |\alpha_j\rangle + \mathcal{O}(||\gamma||^2).$$
(66)

(The same can also be achieved with $V'^{(1)} = |-Z\rangle\langle -Z|\otimes D_{\gamma} + |+Z\rangle\langle +Z|\otimes \mathbb{I}$, since the relevant phase factor is $e^{i2\varphi(\gamma,\alpha)} = e^{i2\varphi(-\gamma,\alpha)} = -1$ in either case.)

Just as Alice's second coupling, this first coupling of Bob can be implemented inside the lightcone of Alice's first coupling, before the reflected lightrays from Alice's first coupling reach Bob's location. Bob's second coupling needs to be timed more carefully, and it requires Bob to be located exactly where the lightrays from Alice's first interaction intersect again, after being reflected by the opposite cavity walls. This is because Bob needs to undo the field displacement from Alice's first interaction with his second coupling,

$$V^{(2)} = U_{-\alpha}^{(+X)} = |+X\rangle\langle+X|_A \otimes D_{-\alpha} + |-X\rangle\langle-X|_A \otimes \mathbb{I}.$$
(67)

These restrictions on the location for retrieving Alice's initial state ensure that, once Alice has injected her message into the field, it cannot be coherently extracted again before at least one light cavity crossing time has passed.

V. CONCLUSIONS AND OUTLOOK

Studying the concrete case of a relativistic quantum field in 1+1 spacetime dimensions, we have given a nonperturbative account of wireless quantum communication between localized observers, which were modeled as Unruh-DeWitt particle detectors. In particular, going beyond previous literature, we have developed a protocol which performs approximate quantum state transfer between particle detectors and can in principle come arbitrarily close to optimal quantum capacity. The 1+1 dimensional scenario is particularly interesting since it allows one to explore novel methods of quantum information processig that may be implementable, e.g., in superconducting circuits.

To build the quantum state transfer protocol, we extended coherent state methods developed for the transfer of qubit states to a single harmonic mode [23]. We extended this to the coupling between a localized model atom and the many modes (continuous or discrete) of a relativistic field.

An implementation of the presented protocols in higher dimensional spacetimes could be achieved by coupling the signalling devices to field observables with a narrow directional profile, similar to the ones considered in [7, 8].

For generalizations to higher spacetime dimensions it will also be important to consider the particular consequences of multi-directional signal emission for quantum communication. In classical wireless communication the multi-directionality is a valuable feature and only causes a quantitative loss of signal strength. However, in quantum wireless communication the no-cloning theorem presents a qualitatively different challenge to wireless communication. In this context, in Appendix A we give a rigorous account of how this problem manifests in a scenario with symmetric emission to several receivers, showing that the quantum channel from the sender to any single receiver is anti-degrabable and, thus, has zero quantum capacity. On the other hand, we review how symmetric signals could be specifically designed such that different receivers are required to cooperate in order to retrieve the quantum information emitted by the sender. This could be of interest for quantum information processing tasks similar to quantum secret sharing or quantum bit commitment [15-17].

In conclusion, aiming to advance our understanding of quantum fields from an information-theoretical point of view, we have proposed a prototype framework for the study of quantum information transmission between local signaling devices through quantum fields. Further, it should also be very interesting to pursue the fundamental implications by extending the present study to general relativistic settings such as expanding universe scenarios and, in particular, to the question of the extent to which black holes broadcast classical and quantum information in Hawking radiation.

ACKNOWLEDGEMENTS

RHJ is grateful to Göran Johansson for helpful discussions and for bringing [23] to his attention. RHJ acknowledges support from the Knut and Alice Wallenberg Foundation, ERC Advanced grant 321029 and by the VILLUM FONDEN via the QMATH Center of Excellence (grant no.10059). Research at Perimeter Institute is supported by the Government of Canada through Industry Canada and by the Province of Ontario through the Ministry of Research and Innovation. AK and EMM acknowledge support from the Discovery Program of the National Science and Engineering Research Council of Canada (NSERC).

Appendix A: Symmetry and Wireless Quantum Communication

In classical wireless communication antennae are often designed to emit their signals symmetrically, so as to be able to reach receivers in many different directions which all receive identical signals. The loss of signal power that results from distributing the signal can be compensated for by the receivers, e.g., by the use of amplifiers. This approach is impossible in quantum wireless communication because quantum information cannot be cloned. Here the symmetric emission of wireless signals poses a fundamental obstacle to quantum information transmission.

Intuitively, one can see directly from the no-cloning principle that the channel from the sender to any single such receiver must have zero quantum capacity. In this appendix, we give a precise formulation of this argument, and review the required notions from quantum information theory along the way. We then discuss certain tasks of quantum information processing which are possible either despite, or because of the symmetric propagation of signals.

In order to keep the discussion general, we make no specific assumptions on the type of quantum signaling device being used. Instead, we only discuss general properties of the quantum channel between sender (Alice) and receiver (Bob), i.e., the map from Alice's input state to Bob's output state, or we use simple toy models for illustration.

1. Symmetric emission results in vanishing quantum capacity

When a sender emits signals symmetrically to a number of receivers – that is, such that the resulting state is invariant under permutations of the receivers –, then the quantum capacity from the sender to any single receiver is zero, as illustrated in Fig. 4. This can be understood intuitively as a consequence of the no-cloning theorem: Assume that two receivers receive equal signals from a sender and that this signal contains enough information to reconstruct the sender's initial state. Then both receivers could independently produce copies of that state, which is, of course, a violation of the no-cloning theorem.

The remainder of this section provides a more formal argument to this end, based on the observation that the quantum channel from the sender to a single receiver in this scenario is anti-degradable, which in turn implies that its quantum capacity is zero. For the purpose of this discussion, we first review the notions of quantum capacity and anti-degradability.

Quantum capacity measures a quantum channel's usefulness for transmitting quantum information; more concretely, for sharing entanglement: Suppose that Alice initially shares a generic entangled state, e.g., $|\psi\rangle = \frac{1}{\sqrt{2}} (|0\rangle_A |1\rangle_C - |1\rangle_A |0\rangle_C)$ with a third party, Charlie. Alice then attempts to send her half of the state to Bob by passing her half through a quantum channel ξ . If Alice succeeds, so that in the end Bob shares the state $|\psi\rangle$ with Charlie, then Alice has transmitted quantum information to Bob. In this ideal case the quantum channel would have maximal quantum capacity.

The quantum channel capacity measures the rate at which a non-ideal, noisy channel can be used to transmit quantum information. It is given by the number of qubits of information which can be transmitted faithfully (with arbitrarily small error) per channel use, when many replicas of the channel are used in parallel. (For a thorough treatment of the topic, e.g., see [39–41]. In this general context, see also [42, 43].)

Anti-degradability of a quantum channel is defined in terms of the concept of the complementary channel. It is rooted in the Stinespring dilation of the channel: Any given quantum channel Φ , acting on states in \mathcal{H}_A , can be represented as resulting from a unitary U_{AE} that acts on $\mathcal{H}_A \otimes \mathcal{H}_E$, where \mathcal{H}_E represents some environment, as

$$\Phi(\rho) = \operatorname{Tr}_E \left[U_{AE}(\rho \otimes |0\rangle \langle 0|_E) U_{AE}^{\dagger} \right].$$
 (A1)

The complementary channel $\overline{\Phi}$ is then defined as

$$\bar{\Phi}(\rho) = \operatorname{Tr}_{A} \left[U_{AE}(\rho \otimes |0\rangle \langle 0|_{E}) U_{AE}^{\dagger} \right]$$
(A2)

and it maps an input state ρ on \mathcal{H}_A to the partial state of the environment after the joint evolution.

The channel Φ is called *anti-degradable* if there exists another quantum channel Φ^R such that $\Phi = \Phi^R \circ \bar{\Phi}$, i.e., if the channel Φ can be obtained by composing the channel Φ^R and the complementary channel $\bar{\Phi}$ [39–41, 44]. Physically speaking, this means that full information about the output state of an anti-degradable channel is contained in the final state of the environment. One can now see, by a no-cloning type of argument, that the quantum capacity of anti-degradable channels is zero [45, 46].

With these definitions and concepts in hand, we can now formulate the following statement:

Statement: Consider a scenario with a single sender, A, and two or more equal receivers, B_i . Assume that sender and receivers communicate by coupling to an intermediary quantum system F, for instance a quantum field. One can then see that the channel Φ from A to any single receiver, say B_1 , is anti-degradable.

Proof: A unitary dilation of Φ is given by the unitary time evolution operator of the total system, which is composed of the signaling devices of sender and receivers as well as the field. It comprises the unitary interaction between A and F, between F and the B_i , as well as the free evolution of all components.

The channel Φ , from A to B_1 , is obtained by tracing out the field and all other signalling devices $B_{i\neq 1}$. Conversely, the complementary channel $\overline{\Phi}$ is obtained by tracing out only B_1 . However, due to the symmetry of the signal, the partial state of B_1 is identical to that of any of the other receivers, which now are considered part of the environment. Consequently, by composing $\overline{\Phi}$ with

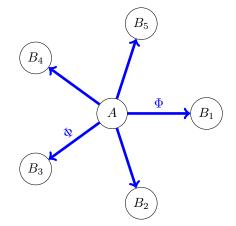


FIG. 4. In a scenario where two or more receivers receiver equal signals, the quantum capacity of the quantum channel Φ from the sender to any single such receiver vanishes. This is because Φ is an anti-degradable channel.

the partial trace over F and all but one other receiver, we again obtain the channel Φ . It follows that Φ is antidegradable, and we conclude that the permutationally invariant signals to two or more receivers lead to vanishing quantum capacity for the channel from the sender to any single receiver.

This applies, for example, to the simple picture of wireless quantum communication where one qubit of information is encoded into the initial state of a sender atom which then emits this quantum information as a photon into the electro-magnetic field. Because the interactions in nature generally are symmetric, e.g., spherically symmetric or left-right symmetric, the quantum channel from the sender to any one receiver that does not have access to more than half of the emitted radiation is necessarily zero. Therefore, highly directional emission profiles are essential in order to achieve wireless communication with non-zero quantum capacity.

2. Quantum information processing with symmetric signals

The previous section showed that the quantum capacity is in general zero when the sender emits their signal symmetrically in different directions. While this is obviously an obstacle for tasks like quantum state transfer, there are other interesting tasks for which quantum capacity is not the relevant figure of merit and which can be accomplished with symmetrically emitted signals.

Here we present two instructive examples of such tasks. The first one is heralded stochastic state transfer, in which a quantum state is transferred to one randomly chosen receiver out of several. In the second example, we discuss how symmetric signalling can be used to delocalize quantum information among many receivers, thereby forcing them to cooperate in order to retrieve the original message. In similar ways the challenge of symmetric signal emission may be turned into a feature for the future implementation of tasks similar to quantum bit commitment or quantum secret sharing [15–18].

a. Heralded stochastic state transfer

Our first wireless communication scenario is based on the following physical observation: quantum information that is sent using symmetrically emitted signals can be recovered coherently by a single, localized receiver, *if one uses an additional degree of freedom* to encode where the message is being sent, thereby enabling receivers to postselect on having received a message at their location. For example, in the simple case of an atom emitting a single photon in a superposition of directions, one can use the polarization of the photon to encode the message, while the location of the photon heralds at which location the message is received.

A minimal formal model of this scenario requires receivers to distinguish three states: $|0\rangle$ and $|1\rangle$, which span the subspace wherein the sender can encode a one-qubit message, plus a void state, denoted $|v\rangle$, which represents not having received a message at all. The mapping from the sender's input to the final state of the receivers is given by

$$|\psi\rangle_A \to |0\rangle_A \otimes \frac{1}{\sqrt{N}} \left(\sum_{i=1}^N |v\rangle_1 \dots |\psi\rangle_i \dots |v\rangle_N \right) \quad (A3)$$

The partial state of a single receiver, which is the output of the channel Φ , is obtained by tracing out all other receivers:

$$\Phi\left(|\psi\rangle\langle\psi|\right) = \frac{1}{N}\left|\psi\rangle\langle\psi| + \frac{N-1}{N}\left|v\rangle\langle v\right|.$$
 (A4)

The channel in (A4) is known as the quantum erasure channel [39–41, 47], since it effectively erases the input with probability p = (N-1)/N, and it is known to have zero quantum capacity for $N \ge 2$, assuming no classical side-channels [39–41, 48].

Channels of this form are often encountered in quantum optics, where photons carrying quantum information may be lost on the way. Nonetheless, these systems are considered to allow for quantum communication, i.e., to offer a channel with non-zero quantum capacity. The key in such scenarios is that a failure of the channel (such as the loss of the photon) is heralded, which allows the receiver to tally only those runs in which a message was actually received. Mathematically, this corresponds to the receivers post-selecting on the outcome associated with the projector $\mathbb{I} - |v\rangle \langle v|$. Under this condition, the component describing the information that a single Bob receives – by the photons that actually reach him – is the identity channel, which has unit quantum capacity.

b. Delocalizing quantum information among receivers

We now exploit the converse of the first observation: if quantum information is sent using symmetrically emitted signals and there are no additional degrees of freedom that encode where the transmission is going, then the information cannot be recovered coherently by a single, localized receiver. Instead, receivers must cooperate in order to obtain a channel with non-zero quantum capacity.

This class of scenarios is relevant from a fundamental point of view since it addresses the question how quantum information can be delocalized in a quantum field (cf. [49, 50]). It could also be of interest for future implementations of tasks such as quantum bit commitment or quantum secret sharing [15–17].

A minimal formal model of this scenario, which corresponds to the scenario discussed in Section IV (see Equation (51)), begins with a generic initial state of the sender,

$$\left|\psi\right\rangle_{A} = c_{0}\left|0\right\rangle_{A} + c_{1}\left|1\right\rangle_{A} \tag{A5}$$

which is mapped to multipartite entangled states of all receivers,

$$|\psi\rangle_A \to c_0 |0\rangle^{\otimes N} + c_1 |1\rangle^{\otimes N}$$
. (A6)

The partial state of any single receiver is then

$$\Phi(|\psi\rangle\langle\psi|) = |c_0|^2 |0\rangle\langle0| + |c_1|^2 |1\rangle\langle1|, \quad (A7)$$

which only contains information about a single expectation value, $\langle \psi | \sigma_Z | \psi \rangle = |c_0|^2 - |c_1|^2$, but not about coherences between the corresponding basis states. In order to obtain coherent information about the sender's initial quantum state, the receivers need to bring their shares of the output state together. This entails a lower bound on the time it takes the two receivers to retrieve the sender's state, due to relativistic constraints arising from the separation between the receivers combined with the speed of light as an upper bound in information transfer.

Appendix B: Multi-mode Coherent States and Displacement Operators

We collect a few formulae and properties of multi-mode coherent states following the conventions and definitions of [51]. Continuous multi-mode displacement operators are defined as

$$D_{\alpha_1} = \exp\left(\int_{-\infty}^{\infty} \mathrm{d}k \,\alpha_1(k) a_k^{\dagger} - \alpha_1(k)^* a_k\right), \qquad (B1)$$

and they displace the vacuum into the coherent state

$$|\alpha_1\rangle = D_{\alpha_1} |0\rangle \,. \tag{B2}$$

The scalar product of two coherent states is

$$\langle \alpha_1 | \alpha_2 \rangle = \mathrm{e}^{-\frac{1}{2} \int \mathrm{d}k \left(|\alpha_1(k)|^2 + |\alpha_2(k)|^2 - 2\alpha_2(k)\alpha_1^*(k) \right)}, \quad (\mathrm{B3})$$

in particular

$$\langle \alpha_1 | 0 \rangle = \mathrm{e}^{-\frac{1}{2} \| \alpha_1 \|^2} \tag{B4}$$

and

$$\begin{aligned} \langle \alpha + \epsilon \, | \alpha \rangle &= \mathrm{e}^{-\frac{1}{2} \int \mathrm{d}k \, |\epsilon(k)|^2} \mathrm{e}^{\mathrm{i}\mathrm{Im}\left[\int \mathrm{d}k \, \alpha(k)\epsilon(k)^*\right]} \\ &= \mathrm{e}^{-\|\epsilon\|^2/2} \mathrm{e}^{\mathrm{i}\varphi(\alpha,\epsilon)} \end{aligned} \tag{B5}$$

where we introduced the notation

$$\|\epsilon\|^2 = \int \mathrm{d}k \, |\epsilon(k)|^2 \tag{B6}$$

$$\varphi(\alpha, \epsilon) = \operatorname{Im} \int dk \, \alpha(k) \epsilon(k)^*.$$
 (B7)

One can see that the coherent states $|\alpha\rangle$ and $|\alpha + \epsilon\rangle$ have a large overlap when $||\epsilon||^2$ is small. Consequently, an equally weighted superposition of the two can vanish depending on the relative phase of the terms; in particular

$$\| |\alpha\rangle \pm e^{i\varphi(\epsilon,\alpha)} |\alpha + \epsilon\rangle \|^{2}$$

= 2 \left(1 \pm e^{-\|\epsilon\|^{2}/2} \cos(2\varphi(\epsilon, \alpha))\right). (B8)

The composition of two displacement operators is

$$D_{\alpha_1} D_{\alpha_2} = e^{i\varphi(\alpha_1, \alpha_2)} D(\alpha_1 + \alpha_2), \qquad (B9)$$

so that $D_{\alpha_1} |\alpha_2\rangle = e^{i\varphi(\alpha_1,\alpha_2)} |\alpha_1 + \alpha_2\rangle$. This follows from the Baker-Campbell-Hausdorff formula,

$$\exp(A+B) = \exp(A)\exp(B)\exp\left(-\frac{1}{2}\left[A,B\right]\right), \quad (B10)$$

which holds when [A, [A, B]] = [B, [A, B]] = 0. One can see that the complex phase factor $\varphi(\alpha_1, \alpha_2)$ is actually related to the commutator of the field operators generating the displacement. Writing

$$D_{\alpha_1} = \exp(-i\Phi_A), \qquad D_{\alpha_2} = \exp(-i\Phi_B), \qquad (B11)$$

with $\Phi_A = i \left(\int dk \, \alpha_1 a_k^{\dagger} - \alpha_1^* a_k \right)$ and Φ_B analogously, we have

$$[\Phi_A, \Phi_B] = 2i \operatorname{Im} \int dk \, \alpha_1^* \alpha_2$$

= $2i\varphi(\alpha_2, \alpha_1) = -2i\varphi(\alpha_1, \alpha_2).$ (B12)

In particular, the phase $\varphi(\alpha_1, \alpha_2)$ vanishes if the field observables commute, $[\Phi_A, \Phi_B] = 0$, in which case the two displacement operators commute as well, since

$$[D_{\alpha_1}, D_{\alpha_2}] = 2i\sin\left(\varphi(\alpha_1, \alpha_2)\right) D(\alpha_1 + \alpha_2).$$
(B13)

Appendix C: Rewriting the coherent information between ancilla and field

Let A' denote an ancilla qubit, which is prepared in a maximally entangled state with Alice's detector,

$$\left|\psi\right\rangle_{AA'} = \frac{1}{\sqrt{2}} \left(\left|+X\right\rangle_{A}\left|+X\right\rangle_{A'} - \left|-X\right\rangle_{A}\left|-X\right\rangle_{A'}\right).$$
(C1)

After the two interactions, we obtain a state $\rho_{AA'F} = U |\psi\rangle_{AA'} |0\rangle_F \langle\psi|_{AA'} \langle 0|_F U^{\dagger}$, which may generally contain entanglement between Alice, the ancilla, and the field degrees of freedom.

We are interested in the coherent information between the ancilla A' and the field F in this state,

$$I(A' > F) = S\left(\operatorname{Tr}_{AA'}\rho_{AA'F}\right) - S\left(\operatorname{Tr}_{A}\rho_{AA'F}\right), \quad (C2)$$

where $S(\rho) = -\operatorname{Tr} \rho \log_2 \rho$ denotes the von Neumann entropy of the state ρ and, e.g., $\operatorname{Tr}_A \rho$ denotes the partial trace over Alice's detector. The evaluation of I(A' > F) can be simplified by replacing the partial states above, which act on the infinite-dimensional Hilbert space of the field, with partial states of the two qubits only. This is possible because the initial state $|\psi_{AA'}\rangle|0\rangle_F$, and consequently also the final state $\rho_{AA'F}$, are pure. Therefore, the von Neumann entropies of complementary partial states are equal, e.g., $S(\operatorname{Tr}_{AA'}\rho_{AA'F}) = S(\operatorname{Tr}_F \rho_{AA'F})$. This allows us to rewrite the relevant coherent information in terms of the partial state on Alice's detector and the ancilla, $\rho_{AA'} \equiv \operatorname{Tr}_F \rho_{AA'F}$, as

$$I(A' > F) = S\left(\rho_{AA'}\right) - S\left(\operatorname{Tr}_{A'}\rho_{AA'}\right).$$
(C3)

Appendix D: Sensing the field displacement by coupling to the field amplitude

Since Alice encoded her signal into π_- , the rightmoving momentum of the field, and the amplitude and the momentum of the field are canonically conjugate to each other, it may appear natural to read out the signal by having Bob couple to the field amplitude. However, Bob cannot couple directly to the right-moving field amplitude $\phi_-(x, t)$ by itself, because it is not a localized field observable [22]. Instead, we should couple Bob to the full amplitude of the field, comprising left- and right-moving modes,

$$\phi(x,t) = \int_{-\infty}^{\infty} \mathrm{d}k \, \frac{1}{\sqrt{4\pi|k|}} \left(\mathrm{e}^{-\mathrm{i}(|k|t-kx)} a_k + \mathrm{e}^{\mathrm{i}(|k|t-kx)} a_k^{\dagger} \right),\tag{D1}$$

in order to properly model his detector as being localized within the support of his profile function.

The interaction Hamiltonian generating $V^{(1)}$ by coupling to the field amplitude at time $t = t_2$ then reads

$$H_{\text{int},B}^{(1)} = \frac{\lambda_B}{2} \delta(t - t_2) \left(\mathbb{I} - \sigma_X\right) \otimes \int dx \, g(x) \phi(x,t).$$
(D2)

If we assume that Bob's profile is identical to Alice's but shifted to the right, $g(x) = f(x - t_2)$, then $\tilde{g}(k) =$ $e^{-ikt_2}\tilde{f}(k)$ (compare (8)). This yields

$$\gamma_1(k) = \frac{-i\lambda_B e^{2i\theta(-k)|k|t_2}}{\sqrt{4\pi|k|}}\tilde{f}(k)$$
(D3)

for the resulting multi-mode displacement, where $\theta(k)$ denotes the Heaviside function. Consequently,

$$\varphi(\gamma_1, \alpha_1) = -\frac{\lambda_B \mu_A}{4\pi} \int_0^\infty dk \, |\tilde{f}(k)|^2. \tag{D4}$$

Thus, the requirement of $\varphi(\gamma_1, \alpha_1) = \pi/2$ can be fulfilled by

$$\frac{1}{\lambda_B} = -\frac{\mu_A}{2\pi^2} \int_0^\infty \mathrm{d}k \, |\tilde{f}(k)|^2. \tag{D5}$$

It would seem that this choice of λ_B would also allow us to satisfy the requirement that $\|\gamma_1\|^2 = \int dk |\gamma_1(k)|^2$ be small, by choosing μ_A to be large. However, a problem arises due to the infrared (IR) divergence of massless fields in 1+1 dimensions. In fact, in free Minkowski spacetime the norm $\|\gamma_1\|^2$ of the displacement (D3) is IR-divergent. Therefore, an IR cutoff is required, which could be naturally introduced by considering the setup inside a cavity with vanishing Dirichlet boundary conditions. Here the field is expanded into discrete modes and,

in particular, there is no zero-mode. While this would render $\|\gamma_1\|^2$ finite, it might still lead to large values of $\|\gamma_1\|^2$ which decreases the fidelity of the state transfer.

Appendix E: Lower Bound on Overlap with Target State

To obtain a lower bound on the overlap between Bob's final state and the ideal target state, we rewrite the final state of the system in the form

$$VU \left| \zeta \right\rangle = \left| \psi \right\rangle_B \left| v \right\rangle_{A,F} + \left| \psi^{\perp} \right\rangle_B \left| w \right\rangle_{A,F}.$$
 (E1)

Here $|\psi^{\perp}\rangle = |x_{-}|e^{i\arg x_{+}}|+X\rangle + |x_{+}|e^{i\arg x_{-}}|-X\rangle$ is the detector state orthogonal to the target state $|\psi\rangle$. We further split the states of Alice's detector and the field into

$$\left|w\right\rangle_{A,F} = \frac{1}{\sqrt{2}} \left(\left|+Z\right\rangle_{A} \left|w^{(+)}\right\rangle + \left|-Z\right\rangle_{A} \left|w^{(-)}\right\rangle\right) \quad (E2)$$

and analogously for $|v\rangle_{A,F}$.

Fully expanded and exact, the final state of the detectors and the field for arbitrary initial states $|\psi\rangle_A$ of Alice reads

$$\begin{aligned} VU |\zeta\rangle &= \frac{-1}{2\sqrt{2}} |\psi\rangle \left[|+Z\rangle_A \left(|x_+|^2 \left(|\alpha_2\rangle + |\gamma_1 + \alpha_2\rangle \right) + x_+^* x_- \left(|\alpha_2 - \alpha_1\rangle - i |\gamma_1 + \alpha_2 - \alpha_1\rangle \right) \right. \\ &\quad \left. - x_-^* x_+ \left(i |\gamma_2 + \alpha_2 + \alpha_1\rangle - |\gamma_2 + \gamma_1 + \alpha_2 + \alpha_1\rangle \right) - |x_-|^2 i \left(|\gamma_2 + \alpha_2\rangle + |\gamma_2 + \gamma_1 + \alpha_2\rangle \right) \right) \\ &\quad + |-Z\rangle_A \left(|x_+|^2 \left(|0\rangle + |\gamma_1\rangle \right) + x_+^* x_- \left(- |-\alpha_1\rangle + i |\gamma_1 - \alpha_1\rangle \right) \\ &\quad \left. - x_-^* x_+ \left(|\gamma_2 + \alpha_1\rangle + i |\gamma_2 + \gamma_1 + \alpha_1\rangle \right) + |x_-|^2 \left(|\gamma_2\rangle + |\gamma_2 + \gamma_1\rangle \right) \right) \right] \\ &\quad + \frac{-1}{2\sqrt{2}} \left[\psi^{\perp} \right\rangle \left[|+Z\rangle_A \left(|x_-| |x_+| \left(|\alpha_2\rangle + |\gamma_1 + \alpha_2\rangle \right) + |x_-| e^{-i \arg x_+} x_- \left(|\alpha_2 - \alpha_1\rangle - i |\gamma_1 + \alpha_2 - \alpha_1\rangle \right) \\ &\quad + |x_+| e^{-i \arg x_-} x_+ \left(i |\gamma_2 + \alpha_2 + \alpha_1\rangle - |\gamma_2 + \gamma_1 + \alpha_2 + \alpha_1\rangle \right) + |x_+| |x_-| i \left(|\gamma_2 + \alpha_2\rangle + |\gamma_2 + \gamma_1 + \alpha_2\rangle) \right) \\ &\quad + |-Z\rangle_A \left(|x_-| |x_+| \left(|0\rangle + |\gamma_1\rangle \right) + |x_-| e^{-i \arg x_+} x_- \left(- |-\alpha_1\rangle + i |\gamma_1 - \alpha_1\rangle \right) \\ &\quad + |x_+| e^{-i \arg x_-} x_+ \left(|\gamma_2 + \alpha_1\rangle + i |\gamma_2 + \gamma_1 + \alpha_1\rangle \right) - |x_+| |x_-| \left(|\gamma_2\rangle + |\gamma_2 + \gamma_1\rangle \right) \right] . \end{aligned}$$
(E3)

From this we read off:

$$\left|w^{(+)}\right\rangle = -\frac{1}{2}\left(\left|x_{-}\right|\left|x_{+}\right|\left(\left|s_{1}\right\rangle + i\left|s_{2}\right\rangle\right) + \left|x_{+}\right|e^{-i\arg x_{-}}x_{+}\left|r_{2}\right\rangle + \left|x_{-}\right|e^{-i\arg x_{+}}x_{-}\left|r_{1}\right\rangle\right)$$
(E4)

$$\left|w^{(-)}\right\rangle = -\frac{1}{2}\left(\left|x_{-}\right|\left|x_{+}\right|\left(\left|s_{3}\right\rangle - \left|s_{4}\right\rangle\right) + \left|x_{-}\right|e^{-i\arg x_{+}}x_{-}\left|r_{3}\right\rangle + \left|x_{+}\right|e^{-i\arg x_{-}}x_{+}\left|r_{4}\right\rangle\right)$$
(E5)

where we defined

$$|s_3\rangle = |0\rangle + |\gamma_1\rangle \tag{E8}$$

$$|s_1\rangle = |\alpha_2\rangle + |\gamma_1 + \alpha_2\rangle \tag{E6}$$

- $|s_4\rangle = |\gamma_2\rangle + |\gamma_2 + \gamma_1\rangle$ (E9)
- $|s_2\rangle = |\gamma_2 + \alpha_2\rangle + |\gamma_2 + \gamma_1 + \alpha_2\rangle$ (E7)
- (E10)
- $|r_1\rangle = |\alpha_2 \alpha_1\rangle i|\gamma_1 + \alpha_2 \alpha_1\rangle$

$$|r_2\rangle = i |\gamma_2 + \alpha_2 + \alpha_1\rangle - |\gamma_2 + \gamma_1 + \alpha_2 + \alpha_1\rangle \quad (E11)$$

$$|r_3\rangle = - |-\alpha_1\rangle + i |\gamma_1 - \alpha_1\rangle \tag{E12}$$

$$|r_4\rangle = |\gamma_2 + \alpha_1\rangle + i |\gamma_2 + \gamma_1 + \alpha_1\rangle.$$
 (E13)

The norm of the $|r_i\rangle$ field states is upper bounded by the size of the displacement $||\gamma_1||^2$ as defined in (B6)

$$\langle r_i | r_i \rangle = 2(1 - e^{-\|\gamma_1\|^2/2}) < \|\gamma_1\|^2.$$
 (E14)

The $|s_i\rangle$ appear in pairwise superpositions. The combined norm of these pairs is bounded by

$$\begin{aligned} \| |s_{1}\rangle + i |s_{2}\rangle \|^{2} &= \| |s_{3}\rangle - |s_{4}\rangle \|^{2} \\ &= 4(1 + e^{-\|\gamma_{1}\|^{2}/2}) \\ &- 2\left(2e^{-\|\gamma_{2}\|^{2}/2} + e^{-\|\gamma_{2} + \gamma_{1}\|^{2}/2} + e^{-\|\gamma_{1} - \gamma_{2}\|^{2}/2}\right) \\ &< 2\underbrace{\left(\|\gamma_{2}\|^{2} - \|\gamma_{1}\|^{2}\right)}_{=0} + \underbrace{\|\gamma_{2} + \gamma_{1}\|^{2} + \|\gamma_{1} - \gamma_{2}\|^{2}}_{=2\|\gamma_{2}\|^{2} + 2\|\gamma_{1}\|^{2} = 4\|\gamma_{1}\|^{2}} \\ &= 4\|\gamma_{1}\|^{2} \end{aligned}$$
(E15)

and we henceforth assume that $\|\gamma_2\|^2 = \|\gamma_1\|^2$, since the two read-out couplings of Bob to which these displacements correspond are typically of the same strength.

Then the norm of both the $|w^{(+)}\rangle$ and the $|w^{(-)}\rangle$ state is bounded by

$$\left\langle w^{(\pm)} \left| w^{(\pm)} \right\rangle \leq \frac{1}{4} \left(|x_{+}|^{2} |x_{-}|^{2} || |s_{1}\rangle + i |s_{2}\rangle ||^{2} + \left(|x_{+}|^{4} + |x_{-}|^{4} \right) \left\langle r_{i} |r_{i}\rangle \right) \right.$$

$$\left. < \frac{1}{2} ||\gamma_{1}||^{2}$$
(E16)

- [1] David Rideout, Thomas Jennewein, Giovanni Amelino-Camelia, Tommaso F. Demarie, Brendon L. Higgins, Achim Kempf, Adrian Kent, Raymond Laflamme, Xian Ma, Robert B. Mann, Eduardo Martín-Martínez, Nicolas C. Menicucci, John Moffat, Christoph Simon, Rafael Sorkin, Lee Smolin, and Daniel R. Terno. Fundamental quantum optics experiments conceivable with satellites-reaching relativistic distances and velocities. Classical and Quantum Gravity, 29(22): 224011, 2012. ISSN 0264-9381. doi:10.1088/0264-9381/29/22/224011. URL http://stacks.iop.org/ 0264-9381/29/i=22/a=224011.
- [2] Ji-Gang Ren, Ping Xu, Hai-Lin Yong, Liang Zhang, Sheng-Kai Liao, Juan Yin, Wei-Yue Liu, Wen-Qi Cai, Meng Yang, Li Li, Kui-Xing Yang, Xuan Han, Yong-Qiang Yao, Ji Li, Hai-Yan Wu, Song Wan, Lei Liu, Ding-Quan Liu, Yao-Wu Kuang, Zhi-Ping He, Peng Shang, Cheng Guo, Ru-Hua Zheng, Kai Tian, Zhen-Cai Zhu, Nai-Le Liu, Chao-Yang Lu, Rong Shu, Yu-Ao Chen, Cheng-Zhi Peng, Jian-Yu Wang, and Jian-Wei Pan. Ground-to-satellite quantum teleportation. Nature, 549:70 EP -, 08 2017. URL http://dx.doi.org/ 10.1038/nature23675.
- [3] K. Bradler. An infinite sequence of additive channels:

which, finally, yields

$$\langle w \, | w \rangle_{A,F} = \frac{1}{2} \left(\left\langle w^{(+)} \, \left| w^{(+)} \right\rangle + \left\langle w^{(-)} \, \left| w^{(-)} \right\rangle \right) \right. \\ \left. \left. \left. \left. \left. \frac{\| \gamma_1 \|^2}{2} \right. \right. \right. \right.$$
(E17)

Thus, the overlap between Bob's exact final state $\rho_B = \text{Tr}_{A,F} \left(VU |\xi\rangle \langle \xi | U^{\dagger}V^{\dagger} \right)$, which in general is a mixed state, and the ideal pure target state $|\psi\rangle_B$ is lower bounded by

$$\operatorname{Tr}\left[\rho_{B} |\psi\rangle\langle\psi|_{B}\right] = 1 - \langle w |w\rangle_{A,F} \ge 1 - \frac{1}{2} \|\gamma_{1}\|^{2}. \quad (E18)$$

We note that this bound does not explicitly involve the strengths $\|\alpha_1\|^2$ and $\|\alpha_2\|^2$ of the initial displacements by Alice, which, as we showed in Section II D, need to be strong in order to allow coherent information transfer from Alice into the field in the first place. However, the requirement for $\|\gamma_1\|^2$ to be small implies a lower bound on $\|\alpha_1\|^2$, because we also require that $\varphi(\gamma_1, \alpha_1) = \varphi(\gamma_2, \alpha_2) = \pi/2$: since

$$0 \leq \int dk \, |\gamma_1(k) - i\alpha_1(k)|^2 = \int dk \, |\gamma_1(k)|^2 + |\alpha_1(k)|^2 - 2 \underbrace{\mathrm{Im}\gamma_1(k)\alpha_1(k)^*}_{\varphi(\gamma_1,\alpha_1)}, \quad (E19)$$

the initial displacement need to be at least as large as

$$\|\alpha_1\|^2 \ge \pi - \|\gamma_1\|^2, \qquad \|\alpha_2\|^2 \ge \pi - \|\gamma_2\|^2.$$
 (E20)

The classical capacity of cloning channels. *IEEE Transactions on Information Theory*, 57(8):5497–5503, Aug 2011. ISSN 0018-9448. doi:10.1109/TIT.2011.2158896.

- [4] Kamil Brádler, Patrick Hayden, and Prakash Panangaden. Private information via the Unruh effect. Journal of High Energy Physics, 2009(08):074, 2009. ISSN 1126-6708. doi:10.1088/1126-6708/2009/08/074. URL http://stacks.iop.org/1126-6708/2009/i=08/a=074.
- [5] M. Cliche and A. Kempf. Relativistic quantum channel of communication through field quanta. *Physical Review A*, 81(1):012330, January 2010. doi: 10.1103/PhysRevA.81.012330. URL http://link.aps. org/doi/10.1103/PhysRevA.81.012330.
- [6] Kamil Bradler, Patrick Hayden, and Prakash Panangaden. Quantum Communication in Rindler Spacetime. Communications in Mathematical Physics, 312(2): 361–398, June 2012. ISSN 0010-3616, 1432-0916. doi: 10.1007/s00220-012-1476-1. URL http://arxiv.org/ abs/1007.0997.
- [7] T. G. Downes, T. C. Ralph, and N. Walk. Quantum communication with an accelerated partner. *Physical Review A*, 87(1):012327, January 2013. doi: 10.1103/PhysRevA.87.012327. URL http://link.aps. org/doi/10.1103/PhysRevA.87.012327.

- [8] David Edward Bruschi, Timothy C. Ralph, Ivette Fuentes, Thomas Jennewein, and Mohsen Razavi. Spacetime effects on satellite-based quantum communications. *Physical Review D*, 90(4):045041, August 2014. doi: 10.1103/PhysRevD.90.045041. URL https://link.aps. org/doi/10.1103/PhysRevD.90.045041.
- [9] André G. S. Landulfo. Nonperturbative approach to relativistic quantum communication channels. *Physical Review D*, 93(10):104019, May 2016. doi: 10.1103/PhysRevD.93.104019. URL http://link.aps. org/doi/10.1103/PhysRevD.93.104019.
- [10] Robert H. Jonsson. Quantum signaling in relativistic motion and across acceleration horizons. Journal of Physics A: Mathematical and Theoretical, 50(35):355401, 2017. ISSN 1751-8121. doi:10.1088/1751-8121/aa7d3c. URL http://stacks.iop.org/1751-8121/50/i=35/a= 355401.
- [11] Giulio Gianfelici and Stefano Mancini. Quantum channels from reflections on moving mirrors. Scientific Reports, 7(1):15747, November 2017. ISSN 2045-2322. doi:10.1038/s41598-017-15578-0. URL https://www. nature.com/articles/s41598-017-15578-0.
- Seth Lloyd. Capacity of the noisy quantum channel. Phys. Rev. A, 55:1613-1622, Mar 1997. doi: 10.1103/PhysRevA.55.1613. URL https://link.aps.org/doi/10.1103/PhysRevA.55.1613.
- [13] Dennis Kretschmann and Reinhard F Werner. Tema con variazioni : quantum channel capacity. New Journal of Physics, 6(1):26, 2004. URL http://stacks.iop.org/ 1367-2630/6/i=1/a=026.
- [14] Charles H. Bennett, David P. DiVincenzo, John A. Smolin, and William K. Wootters. Mixed-state entanglement and quantum error correction. *Phys. Rev. A*, 54: 3824–3851, Nov 1996. doi:10.1103/PhysRevA.54.3824. URL https://link.aps.org/doi/10.1103/PhysRevA. 54.3824.
- [15] Adrian Kent. Unconditionally Secure Bit Commitment. *Physical Review Letters*, 83(7):1447–1450, August 1999. doi:10.1103/PhysRevLett.83.1447. URL http://link. aps.org/doi/10.1103/PhysRevLett.83.1447.
- [16] Mark Hillery, Vladimír Bužek, and André Berthiaume. Quantum secret sharing. *Physical Review A*, 59(3): 1829–1834, March 1999. doi:10.1103/PhysRevA.59.1829. URL https://link.aps.org/doi/10.1103/PhysRevA. 59.1829.
- [17] Daniel Gottesman. Theory of quantum secret sharing. *Physical Review A*, 61(4):042311, March 2000. doi: 10.1103/PhysRevA.61.042311. URL https://link.aps.org/doi/10.1103/PhysRevA.61.042311.
- [18] Emily Adlam and Adrian Kent. Device-independent relativistic quantum bit commitment. *Physi*cal Review A, 92(2):022315, August 2015. doi: 10.1103/PhysRevA.92.022315. URL https: //link.aps.org/doi/10.1103/PhysRevA.92.022315.
- [19] J. I. Cirac, P. Zoller, H. J. Kimble, and H. Mabuchi. Quantum State Transfer and Entanglement Distribution among Distant Nodes in a Quantum Network. *Physi*cal Review Letters, 78(16):3221-3224, April 1997. doi: 10.1103/PhysRevLett.78.3221. URL http://link.aps. org/doi/10.1103/PhysRevLett.78.3221.
- [20] Eduardo Martín-Martínez. Causality issues of particle detector models in QFT and quantum optics. *Physical Review D*, 92(10):104019, November 2015. doi: 10.1103/PhysRevD.92.104019. URL http://link.aps.

org/doi/10.1103/PhysRevD.92.104019.

- [21] Robert H. Jonsson, Eduardo Martín-Martínez, and Achim Kempf. Information Transmission Without Energy Exchange. *Physical Review Letters*, 114(11):110505, March 2015. doi:10.1103/PhysRevLett.114.110505. URL http://link.aps.org/doi/10.1103/PhysRevLett.114. 110505.
- [22] Robert H. Jonsson. Information travels in massless fields in 1+1 dimensions where energy cannot. Journal of Physics A: Mathematical and Theoretical, 49 (44):445402, 2016. ISSN 1751-8121. doi:10.1088/1751-8113/49/44/445402. URL http://stacks.iop.org/1751-8121/49/i=44/a=445402.
- [23] Zaki Leghtas, Gerhard Kirchmair, Brian Vlastakis, Michel H. Devoret, Robert J. Schoelkopf, and Mazyar Mirrahimi. Deterministic protocol for mapping a qubit to coherent state superpositions in a cavity. *Physical Review A*, 87(4):042315, April 2013. doi: 10.1103/PhysRevA.87.042315. URL http://link.aps. org/doi/10.1103/PhysRevA.87.042315.
- [24] Alexandre Blais, Ren-Shou Huang, Andreas Wallraff, S. M. Girvin, and R. J. Schoelkopf. Cavity quantum electrodynamics for superconducting electrical circuits: An architecture for quantum computation. *Physical Review A*, 69(6):062320, June 2004. doi: 10.1103/PhysRevA.69.062320. URL https://link.aps. org/doi/10.1103/PhysRevA.69.062320.
- [25] Emma McKay, Adrian Lupascu, and Eduardo Martín-Martínez. Finite sizes and smooth cutoffs in super-conducting circuits. *Physical Review A*, 96(5):052325, November 2017. doi:10.1103/PhysRevA.96.052325. URL https://link.aps.org/doi/10.1103/PhysRevA.96.052325.
- [26] P. Forn-Díaz, J. J. García-Ripoll, B. Peropadre, J.-L. Orgiazzi, M. A. Yurtalan, R. Belyansky, C. M. Wilson, and A. Lupascu. Ultrastrong coupling of a single artificial atom to an electromagnetic continuum in the non-perturbative regime. *Nature Physics*, 13(1):39, January 2017. ISSN 1745-2481. doi:10.1038/nphys3905. URL https://www.nature.com/articles/nphys3905.
- [27] J. R. Johansson, G. Johansson, C. M. Wilson, and Franco Nori. Dynamical Casimir effect in superconducting microwave circuits. *Physical Review A*, 82(5):052509, November 2010. doi:10.1103/PhysRevA.82.052509. URL http: //link.aps.org/doi/10.1103/PhysRevA.82.052509.
- [28] C. M. Wilson, G. Johansson, A. Pourkabirian, M. Simoen, J. R. Johansson, T. Duty, F. Nori, and P. Delsing. Observation of the dynamical Casimir effect in a superconducting circuit. *Nature*, 479(7373): 376–379, November 2011. ISSN 0028-0836. doi: 10.1038/nature10561. URL http://www.nature.com/ nature/journal/v479/n7373/full/nature10561.html.
- [29] B. S. DeWitt. Quantum gravity: The new synthesis. In Stephen Hawking and W. Israel, editors, *General Relativity : An Einstein Centenary Survey*, page 680. Cambridge University Press, Cambridge Eng; New York, 1979. ISBN 978-0-521-22285-3.
- [30] Eduardo Martín-Martínez, Miguel Montero, and Marco del Rey. Wavepacket detection with the Unruh-DeWitt model. *Physical Review D*, 87(6):064038, March 2013. doi:10.1103/PhysRevD.87.064038. URL http://link. aps.org/doi/10.1103/PhysRevD.87.064038.

- [31] Álvaro M. Alhambra, Achim Kempf, and Eduardo Martín-Martínez. Casimir forces on atoms in optical cavities. *Physical Review A*, 89(3):033835, March 2014. doi: 10.1103/PhysRevA.89.033835. URL http://link.aps. org/doi/10.1103/PhysRevA.89.033835.
- [32] Alejandro Pozas-Kerstjens and Eduardo Martín-Martínez. Entanglement harvesting from the electromagnetic vacuum with hydrogenlike atoms. *Physical Review D*, 94(6):064074, September 2016. doi:10.1103/PhysRevD.94.064074. URL https: //link.aps.org/doi/10.1103/PhysRevD.94.064074.
- [33] Masahiro Hotta. Quantum measurement information as a key to energy extraction from local vacuums. *Physical Review D*, 78(4):045006, August 2008. doi: 10.1103/PhysRevD.78.045006. URL http://link.aps. org/doi/10.1103/PhysRevD.78.045006.
- [34] Petar Simidzija and Eduardo Martín-Martínez. Nonperturbative analysis of entanglement harvesting from coherent field states. *Phys. Rev. D*, 96:065008, Sep 2017. doi:10.1103/PhysRevD.96.065008. URL https: //link.aps.org/doi/10.1103/PhysRevD.96.065008.
- [35] Peter W. Shor. The quantum channel capacity and coherent information. In *Lecture Notes*, MSRI Workshop on Quantum Computation. 2002.
- [36] Igor Devetak. The private classical capacity and quantum capacity of a quantum channel. *IEEE Transactions on Information Theory*, 51(1):44–55, 2005.
- [37] W. J. Munro, G. J. Milburn, and B. C. Sanders. Entangled coherent-state qubits in an ion trap. *Physical Review A*, 62(5):052108, October 2000. doi: 10.1103/PhysRevA.62.052108. URL http://link.aps. org/doi/10.1103/PhysRevA.62.052108.
- [38] Michal Horodecki, Jonathan Oppenheim, and Andreas Winter. Quantum state merging and negative information. Communications in Mathematical Physics, 269 (1):107-136, November 2006. ISSN 0010-3616, 1432-0916. doi:10.1007/s00220-006-0118-x. URL http:// arxiv.org/abs/quant-ph/0512247.
- [39] Masahito Hayashi. Quantum Information Theory: Mathematical Foundation. Graduate Texts in Physics. Springer-Verlag, Berlin Heidelberg, 2 edition, 2017. ISBN 978-3-662-49723-4. URL //www.springer.com/gp/book/ 9783662497234.
- [40] Filippo Caruso, Vittorio Giovannetti, Cosmo Lupo, and Stefano Mancini. Quantum channels and memory effects. *Reviews of Modern Physics*, 86(4):1203-1259, December 2014. doi:10.1103/RevModPhys.86.1203. URL https: //link.aps.org/doi/10.1103/RevModPhys.86.1203.
- [41] Mark M Wilde. Quantum information theory. Cambridge University Press, 2013.
- [42] Stefano Pirandola, Riccardo Laurenza, Carlo Ottaviani, and Leonardo Banchi. Fundamental limits of repeaterless quantum communications. Nature Communications, 8:15043, April 2017. ISSN 2041-1723. doi: 10.1038/ncomms15043. URL https://www.nature.com/ articles/ncomms15043.
- [43] Riccardo Laurenza and Stefano Pirandola. General bounds for sender-receiver capacities in multipoint quantum communications. *Physical Review A*, 96(3):032318, September 2017. doi:10.1103/PhysRevA.96.032318. URL https://link.aps.org/doi/10.1103/PhysRevA.96.032318.
- [44] Igor Devetak and Peter W Shor. The capacity of a quantum channel for simultaneous transmission of classical

and quantum information. Communications in Mathematical Physics, 256(2):287–303, 2005.

- [45] Alexander S Holevo. Entanglement-breaking channels in infinite dimensions. Problems of Information Transmission, 44(3):171–184, 2008.
- [46] Filippo Caruso and Vittorio Giovannetti. Degradability of bosonic gaussian channels. *Physical Review A*, 74(6): 062307, 2006.
- [47] M. Grassl, Th. Beth, and T. Pellizzari. Codes for the quantum erasure channel. *Physical Review A*, 56(1): 33-38, July 1997. doi:10.1103/PhysRevA.56.33. URL https://link.aps.org/doi/10.1103/PhysRevA.56.33.
- [48] Charles H. Bennett, David P. DiVincenzo, and John A. Smolin. Capacities of Quantum Erasure Channels. *Physical Review Letters*, 78(16):3217–3220, April 1997. doi: 10.1103/PhysRevLett.78.3217. URL https://link.aps.org/doi/10.1103/PhysRevLett.78.3217.
- [49] Patrick Hayden and Alex May. Summoning Information in Spacetime, or Where and When Can a Qubit Be? arXiv:1210.0913 [gr-qc, physics:hep-th, physics:quantph], October 2012. URL http://arxiv.org/abs/1210. 0913.
- [50] Emily Adlam and Adrian Kent. Quantum paradox of choice: More freedom makes summoning a quantum state harder. *Phys. Rev. A*, 93:062327, Jun 2016. doi: 10.1103/PhysRevA.93.062327. URL https://link.aps. org/doi/10.1103/PhysRevA.93.062327.
- [51] Stephen M. Barnett and P. M. Radmore. Methods in Theoretical Quantum Optics. Clarendon Press, 1997. ISBN 978-0-19-856362-4.