arXiv:1708.04147v4 [math.MG] 13 Jan 2018

PROXIMAL PLANAR SHAPES. CORRESPONDENCE BETWEEN SHAPES AND NERVE COMPLEXES

JAMES F. PETERS

Dedicated to P. Alexandroff and Som Naimpally

ABSTRACT. This article considers proximal planar shapes in terms of the proximity of shape nerves and shape nerve complexes. A shape nerve is collection of 2-simplexes with nonempty intersection on a triangulated shape space. A planar shape is a shape nerve complex, which is a collection of shape nerves that have nonempty intersection. A main result in this paper is the homotopy equivalence of a planar shape nerve complex and the union of its nerve sub-complexes.

1. Introduction

This article introduces shapes that are collections of nerve complexes restricted to the Euclidean plane.

A shape A (denoted by shA) is a finite region of the Euclidean plane bounded by a simple closed curve with a nonempty interior. A shape satisfies the Jordan curve theorem. Recall that a closed curve is *simple*, provided the curve has no self-intersections (loops).

Theorem 1. [Jordan Curve Theorem [16]]. A simple closed curve lying on the plane divides the plane into two regions and forms their common boundary.

Proof. For the first complete proof, see O. Veblen [39]. For a simplified proof via the Brouwer Fixed Point Theorem, see R. Maehara [20]. For an elaborate proof, see J.R. Mundres [22, §63, 390-391, Theorem 63.4].

shA P

FIGURE 1. Shape

Example 1. A shape divides the plane into two regions, providing a common boundary for the two regions¹. For example, the kangaroo in Fig. 1 is a shape shA that includes a point p in its interior.

²⁰¹⁰ Mathematics Subject Classification. Primary 54E05 (Proximity); Secondary 68U05 (Computational Geometry).

Key words and phrases. Boundary, Interior, Nerve, Proximity, Shape Nerve Complex.

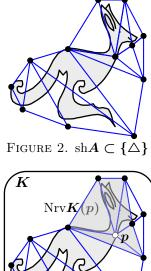
The research has been supported by the Natural Sciences & Engineering Research Council of Canada (NSERC) discovery grant 185986 and Instituto Nazionale di Alta Matematica (INdAM) Francesco Severi, Gruppo Nazionale per le Strutture Algebriche, Geometriche e Loro Applicazioni grant 9 920160 000362, n.prot U 2016/000036.

¹Many thanks to A. Di Concilio and C. Guadagni for pointing this out.

Including both the interior and boundary in a shape reflects the view of shapes by P. Alexandroff and H. Hopf [6, §VII.3, p. 311], who called attention to the importance of both the interior and exterior properties of a shape.

In this paper, a proximal computational topology approach to shapes is introduced. Computational topology combines geometry, topology and algorithms in the study of topological structures, introduced by H. Edelsbrunner and J.L. Harer [11]. K. Borsuk was one of the first to suggest studying sequences of plane shapes in his theory of shapes [8]. Borsuk also observed that every polytope can be decomposed into a finite sum of elementary simplexes. A *polytope* is the intersection of finitely many closed half spaces [41].

This leads to a simplicial complex K (denoted by cxK) covered by 2-simplexes $\Delta_1, \ldots, \Delta_n$ (filled triangles) such that the nerve of the decomposition is the same as K [7]. Briefly, a geometric simplicial complex (denoted by $\Delta(S)$ or simply by Δ) is the convex hull of a set of vertices S, *i.e.*, the smallest convex set containing S. Geometric simplexes in this paper are restricted to vertices (0-simplexes), line segments (1-simplexes) and filled triangles (2-simplexes) in the Euclidean plane, since our main interest is in the extraction of features of simplexes superimposed on planar digital images.



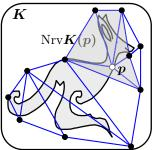


FIGURE 3. Nrv K(p)

A collection X of simplexes that cover a planar bounded region is called a *simplicial complex*

(briefly, complex). The decomposition of a finite bounded plane surface region into triangles (surface triangulation) is a covering of the surface region with the vertices, edges and interiors of non-overlapping filled triangles.

Example 2. A partial triangulation of a kangaroo shape shA is given in Fig. 2. forming a shape complex in which $shA \subset \{\Delta\}$ (set of triangles in triangulation). A more complete triangulation of this shape would include more of the boundary and interior points as triangle vertices.

Decomposition triangles are non-overlapping, provided the interiors of the triangles are disjoint, *i.e.*, the intersection of the triangle interiors is empty [21]. Let X be a finite plane surface region, T a set of filled triangles. Surface X is covered by T, provided $X \subseteq T$. In other words, a triangulation of a surface is decomposition of the surface. Each triangulation of a surface region results in a finite system of triangles called a geometrical complex (briefly, complex) [5, §14]. A 2-dimensional complex is a finite collection of filled triangles that cover a finite plane surface region.

An important form of simplicial complex is a collection of simplexes called a nerve (see, e.q., Fig. 3). A planar complex K is a *nerve*, provided the simplexes in K have nonempty intersection equal to a vertex (called the nucleus of the nerve). A nerve of a complex K (denoted by NrvK) is a collection of 2-simplexes \triangle in the triangulation of a plane region, defined by

$$\operatorname{Nrv} K = \{ \Delta \in K : \bigcap \Delta \neq \emptyset \}$$
 (Nerve complex).

Let $K(p) \subset K$ denote a collection of 2-simplexes that includes a vertex p. The *nucleus* p of a nerve complex (denoted by $\operatorname{Nrv} K(p)$) is a vertex p common to the 2simplexes in K(p). For simplicity, we also write $\operatorname{Nrv} K$ (omitting the nucleus p).

Example 3. The collection of filled triangles in Fig. 4 is an example of a nerve complex NrvK(p) with a nucleus p. That is, NrvK(p) is a collection of filled triangles that have vertex p in common. In effect, for vertex p in shape shA, a shape nerve NrvK(p) is defined by

$$NrvK(p) = \left\{ \triangle \in K, p \in shA : \bigcap \triangle = p \right\}$$
 (Shape Nerve).

A sample shape nerve NrvK(p) is shown in Fig. 3.

Triangulation of point clouds in the plane provides a straightforward basis for the study of shapes covered by nerve complexes.

Example 4. Sample overlapping nerve complexes on a kangaroo shape are shown the highlighted regions in Fig. 3. For simplicity, only a partial triangulation of the kangaroo shape is shown. Some vertices lie outside the shape, reflect the common occurrence of shapes that lie in the interior a bounded plane region. The nerve complexes in Fig. 3 are maximal, since each one has the highest number of triangles, compared with all other nerve complexes in the triangulation, forming a shape complex. A more complete triangulation of this shape would include all of the boundary and interior vertices.

The study of nerves was introduced by P. Alexandroff [5, §33, p. 39],[4], elaborated by P. Alexandroff and H. Hopf [6, §2.1], K. Borsuk [7], J. Leray [17], and a number of others such as M. Adamaszek et al. [1], E.C. de Verdière et al. [10], H. Edelsbrunner and J.L. Harer [11], and more recently by M. Adamaszek, H. Adams, F. Frick, C. Peterson and C. Previte-Johnson [2]. In this paper, a shape nervebased extension of the Edelsbrunner-Harer Nerve Theorem [11, §III.2, p. 59] is given (see Theorem 10). A

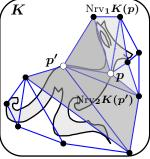


FIGURE 5. shA (cxNrv)

tion of shape nerves with nonempty intersection defined by

shape nerve complex $Nrv(NrvK(p), p \in shA)$ is a collec-

$$\begin{split} \mathrm{sh} A &= \mathrm{Nrv} \left\{ \mathrm{Nrv} K(p) : p \in \mathrm{sh} A \subseteq K \text{ and } K(p) \subset K \right\} \\ &= \left\{ \mathrm{Nrv} K(p) : \bigcap_{\substack{p \in \mathrm{sh} A, \\ K(p) \subset K}} \mathrm{Nrv} K(p) \neq \emptyset \right\} \text{ (Shape nerve complex).} \end{split}$$

Example 5. Sample Shape Nerve Complex. A pair of overlapping shape nerves $Nrv_1K(p), Nrv_2K(q)$ with nuclei $p, p' \in shA$

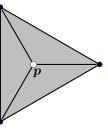


FIGURE 4. Complex

on a shape shA are shown in Fig. 5. In this case, the shape nerve complex (denoted by shA(cxNrv) in Fig. 5) equals $\{Nrv_1K(p), Nrv_2K(p')\}$, since $Nrv_1B_r(p) \cap Nrv_2B_{r'}(q) \neq \emptyset$.

From a computational topology perspective, homotopy types and homotopic equivalence are introduced in [11, §III.2] and lead to significant results in the theory of nerve complexes. Let $f, g: X \longrightarrow Y$ be two continuous maps. A homotopy between f and g is a continuous map $H: X \times [0,1] \longrightarrow Y$ so that H(x,0) = f(x)and H(x,1) = g(x). The sets X and Y are homotopy equivalent, provided there are continuous maps $f: X \longrightarrow Y$ and $g: Y \longrightarrow X$ such that $g \circ f \simeq id_X$ and $f \circ g \simeq id_Y$. This yields an equivalence relation $X \simeq Y$. In addition, X and Yhave the same homotopy type, provided X and Y are homotopy equivalent. A main result in this paper is Theorem 2.

Theorem 2. If shA is a nerve complex in the Euclidean plane, shA is homotopy equivalent to the union of its nerve sub-complexes.

A practical application of shape complexes is the study of the characteristics of surface shapes. Such shapes can be quite complex when they are found in digital images. By covering an image object shape with nerve complexes, we simplify the problem of describing object shapes, thanks to a knowledge of geometric features of nerve complexes. The problem of classifying shapes is simplified by extracting regional feature values from the nerves complexes that cover each shape. This is essentially a point-free geometry approach introduced by [32].

2. Preliminaries

This section briefly introduces three basic types of proximities, namely, traditional spatial proximity δ and the more recent strong proximity $\overset{\wedge}{\delta}$ and descriptive proximity $\overset{\wedge}{\delta_{\Phi}}$ in the study of computational proximity [30].

Let A be a nonempty set of vertices, $p \in A$ in a finite, bounded region X of the Euclidean plane. An open ball $B_r(p)$ with radius r is defined by

 $B_r(p) = \{q \in X : ||p - q|| < r\}$ (Open ball with center p, radius r).

The *closure* of A (denoted by clA) is defined by

$$A = \{q \in X : B_r(q) \subset A \text{ for some } r\} \text{ (Closure of set } A).$$

The boundary of A (denoted by bdyA) is defined by

 $bdyA = \{q \in X : B(q) \subset A \cap X \setminus A\}$ (Boundary of set A).

Of great interest in the study of shapes is the interior of a shape, found by subtracting the boundary of a shape from its closure. In general, the *interior* of a nonempty set $A \subset X$ (denoted by int A) defined by

int A = cl A - bdy A (Interior of set A).

Example 6. The interior of a planar shape is the shape without its boundary points. For example, the gray region minus the contour of the kangaroo shape shA shown in Fig. 1. In this case, $p \in int(shA)$.

Proximities are nearness relations. In other words, a *proximity* between nonempty sets is a closeness relation between the sets. A **proximity space** results from endowing a nonempty set with one or more proximities. Typically, a proximity

space is endowed with a proximity from Čech [38], Efremovič [12], Lodato [18], Wallman [40], Naimpally and Warrack [25], Naimpally [23] and the more recent descriptive proximity [26], [9].

2.1. Spatial Proximity. A pair of nonempty sets in a proximity space are *spa*tially near (close to each other), provided the sets have one or more points in common or each set contains one or more points that are sufficiently close to each other. Let X be a nonempty set, $A, B, C \subset X$. E. Čech [38] introduced axioms for the simplest form of proximity δ , which satisfies

(P1): $\emptyset \ \delta A, \forall A \subset X.$ (P2): $A \ \delta \ B \Leftrightarrow B \delta A$. (P3): $A \cap B \neq \emptyset \Rightarrow A\delta B$. **(P4):** $A \delta (B \cup C) \Leftrightarrow A \delta B$ or $A \delta C$.

Overloading the symbol δ , the Lodato proximity δ [18] satisfies the Čech proximity axioms and axiom (P5).

(P5): $A \ \delta B$ and $\{b\} \ \delta C$ for each $b \in B \Rightarrow A \ \delta C$.

We can associate a topology with the space (X, δ) by considering as closed sets those sets that coincide with their own closure.

Let X be a proximity space, $A, B, C \subset X$ and $x \in X$. The relation δ on the family of subsets 2^X is a *strong proximity*, provided it satisfies the following axioms.

(snN1): $A \stackrel{\wedge}{\delta} B \Leftrightarrow B \stackrel{\wedge}{\delta} A$.

(snN2): $A \stackrel{\wedge}{\delta} B$ implies $A \cap B \neq \emptyset$.

(snN3): If $\{B_i\}_{i\in I}$ is an arbitrary family of subsets of X and $A \stackrel{\wedge}{\delta} B_{i^*}$ for some $i^* \in I$ such that $\operatorname{int}(B_{i^*}) \neq \emptyset$, then $A \overset{\infty}{\delta} (\bigcup_{i \in I} B_i)$

(snN4): int $A \cap int B \neq \emptyset \Rightarrow A \overset{\otimes}{\delta} B.$

When we write $A \stackrel{\wedge}{\delta} B$, we read A is strongly near B (A strongly contacts B). For each strong proximity (strong contact), we assume the following relations:

(snN5): $x \in int(A) \Rightarrow x \stackrel{\wedge}{\delta} A$ (snN6): $\{x\} \stackrel{\wedge}{\delta} \{y\} \Leftrightarrow x = y$

By definition, a planar shape is a nonempty sets of points in the Euclidean plane, since each shape is bounded by a simple closed curve with nonempty interior. Let shA, shB be planar shapes, which are nonempty sets in a triangulated finite planar region endowed with the strong proximity δ . From Axiom (snN2), shA δ shB implies that shape hA and shape hB overlap. That is, the finite region of the Euclidean plane represented by shA overlaps with the finite planar region represented by shB, provided the pair of shapes have members in common.

Remark 1. Nerve shape.

Let NrvA denote a planar nerve, which is a collection of filled triangles Δs with a common vertex denoted by v_{NrvA} (called the nerve nucleus). A simple, closed, polygonal curve C is defined by the sequence of connected \triangle vertices opposite v_{Nru_A} . A pair of vertices v, v' are connected, provided there is a sequence of edges that defines a path between v and v. C is closed, since one can start at any vertex v in C and traverse C to reach v. Also, C has a nonempty interior, since each of the $\triangle s$ in NrvA is filled. Hence, C defines a polygonal nerve shape (briefly, nerve shape, denoted by shA). A sample planar nerve shape is NrvK(p) in Fig. 3.

These observations lead to Proposition 1.

Proposition 1. Let shA, shB be nerve shapes in a triangulated space K.

 $shA \stackrel{\wedge}{\delta} shB$, if and only if $shA \cap shB = \Delta$ for at least one Δ common to shA and shB.

Proof.

 $\Rightarrow: \operatorname{sh} A \stackrel{\scriptscriptstyle \wedge}{\delta} \operatorname{sh} B \Rightarrow \operatorname{sh} A \ \cap \ \operatorname{sh} B \neq \emptyset \text{ (from Axiom (snN2))}.$

 $\Leftarrow: \operatorname{sh} A \cap \operatorname{sh} B = \Delta$ for at least one filled Δ common to shA and to shB. Hence, int(shA) \cap int(shB) $\neq \emptyset \Rightarrow$ sh $A \stackrel{\infty}{\delta}$ shB (from Axiom (snN4)).

Corollary 1. Let shA, shB, shE be nerve shapes in a triangulated space K. If $(shA \cup shB) \stackrel{\wedge}{\delta} shE$, then $shA \cap shE = \Delta$ or $shB \cap shE = \Delta$ for at least one Δ common to shA, shB.

Proof. Immediate from Prop. 1 and the definition of a nerve shape in Remark 1. \Box

2.2. Descriptive Proximity. In the run-up to a close look at extracting features from shape complexes, we first consider descriptive proximities introduced in [26], fully covered in [9] and briefly introduced, here. There are two basic types of *object features*, namely, *object characteristic* and *object location*. For example, an object characteristic of a picture point is colour. Descriptive proximities resulted from the introduction of the descriptive intersection pairs of nonempty sets [26], [24, §4.3, p. 84].

Let $\Phi(x)$ be a feature vector for $x \in X$, a nonempty set of points. A $\delta_{\Phi} B$ reads A is descriptively near B, provided $\Phi(x) = \Phi(y)$ for at least one pair of elements, $x \in A, y \in B$.

Remark 2. Descriptive Intersection of Nerve Complexes.

Let NrvA, NrvB be a pair of nerve complexes, which are intersecting nerves. Each nerve is a collection triangles \triangle with a common vertex. A description of the nerve complex NrvA is defined by

$$\Phi(NrvA) = \{\Phi(\triangle) : \triangle \in NrvA\}.$$

For example, the description of $\triangle \in NrvA$ (denoted by $\Phi(\triangle)$) is defined in terms of a single feature of \triangle , namely, the area of \triangle . The description of NrvB is defined similarly. Hence, the description of a nerve complex is a set of descriptions of its member triangles. The descriptive intersection of NrvA, NrvB is defined by

$$NrvA \cap_{\Phi} NrvB = \{ \triangle \in NrvA \cup NrvB : \Phi(\triangle) \in \Phi(NrvA) \& \in \Phi(\triangle) \in \Phi(NrvB) \}$$

The pair of nerve complexes NrvA, NrvB have nonempty descriptive intersection, provided there is a $\triangle \in NrvA$ and a $\triangle' \in NrvB$ such that $\Phi(\triangle) = \Phi(\triangle')$, i.e., the triangles have matching descriptions.

The proximity δ in the Čech, Efremovič, and Wallman proximities is replaced by δ_{Φ} . Then swapping out δ with δ_{Φ} in each of the Lodato axioms defines a descriptive Lodato proximity [28, §4.15.2] that satisfies the following axioms.

 $\mathbf{6}$

(dP0): $\emptyset \ \delta_{\Phi} \ A, \forall A \subset X.$ (dP1): $A \ \delta_{\Phi} \ B \Leftrightarrow B \ \delta_{\Phi} \ A.$ (dP2): $A \ \bigcap_{\Phi} \ B \neq \emptyset \Rightarrow A \ \delta_{\Phi} \ B.$ (dP3): $A \ \delta_{\Phi} \ (B \cup C) \Leftrightarrow A \ \delta_{\Phi} \ B \ or \ A \ \delta_{\Phi} \ C.$ (dP4): $A \ \delta_{\Phi} \ B \ and \ \{b\} \ \delta_{\Phi} \ C \ for \ each \ b \in B \ \Rightarrow A \ \delta_{\Phi} \ C.$

Nonempty sets A, B in a proximity space X are strongly near (denoted $A \overset{\frown}{\delta} B$), provided the sets share points. The notation $A \delta_{\Phi} B$ reads A is not descriptively near B. Strong proximity $\overset{\frown}{\delta}$ was introduced in [29, §2] and completely axiomatized in [34] (see, also, [14, §6 Appendix]).

Proposition 2. Let (X, δ_{Φ}) be a descriptive proximity space, $A, B \subset X$. Then $A \delta_{\Phi} B \Rightarrow A \bigcap_{*} B \neq \emptyset$.

Proof. $A \ \delta_{\Phi} \ B \Rightarrow$ there is at least one $x \in A, y \in B$ such that $\Phi(x) = \Phi(y)$ (by definition of $A \ \delta_{\Phi} \ B$). Hence, $A \ \bigcap_{x} \ B \neq \emptyset$.

Next, consider a proximal form of a Száz relator [35]. A proximal relator \mathscr{R} is a set of relations on a nonempty set X [31]. The pair (X, \mathscr{R}) is a proximal relator space. The connection between $\overset{\wedge}{\delta}$ and δ is summarized in Lemma 1.

Lemma 1. Let
$$\left(X, \left\{\delta, \delta_{\Phi}, \overset{\wedge}{\delta}\right\}\right)$$
 be a proximal relator space, $A, B \subset X$. Then
(1) $A \overset{\wedge}{\delta} B \Rightarrow A \delta B$.
(2) $A \overset{\wedge}{\delta} B \Rightarrow A \delta_{\Phi} B$.

Proof.

(1): From Axiom (snN2), $A \stackrel{\text{\tiny (M)}}{\delta} B$ implies $A \cap B \neq \emptyset$, which implies $A \delta B$ (from Lodato Axiom (P2)).

(2): From (1), there are $x \in A, y \in B$ common to A and B. Hence, $\Phi(x) = \Phi(y)$, which implies $A \cap_{\Phi} B \neq \emptyset$. Then, from the descriptive Lodato Axiom (dP2), $A \cap_{\Phi} B \neq \emptyset \Rightarrow A \delta_{\Phi} B$. This gives the desired result. \Box

Let 2^{2^X} denote a collection of sub-collections of a nonempty set X. Let NrvA be a nerve complex. By definition, NrvA is collection of nerves with nonempty intersection. The boundary of NrvA (denoted by bdyNrvA) is a sequence of connected vertices. That is, for each pair of vertices $v, v' \in bdyNrvA$, there is a sequence of edges, starting with vertex v and ending with vertex v'. There are no loops in bdyNrvA. Consequently, bdyNrvA defines a simple, closed polygonal curve. The interior of bdyNrvA is nonempty, since NrvA is a collection of filled triangles. Hence, by definition, a NrvA is also a nerve shape. Next, let (\bigcap_{Φ}) be defined in terms of nerve shapes NrvA, NrvB, *i.e.*,

$$\operatorname{Nrv} A \ \underset{\Phi}{\cap} \ \operatorname{Nrv} B = \left\{ \bigtriangleup \in \operatorname{Nrv} A \ \cup \ \operatorname{Nrv} B : \Phi(\bigtriangleup) \in \Phi(\operatorname{Nrv} A) \ \& \ \Phi(\bigtriangleup) \in \Phi(\operatorname{Nrv} B) \right\}.$$

Theorem 3. Let $\left(X, \left\{\delta_{\Phi}, \overset{\alpha}{\delta}\right\}\right)$ be a proximal relator triangulated space, nerve complexes NrvA, NrvB $\in 2^{2^X}$. Then

(1) NrvA $\stackrel{\wedge}{\delta}$ NrvB implies NrvA δ_{Φ} NrvB.

(2) A triangle $\Delta E \in NrvA \cap NrvB$ implies $\Delta E \in NrvA \cap NrvB$.

(3) A triangle $\Delta E \in NrvA \cap NrvB$ implies $NrvA \delta_{\Phi} NrvB$.

Proof.

(1): Immediate from part (2) of Lemma 1.

(2): By definition, NrvA, NrvB are nerve shapes. From Prop. 1, $\Delta E \in NrvA \cap$ NrvB, if and only if NrvA $\overset{\frown}{\delta}$ NrvB. Consequently, ΔE is common to NrvA, NrvB. Then there is a $\Delta \in \operatorname{Nrv} A$ with the same description as a triangle $\Delta \in \operatorname{Nrv} B$. Let $\Phi(\Delta E)$ be a description of ΔE . Then, $\Phi(\Delta E) \in \Phi(\text{Nrv}A)\& \in \Phi(\Delta E) \in \Phi(\text{Nrv}B)$, since $\Delta E \in \text{Nrv}A \cap \text{Nrv}B$. Hence, $\Delta E \in \text{Nrv}A \cap \text{Nrv}B$ (from Remark 2).

(3): Immediate from (2) and Lemma 1.

Corollary 2. Let $\left(X, \left\{\delta_{\Phi}, \overset{\wedge}{\delta}\right\}\right)$ be a proximal relator triangulated space, shapes $shA, shB \in 2^{2^X}$. Then

(1) $shA \stackrel{\wedge}{\delta} shB$ implies $shA \delta_{\Phi} shB$. (2) A nerve complex $NrvE \in shA \cap shB$ implies $NrvE \in NrvA \cap_{\Phi} NrvB$.

(3) A nerve complex $NrvE \in shA \cap shB$ implies $shA \delta_{\Phi} shB$.

The descriptive strong proximity δ_{\star}^{\wedge} is the descriptive counterpart of δ_{\star}^{\wedge} .

Definition 1. Let X be a proximity space, $A, B, C \subset X$ and $x \in X$. The relation $\delta_{\bullet}^{\wedge}$ on the family of subsets 2^X is a descriptive strong Lodato proximity [28, §4.15.2], provided it satisfies the following axioms.

(dsnN1): $A \stackrel{\wedge}{\delta_{\Phi}} B \Leftrightarrow B \stackrel{\wedge}{\delta_{\Phi}} A$ (dsnN2): $A \stackrel{\wedge}{\delta_{\Phi}} B \Rightarrow A \stackrel{\cap}{\Phi} B \neq \emptyset$ (dsnN3): If $\{B_i\}_{i \in I}$ is an arbitrary family of subsets of X and A δ_{Φ}^{\wedge} B_{i^*} for some $i^* \in I$ such that $int(B_{i^*}) \neq \emptyset$, then $A \overset{\wedge}{\delta_{\Phi}} (\bigcup_{i \in I} B_i)$ (dsnN4): int $A \cap_{\Phi} intB \neq \emptyset \Rightarrow A \delta_{\Phi}^{\wedge} B$

When we write $A \delta_{\Phi}^{(n)} B$, we read A is *descriptively strongly near* B. For each *descriptive strong proximity*, we assume the following relations:

(dsnN5): $\Phi(x) \in \Phi(\operatorname{int}(A)) \Rightarrow x \delta_{\Phi}^{(n)} A$

So, for example, if we take the strong proximity related to non-empty intersection of interiors, we have that $A \stackrel{\sim}{\delta_{\Phi}} B \Leftrightarrow \operatorname{int} A \stackrel{\sim}{\cap} \operatorname{int} B \neq \emptyset$ or either A or B is equal to X, provided A and B are not singletons; if $A = \{x\}$, then $\Phi(x) \in \Phi(int(B))$, and if B is also a singleton, then $\Phi(x) = \Phi(y)$.

Example 7. Shape Nerves with Descriptive Strong Proximity.

Let K be a planar triangulated region containing shape nerves NrvK(p), equipped with the relator $\left\{ \stackrel{\wedge}{\delta}, \stackrel{\wedge}{\delta_{\Phi}} \right\}$. Let $\Phi(NrvK(p)) = wiring of triangles in NrvK(p), a$

8

single feature description of a shape nerve. The term wiring can be interpreted in different ways. For example, shape nerves both with nuclei on a shape boundary or overlapping shape nerves with at least one common Δ . For example, the highlighted nerve complexes in Fig. 5 satisfy both of these wiring conditions. Let $Nrv_1K(p), Nrv_2K(p')$ be overlapping nerves in Fig. 5. $Nrv_1K(p) \stackrel{\wedge}{\delta} Nrv_2K(p'),$ since $Nrv_1K(p), Nrv_2K(p')$ have at least one common Δ . Hence, from Lemma 1, $Nrv_1K(p) \ \delta_{\Phi} \ Nrv_2K(p'). From \ Axiom \ (dsnN4), \ Nrv_1K(p) \ \delta_{\Phi} \ Nrv_2K(p'), \ since int(Nrv_1K(p)) \ \bigcap_{\Phi} \ int(Nrv_2K(p')) \neq \emptyset.$

An easy next step is to consider shape complexes that are descriptively near and descriptively strongly near. Let hA, hB be a pair of shape complexes and let $\operatorname{Nrv} K \in \operatorname{sh} A, \operatorname{Nrv} K' \in \operatorname{sh} B$. Then $\operatorname{sh} A \delta_{\Phi} \operatorname{sh} B$, provided $\operatorname{Nrv} K \cap_{\pi} \operatorname{Nrv} K' \neq \emptyset$, i.e., NrvK δ_{Φ} NrvK'. Taking this a step further, whenever a region in interior of shA has a description that matches the description of a region in the interior of shB, the pair of shapes are descriptively strongly near. Let $NrvK \in shA$, $NrvK' \in shB$. Then

$$\operatorname{sh} A \stackrel{\scriptscriptstyle \wedge}{\delta_{\Phi}} \operatorname{sh} B$$
, provided $\operatorname{int}(\operatorname{Nrv} K) \cap_{\Phi} \operatorname{int}(\operatorname{Nrv} K') \neq \emptyset$.

Theorem 4. Shape complexes with a common nerve are strongly near.

Proof. Immediate from the definition of $\overset{\wedge}{\delta}$.

Theorem 5. Strongly near shapes are strongly descriptively near.

Proof. Let shA δ shB be strongly near shape complexes. Then shA, shB have a nerve complex in common. Then $int(shA) \cap int(shB) \neq \emptyset$. Consequently, from Part 2 of Theorem 3, $int(shA) \cap_{\Phi} int(shB) \neq \emptyset$. Hence, from Axiom (dsnN4), $shA \delta_{\star}^{\wedge}$

$$\mathbf{b}_{\mathbf{\Phi}} \ \mathrm{sh}B.$$

Theorem 6. Shape complexes containing interior regions with matching descriptions are strongly descriptively near.

Proof. Immediate from the definition of $\delta_{\bullet}^{\wedge}$.

3. Main Results

Recall that the nucleus of a nerve complex is a vertex that is common to the filled triangles in the nerve.

Lemma 2. Every vertex of a planar complex with three or more vertices is the nucleus of a nerve.

Proof. Let cxK be a planar complex with $2k+1, k \geq 1$ vertices P. We consider only the case where k = 2. Let $p \in P$ and connect p to q, one of its neighbouring vertices. The line sequent \overline{pq} is on the boundary of a half plane. Repeat this, connecting straight edges from p to each of the remaining vertices in P. Next, connect each q to each of its neighbouring vertices in $cxK \setminus p$ to form triangles. Orient the resulting half planes with borders containing the constructed line segments to obtain a collection of filled triangles (denoted by NrvA). The vertex p is common to the triangles in NrvA. Hence, p is the nucleus of the complex NrvA. **Example 8.** The collection of filled triangles in Fig. 4 is an example of a nerve complex with a nucleus p (denoted by NrvA(p)). That is, NrvA(p) is a collection of filled triangles that have vertex p in common.

Let $\operatorname{Nrv} K(p), K(p) \subset K, p \in \operatorname{sh} A$ denote a nerve complex with nucleus p in a shape $\operatorname{sh} A$ covered by a complex K.

Theorem 7. Let V be a nonempty set of nuclei in a triangulated shape shA in a complex cxK with at least one pair of vertices $q, r \in K \setminus shA$ for triangles \triangle that have at least one vertex in shA. Then

$$shA \subseteq \bigcup_{p \in V} NrvK(p).$$

In other words, the nerve complexes of a shape cover the shape.

Proof. If we allow one or more the vertices q in $\triangle \in \operatorname{sh} A$ to be in $K \setminus \operatorname{sh} A$, the result follows from Lemma 2, since a straight edge $\overline{pq} \in \triangle \in \operatorname{sh} A$ for at least one straight nerve complex in shape $\operatorname{sh} A$.

Lemma 3. Let NrvK(p) be a nerved in a shape nerve complex shA(cxNrv),. If $p \in int(shA)$, then $NrvK(p) \stackrel{\wedge}{\delta} shA$.

Proof. From Lemma 2, p is the nucleus of the shape nerve $\operatorname{Nrv} K(p)$. Consequently, $p \in \operatorname{int}(\operatorname{Nrv} K(p))$. Then, from Axiom (snN5), $p \stackrel{\wedge}{\delta} \operatorname{int}(\operatorname{Nrv} K(p))$ and $p \stackrel{\wedge}{\delta} \operatorname{int}(\operatorname{sh} A)$. Hence, $\operatorname{Nrv} K(p)$ is strongly near shA.

Theorem 8. Let shA be a shape in complex cxK, $p \in int(shA)$. Then

- (1) $NrvK(p) \stackrel{\wedge}{\delta} int(shA)$.
- (2) $NrvK(p) \ \delta_{\Phi} \ shA \ if \ and \ only \ if \ NrvK(p) \ \stackrel{\wedge}{\delta} \ shA.$

Lemma 4. Let shA(cxNrv) be a shape nerve complex endowed with the strong proximity $\overset{\infty}{\delta}$. Then \bigcap $NrvK(p) \neq \emptyset$.

$$p \in shA, \\ K(p) \subset K$$

Proof. From Lemma 2, every vertex of a triangle \triangle in a shape nerve $\operatorname{Nrv} K(p)$ on shape shA is the nucleus of a nerve. Consequently, $\operatorname{Nrv} K(p)$ will have a triangle in common with other shape nerves on shA (cxNrv). Hence, the desired result follows.

Theorem 9. Let $\left(shA\left(cxNrv\right), \left\{\delta, \delta_{\Phi}, \overset{\wedge}{\delta}\right\}\right)$ be a proximal relator space containing shape nerves $NrvK(p), NrvK(p') \in shA\left(cxNrv\right), p, p' \in int(shA)$. Then

(1) $NrvK(p) \stackrel{\wedge}{\delta} NrvK(p') \Rightarrow NrvK(p) \delta NrvK(p').$

(2) $NrvK(p) \stackrel{\wedge}{\delta} NrvK(p') \Rightarrow NrvK(p) \delta_{\Phi} NrvK(p').$

Proof.

(1): $\operatorname{Nrv}K(p) \stackrel{\frown}{\delta} \operatorname{Nrv}K(p')$ in shape nerve complex $\operatorname{sh}A(\operatorname{cxNrv})$, *i.e.*. $\operatorname{Nrv}K(p)$, $\operatorname{Nrv}K(p')$ overlap. From Lemma 4, $\bigcap_{\operatorname{Nrv}K(p)\in\operatorname{sh}A} \operatorname{Nrv}K(p) \neq \emptyset$.

Consequently, $\operatorname{Nrv} K(p) \stackrel{\wedge}{\delta} \operatorname{Nrv} K'(p)$. Then, from Axiom (snN2),

 $\operatorname{Nrv}K(p) \delta \operatorname{Nrv}K(p').$

(2): We consider only p in the description $\Phi(\operatorname{Nrv} K(p))$ of a shape nerve $\operatorname{Nrv} K(p)$.

Shape nerves $\operatorname{Nrv}K(p)$, $\operatorname{Nrv}K(p')$ have a vertex p in common, since $\operatorname{Nrv}K(p) \stackrel{\wedge}{\delta} \operatorname{Nrv}K(p')$. Hence, $\operatorname{Nrv}K(p) \stackrel{\cap}{\Phi} \operatorname{Nrv}K(p') \neq \emptyset$. Then, from Lemma 1, $\operatorname{Nrv}K(p) \delta_{\Phi} \operatorname{Nrv}K(p')$. This gives the desired result.

Let F be a finite collection of sets. An *Edelsbrunner-Harer nerve* [11, §III.2, p. 59] nerve consists of all nonempty subcollections of F (denoted by NrvF) whose sets have nonempty intersection, *i.e.*,

$$\operatorname{Nrv} F = \left\{ X \subseteq F : \bigcap X \neq \emptyset \right\}$$
 (Edelsbrunner-Harer Nerve).

Theorem 10. [11, §III.2, p. 59] (Edelsbrunner-Harer Nerve Theorem). Let F be a finite collection of closed, convex sets in Euclidean space. Then the nerve of F and the union of the sets in F have the same homotopy type.

Lemma 5. Let shape shA be a nerve $Nrv(NrvK(p) : p \in shA, r > 0)$ defined by the nonempty intersection of a finite collection of shape nerves $NrvK(p), p \in shA$, which is a finite collection of closed, convex sets in Euclidean space. Then shape shA and the union of the nerves in shA have the same homotopy type.

Proof. From Theorem 10, we have that the union of the shape nerves $NrvK(p) \in shA$, $p \in shA$ and shA have the same homotopy type.

Remark 3.

Every finite, bounded, planar shape shA is a nerve complex Nrv(NrvK(p)), $p \in shA$ covered with overlapping shape nerves in Nrv(NrvK(p)). The vertex p can either be on the boundary bdy(shA) or in the interior int(shA) of shape shA. By considering all such collections that cover a shape shA, we obtain the main result of this paper, namely, Theorem 2 as a straightforward corollary of Lemma 5. The results presented in this paper reflect ongoing work on shape theory [33, 3] and a direct outcome of a seminar on proximal nerve complexes on planar shapes at the University of Salerno during the summer of 2017 [27].

Remark 4. Open Problems.

An open problem in shape theory is covering a planar shape with a curved boundary so that the 2-simplexes in the triangulation conform to the shape curvature. The rectilinear triangulation approach presented in this paper does not work well for curved shapes such as the kangaroo shape in Fig. 1. A step toward the solution of this problem is the introduction of curvilinear triangulation, leading to delta complexes introduced in [3].

A second open problem in shape theory is the construction of nerve complexes with extensions called spokes that cover a space more effectively than an Alexandroff nerve complex, called a nerve of a system of sets that have nonempty intersection [5, §33, p. 39]. A step toward the solution of the nerve spoke problem is the result of recent advances in nerve complexes that are collections of spoke complexes with nonempty intersection, given in [3].

A third open problem in shape theory is the triangulation of space curves (also called twisted curves), intensively studied by D. Hilbert and S. Cohn-Vossen [15, §27]. An important related problem is the detection of δ -thin geodesic triangles

in nerve complexes in triangulated shapes on either planar or hyperbolic surfaces. A geodetic triangle is δ -thin, provided each of its sides is contained in the δ neighbourhood of the union of the remaining two sides [13, §2, p. 70].

A fourth open problem in shape theory is the detection of nerve complexes in rectilinear and curvilinear triangulation of object shapes in digital images. Steps toward the solution to this problem are given in [33, 3].

A fifth open problem in shape theory is the detection of nerve complexes and their graph geodesic in rectilinear and curvilinear triangulation of waveforms such as radar wide band signal co-channel interference (see, e.g., [19]) and brain signals. Recent work on brain activity is step towards the solution of this problem in neuroscience (see, e.g., [37, 36]).

References

- M. Adamaszek, H. Adams, F. Frick, C. Peterson, and C. Previte-Johnson, Nerve complexes on circular arcs, arXiv 1410 (2014), no. 4336v1, 1–17.
- _____, Nerve complexes of circular arcs, Discrete Comput. Geom. 56 (2016), no. 2, 251Ü273, MR3530967.
- M.Z. Ahmad and J.F. Peters, Delta complexes in digital images. Approximating image object shapes, arXiv 1706 (2017), no. 04549v1, 1–18.
- P. Alexandroff, Über den algemeinen dimensionsbegriff und seine beziehungen zur elementaren geometrischen anschauung, Math. Ann. 98 (1928), 634.
- _____, Elementary concepts of topology, Dover Publications, Inc., New York, 1965, 63 pp., translation of Einfachste Grundbegriffe der Topologie [Springer, Berlin, 1932], translated by Alan E. Farley, Preface by D. Hilbert, MR0149463.
- P. Alexandroff and H. Hopf, *Topologie. Band i*, Springer, Berlin, 1935, Zbl 13, 79; reprinted Chelsea Publishing Co., Bronx, N. Y., 1972. iii+637 pp., MR0345087.
- K. Borsuk, On the imbedding of systems of compacta in simplicial complexes, Fund. Math. 35 (1948), 217Ũ–234, MathSciNet MR0028019.
- <u>Theory of shape</u>, Monografie Matematyczne, Tom 59. [Mathematical Monographs, Vol. 59] PWN—Polish Scientific Publishers, 1975, MR0418088, Based on K. Borsuk, Theory of shape, Lecture Notes Series, No. 28, Matematisk Institut, Aarhus Universitet, Aarhus, 1971, MR0293602.
- A. Di Concilio, C. Guadagni, J.F. Peters, and S. Ramanna, Descriptive proximities I. Properties and interplay between classical proximities and overlap, arXiv 1609 (2016), no. 06246v1, 1-12, Math. in Comp. Sci. 2017, https://doi.org/10.1007/s11786-017-0328-y, in press.
- E.C. de Verdière, G. Ginot, and X. Goaoc, Multinerves and helly numbers of acylic families, Proc. 28th Annual Symp. on Computational Geometry (2012), 209–218.
- H. Edelsbrunner and J.L. Harer, Computational topology. an introduction, Amer. Math. Soc., Providence, RI, 2010, xii+241 pp. ISBN: 978-0-8218-4925-5, MR2572029.
- V.A. Efremovič, The geometry of proximity I (in Russian), Mat. Sb. (N.S.) **31(73)** (1952), no. 1, 189–200.
- Bruno Federici1 and Agelos Georgakopoulos, Hyperbolicity vs. amenability for planar graphs, Discrete Comput. Geom. 58 (2017), 67–79, DOI 10.1007/s00454-017-9859-x.
- 14. C. Guadagni, Bornological convergences on local proximity spaces and ω_{μ} -metric spaces, Ph.D. thesis, Università degli Studi di Salerno, Salerno, Italy, 2015, Supervisor: A. Di Concilio, 79pp.
- D. Hilbert and S. Cohn-Vossen, Geometry and the imagination [naglyadnaya geometriya (russian), Chelsea Publishing Company, New York, 1952, ix+357 pp., translation by P. Neményi, MR0046650.
- Camille Jordan, Cours d'analyse de l'École polytechnique, tome i-iii, Éditions Jacques Gabay, Sceaux, 1991, reprint of 1915 edition, Tome I: MR1188186, Tome II: MR1188187, Tome III: MR1188188.

- M.W. Lodato, On topologically induced generalized proximity relations, ph.d. thesis, Rutgers University, 1962, supervisor: S. Leader.
- 19. Z. Luo, K. Lu, X. Chen, and Z. He, Wideband signal design for over-the-horizon radar in cochannel interference, EURASIP Journal on Advances in Signal Processing 159 (2014), 1–13.
- R. Maehara, The Jordan curve theorem via the Brouwer fixed point theorem, Amer. Math. Monthly 91 (1984), no. 10, 641–643, MR0769530.
- 21. G.H. Meisters, Polygons have ears, Amer. Math. Monthly 82 (1975), 648–651, MR0367792.
- 22. J.R. Munkres, Topology, 2nd ed., Prentice-Hall, Englewood Cliffs, NJ, 2000, xvi + 537 pp., 1^{st} Ed. in 1975,MR0464128.
- S.A. Naimpally, Proximity approach to problems in topology and analysis, Oldenbourg Verlag, Munich, Germany, 2009, 73 pp., ISBN 978-3-486-58917-7, MR2526304.
- 24. S.A. Naimpally and J.F. Peters, Topology with applications. Topological spaces via near and far, World Scientific, Singapore, 2013, xv + 277 pp, Amer. Math. Soc. MR3075111.
- S.A. Naimpally and B.D. Warrack, *Proximity spaces*, Cambridge Tract in Mathematics No. 59, Cambridge University Press, Cambridge, UK, 1970, x+128 pp., Paperback (2008), MR2573941.
- 26. J.F. Peters, Near sets: An introduction, Math. in Comp. Sci. 7 (2013), no. 1, 3–9, DOI 10.1007/s11786-013-0149-6, MR3043914.
- 27. _____, Proximal nerve complexes on planar shapes. university of salerno seminar, Tech. report, University of Salerno (UNISA), Salerno, Italy, 2014.
- Topology of digital images visual pattern discovery in proximity spaces, Intelligent Systems Reference Library, vol. 63, Springer, 2014, xv + 411pp, Zentralblatt MATH Zbl 1295 68010.
- _____, Visibility in proximal Delaunay meshes and strongly near Wallman proximity, Advances in Math.: Sci. J. 4 (2015), no. 1, 41–47, zbMATH Zbl 1335.65033.
- <u>Computational proximity. Excursions in the topology of digital images</u>, Intelligent Systems Reference Library 102, Springer, 2016, viii + 445pp., DOI: 10.1007/978-3-319-30262-1.
- Proximal relator spaces, Filomat **30** (2016), no. 2, 469–472, DOI 10.2298/FIL1602469P, zbMATH Zbl 06749702, MR3497927.
- 32. _____, Two forms of proximal physical geometry. Axioms, sewing regions together, classes of regions, duality, and parallel fibre bundles, arXiv 1608 (2016), no. 06208, 1–26, see Adv. Math.: Sci. Journal, vol. 5, 2016, no. 2, 241–268.
- Proximal nerve complexes. A computational topology approach, Set-Value Mathematics and Applications 1 (2017), no. 1, 1–16, arXiv preprint arXiv:1704.05909.
- J.F. Peters and C. Guadagni, Strongly near proximity and hyperspace topology, arXiv 1502 (2015), no. 05913, 1–6.
- A Száz, Basic tools and mild continuities in relator spaces, Acta Math. Hungar. 50 (1987), 177–201.
- Arturo Tozzi and James F. Peters, Towards a fourth spatial dimension of brain activity, Cognitive Neurodynamics 10 (2016), no. 3, 189–199, https://doi.org/10.1007/s11571-016-9379-z.
- Arturo Tozzi, James F. Peters, Andrew A. Fingelkurts, Alexander A. Fingelkurts, and Pedro C. Marijuán, *Topodynamics of metastable brains*, Physics of Life Reviews (2017), 1–20, https://doi.org/10.1016/j.plrev.2017.03.001.
- E. Čech, *Topological spaces*, John Wiley & Sons Ltd., London, 1966, fr seminar, Brno, 1936-1939; rev. ed. Z. Frolik, M. Katětov.
- O. Veblen, Theory on plane curves in non-metrical analysis situs, Transactions of the American Mathematical Society 6 (1905), no. 1, 83–98, MR1500697.
- 40. H. Wallman, Lattices and topological spaces, Annals of Math. 39 (1938), no. 1, 112–126.
- G.M. Ziegler, Lectures on polytopes, graduate texts in mathematics, 152, Springer-Verlag, New York, 1995, x+370 pp. ISBN: 0-387-94365-X, MR1311028.

JAMES F. PETERS: COMPUTATIONAL INTELLIGENCE LABORATORY, UNIVERSITY OF MAN-ITOBA, WPG, MB, R3T 5V6, CANADA AND DEPARTMENT OF MATHEMATICS, FACULTY OF ARTS AND SCIENCES, ADIYAMAN UNIVERSITY, 02040 ADIYAMAN, TURKEY