Initial velocity V-shapes of young asteroid families

Bryce T. Bolin^{1,2}¹, Kevin J. Walsh³, Alessandro Morbidelli¹, Marco Delbó¹

Received —; accepted —

68 Pages, 25 Figures, 2 Tables

¹Laboratoire Lagrange, Université Côte d'Azur, Observatoire de la Côte d'Azur, CNRS, Blvd. de l'Observatoire, CS 34229, 06304 Nice cedex 4, France

²B612 Asteroid Institute, 20 Sunnyside Ave, Suite 427, Mill Valley, CA, 94941, United States

³Southwest Research Institute, 1050 Walnut St. Suite 300, Boulder, CO 80302, United States

ABSTRACT

Ejection velocity fields of asteroid families are largely unconstrained due to the fact that members disperse relatively quickly on Myr time-scales by secular resonances and the Yarkovsky effect. The spreading of fragments in a by the Yarkovsky effect is indistinguishable from the spreading caused by the initial ejection of fragments. By examining families <20 Myrs-old, we can use the V-shape identification technique to separate family shapes that are due to the initial ejection velocity field and those that are due to the Yarkovsky effect. <20Myr-old asteroid families provide an opportunity to study the velocity field of family fragments before they become too dispersed. Only the Karin family's initial velocity field has been determined and scales inversely with diameter, D^{-1} . We have applied the V-shape identification technique to constrain young families' initial ejection velocity fields by measuring the curvature of their fragments' Vshape correlation in semi-major axis, a, vs. D^{-1} space. Curvature from a straight line implies a deviation from a scaling of D^{-1} . We measure the V-shape curvature of 11 young asteroid families including the 1993 FY_{12} , Aeolia, Brangane, Brasilia, Clarissa, Iannini, Karin, Konig, Koronis(2), Theobalda and Veritas asteroid families. We find that the majority of asteroid families have initial ejection velocity fields consistent with $\sim D^{-1}$ supporting laboratory impact experiments and computer simulations of disrupting asteroid parent bodies.

Key words: minor planets, asteroids, general

¹bryce.bolin@oca.eu

Proposed Running Head: Initial velocity V-shapes of young Main Belt asteroid families

Editorial correspondence to:

Bryce Bolin Observatoire de la Cote d'Azur Boulevard de l'Observatoire CS 34229 06304 Nice, France Phone: +33 04 92 00 30 81 Fax: +33 (0) 4 92 00 30 33

E-mail: bbolin@oca.eu

1. Introduction

Asteroid families are formed as a result of collisional disruptions and cratering events on larger parent bodies (*e.g.* Durda et al. 2004; Michel et al. 2015). Although dispersed in space, the family members typically cluster in their proper orbital elements, semi-major axis (*a*), eccentricity (*e*) and inclination (*i*), close to that of the parent body (*e.g.* Hirayama 1918; Zappalà et al.; Nesvorný et al. 2015) and share similar spectral and reflectance properties (Cellino et al. 2002; Masiero et al. 2013; de León et al. 2016).

It was thought that asteroid fragments remained stationary in orbital elements space after their disruption (Zappalà et al. 1996; Cellino et al. 1999) requiring large ejection velocities to explain the wide dispersion of asteroid family fragments in orbital elements space. Impact simulations and asteroids observed on temporary, unstable orbits as well as family fragments leaking through mean motion and secular resonances provided evidence that asteroids' orbits were modified due to recoil from anisotropic surface emission of thermal photons, *i.e.*, the Yarkovsky effect was responsible for the large dispersion of asteroids in orbital elements space (Michel et al. 2001; Bottke et al. 2001). There is a degeneracy between the contribution of the initial spreading of an asteroid family fragments' orbital elements caused by the initial ejection of fragments and the contribution caused by the subsequent drift in a caused by the Yarkovsky effect. This degeneracy can only be broken in special cases, such as asteroids leaking through resonances or families that are too disperse to show the imprint of the initial ejection of fragments.

In addition to the cases above, young asteroid families can provide an opportunity to determine how ejection velocities of asteroid family fragments are distributed as a function of their size. The ejection velocities of Karin and Koronis asteroid family fragments have been measured to scale inversely with D by the use of Gauss' equations (Zappalà et al. 1990) or by linking the i distribution of family fragments to their out of plane velocities

(Nesvorný et al. 2002; Carruba et al. 2016a). In this paper we study the least dispersed families in the asteroid belt, which most likely are the youngest, and examine how the spreading of their members depends on size. In an accompanying paper (Bolin et al. 2017) we show that semi-major axis spreading of the oldest and most disperse families follows a different dependence with the fragments' size. Thus, we demonstrate that the shape of a family in the a vs. $\frac{1}{D}$ space is a generic way to break the degeneracy between initial ejection velocity and Yarkovsky evolution and can be used to tell the relative contribution of each of these processes.

2. Initial velocity field V-shapes

The displacement in $\Delta a = |a - a_c|$ after the disruption of a parent body, where a_c is the location in a of the parent body, is a function of V_T , the transverse velocity component of the ejected fragment and its parent body's mean motion, n (Zappalà et al. 1996)

$$|a - a_c| = \frac{2}{n} V_T \tag{1}$$

The initial ejection of the family fragments should result in a symmetric V-shaped spread of fragments in a vs. the reciprocal of the diameter, $\frac{1}{D} = D_r$, space because V_T scales inversely with asteroid diameter D (Cellino et al. 1999; Vokrouhlický et al. 2006a)

$$|a - a_c| = \frac{2}{n} V_{EV} \left(\frac{D_0}{D}\right)^{\alpha_{EV}} \cos(\theta)$$
(2)

 D_0 is equal to 1329 km where V_{EV} is a parameter that describes the width of the fragment ejection velocity distribution (Michel et al. 2004; Nesvorný et al. 2006; Vokrouhlický et al. 2006a,b; Durda et al. 2007). V_{EV} for known asteroid families such as Karin and Erigone range between 15 and 50 m s⁻¹ (Nesvorný et al. 2006; Bottke et al. 2007; Carruba and Morbidelli 2011; Masiero et al. 2012; Nesvorný et al. 2015). V_{EV} is determined by modedlling the initial ejection of fragments according to Eq.2 where α_{EV} is the exponent scaling V_{EV} with D (Vokrouhlický et al. 2006a,b). $\alpha_{EV} = 1$ would imply a simple $\frac{1}{D} V_{EV}$ dependence. Modedlling of the ejection of fragments is done for asteroid families younger than ≤ 20 Myrs where the Yarkovsky effect has not had enough time to modify the a of the fragments such as for the Karin asteroid family (Nesvorný et al. 2006). The modedlling of the initial ejection velocities of the fragments includes evolution of family fragments' a according to the Yarkovsky and YORP effects (Bottke et al. 2006; Vokrouhlický et al. 2015). Additional constraints to the initial ejection velocity field can be provided by the i distribution of an asteroid family, which is supposed to remain essentially unaltered during the Yarkosky evolution (Carruba and Nesvorný 2016; Carruba et al. 2016a). For cases where V_{EV} can not be determined, the escape velocity of the asteroid family parent body is used for V_{EV} (Vokrouhlický et al. 2006a; Walsh et al. 2013). The escape velocity of the parent body is a good estimate for V_{EV} because most particles are ejected from their parent bodies at velocities around the escape velocity of the parent body in numerical impact simulations (Durda et al. 2007; Ševeček et al. 2017).

Karin and Koronis asteroid family data suggest that $\alpha_{EV} \simeq 1.0$ (Nesvorný et al. 2002, 2006; Carruba et al. 2016a) while analytical calculations of α_{EV} can be as high as $\simeq 1.5$ (Cellino et al. 1999). $\cos(\theta)$ is the angle of the fragment's velocity relative the transverse direction of the parent body's orbit. In Eq. 2, $\cos(\theta)$ is expected to be uniformly distributed between -1 and 1. We assume that the number of fragments is high enough that the V-shape's edge is defined by fragments with $\cos(\theta) \simeq 1.0$ or -1.0 in Eq. 2. The V_{EV} of fragments interior to the V-shape border with the same value of $|\cos(\theta)| < 1$ will scale with D by the same α_{EV} as fragments on the V-shape border. The left side of Eq. 2 is decreased for V-shapes with fewer fragments by a factor of $\frac{2}{\pi}$ because $\frac{2}{\pi}$ is the average value of $\cos(\theta)$ between the intervals 0 and $\frac{\pi}{2}$ and $\frac{\pi}{2}$ and π resulting in a distorted value of α .

We re-write Eq. 2 in a vs. D_r space with $\cos(\theta) = 1.0$ to obtain D_r as a function of a, a_c , n, V_{EV} and α_{EV}

$$D_r(a, a_c, n, V_{EV}, \alpha_{EV}) = \frac{1}{D_0} \left(\frac{|a - a_c| n}{2 V_{EV}} \right)^{\frac{1}{\alpha_{EV}}}$$
(3)

The spread in family fragments by their initial ejection from the parent body has the same functional form of the spreading of family fragments caused by the Yarkovksy effect (Bottke et al. 2006; Vokrouhlický et al. 2015).

$$D_r(a, a_c, C_\alpha, p_V, \alpha) = \frac{\sqrt{p_V}}{D_0} \left(\frac{|a - a_c|}{C_\alpha}\right)^{\frac{1}{\alpha}}$$
(4)

 C_{α} is the width of the V-shape for a specific value of α . C_{α} is normalised to the width of the V-shape with $\alpha = 1.0$

$$C = C_{\alpha} \left(\frac{\sqrt{p_V}}{1329}\right)^{1-\alpha} \tag{5}$$

Eq. 4 is re-written in terms of (a, a_c, C, p_V, α) by using Eq. 5

$$D_r(a, a_c, C, p_V, \alpha) = \left(\frac{|a - a_c|\sqrt{p_V}}{D_0 C}\right)^{\frac{1}{\alpha}}$$
(6)

The parameters, α_{EV} and α in Eqs. 2 and 6, describing the shape of family V-shapes in a vs. D_r caused by the D dependent initial ejection of fragments or Yakovsky force are functionally equivalent.

We combine Eqs. 3 and 6 to obtain the spread of the V-shape, C, caused by the initial ejection of fragments as a function of n, V_{EV} , p_V , and α_{EV}

$$C(n, V_{EV}, p_V, \alpha_{EV}) = \frac{2 \cdot D_0^{\alpha_{EV} - 1}}{n} V_{EV} \sqrt{p_V}$$

$$\tag{7}$$

We apply the techniques to identify asteroid family Yarkovsky V-shapes as defined in Bolin et al. (2017) to measure the α of an asteroid family's initial ejection velocity V-shape because the shape of the initial ejection velocity field as described by Eq. 3 is similar to shape acquired by the Yarkovsky effect described by Eq. 6.

2.1. V-shape identification technique and measurement of α

The identification of the family V-shape is performed by determining a_c , C and α for a family V-shape according to Eq. 6 in a vs. D_r space using a modified version of the border method from Bolin et al. (2017).

$$N_{out}(a_c, C, dC, p_V, \alpha) = \frac{\sum_j w(D_j) \int_{a_1}^{a_2} da \int_{D_r(a, a_c, C_+, p_V, \alpha)}^{D_r(a, a_c, C, p_V, \alpha)} dD_r \, \delta(a_j - a) \, \delta(D_{r,j} - D_r)}{\int_{a_1}^{a_2} da \int_{D_r(a, a_c, C, p_V, \alpha)}^{D_r(a, a_c, C, p_V, \alpha)} dD_r}$$
(8)

$$N_{in}(a_c, C, dC, p_V, \alpha) = \frac{\sum_j w(D_j) \int_{a_1}^{a_2} da \int_{D_r(a, a_c, C, p_V, \alpha)}^{D_r(a, a_c, C, p_V, \alpha)} dD_r \, \delta(a_j - a) \, \delta(D_{r,j} - D_r)}{\int_{a_1}^{a_2} da \int_{D_r(a, a_c, C, p_V, \alpha)}^{D_r(a, a_c, C, p_V, \alpha)} dD_r}$$
(9)

Eqs. 8 and 9 are normalised the area in a vs. D_r between the nominal and outer V-shapes defined by $D_r(a, a_c, C_+, p_V, \alpha)$ and $D_r(a, a_c, C, p_V, \alpha)$ in the denominator for Eq. 8 and between the nominal and inner V-shapes defined by defined by $D_r(a, a_c, C, p_V, \alpha)$ and $D_r(a, a_c, C_-, p_V, \alpha)$ in the denominator for Eq. 9.

The symbol Σ_j in Eqs.8 and 9 indicates summation on the asteroids of the catalogue, with semi-major axis a_j and reciprocal diameter $D_{r,j}$. The symbol δ indicates Dirac's function, and a_1 and a_2 are the low and high semi-major axis range in which the asteroid catalogue is considered. The function w(D) weighs the right-side portions of Eqs. 8 and 9 by their size so that the location of the V-shape in a vs. D_r space will be weighted towards its larger members. The exponent 2.5 is used for $w(D) = D^{2.5}$, in agreement with the cumulative size distribution of collisionally relaxed populations and with the observed distribution for MBAs in the H range 12 < H < 16 (Jedicke et al. 2002).

Walsh et al. (2013) found that the borders of the V-shapes of the Eulalia and new Polana family could be identified by the peak in the ratio $\frac{N_{in}}{N_{out}}$ where N_{in} and N_{out} are the number of asteroids falling between the curves defined by Eq. 6 assuming $\alpha = 1.0$ for values C and C_{-} and C and C_{+} , respectively, with $C_{-} = C - dC$ and $C_{+} = C + dC$. We extend our technique to search for a peak in the ratio $\frac{N_{in}^2}{N_{out}}$, which corresponds to weighting the ratio of $\frac{N_{in}}{N_{out}}$ by the value of N_{in} . This approach has been shown to provide sharper results (Delbo et al. 2017). Here we extend the search for a maximum of $\frac{N_{in}^2}{N_{out}}$ to 3 dimensions, in the a_c , C and α space. A peak value in $\frac{N_{in}(a_c,C,dC,p_V,\alpha)^2}{N_{out}(a_c,C,dC,p_V,\alpha)}$ as seen in the top panel of Fig. 1 for the synthetic astroid family described in Section 3.1. For simplicity only the projection on the α , C plane compared to Bolin et al. (2017) and Delbo et al. (2017) that used only the projection in the a_c , C plane) indicates the best-fitting values of a_c , Cand α for a family V-shape using Eq. 6 (bottom panel of Fig. 1).

The value of dC is used similarly as in Bolin et al. (2017). The value of dC used depends on the density of asteroids on the family V-shape edge. The value of dC can be a few 10% of the V-shape's C value if the density of asteroids on the V-shape edge is high such as the case of the Karin family (see the bottom panel of Fig. 2) and more, up to $40 \sim 50\%$ if the V-shape edge is more diffuse such as in the case of the Brangane family (see the bottom panel of Figs. 3) (Milani et al. 2014; Nesvorný et al. 2015; Spoto et al. 2015). The inner and outer V-shapes must be wide enough to include enough asteroids in the inner V-shape and measure a N_{in}^2 to N_{out} ratio high enough to identify the family V-shape. The V-shape can include interlopers or asteroids which are not part of the family V-shape if the value used for dC is used is too large (Nesvorný et al. 2015; Radović et al. 2017). The V-shape identification technique was tested on families identified by both Nesvorný et al. (2015) and Milani et al. (2014) to verify that the V-shape a_c , C and α determination works on family membership definitions from either database and produces similar results. The V-shape a_c , C and α determination technique was tested the 1993 FY₁₂, Aeolia, Brangane, Brasilia, Iannini and König families identified by both Nesvorný et al. (2015) and Milani et al. (2014) discussed in Sections A.1, A.2, A.3, A.4, A.6 and A.8.

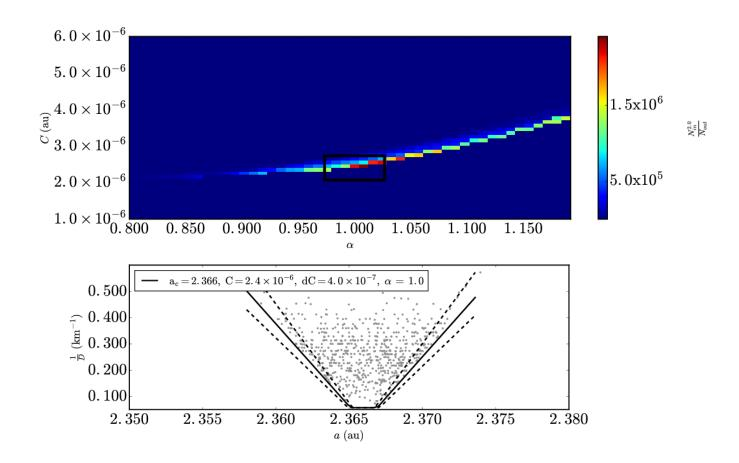


Fig. 1.— Application of the V-shape identification to synthetic asteroid family data at Time = 0. (Top panel) The ratio of $N_{out}(a_c, C, dC, p_V, \alpha)^2$ to $N_{in}(a_c, C, dC, p_V, \alpha)$ ratio in the α -C range, $(a_c \pm \frac{\Delta \alpha}{2}, C \pm \frac{\Delta C}{2})$ where $\Delta \alpha$ is equal to 8.0×10^{-3} au and ΔC , not to be confused with dC, is equal to 1.0×10^{-9} au, for the single synthetic family. The box marks the peak value in $\frac{N_{in}(a_c, C, dC, p_V, \alpha)^2}{N_{out}(a_c, C, dC, p_V, \alpha)}$ for the synthetic family V-shape. (Bottom Panel) $D_r(a, a_c, C, p_V, \alpha)$ is plotted for the peak value with the primary V-shape as a solid line where $p_V = 0.05$. The dashed lines mark the boundaries for the area in a vs. D_r space for N_{in} and N_{out} using Eq. 6, $D_r(a, a_c, C \pm dC, p_V, \alpha)$ where $a_c = 2.366$ au and $dC = 4.0 \times 10^{-7}$ au.

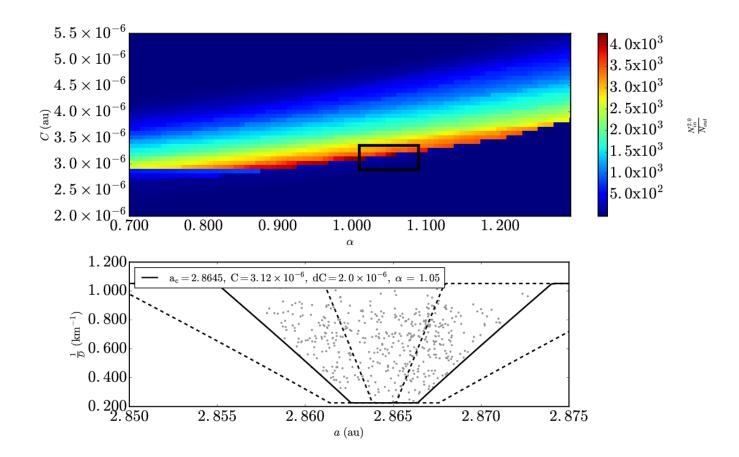


Fig. 2.— The same as Fig. 1 for Karin asteroid family data from Nesvorný et al. (2015). (Top panel) $\Delta \alpha$ is equal to 7.0×10^{-3} au and ΔC , is equal to 8.0×10^{-9} au. (Bottom Panel) $D_r(a, a_c, C \pm dC, p_V, \alpha)$ is plotted with $p_V = 0.21$, $a_c = 2.865$ au and $dC = 2.0 \times 10^{-6}$ au.

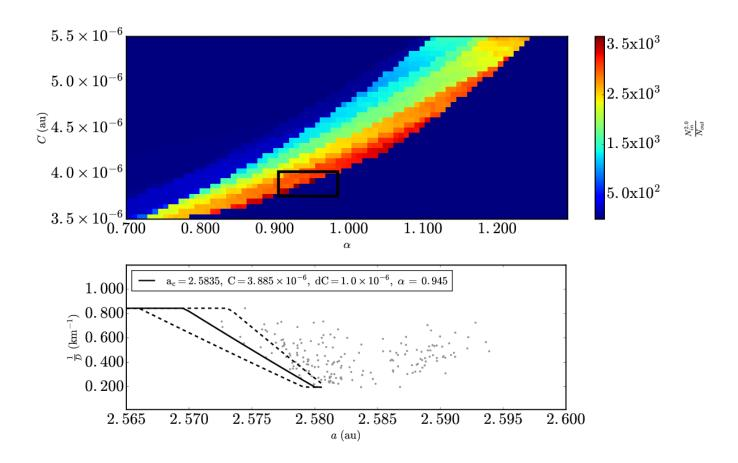


Fig. 3.— The same as Fig. 1 for Brangane asteroid family data from Nesvorný et al. (2015). (Top panel) $\Delta \alpha$ is equal to 7.0×10^{-3} au and ΔC , is equal to 5.5×10^{-8} au. (Bottom Panel) $D_r(a, a_c, C \pm dC, p_V, \alpha)$ is plotted with $p_V = 0.1$, $a_c = 2.584$ au and $dC = 1.0 \ge 10^{-6}$ au.

2.2. Contribution to width of young asteroid family V-shapes by the Yarkovsky effect

The value C obtained by the V-shape a_c , C and α determination method in Section 2.1 includes the contribution of the initial ejection Velocity field from Eq. 7 and the contribution to C from the Yarkovsky effect (Vokrouhlický et al. 2006a; Nesvorný et al. 2015)

$$C = C_{YE} + C_{EV} \tag{10}$$

where C_{YE} is the width of the V-shape due to the Yarkovsky effect and C_{EV} is the width of the V-shape due to the initial ejection velocity of fragments. Asteroid family V-shapes with $C = C_{EV}$ only in Eq. 10 are indistinguishable from asteroid families which have contribution to their value of C from both the Yarkovsky effect and ejection velocity. The nominal value of C_{EV} exceed more than 50% of C for asteroid families younger than 100 Myrs (Nesvorný et al. 2015; Carruba and Nesvorný 2016). The error on the parent body size and the resultant calculation of C from the parent body's escape velocity can be large enough so that there is a possibility that $C - C_{EV} \leq 0$. In this work, we select for analysis all the families for which $C - C_{Ejection velocity} \leq 0$, considering that these families are young enough that the contribution of the Yarkovsky effect to the spread in a of the family fragments is minimal and therefore we assume that the value of C obtained with the techniques in Section 2.1 is equal to C_{EV} .

However, it should be noted that the Yarkovsky effect still affects the displacement in a of even young family members. Nesvorný and Bottke (2004) and Carruba et al. (2016b) showed that the Yarkovsky drift rate and displacement in a could be determined for Karin family fragments by backwards integrating the orbits of the family fragments backwards in time and measuring the convergence of the ascending node, Ω , and longitude of perihelion, ϖ , of the Karin family fragments relative to asteroid Karin while under the influence of the Yarkovsky effect. Although the effect of the Yarkovsky force on the Karin family fragments

is strong enough to be detected using the techniques in Nesvorný and Bottke (2004) and Carruba et al. (2016b), the displacement in a over the age of the young Karin family is not large enough to affect our assumptions (see Section A.7 about the Karin family as an example).

2.3. Data set and uncertainties of α measurements

2.3.1. Data set

The data used to measure the V-shapes of asteroid family were taken from the MPC catalogue for the H magnitudes. Family definitions were taken from Nesvorný et al. (2015). Asteroid family data for the 1993 FY_{12} , Brangane, and Iannini families were used from both Milani et al. (2014) and Nesvorný et al. (2015) to verify that the V-shape technique provided similar results for a_c , C and α for the same family with asteroid data taken from different asteroid family databases. Results from the V-shape technique using asteroid family data from Nesvorný et al. (2015) were repeated with asteroid family data from Milani et al. (2014) for the 1993 FY_{12} , Aeolia, Brangane, Brasilia, Iannini and König asteroid families as seen for the Brangane family in Figs. 3 and 4. Family visual albedo, p_V , data from Masiero et al. (2013) and Spoto et al. (2015) were used to calibrate the conversion from H magnitudes to asteroid D using the relation $D = 2.99 \ge 10^8 \frac{10^{0.2 (m_{\odot} - H)}}{\sqrt{p_V}}$ (Bowell et al. 1988) where $m_{\odot} = -26.76$ (Pravec and Harris 2007). Numerically and analytically calculated MBA proper elements were taken from the Asteroid Dynamic Site² (Knežević and Milani 2003). Numerically calculated proper elements were used preferentially and analytical proper elements were used for asteroids, that had numerically calculated elements as of April 2017.

²http://hamilton.dm.unipi.it/astdys/

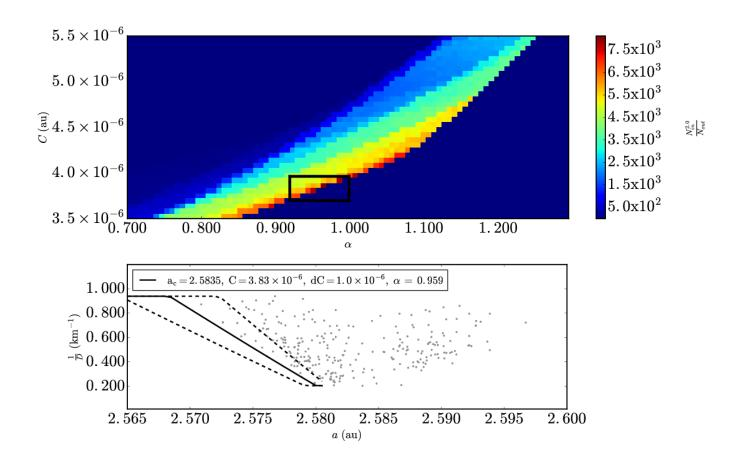


Fig. 4.— Same as Fig. 3, but repeated for the Brangane family defined by Milani et al. (2014)

2.3.2. Uncertainty of α

The value of α located where $\frac{N_{in}(a_c,C,dC,p_V,\alpha)^2}{N_{out}(a_c,C,dC,p_V,\alpha)}$ peaks in α vs. C space represents the best estimate of the α of a asteroid family's V-shape using the nominal a and D_r asteroid values. Different values in the physical properties of asteroids cause a spread in possible α values that measured together are the uncertainty in the measured value of α . Changes in asteroids' D is caused by variations in their H magnitude measurements and spread in p_V during the conversion of asteroid H to D. In addition to the variety of different possible D values for asteroids and a lack of complete information about the true population of asteroids within a family, the contribution of outliers to a family's a vs. D_r distribution can increase the spread in α values compatible with the family V-shape. We devise the following Monte Carlo procedure to quantify the spread in α measurements of family V-shapes caused by random differences in the asteroid physical properties between family members and incomplete information about the asteroid family member population.

At least 1,200 Monte Carlo trials are completed per family. Some families have significantly more than 1,200 Monte Carlo trials as described in the Appendix if additional CPU time was available. In each trial, the location of the peak $\frac{N_{in}(a_c, C, dC, p_V, \alpha)^2}{N_{out}(a_c, C, dC, p_V, \alpha)}$ value in α vs. C is recorded. Three steps are completed to randomise the asteroid family data from the original a vs. D_r distribution per trial. The first step is to create a resampled data set of family fragments by removing \sqrt{N} objects randomly where N is the number of objects in a vs. D_r space to include variations caused by incomplete knowledge of the asteroid family fragment population. Incompleteness of asteroid family fragments increases for smaller fragments and is more pronounced in the middle and outer portions of the main belt (Jedicke and Metcalfe; Jedicke et al. 2002). The variation of α caused by the incomplete knowledge of the family fragment population is more weighted towards smaller fragments than larger fragments as a result of the increased incompleteness and greater number of smaller Main Belt asteroids in the asteroid family catalogues

A second step is taken to determine the variation caused by incomplete information in the family fragment population by resampling the fragments' a by their own a distribution per D_r bin. In this step, family fragments are randomised by the semi-major axis distribution of fragments in each D_r bin with a size of 0.001 km⁻¹.

The third step is to randomise the measurements of H and p_V of the asteroids by their known uncertainties. Asteroid H values were randomised between 0.2 and 0.3 magnitudes known uncertainties for H values from the Minor Planet Center Catalogue (Oszkiewicz et al. 2011; Pravec et al. 2012) with an average offset of 0.1 magnitudes consistent for asteroids with 12 < H < 18 (Pravec et al. 2012; Vereš et al. 2015). After the H values are randomised, asteroid fragments' H were converted to D using the relation

$$D = 2.99 \ge 10^8 \frac{10^{0.2 (m_{\odot} - H)}}{\sqrt{p_V}}$$
(11)

from Harris and Lagerros (2002), and a value of p_V chosen at random for each asteroid using central values and uncertainties per asteroid family from Masiero et al. (2013) and Spoto et al. (2015).

The mean and root mean square (RMS) uncertainty of α was determined from the distribution of α in the Monte Carlo trials. Having more fragments and a well defined-V-shape causes the Monte Carlo technique to produce a narrower distribution in α (E.g., for the Karin family, $\alpha = 0.97 \pm 0.05$, Fig. 5), while having fewer fragments and a more diffuse V-shape results in a broader α distribution (*e.g.*, for the 1993 FY₁₂ family, $\alpha = 1.03 \pm 0.11$, Fig. 6).

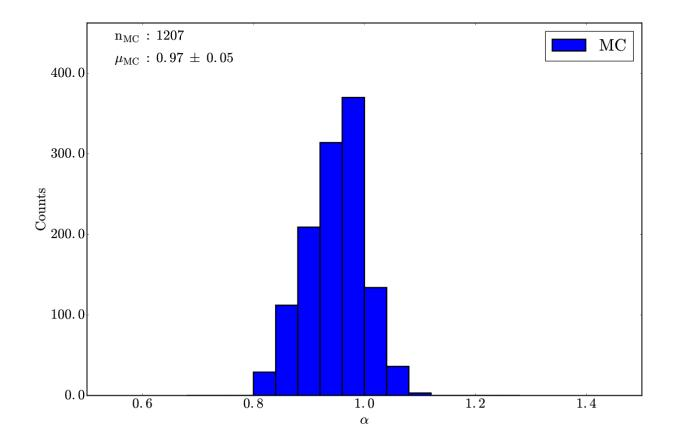


Fig. 5.— Histogram of α located at the peak value of $N_{out}(a_c, C, dC, p_V, \alpha)^2$ to $N_{in}(a_c, C, dC, p_V, \alpha)$ in each of the ~1,200 trials repeating the V-shape technique for the Karin family. The mean of the distribution is centered at $\alpha = 0.97 \pm 0.05$ and the bin size in the histogram is 0.04 consistent with Nesvorný et al. (2002).

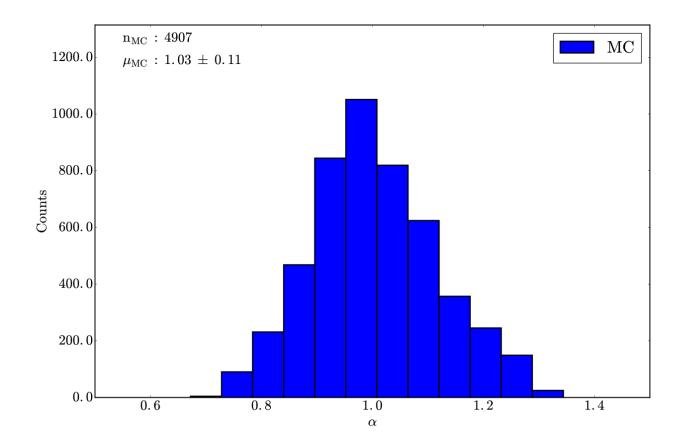


Fig. 6.— The same as Fig. 5 with $\sim 4,900$ trials repeating the V-shape technique for the 1993 FY₁₂ family. The mean of the distribution is centered at $\alpha = 1.03 \pm 0.11$ and the bin size in the histogram is 0.06.

3. Results

3.1. Synthetic family

It is generally expected that $\alpha_{EV} \simeq 1$ as discussed in Section 2. Recent work on the V-shapes of asteroid families >100 Myrs-old suggests that $\alpha_{YE} \simeq 0.8$ (Bolin et al. 2017,). The time it takes to transition from a V-shape having its α equal to $\alpha_{EV} \simeq 1.0$ to α equal to $\alpha_{YE} \simeq 0.8$ is the time it takes for families to have their initial ejection velocity fields erased by the Yarkovsky effect. We determine the time when the Yarkovsky effect erases α_{EV} by simulating the initial ejection of fragments from the disruption of a parent body and their subsequent spreading caused by the Yarkovsky effect.

The break up of a synthetic asteroid family and its fragments' subsequent evolution due to the Yarkovsky effect is simulated by using 650 particles at $(a, e, \sin i) = (2.37, 0.21, 0.08)$ and distributed in a vs. D_r space according to Eq. 2 with $\alpha_{EV} = 1.0$ and $V_{EV} = 30$ m s⁻¹ using fragments with 2km < D < 75km distributed according to the known members of the Erigone family defined by Nesvorný et al. (2015). The eccentricity and inclination distributions were determined by using Gaussian scaling described in Zappalà et al. (2002). $V_{EV} = 30$ m s⁻¹ corresponds to a typical initial displacement of $\sim 7.0 \times 10^{-3}$ au for a 5 km diameter asteroid. The Yarkovsky drift rates were defined with

$$\frac{da}{dt}(D,\alpha,a,e,N,A) = \left(\frac{da}{dt}\right)_0 \frac{\sqrt{a_0(1-e_0^2)}}{\sqrt{a}(1-e^2)} \left(\frac{D_0}{D}\right)^{\alpha_{YE}} \left(\frac{\rho_0}{\rho}\right) \left(\frac{1-A}{1-A_0}\right) \left(\frac{\mathrm{au}}{\mathrm{Myr}}\right) \frac{\cos(\theta)}{\cos(\theta_0)} \tag{12}$$

from Spoto et al. (2015); Bolin et al. (2017) with $\left(\frac{da}{dt}\right)_0 \sim 4.7 \times 10^{-5}$ au Myr⁻¹, $a_0 = 2.37$ au, $e_0 = 0.2$, $D_0 = 5$ km, $\rho_0 = 2.5$ g cm⁻³ and bond albedo, A_0 , is equal to 0.1, surface conductivity between 0.001 and 0.01 W m⁻¹ K⁻¹ and $\theta_0 = 0^\circ$ (Bottke et al. 2006; Vokrouhlický et al. 2015). For the synthetic family, $\rho = 2.3$ g cm⁻³, A = 0.02 and $\cos(\theta)$ is uniformly distributed between -1 and 1. An $\alpha_{YE} = 0.8$ was chosen as α measurements of

asteroid families old enough to have their fragments significantly modified by the Yarkovsky effect have $0.7 \leq \alpha \leq 0.9$ (Bolin et al. 2017). The particles were evolved with the Yarkovsky effect and gravitational perturbations from Mercury, Venus, Earth, Mars, Juputer and Saturn using the $SWIFT_RMVS$ code (Levison and Duncan 1994). Particles are removed from the simulation if they collide with one of the planets or evolve on to small perihelion orbits. YORP rotational and spin-axis variation are not included in the simulation.

The V-shape identification technique was applied on the synthetic family data at Time = 0 by using the techniques in Section 2.1. Eqs. 8 and 9 are integrated using the interval $(-\infty,\infty)$ for the Dirac delta function $\delta(a_j - a)$ and the interval [0.04, 0.60] for the Dirac delta function $\delta(D_{r,j} - D_r)$. Eq. 6 is truncated to 0.04 for $D_r < 0.04$ and to 0.60 for $D_r > 0.60$. Asteroids with $0.04 < D_r < 0.60$ were chosen because the number of asteroids in this D_r is large enough so that the leading edge of the V-shape is defined by asteroids with $\cos(\theta) = 1.0$ or -1.0 according to Eq. 2.

The V-shape identification technique located a peak at $(a_c, C, \alpha) = (2.366 \text{ au}, 2.4 \times 10^{-6} \text{ au}, \sim 1.0)$ as seen in the top panel of Fig. 1. The peak value of $\frac{N_{in}^2}{N_{out}}$ is ~11 standard deviations above the mean value of $\frac{N_{in}^2}{N_{out}}$ in the range 2.35 au < a < 2.38 au, 1.0×10^{-6} au $< C < 6.0 \times 10^{-6}$ au and $0.8 < \alpha < 1.2$. A $dC = 4.0 \times 10^{-7}$ au was used. The concentration of the peak to one localized area in α vs. C space is due to the sharpness of the synthetic family's V-shape border.

The V-shape identification technique was applied to family fragments at 1 Myr steps for the first 100 Myrs of the simulation. The value of α for the V-shape linearly decreases below 1.0 and reaches ~0.8, equal to α_{YE} after ~ 20 Myrs (see Fig. 7). There is a steep drop in α from ~1.0 to ~0.97 in the first 1-2 Myrs of the simulation that is possibly due to the fragments near the borders of the family becoming spread in *a* according to Eq. 12. This is because fragments at the border of the family with $\cos(\theta) = \pm 1$ are the Yarkovsky front-runners and cause a very quick spreading of the family, rapidly changing the value of α . Assuming α_{YE} equal to ~0.8 for the Yarkovsky drift size dependence in the Main Belt, asteroid family V-shapes with a measured α closer to 0.8 reveal that the dispersion of the family is dominated by the Yarkovsky effect over the initial ejection of fragments and older than ~ 20 Myrs. Family V-shapes that have measured α values of ~1.0 have the contribution of the initial ejection velocity field dominant to the value of α and the measured value of α is characteristic of the size-dependece of the initial ejection velocity.

3.2. Young asteroid family ejection velocity V-shapes

The V-shape identification technique was applied to 11 asteroid families noted for their young ages between a few Myrs to a few 10 Myrs (Spoto et al. 2015; Nesvorný et al. 2015) listed in the first column of Table 3.2, selected for having $C - C_{EV} \leq 0$ as explained in Section 2.2. The measured value of their V-shape's α and uncertainties determined by the techniques in Sections 2.1 and 2.3.2 as well as physical properties used to measure the α of family V-shapes are summarized in Table 3.2. A description of how the V-shape identification technique is implemented for each family is described in the Appendix.

4. Discussion and Conclusion

We have demonstrated that the techniques of Bolin et al. (2017) can be used not only to identify asteroid family V-shapes, but also to measure the spreading of family fragments caused by the initial ejection velocity field from the disruption of the parent body and by the Yarkovsky effect. We have demonstrated, following the work of Vokrouhlický et al. (2006a), that the functional form of the spread of a family created entirely initial ejection field of fragments from their parent body's disruption (*i.e.* with $C_{YE} = 0$ in Eq. 10), and

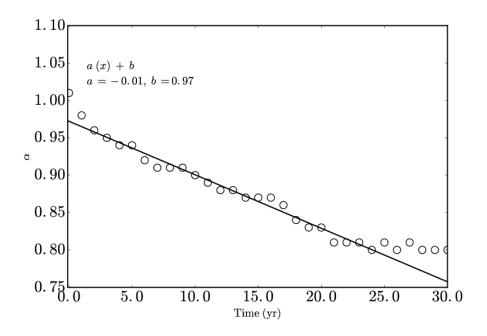


Fig. 7.— Time vs. α for the first 30 Myrs of time evolution of the fragments of a synthetic asteroid family given an $\alpha_{EV} = 1.0$ according to Eq. 2 and evolved in time $\alpha_{YE} = 0.8$ according to Eq. 12. The steep decrease in α after ~0 Myrs is due to the randomization of asteroid fragment obliquity and subsequent evolution of their *a*'s according to Eq. 12. The dark line is a linear fit to the first 20 Myrs of simulation data.

Variable	Description
D	Asteroid diameter in km
a	Semi-major axis in au.
e	Eccentricity.
i	Inclination in degrees.
D_r	Reciprocal of the diameter, $\frac{1}{D}$ in km ⁻¹ .
a_c	The location of the V-shape centere in au.
n	Mean motion in $\frac{rad}{s}$
V_{ev}	Ejection velocity in $\frac{m}{s}$.
α_{EV}	The α of an initial velocity V-shape.
p_V	Visual albedo.
C	Total V-shape width in au.
α	α defined by Eq. 6.
Nout	Number density of objects between the nominal and outer V-shapes.
N _{in}	Number density of objects between the nominal and inner V-shapes.
dC	Difference in C between the nominal and outer/inner V-shapes.
Н	Absolute magnitude.
C_{YE}	V-shape width due to Yarkovsky spreading of fragments in au.
C_{EV}	V-shape width due to the initial ejection of fragments in au.
N	Number of family members used with the V-shape technique.
α_{YE}	The α of a Yarkovsky V-shape.
ρ	Asteroid density in $g \text{ cm}^{-3}$.
A	Bond albedo.
θ	Asteroid obliquity.

Table 1: Description of variables in order of appearance.

Designation	Tax.	D_{pb}	C_{EV}	C	N	a_c	α	p_V	D_s - D_l
		(km)	(10^{-6} au)	$(10^{-6} au)$		(au)			(km)
1993 FY_{12}	S	15	7.5	8.1	87	2.847	1.03 ± 0.11	0.17 ± 0.05	2.0 - 4.7
Aeolia	X	35	7.7	3.6	225	2.7415	1.0 ± 0.07	0.11 ± 0.03	1.3 - 3.3
Brangane	S	42	7.2	3.9	171	2.584	0.95 ± 0.04	0.1 ± 0.03	1.5 - 7.5
Brasilia	Х	34	13.4	15.2	548	2.855	1.0 ± 0.1	0.24 ± 0.07	1.0 - 7.0
Clarissa	С	39	3.9	3.8	179	2.404	0.95 ± 0.04	0.06 ± 0.02	1.1 - 8.9
Iannini	S	14*	5.6	2.2	129	2.644	0.97 ± 0.07	0.30 ± 0.10	0.9 - 3.7
Karin	S	40	12.1	3.1	429	2.865	0.97 ± 0.05	0.21 ± 0.06	1.8 - 10.3
König	С	37	3.3	4.4	315	2.574	0.91 ± 0.03	0.06 ± 0.01	1.4 - 5.5
Koronis(2)	S	58	11.1	2.3	235	2.869	1.09 ± 0.05	0.14 ± 0.04	1.1 - 3.6
Theobalda	С	97	10.7	9.0	349	3.179	0.95 ± 0.04	0.06 ± 0.02	2.1 - 15.2
Veritas	С	124*	21.0	12.2	1135	3.168	1.01 ± 0.04	0.07 ± 0.02	3.2 - 31.7

Table 2: The measured value of α of young asteroid families: Asteroid family fragment taxonomies are taken from Nesvorný et al. (2003); Willman et al. (2008); Harris et al. (2009); Molnar and Haegert (2009); Novaković et al. (2010); Spoto et al. (2015); Nesvorný et al. (2015). Diameters for the parent body, D_{pb} , were taken from the means of asteroid family parent bodies in Brož et al. (2013) and Durda et al. (2007) if D_{pb} was available from both sources. D_{pb} for Iannini was taken from Nesvorný et al. (2003). The D_{pb} of the Koronis(2) and Veritas families were determined with techniques from Nesvorný et al. (2015) to estimate parent body size. p_V values of asteroid family members are taken from Masiero et al. (2013) and Spoto et al. (2015). N is the number of family fragments used in the determination of a family's V-shape. D_s and D_l are the boundaries of the D of the smallest and largest fragments used to measure an asteroid family v-shape's α . the spread caused by the Yarkovsky effect (*i.e.* with $C_{EV} = 0$ and $C_{YE} > 0$ in Eq. 10) are functionally equivalent.

We have measured the V-shapes of 11 young (<100 My-old) asteroid families located within the inner, central and outer MB and we have found that all of them $\alpha \simeq 1.0$. We associate this value of α to the initial velocity V-shape's α_{EV} , concluding that the initial ejection velocity is proportional to $\frac{1}{D}$, as was already assumed, because these families are too young to have been substantially modified by the Yarkovsky effect. Our α measurements were repeated for each of the 11 families using the Monte Carlo scheme described in Section 2.3.2 and found that the 1 σ uncertainty of the trial α measurements were within ~ 5% of the mean trial α value for most of the families. Some of the families such as the Aeolia, Clarissa, Brangane, Iannini and Koronis(2) families had slightly skewed trial α distributions in the positive and negative directions.

The average value of α of the 11 family V-shapes in this study is 0.97 \pm 0.02, or within in the Student's t-distribution 99.8% confidence interval 0.95 - 0.99. Additionally, our average measurement of $\alpha \simeq 1.0$ confirms the results of laboratory and numerical experiments of asteroid disruption events showing $\alpha_{EV} \simeq 1.0$ (Fujiwara et al. 1989; Michel et al. 2001; Nesvorný and Bottke 2004). Other studies focusing on modelling the observed distribution of family fragments with disruption simulations such as for the Karin family (Nesvorný et al. 2002, 2006) or the *i* distribution of family such as for the Koronis family (Carruba et al. 2016a) also show that $\alpha \simeq 1.0$.

The α determination technique in Section 2.1 can be used to determine whether or not an asteroid family V-shape is young enough to not have been significantly altered by the Yarkovsky effect. There is indication that the value of α for Yarkovsky V-shapes, or α_{YE} , for older families whose fragments have been significantly modified by the Yarkovsky effect as described by Eq. 6 is between 0.7 - 0.9 due to possible thermal inertia dependence on asteroid size and its effect on the Yarkovsky drift rate as a function of asteroid size (Delbo et al. 2007, 2015; Bolin et al. 2017). Asteroid family V-shapes that have been significantly affected by the Yarkovsky effect will have α values as described in Eq. 6 that are closer to inside the range of 0.7 - 0.9.

In fact, the ages of some of these families have been determined by the use of alternative methods such as backwards integrating the orbits of selected bodies in the families or by modedlling the diffusion of fragments caused by chaos (Nesvorný et al. 2002, 2003; Tsiganis et al. 2007; Novaković et al. 2010; Carruba et al. 2017). By these methods, Iannini, Karin, Theobalda and Veritas all have ages between 5 and 9 Myrs independently ruling out significant modification of the Yarkovsky effect on their fragments' *a*.

We demonstrate that V-shapes in a vs D_r space created purely by the initial ejection of fragments can be separated from those that are created by a combination of the initial ejection velocity of fragments and the Yarkovsky effect using the measurement of α as generically described for asteroid family V-shapes by Eq. 6. We assume that the value of $\alpha_{YE} \sim 0.8$ as indicated as indicated by Bolin et al. (2017) for very old families which have lost memory of their initial dispersion. We find that the time-scale for α to reach α_{YE} as a result of the modification of fragments' a by the Yarkovsky effect to is on the order of ~ 20 Myrs as seen in Fig. 7. Interestingly, the backwards integration technique is unable to identify families and determine accurate family ages for families older than ~ 20 Myrs (Nesvorný et al. 2003; Radović 2017).

The V-shape identification method measuring family V-shapes' α provides a way to distinguish whether a family V-shape is caused by a combination of the initial ejection of fragments and the Yarkovsky effect, or only due to initial ejection of fragments. The measurement of asteroid family V-shape provides an additional independent evidence of the subsequent orbital evolution of asteroid family fragment due to the Yarkovsky effect after the initial placement of fragments due to the initial ejection of fragments because asteroid families old enough to have their fragments' orbits modified by the Yarkovsky will have an $\alpha < 1.0$ compared to the case where asteroid family fragments' orbits remain unmodified after their parent's disruption where their family V-shape would have $\alpha = 1.0$.

It may be possible to independently constrain the degree to which an asteroid family fragments' spread in a has been modified in part by the Yarkovsky effect relative to the spread caused by the initial ejection of fragments. Family V-shapes with a higher proportion of C_{EV} relative to C_{YE} in their total value of C may have a higher $\alpha < 1$ compared to family V-shapes with a higher proportion of C_{YE} relative to C_{EV} in their total value of C. Distinguishing the families with higher proportion of C_{EV} compared to C_{YE} requires measurements of α with small uncertainties. Using methods of removing outliers by colours and other physical data such as the method of Radović (2017) may improve the precision of α measurements independently of other methods such as the V-shape criterion of Nesvorný et al. (2015) which may bias the measurement of a V-shape's α towards the assumption of α used in the V-shape criterion before the actual measurement of α is made. Understanding more about the evolution of family fragments' a and its affect on the measurement of α may provide an independent constraint on a family's age provided the physical properties of the asteroid family fragments are known such as density and surface thermal conductivity.

Acknowledgments

We would like to thank the reviewer of our manuscript, Valerio Carruba, for providing helpful comments and suggestions for improving the quality of the text. BTB is supported by l'Ècole Doctorale Sciences Fondatementales et Appliquées, ED.SFA (ED 364) at l'Université de Nice-Sophia Antipolis. KJW was supported by the National Science Foundation, Grant 1518127. BTB would like to acknowledge James W. Westover for thought-provoking discussions on the implementation of large-scale computing resources and algorithms that were used in the completion of this work.

A. Appendix

A.1. 1993 FY₁₂

The 1993 FY₁₂ asteroid family located in the outer Main Belt was first identified by Nesvorný (2010) and consists of mostly S-type asteroids (Spoto et al. 2015). The age of the family is roughly estimated to be <200 Myrs by Brož et al. (2013) and 83 ± 28 Myrs by Spoto et al. (2015). It should be noted that ages of asteroid families by Spoto et al. (2015) are upper limits to the family age because they are computed with the assumption that $C_{EV} \simeq 0$. The V-shape identification technique was applied to 87 asteroids belonging to the 1993 FY₁₂ asteroid family defined by Nesvorný et al. (2015). Eqs. 8 and 9 are integrated using the interval $(-\infty, a_c]$ for the Dirac delta function $\delta(a_j - a)$ because the inner half of the family V-shape for 1993 FY₁₂ is more densely populated than the outer V-shape half possibly due to lack of completeness of 1993 FY₁₂ family members as seen in the bottom panel of Fig. 8. The interval [0.21, 0.49] for the Dirac delta function $\delta(D_{r,j} - D_r)$ to avoid the potential distortion of the family V-shape because of smaller fragments interacting with the 5:2 MMR at 2.81 au. Eq. 6 is truncated to 0.21 for $D_r < 0.21$ and to 0.49 for $D_r >$ 0.49. Asteroid H values were converted to D using Eq. 11 using the value of $p_V = 0.184$ typical for members of the 1993 FY₁₂ family (Spoto et al. 2015). The peak in $\frac{N_{in}^2}{N_{out}}$ at $(a_c, C, \alpha) = (2.847 \text{ au}, 8.1 \times 10^{-6} \text{ au}, \sim 0.95)$ as seen in the top panel of Fig. 8 is located in the range 2.83 au < a < 2.86 au, 6.0×10^{-6} au $< C < 1.1 \times 10^{-5}$ au and $0.8 < \alpha < 1.2$. A $dC = 1.0 \times 10^{-6}$ au was used. The technique was repeated with the 1993 FY₁₂ family defined by Spoto et al. (2015) resulting in identical results.

The V-shape identification technique was repeated in ~4,900 Monte Carlo runs where H magnitudes were randomised by the typical magnitude uncertainty of 0.25 for asteroids in the MPC catalogue (Oszkiewicz et al. 2011; Vereš et al. 2015) and their p_V was assumed to be the average value of p_V for family fragments in the 1993 FY₁₂ family fragments of 0.18 with an uncertainty of 0.04 (Spoto et al. 2015). The value of α in ~4,900 Monte Carlo trials ranges between $0.5 \leq \alpha \leq 1.5$ and is on average ~1.0 with a RMS uncertainty of 0.11 as seen in Fig. 6. The large RMS uncertainty of 0.11 is due to the low number of asteroids used to measure the family V-shape's α . The value of $\mu_{\alpha} \simeq 1.0$ and a similar value of $C = 8.1 \times 10^{-6}$ compared to $C_{EV} = 7.50 \times 10^{-6}$ calculated using Eq. 7 assuming $V_{EV} = 15 \text{ m s}^{-1}$ from Brož et al. (2013) suggests that the spread of fragments in the 1993 FY₁₂ family in a vs. D_r space is almost entirely due to the ejection velocity of the fragments with minimal modification in a due to the Yarkovsky effect.

A.2. Aeolia

The X-type Aeolia asteroid family located in the outer Main Belt was first identified by Nesvorný (2010). The age of the family is estimated to be only <100 Myrs by Brož et al. (2013) and 100 ± 18 Myrs by Spoto et al. (2015). The V-shape identification technique was applied to 225 asteroids belonging to the Aeolia asteroid family defined by Nesvorný et al. (2015). Eqs. 8 and 9 are integrated using the interval $(-\infty,a_c]$ for the Dirac delta function $\delta(a_j - a)$ because the outer half of the family V-shape for Aeolia has a less defined

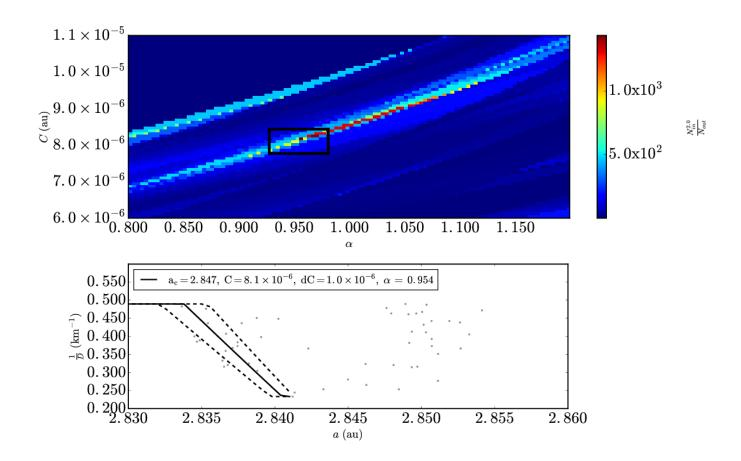


Fig. 8.— The same as Fig. 1 for 1993 FY₁₂ asteroid family data from Nesvorný et al. (2015). (Top panel) $\Delta \alpha$ is equal to 7.0×10^{-3} au and ΔC , is equal to 1.5×10^{-7} au. (Bottom Panel) $D_r(a, a_c, C \pm dC, p_V, \alpha)$ is plotted with $p_V = 0.17$. $a_c = 2.847$ au and $dC = 8.0 \times 10^{-7}$ au.

border than the inner V-shape half due to possible interlopers as seen in the bottom panel of Fig. 9. The V-shape criterion of Nesvorný et al. (2015) was not used to remove potential interlopers because it assumes a functional form of $\alpha = 1.0$ in Eq. 6 which would result in artificially trimming and biasing the family V-shape towards having an $\alpha = 1.0$. The interval [0.31, 0.78] for the Dirac delta function $\delta(D_{r,j} - D_r)$ was used to remove at higher D_r values on the inner edge of the family V-shape in the application of the V-shape identification technique. Eq. 6 is truncated to 0.31 for $D_r < 0.31$ and to 0.78 for $D_r > 0.78$. Asteroid H values were converted to D using Eq. 11 using the value of $p_V = 0.11$ typical for members of the Aeolia family (Spoto et al. 2015).

The peak in $\frac{N_{in}^2}{N_{out}}$ at $(a_c, C, \alpha) = (2.742 \text{ au}, 3.56 \times 10^{-6} \text{ au}, \sim 0.975)$ as seen in the top panel of Fig. 9 is located in the range 2.73 au < a < 2.75 au, 2.0×10^{-6} au $< C < 4.0 \times 10^{-6}$ au and $0.8 < \alpha < 1.2$. A $dC = 6.0 \times 10^{-7}$ au was used. The technique was repeated with the Aeolia family defined by Spoto et al. (2015) resulting in similar results. In addition, the Aeolia family is noted by Spoto et al. (2015) for having an asymetrical V-shape where the outer half the V-shape has a steeper slope. The a_c , C, α technique was repeated using $[a_c,\infty)$ for the Dirac delta function $\delta(a_j - a)$ resulting in a peak located at $\frac{N_{in}^2}{N_{out}}$ at $(a_c, C, \alpha) = (2.742 \text{ au}, 2.46 \times 10^{-6} \text{ au}, \sim 0.968)$. A lower value of C of 2.46 $\times 10^{-6}$ for the outer V-shape half compared to the value of C of is in 3.56 $\times 10^{-6}$ is in agreement with Spoto et al. (2015) for the outer V-shape half of the Aeolia family having a smaller value of C.

1,405 Monte Carlo runs were completed where H magnitudes were randomised by the typical magnitude uncertainty of 0.25 for asteroids in the MPC catalogue (Oszkiewicz et al. 2011; Vereš et al. 2015) and their p_V was assumed to be 0.11on average with an uncertainty of 0.03 (Spoto et al. 2015). The value of α in 1,405 Monte Carlo trials is on average ~1.0 with a RMS uncertainty of 0.07 as seen in Fig. 10. The large RMS uncertainty of 0.07 is

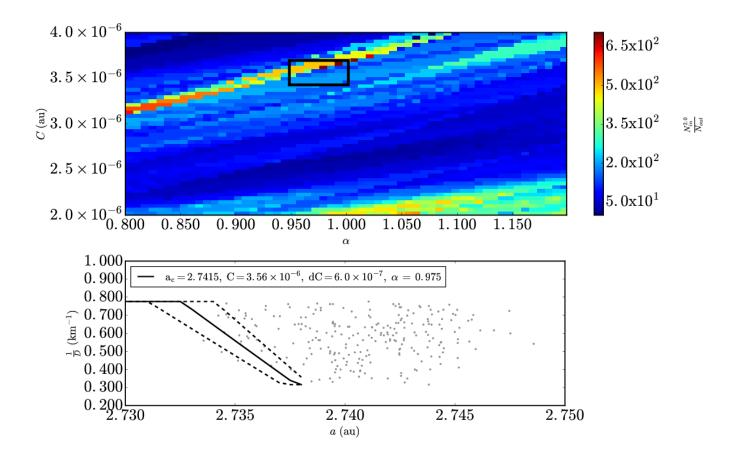


Fig. 9.— The same as Fig. 1 for Aeolia asteroid family data from Nesvorný et al. (2015). (Top panel) $\Delta \alpha$ is equal to 7.0×10^{-3} au and ΔC , is equal to 8.0×10^{-8} au. (Bottom Panel) $D_r(a, a_c, C \pm dC, p_V, \alpha)$ is plotted with $p_V = 0.11$, $a_c = 2.742$ au and $dC = 3.56 \times 10^{-6}$ au.

due to the low number of asteroids used to measure the family V-shape's α on the inner half of the family V-shape. The α distribution of Monte Carlo runs is slightly positively skewed such that the most probable value is slightly lower than the mean of ~ 1.0. The value of $\mu_{\alpha} \simeq 1.0$ and a smaller value of $C = 3.6 \times 10^{-6}$ au compared to $C_{EV} = 7.7 \times 10^{-6}$ au calculated from Eq. 7 assuming $V_{EV} = 22 \text{ m s}^{-1}$, the escape velocity from a parent body with a parent body diameter, $D_{pb} = 35 \text{ km}$ (Durda et al. 2007; Brož et al. 2013) and $\rho = 2.7 \text{ g cm}^{-3}$ typical for X-type asteroids (Carry 2012) suggests that the spread of fragments in the Aeolia family in a vs. D_r space is due to the ejection velocity of the fragments with minimal modification in a due to the Yarkovsky effect.

A.3. Brangane

The S-type Brangane asteroid family located in the central Main Belt was first identified by Nesvorný (2010). The age of the family is estimated to be 50 ± 40 Myrs by Brož et al. (2013) with a similar estimate in Spoto et al. (2015). The V-shape identification technique was applied to 171 asteroids belonging to the Brangane asteroid family defined by Nesvorný et al. (2015). Eqs. 8 and 9 are integrated using the interval $(-\infty, a_c]$ for the Dirac delta function $\delta(a_j - a)$ because the outer half of the family V-shape for Brangane has a fewer asteroids in a vs, D_r space on its outer V-shape half as seen panel of Fig. 3. The interval [0.19, 0.92] for the Dirac delta function $\delta(D_{r,j} - D_r)$ was used to cover the range of the entire inner half of the Brangane family's V-shape. Eq. 6 is truncated to 0.19 for $D_r <$ 0.19 and to 0.92 for $D_r > 0.92$. Asteroid H values were converted to D using Eq. 11 using the value of $p_V = 0.10$ typical for members of the Brangane family (Masiero et al. 2013; Spoto et al. 2015).

The peak in $\frac{N_{in}^2}{N_{out}}$ at $(a_c, C, \alpha) = (2.584 \text{ au}, 3.89 \times 10^{-6} \text{ au}, \sim 0.95)$ as seen in the top panel of Fig. 3 is located in the range 2.57 au < a < 2.60 au, 3.5×10^{-6}

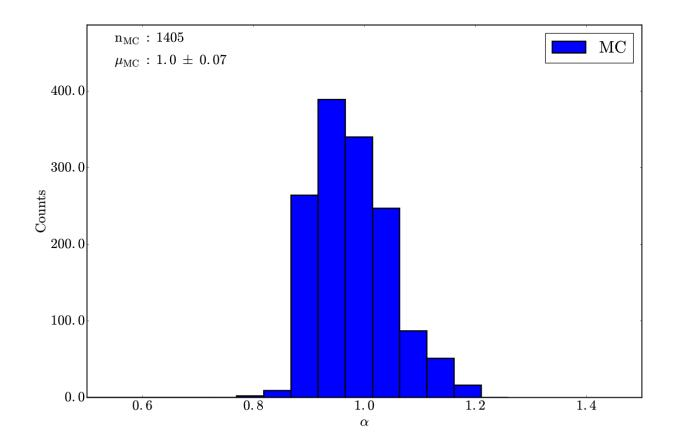


Fig. 10.— The same as Fig. 5 with \sim 1,930 trials repeating the V-shape technique for the Aeolia family. The mean of the distribution is centered at $\alpha = 1.0 \pm 0.07$ and the bin size in the histogram is 0.05.

au < C < 5.5 × 10⁻⁶ au and 0.7 < α < 1.3. A dC = 1.0 × 10⁻⁶ au was used. The technique was repeated with the Brangane family defined by Spoto et al. (2015) resulting in similar results as seen in Fig. 4. The a_c , C, α technique was repeated using $[a_c,\infty)$ for the Dirac delta function $\delta(a_j - a)$ resulting in a peak located at $\frac{N_{in}^2}{N_{out}}$ at $(a_c, C, \alpha) = (2.5835 \text{ au}, 3.05 \times 10^{-6} \text{ au}, \sim 0.985)$. A lower value of C of 3.05×10^{-6} for the outer V-shape half compared to the value of C of is in 3.83×10^{-6} is in agreement with Spoto et al. (2015) for the outer V-shape half of the Brangane family having a smaller value of C.

~1,400 Monte Carlo runs were completed where H magnitudes were randomised by the typical magnitude uncertainty of 0.25 for asteroids in the MPC catalogue (Oszkiewicz et al. 2011; Vereš et al. 2015) and their p_V was assumed to be 0.10 with an uncertainty of 0.03 (Masiero et al. 2013). The value of α in 1,400 Monte Carlo trials is on average ~0.95 with a RMS uncertainty of 0.04 as seen in Fig. 11. The α distribution of Monte Carlo runs is slightly negatively skewed such that the most probable value is slightly higher than the mean of 0.95. The value of $\mu_{\alpha} \leq 1.0$ and a smaller value of $C = 3.90 \times 10^{-6}$ au compared to $C_{EV} = 7.24 \times 10^{-6}$ au calculated from Eq. 7 assuming $V_{EV} = 23$ m s⁻¹, the escape velocity from a parent body with a parent body diameter, $D_{pb} = 42$ km (Brož et al. 2013) and $\rho = 2.3$ g cm⁻³ typical for S-type asteroids (Carry 2012) suggests that the spread of fragments in the Brangane family in a vs. D_r space is mostly due to the ejection velocity of the fragments with only moderate modification in a due to the Yarkovsky effect.

A.4. Brasilia

The X-type fragment Brasilia asteroid family first identified by Zappalà et al. located in the outer Main Belt. The M/N solar system dust band was later attributed to the formation of the family with the asteroid 293 Brasilia being an interloper in its own family

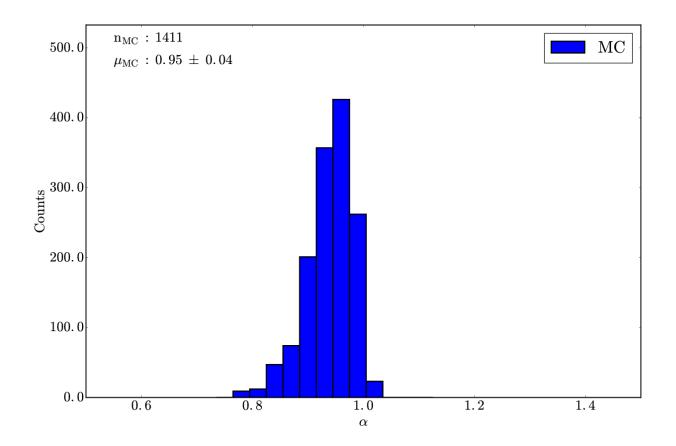


Fig. 11.— The same as Fig. 5 with \sim 1,400 trials repeating the V-shape technique for the Brangane family. The mean of the distribution is centered at $\alpha = 0.95 \pm 0.04$ and the bin size in the histogram is 0.03.

(Nesvorný et al. 2003; Brož et al. 2013). The asteroid 1521 Sejnajoki is more likely to be the largest asteroid family member in the Brasilia asteroid family, but we will use Brasilia as the name for the asteroid family. The age of the Brasilia family is estimated to be 50 ± 40 Myrs by Brož et al. (2013). The V-shape identification technique was applied to 584 asteroids belonging to the Brasilia asteroid family defined by Nesvorný et al. (2015). Eqs. 8 and 9 are integrated using the interval $[a_c,\infty)$ for the Dirac delta function $\delta(a_j - a)$ because the inner half of the family V-shape for Brasilia is clipped due to the presence of the 5:2 MMR at 2.81 au as seen in the bottom panel of Fig. 12. The interval [0.13, 0.53] for the Dirac delta function $\delta(D_{r,j} - D_r)$ was used to cover the majority of the range of the outer V-shape half while excluding possible interlopers at larger values of D_r . Eq. 6 is truncated to 0.13 for $D_r < 0.13$ and to 0.53 for $D_r > 0.53$. Asteroid H values were converted to D using Eq. 11 using the value of $p_V = 0.24$ typical for members of the Brasilia family (Masiero et al. 2013; Spoto et al. 2015).

The peak in $\frac{N_{in}^2}{N_{out}}$ at $(a_c, C, \alpha) = (2.85 \text{ au}, 1.52 \times 10^{-6} \text{ au}, \sim 1.06)$ as seen in the top panel of Fig. 12 is located in the range 2.83 au < a < 2.89 au, 5×10^{-6} au < C < 2.0 $\times 10^{-5}$ au and $0.8 < \alpha < 1.2$. A $dC = 1.3 \times 10^{-6}$ au was used. The technique was repeated with the Brasilia family defined by Spoto et al. (2015) resulting in similar results.

~1,500 Monte Carlo runs were completed where H magnitudes were randomised by the typical magnitude uncertainty of 0.25 for asteroids in the MPC catalogue (Oszkiewicz et al. 2011; Vereš et al. 2015) and their p_V was assumed to be 0.24 with an uncertainty of 0.06 (Masiero et al. 2013). The value of α in ~1,500 Monte Carlo trials is on average ~0.99 with a RMS uncertainty of 0.1 as seen in Fig. 13. The value of $\mu_{\alpha} \sim 1.0$ and a similar value of $C = 1.5 \times 10^{-5}$ au compared to $C_{EV} = 1.3 \times 10^{-5}$ au calculated from Eq. 7 assuming $V_{EV} = 22 \text{ m s}^{-1}$, the escape velocity from a parent body with a parent body diameter, $D_{pb} = 34 \text{ km}$ (Brož et al. 2013) and $\rho = 2.7 \text{ g cm}^{-3}$ typical for X-type asteroids

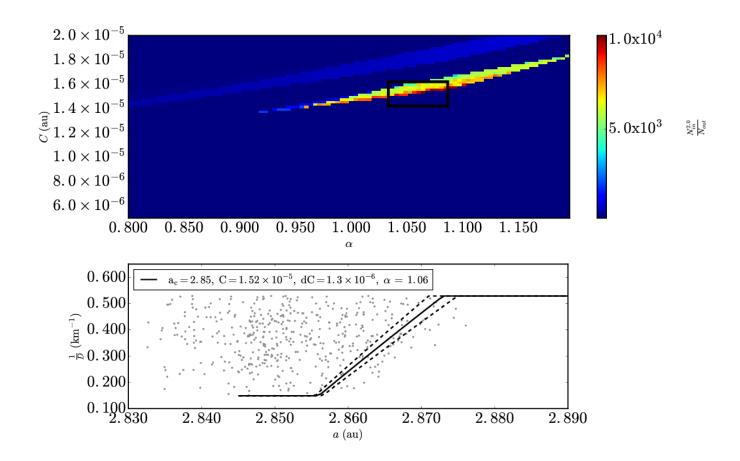


Fig. 12.— The same as Fig. 1 for Brasilia asteroid family data from Nesvorný et al. (2015). (Top panel) $\Delta \alpha$ is equal to 4.0×10^{-3} au and ΔC , is equal to 6.5×10^{-8} au. (Bottom Panel) $D_r(a, a_c, C \pm dC, p_V, \alpha)$ is plotted with $p_V = 0.24$, $a_c = 2.855$ au and $dC = 1.3 \times 10^{-6}$ au.

(Carry 2012) suggests that the spread of fragments in the Brasilia family in a vs. D_r space is mostly due to the ejection velocity of the fragments with only moderate modification in a due to the Yarkovsky effect.

A.5. Clarissa

The C complex Clarissa asteroid family located in the inner Main Belt was first identified by Nesvorný (2010). The age of the family is estimated to be < 100 Myrs by Brož et al. (2013). The V-shape identification technique was applied to 179 asteroids belonging to the Clarissa asteroid family defined by Nesvorný et al. (2015). Eqs. 8 and 9 are integrated using the interval $(-\infty, a_c]$ for the Dirac delta function $\delta(a_j - a)$ because the outer half of the family V-shape for Clarissa has a fewer asteroids in a vs, D_r space on its outer V-shape half as seen panel of Fig. 14. The interval [0.11, 0.91] for the Dirac delta function $\delta(D_{r,j} - D_r)$ was used to cover the full range of fragments in the Clarissa family inner half V-shape. Eq. 6 is truncated to 0.11 for $D_r < 0.11$ and to 0.91 for $D_r > 0.91$. Asteroid H values were converted to D using Eq. 11 using the value of $p_V = 0.06$ typical for members of the Clarissa family (Masiero et al. 2013).

The peak in $\frac{N_{in}^2}{N_{out}}$ at $(a_c, C, \alpha) = (2.404 \text{ au}, 3.84 \times 10^{-6} \text{ au}, \sim 0.94)$ as seen in the top panel of Fig. 14 is located in the range 2.38 au < a < 2.43 au, 3.0×10^{-6} au $< C < 5.0 \times 10^{-6}$ au and $0.8 < \alpha < 1.1$. A $dC = 1.25 \times 10^{-6}$ au was used.

~4,700 Monte Carlo runs were completed where H magnitudes were randomised by the typical magnitude uncertainty of 0.25 for asteroids in the MPC catalogue (Oszkiewicz et al. 2011; Vereš et al. 2015) and their p_V was assumed to be 0.06 with an uncertainty of 0.02 (Masiero et al. 2013). The value of α in ~4,700 Monte Carlo trials is on average ~0.95 with a RMS uncertainty of 0.04 as seen in Fig. 15. The α distribution of Monte Carlo runs

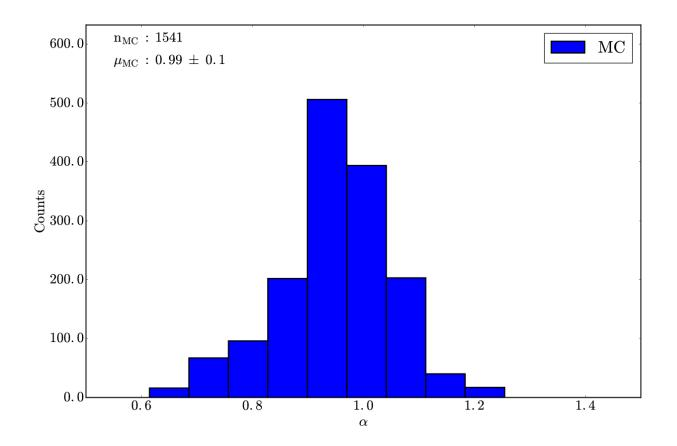


Fig. 13.— The same as Fig. 5 with $\sim 1,500$ trials repeating the V-shape technique for the Brasilia family. The mean of the distribution is centered at $\alpha \simeq 1.0 \pm 0.10$ and the bin size in the histogram is 0.07.

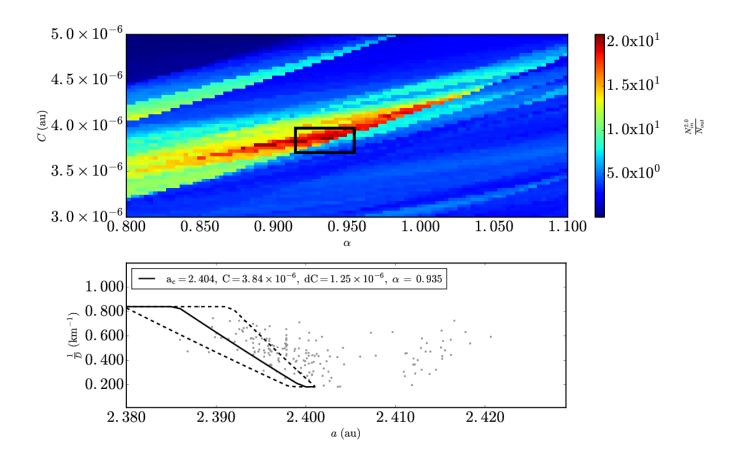


Fig. 14.— The same as Fig. 1 for Clarissa asteroid family data from Nesvorný et al. (2015). (Top panel) $\Delta \alpha$ is equal to 3.0×10^{-3} au and ΔC , is equal to 3.5×10^{-8} au. (Bottom Panel) $D_r(a, a_c, C \pm dC, p_V, \alpha)$ is plotted with $p_V = 0.06$, $a_c = 2.404$ au and $dC = 1.25 \times 10^{-6}$ au.

is slightly negatively skewed such that the most probable value is slightly higher than the mean of 0.95. The value of $\mu_{\alpha} \leq 1.0$ and a similar value of $C = 3.84 \times 10^{-6}$ au compared to $C_{EV} = 3.91 \times 10^{-6}$ au calculated from Eq. 7 assuming $V_{EV} = 17 \text{ m s}^{-1}$, the escape velocity from a parent body with a parent body diameter, $D_{pb} = 39 \text{ km}$ (Brož et al. 2013) and $\rho = 1.4 \text{ g cm}^{-3}$ typical for C-type asteroids (Carry 2012) suggests that the spread of fragments in the Clarissa family in *a* vs. D_r space is mostly due to the ejection velocity of the fragments with only moderate modification in *a* due to the Yarkovsky effect.

A.6. Iannini

The S-type Iannini asteroid family located in the central Main Belt and the presence of the J/K solar system dust band is attributed to the formation of the family (Nesvorný et al. 2003; Willman et al. 2008). The age of the Iannini family is estimated to be 5±5 Myrs by Brož et al. (2013). The V-shape identification technique was applied to 584 asteroids belonging to the Iannini asteroid family defined by Nesvorný et al. (2015). Eqs. 8 and 9 are integrated using the interval $(-\infty,\infty)$ for the Dirac delta function $\delta(a_j - a)$ and the interval [0.4, 1.5] is used for the Dirac delta function $\delta(D_{r,j} - D_r)$ to contain fragments defining the border of the Iannini family V-shape. Eq. 6 is truncated to 0.4 for $D_r < 0.4$ and to 1.5 for $D_r > 1.5$. Asteroid H values were converted to D using Eq. 11 using the value of $p_V = 0.32$ typical for members of the Iannini family (Masiero et al. 2013).

The technique was repeated with the Iannini family defined by Spoto et al. (2015). The Iannini family defined by Spoto et al. (2015) differs from the definition of the Iannini family by Nesvorný et al. (2015) by using the asteroid Nele as the largest fragment in the family. If the 17 km diameter asteroid Nele is considered to be the largest remaining fragment of the Iannini family, the family V-shape is slightly asymmetric Spoto et al. (2015). Regardless of the potential asymmetric V-shape of the Iannini/Nele family, the V-shape has a symmetrical

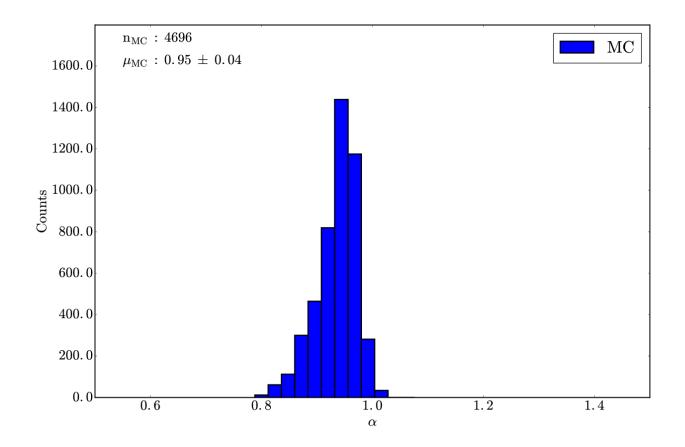


Fig. 15.— The same as Fig. 5 with $\sim 4,700$ trials repeating the V-shape technique for the Clarissa family. The mean of the distribution is centered at $\alpha = 0.95 \pm 0.04$ and the bin size in the histogram is 0.07.

shape in both Spoto et al. (2015) and Nesvorný et al. (2015) definitions of the Iannini family in the interval $0.4 \leq D_r \leq 1.5$. This interval does not include asteroids Iannini and Nele which have D_r equal to 0.2 km^{-1} and 0.06 km^{-1} respectively, and the results of the a_c , Cand α determination technique are similar when applied to both catalogues. An alternative explanation to the membership of Nele to the Iannini family is that it is an interloper because of how far it is offset from the apex of the main family V-shape (Nesvorný et al. 2015).

The peak in $\frac{N_{in}^2}{N_{out}}$ at $(a_c, C, \alpha) = (2.64 \text{ au}, 2.1 \times 10^{-6} \text{ au}, \sim 0.95)$ as seen in the top panel of Fig. 16 is located in the range 2.637 au < a < 2.65 au, 0.5×10^{-6} au $< C < 3.5 \times 10^{-6}$ au and $0.7 < \alpha < 1.3$. A $dC = 6.0 \times 10^{-7}$ au was used. The technique was repeated with the Iannini family defined by Spoto et al. (2015) resulting in similar results.

~1,400 Monte Carlo runs were completed where H magnitudes were randomised by the typical magnitude uncertainty of 0.25 for asteroids in the MPC catalogue (Oszkiewicz et al. 2011; Vereš et al. 2015) and their p_V was assumed to be 0.32 with an uncertainty of 0.1 (Masiero et al. 2013). The value of α in ~1,600 Monte Carlo trials ranges between 0.5 $\lesssim \alpha \lesssim 1.5$ and is on average ~0.97 with a RMS uncertainty of 0.07 as seen in Fig. 17. The α distribution of Monte Carlo runs is slightly positively skewed such that the most probable value is slightly lower than the mean of 0.97. The value of $\mu_{\alpha} \sim 1.0$ and a smaller value of $C = 2.1 \times 10^{-6}$ au compared to $C_{EV} = 3.3 \times 10^{-6}$ au calculated from Eq. 7 assuming $V_{EV} = \sim 5.6 \text{ m s}^{-1}$, the escape velocity from a parent body with a parent body diameter, $D_{pb} = 10 \text{ km}$ (Nesvorný et al. 2015) and $\rho = 2.3 \text{ g cm}^{-3}$ typical for S-type asteroids (Carry 2012) suggests that the spread of fragments in the Iannini family in a vs. D_r space is mostly due to the ejection velocity of the fragments with only moderate modification in a due to the Yarkovsky effect. This conclusion is strengthened if Nele is considered to be the largest remnant asteroid of the Iannini family increasing D_{pb} to 22 km which increases

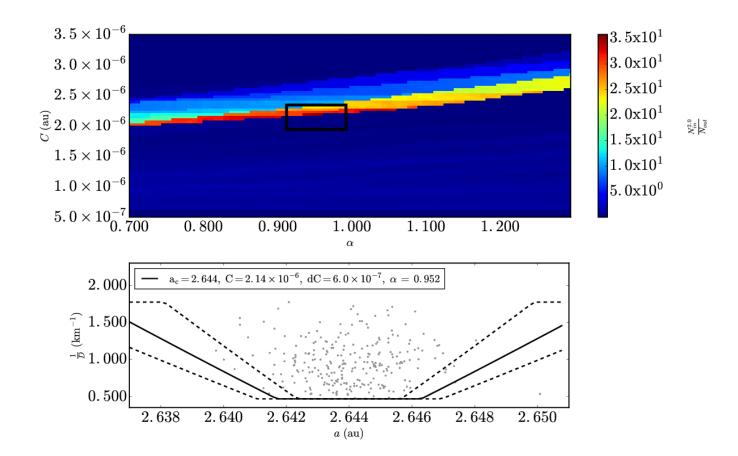


Fig. 16.— The same as Fig. 1 for Iannini asteroid family data from Nesvorný et al. (2015). (Top panel) $\Delta \alpha$ is equal to 7.0×10^{-3} au and ΔC , is equal to 4.0×10^{-8} au. (Bottom Panel) $D_r(a, a_c, C \pm dC, p_V, \alpha)$ is plotted with $p_V = 0.36$, $a_c = 2.644$ au and $dC = 6.0 \ge 10^{-7}$ au.

 C_{EV} to 7.3 $\times 10^{-6}$ au, now more than three times larger than the measured value of $C = 2.1 \times 10^{-6}$ au for the family V-shape.

A.7. Karin

The Karin asteroid family located in the outer Main Belt has an initial ejection velocity field that scales with $\alpha_{EV} = 1.0$ (Nesvorný et al. 2002, 2006) and is known to contain S-type asteroids (Molnar and Haegert 2009; Harris et al. 2009). The age of the Karin family is estimated to be 5.75 ± 0.01 Myrs by Carruba et al. (2016b). The V-shape identification technique was applied to 429 asteroids belonging to the Karin asteroid family defined by Nesvorný et al. (2015). Eqs. 8 and 9 are integrated using the interval $(-\infty,\infty)$ for the Dirac delta function $\delta(a_j - a)$ and the interval [0.2, 1.1] is used for the Dirac delta function $\delta(D_{r,j} - D_r)$ to contain fragments on the border of the Karin family V-shape. Eq. 6 is truncated to 0.2 for $D_r < 0.2$ and to 1.1 for $D_r > 1.1$ as seen in the bottom panel of Fig. 2. Asteroid H values were converted to D using Eq. 11 using the value of $p_V = 0.21$ typical for members of the Karin family (Harris et al. 2009).

The peak in $\frac{N_{in}^2}{N_{out}}$ at $(a_c, C, \alpha) = (2.86 \text{ au}, 3.1 \times 10^{-6} \text{ au}, \sim 1.05)$ as seen in the top panel of Fig. 2 is located in the range 2.850 au < a < 2.875 au, 2.0×10^{-6} au $< C < 5.5 \times 10^{-6}$ au and $0.7 < \alpha < 1.3$. A $dC = 2.0 \times 10^{-6}$ au was used.

~1,200 Monte Carlo runs were completed where H magnitudes were randomised by the typical magnitude uncertainty of 0.25 for asteroids in the MPC catalogue (Oszkiewicz et al. 2011; Vereš et al. 2015) and their p_V was assumed to be 0.21 with an uncertainty of 0.06 (Harris et al. 2009). The value of α in ~1,200 Monte Carlo trials is on average ~0.97 with a RMS uncertainty of 0.05 as seen in Fig. 5. The value of $\mu_{\alpha} \sim 1.0$ and a smaller value of $C = 3.1 \times 10^{-6}$ au compared to $C_{EV} = 12.1 \times 10^{-6}$ au calculated from Eq. 7 assuming

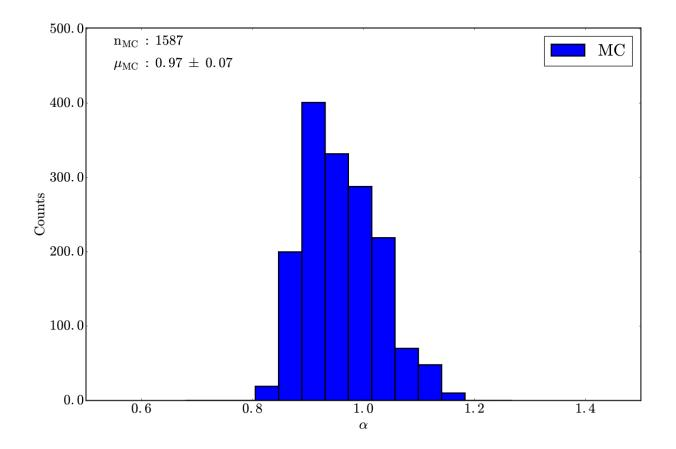


Fig. 17.— The same as Fig. 5 with $\sim 1,600$ trials repeating the V-shape technique for the Iannini family. The mean of the distribution is centered at $\alpha = 0.97 \pm 0.07$ and the bin size in the histogram is 0.042.

 $V_{EV} = \sim 22.5 \text{ m s}^{-1}$, the escape velocity from a parent body with a parent body diameter, $D_{pb} = 40 \text{ km}$ (Durda et al. 2007) and $\rho = 2.3 \text{ g cm}^{-3}$ typical for S-type asteroids (Carry 2012) suggests that the spread of fragments in the Karin family in *a* vs. D_r space is mostly due to the ejection velocity of the fragments with only moderate modification in *a* due to the Yarkovsky effect. This is in agreement with the results of Carruba et al. (2016b) which found that the smallest fragments in the Karin family only drifted $\sim 10^{-3}$ au over the lifetime of the family making only $\sim 10^{-7}$ au of a difference in the value of the family V-shapes' *C* value.

A.8. König

The König asteroid family located in the central Main Belt its formation is attributed to the G/H solar system dust band (Nesvorný et al. 2003) and is known to contain C-type asteroids (Brož et al. 2013). The age of the König family is estimated to be between 50 - 100 Myrs (Spoto et al. 2015). The V-shape identification technique was applied to 315 asteroids belonging to the König asteroid family defined by Nesvorný et al. (2015). Eqs. 8 and 9 are integrated using the interval $(-\infty,\infty)$ for the Dirac delta function $\delta(a_j - a)$ and the interval [0.18, 0.7] is used for the Dirac delta function $\delta(D_{r,j} - D_r)$ to contain fragments on the border of the König family V-shape as seen in the bottom panel of Fig. 18. Eq. 6 is truncated to 0.18 for $D_r < 0.18$ and to 0.7 for $D_r > 0.7$. Asteroid H values were converted to D using Eq. 11 using the value of $p_V = 0.06$ typical for members of the König family (Spoto et al. 2015).

The peak in $\frac{N_{in}^2}{N_{out}}$ at $(a_c, C, \alpha) = (2.57 \text{ au}, 4.4 \times 10^{-6} \text{ au}, \sim 0.96)$ as seen in the top panel of Fig. 18 is located in the range 2.55 au < a < 2.60 au, 3.0×10^{-6} au $< C < 9.0 \times 10^{-6}$ au and $0.7 < \alpha < 1.3$. A $dC = 8.0 \times 10^{-7}$ au was used. The technique was repeated with the König family defined by Spoto et al. (2015) resulting in similar results.

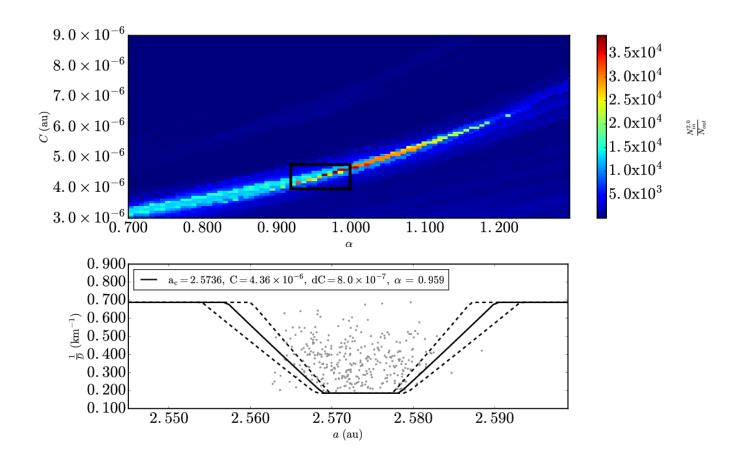


Fig. 18.— The same as Fig. 1 for König asteroid family data from Nesvorný et al. (2015). (Top panel) $\Delta \alpha$ is equal to 7.0×10^{-3} au and ΔC , is equal to 8.0×10^{-8} au. (Bottom Panel) $D_r(a, a_c, C \pm dC, p_V, \alpha)$ is plotted with $p_V = 0.06$, $a_c = 2.574$ au and $dC = 8.0 \times 10^{-7}$ au.

~1,600 Monte Carlo runs were completed where H magnitudes were randomised by the typical magnitude uncertainty of 0.25 for asteroids in the MPC catalogue (Oszkiewicz et al. 2011; Vereš et al. 2015) and their p_V was assumed to be 0.06 with an uncertainty of 0.02 (Spoto et al. 2015). The value of α in ~1,600 Monte Carlo trials is on average ~0.92 with a RMS uncertainty of 0.03 as seen in Fig. 19. The value of $\mu_{\alpha} \sim 0.92$ and a similar value of $C = 4.4 \times 10^{-6}$ au compared to $C_{EV} = 3.3 \times 10^{-6}$ au calculated from Eq. 7 assuming $V_{EV} = \sim 14.6 \text{ m s}^{-1}$, the escape velocity from a parent body with a parent body diameter, $D_{pb} = 33 \text{ km}$ (Brož et al. 2013) and $\rho = 1.4 \text{ g cm}^{-3}$ typical for C-type asteroids (Carry 2012) suggests that the spread of fragments in the König family in a vs. D_r space is mostly due to the ejection velocity of the fragments with only moderate modification in adue to the Yarkovsky effect.

A.9. Koronis(2)

The S-type Koronis(2) asteroid family located in the outer Main Belt was first identified by Molnar and Haegert (2009). The age of the family is estimated to be only 15 ± 5 Myrs by Molnar and Haegert (2009) and Brož et al. (2013). The V-shape identification technique was applied to 235 asteroids belonging to the Koronis(2) asteroid family defined by Nesvorný et al. (2015). Eqs. 8 and 9 are integrated using the interval $(-\infty, a_c]$ for the Dirac delta function $\delta(a_j - a)$ because of the location of possible interlopers in the outer half of the family V-shape for Koronis(2) (see bottom panel of Fig. 20). The interval [0.28, 0.89] for the Dirac delta function $\delta(D_{r,j} - D_r)$ was used to mitigate the presence of potential interlopers in the inner half of the Koronis(2) family V-shape during the application of the V-shape identification technique. Eq. 6 is truncated to 0.28 for $D_r < 0.28$ and to 0.89 for $D_r > 0.89$. Asteroid H values were converted to D using Eq. 11 using the value of $p_V =$ 0.14 typical for members of the Koronis(2) family (Masiero et al. 2013).

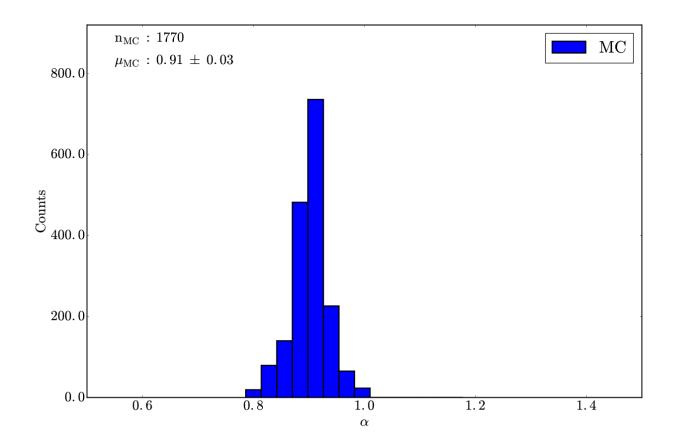


Fig. 19.— The same as Fig. 5 with $\sim 1,700$ trials repeating the V-shape technique for the König family. The mean of the distribution is centered at $\alpha = 0.92 \pm 0.03$ and the bin size in the histogram is 0.03.

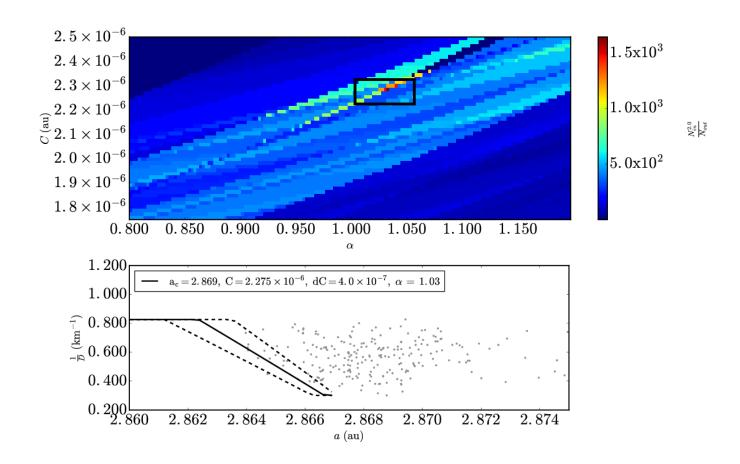


Fig. 20.— The same as Fig. 1 for Koronis(2) asteroid family data from Nesvorný et al. (2015). (Top panel) $\Delta \alpha$ is equal to 2.5×10^{-3} au and ΔC , is equal to 1.5×10^{-8} au. (Bottom Panel) $D_r(a, a_c, C \pm dC, p_V, \alpha)$ is plotted with $p_V = 0.14$, $a_c = 2.87$ au and $dC = 4.0 \ge 10^{-7}$ au.

The peak in $\frac{N_{in}^2}{N_{out}}$ at $(a_c, C, \alpha) = (2.869 \text{ au}, 2.3 \times 10^{-6} \text{ au}, \sim 1.06)$ as seen in the top panel of Fig. 20 is located in the range 2.86 au < a < 2.88 au, 1.8×10^{-6} au $< C < 2.5 \times 10^{-6}$ au and $0.8 < \alpha < 1.2$. A $dC = 4.0 \times 10^{-7}$ au was used.

~5,000 Monte Carlo runs were completed where H magnitudes were randomised by the typical magnitude uncertainty of 0.25 for asteroids in the MPC catalogue (Oszkiewicz et al. 2011; Vereš et al. 2015) and their p_V was assumed to be 0.14 with an uncertainty of 0.04 (Spoto et al. 2015). The value of α in ~5,000 Monte Carlo trials is on average ~1.1 with a RMS uncertainty of 0.05 as seen in Fig. 21. The α distribution of Monte Carlo runs is slightly negatively skewed such that the most probable value is slightly higher than the mean of ~ 1.1. The value of $\mu_{\alpha} \simeq 1.1$ and a smaller value of $C = 2.3 \times 10^{-6}$ au compared to $C_{EV} = 1.1 \times 10^{-5}$ au calculated from Eq. 7 assuming $V_{EV} \simeq 20$ m s⁻¹, the escape velocity from a parent body with a parent body diameter, $D_{pb} = 35$ km (Nesvorný et al. 2015) and $\rho = 2.3$ g cm⁻³ typical for S-type asteroids (Carry 2012) suggests that the spread of fragments in the Koronis(2) family in a vs. D_r space is due almost entirely to the ejection velocity of the fragments.

A.10. Theobalda

The 7 ± 2 Myrs old C-type Theobalda asteroid family located in the outer Main Belt was first identified by Novaković et al. (2010). The V-shape identification technique was applied to 97 asteroids belonging to the Theobalda asteroid family defined by Nesvorný et al. (2015). Eqs. 8 and 9 are integrated using the interval $[a_c,\infty)$ for the Dirac delta function $\delta(a_j - a)$ because the inner half of the family V-shape for Theobalda is affected by several secular resonances as seen Fig. 22 (Novaković et al. 2010). The interval [0.06, 0.47]for the Dirac delta function $\delta(D_{r,j} - D_r)$ was used to include asteroids on the outer V-shape border of the Theobalda family. Eq. 6 is truncated to 0.06 for $D_r < 0.06$ and to 0.44 for D_r

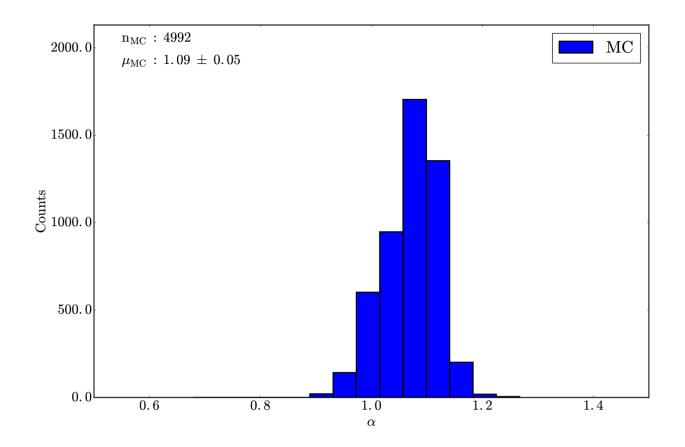


Fig. 21.— The same as Fig. 5 with \sim 5,000 trials repeating the V-shape technique for the Koronis(2) family. The mean of the distribution is centered at $\alpha = 1.09 \pm 0.05$ and the bin size in the histogram is 0.04.

> 0.44. Asteroid H values were converted to D using Eq. 11 using the value of $p_V = 0.06$ typical for members of the Theobalda family (Masiero et al. 2013).

The peak in $\frac{N_{in}^2}{N_{out}}$ at $(a_c, C, \alpha) = (3.18 \text{ au}, 8.9 \times 10^{-6} \text{ au}, \sim 0.93)$ as seen in the top panel of Fig. 22 is located in the range 3.16 au < a < 3.21 au, 8.0×10^{-6} au $< C < 1.2 \times 10^{-5}$ au and $0.85 < \alpha < 1.05$. A $dC = 8.0 \times 10^{-7}$ au was used.

4,830 Monte Carlo runs were completed where H magnitudes were randomised by the typical magnitude uncertainty of 0.25 for asteroids in the MPC catalogue (Oszkiewicz et al. 2011; Vereš et al. 2015) and their p_V was assumed to be 0.06 with an uncertainty of 0.02 (Spoto et al. 2015). The value of α in 5,200 Monte Carlo trials is on average ~0.95 with a RMS uncertainty of 0.04 as seen in Fig. 23. The value of $\mu_{\alpha} \simeq 0.95$ and a smaller value of $C = 8.9 \times 10^{-6}$ au compared to $C_{EV} = 1.1 \times 10^{-5}$ au calculated from Eq. 7 assuming $V_{EV} \simeq 20 \text{ m s}^{-1}$, the escape velocity from a parent body with a parent body diameter, $D_{pb} = 74 \text{ km}$ (Nesvorný et al. 2015) and $\rho = 1.4 \text{ g cm}^{-3}$ typical for C-type asteroids (Carry 2012) suggests that the spread of fragments in the Theobalda family in a vs. D_r space is due almost entirely to the ejection velocity of the fragments.

A.11. Veritas

The Veritas family located in the outer MB and its formation is attributed to the γ Infrared Astronomical Satellite dust band (Nesvorný et al. 2003). The C-type family was first identified by Zappalà et al. (1990) and early studies proposed its age to be < 100 Myrs old (Milani and Farinella 1994; Knežević and Pavlović 2002). Subsequent studies further constrained its age to 8.7 ± 1.7 Myrs (Nesvorný et al. 2003; Tsiganis et al. 2007; Carruba et al. 2017). The V-shape identification technique was applied to 1135 asteroids belonging to the Veritas asteroid family defined by Nesvorný et al. (2015). Eqs. 8 and 9 are integrated

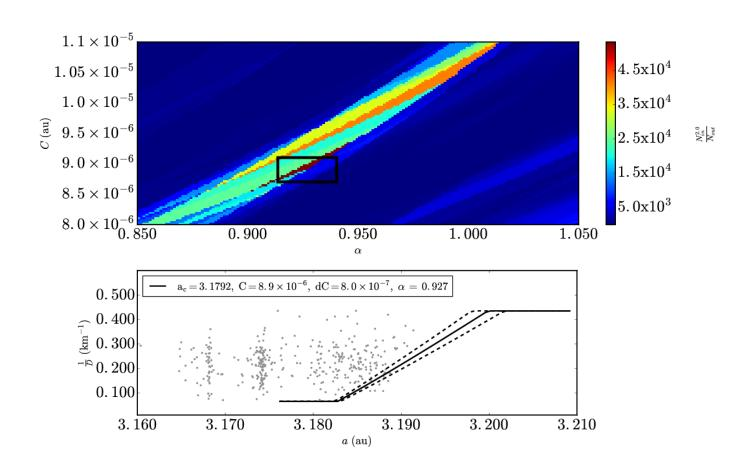


Fig. 22.— The same as Fig. 1 for Theobalda asteroid family data from Nesvorný et al. (2015). (Top panel) $\Delta \alpha$ is equal to 1.3×10^{-3} au and ΔC , is equal to 3.0×10^{-8} au. (Bottom Panel) $D_r(a, a_c, C \pm dC, p_V, \alpha)$ is plotted with $p_V = 0.06$, $a_c = 3.18$ au and $dC = 8.0 \ge 10^{-7}$ au.

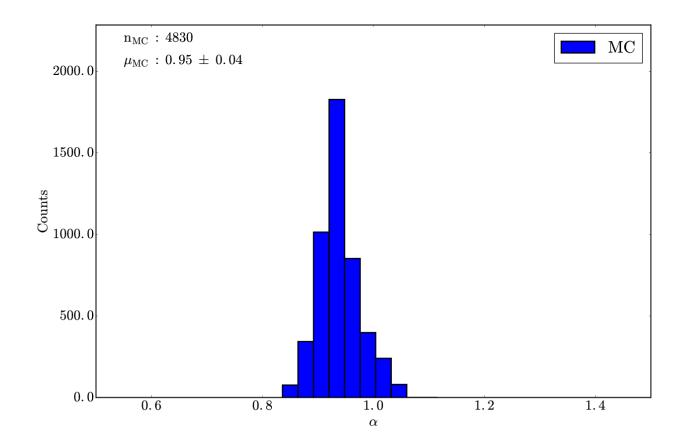


Fig. 23.— The same as Fig. 5 with $\sim 4,800$ trials repeating the V-shape technique for the Theobalda family. The mean of the distribution is centered at $\alpha = 0.95 \pm 0.04$ and the bin size in the histogram is 0.03.

using the interval $(-\infty, a_c]$ for the Dirac delta function $\delta(a_j - a)$ because the outer half and centere of the family V-shape for Veritas is affected by several secular resonances as seen Fig. 24 (Novaković et al. 2010). The interval [0.03, 0.51] for the Dirac delta function $\delta(D_{r,j} - D_r)$ was used to remove interlopers in the inner V-shape half of the Veritas family during the application of the V-shape identification technique. Eq. 6 is truncated to 0.03 for $D_r < 0.03$ and to 0.51 for $D_r > 0.51$. Asteroid H values were converted to D using Eq. 11 using the value of $p_V = 0.07$ typical for members of the Veritas family (Masiero et al. 2013).

The peak in $\frac{N_{in}^2}{N_{out}}$ at $(a_c, C, \alpha) = (3.17 \text{ au}, 1.22 \times 10^{-5} \text{ au}, 1.08)$ as seen in the top panel of Fig. 24 is located in the range 3.145 au < a < 3.190 au, 1.0×10^{-5} au $< C < 2.0 \times 10^{-5}$ au and $0.80 < \alpha < 1.3$. A $dC = 2.5 \times 10^{-6}$ au was used.

~5,350 Monte Carlo runs were completed where H magnitudes were randomised by the typical magnitude uncertainty of 0.25 for asteroids in the MPC catalogue (Oszkiewicz et al. 2011; Vereš et al. 2015) and their p_V was assumed to be 0.07 with an uncertainty of 0.02 (Spoto et al. 2015). The value of α in ~5,350 Monte Carlo trials is on average ~1.01 with a RMS uncertainty of 0.04 as seen in Fig. 25. The value of $\mu_{\alpha} \simeq 1.01$ and a smaller value of $C = 1.22 \times 10^{-5}$ au compared to $C_{EV} = 2.1 \times 10^{-5}$ au calculated from Eq. 7 assuming $V_{EV} \simeq 20 \text{ m s}^{-1}$, the escape velocity from a parent body with a parent body diameter, $D_{pb} = 124 \text{ km}$ (Nesvorný et al. 2015) and $\rho = 1.4 \text{ g cm}^{-3}$ typical for C-type asteroids (Carry 2012) suggests that the spread of fragments in the Veritas family in avs. D_r space is due almost entirely to the ejection velocity of the fragments. The D_{pb} we use may be wrong because it includes asteroid Veritas as a fragment with a diameter of ~100 km because Veritas may be an interloper in its own family as indicated by impact modedlling (Michel et al. 2011).

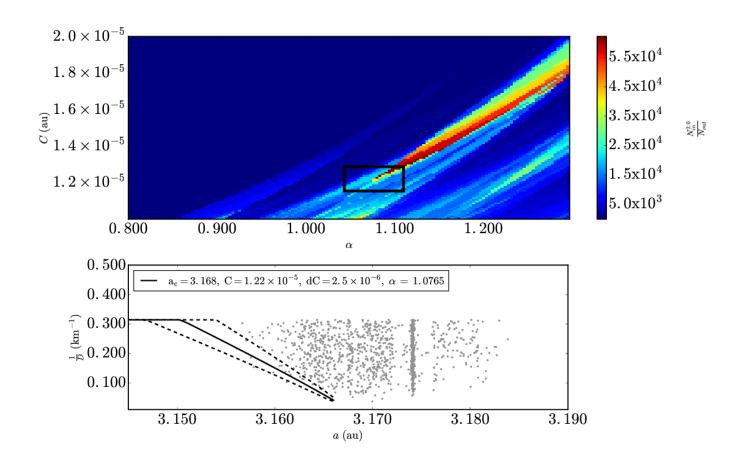


Fig. 24.— The same as Fig. 1 for Karin asteroid family data from Nesvorný et al. (2015). (Top panel) $\Delta \alpha$ is equal to 3.5×10^{-3} au and ΔC , is equal to 1.0×10^{-7} au. (Bottom Panel) $D_r(a, a_c, C \pm dC, p_V, \alpha)$ is plotted with $p_V = 0.07$, $a_c = 3.17$ au and $dC = 2.5 \times 10^{-6}$ au.

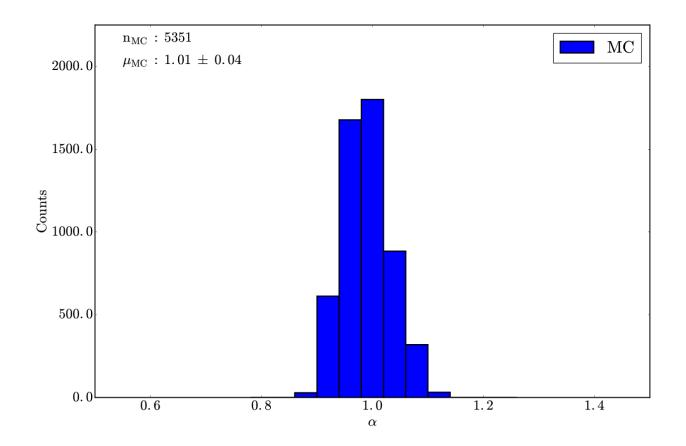


Fig. 25.— The same as Fig. 5 with \sim 5,400 trials repeating the V-shape technique for the Veritas family. The mean of the distribution is centered at $\alpha = 1.01 \pm 0.04$ and the bin size in the histogram is 0.04.

REFERENCES

- Bolin, B. T., Delbo, M., Morbidelli, A., Walsh, K. J., 2017. Yarkovsky V-shape identification of asteroid families. Icarus 282, 290–312.
- Bolin, B. T., Walsh, K. J., Morbidelli, A., Delbo, M., 2017. Size-dependent modification of asteroid family Yarkovsky V-shapes. submitted to Astronomy and Astrophysics.
- Bottke, W. F., Vokrouhlický, D., Brož, M., Nesvorný, D., Morbidelli, A., 2001. Dynamical Spreading of Asteroid Families by the Yarkovsky Effect. Science 294, 1693–1696.
- Bottke, W. F., Vokrouhlický, D., Nesvorný, D., 2007. An asteroid breakup 160Myr ago as the probable source of the K/T impactor. Nature 449, 48–53.
- Bottke, W. F., Jr., Vokrouhlický, D., Rubincam, D. P., Nesvorný, D., 2006. The Yarkovsky and Yorp Effects: Implications for Asteroid Dynamics. Annual Review of Earth and Planetary Sciences 34, 157–191.
- Bowell, E., Hapke, B., Domingue, D., Lumme, K., Peltoniemi, J., Harris, A., 1988. Application of Photometric Models to Asteroids. Asteroids II, 399–433.
- Brož, M., Morbidelli, A., Bottke, W. F., Rozehnal, J., Vokrouhlický, D., Nesvorný, D., 2013. Constraining the cometary flux through the asteroid belt during the late heavy bombardment. A&A 551, A117.
- Carruba, V., Morbidelli, A., 2011. On the first ν_6 anti-aligned librating asteroid family of Tina. MNRAS 412, 2040–2051.
- Carruba, V., Nesvorný, D., 2016. Constraints on the original ejection velocity fields of asteroid families. MNRAS 457, 1332–1338.
- Carruba, V., Nesvorný, D., Aljbaae, S., 2016. Characterizing the original ejection velocity field of the Koronis family. Icarus 271, 57–66.

- Carruba, V., Nesvorný, D., Vokrouhlický, D., 2016. Detection of the YORP Effect for Small Asteroids in the Karin Cluster. AJ 151, 164.
- Carruba, V., Vokrouhlický, D., Nesvorný, D., 2017. Detection of the Yarkovsky effect for C-type asteroids in the Veritas family. MNRAS 469, 4400–4413.
- Carry, B., 2012. Density of asteroids. Planet. Space Sci. 73, 98–118.
- Cellino, A., Bus, S. J., Doressoundiram, A., Lazzaro, D., 2002. Spectroscopic Properties of Asteroid Families. Asteroids III, 633–643.
- Cellino, A., Michel, P., Tanga, P., Zappalà, V., Paolicchi, P., Dell'Oro, A., 1999. The Velocity-Size Relationship for Members of Asteroid Families and Implications for the Physics of Catastrophic Collisions. Icarus 141, 79–95.
- de León, J., Pinilla-Alonso, N., Delbo, M., Campins, H., Cabrera-Lavers, A., Tanga, P.,
 Cellino, A., Bendjoya, P., Gayon-Markt, J., Licandro, J., Lorenzi, V., Morate, D.,
 Walsh, K. J., DeMeo, F., Landsman, Z., Alí-Lagoa, V., 2016. Visible spectroscopy of
 the Polana-Eulalia family complex: Spectral homogeneity. Icarus 266, 57–75.
- Delbo, M., dell'Oro, A., Harris, A. W., Mottola, S., Mueller, M., 2007. Thermal inertia of near-Earth asteroids and implications for the magnitude of the Yarkovsky effect. Icarus 190, 236–249.
- Delbo, M., Mueller, M., Emery, J. P., Rozitis, B., Capria, M. T., 2015. Asteroid Thermophysical Modeling. Asteroids IV, 107–128.
- Delbo, M., Walsh, K. J., Bolin, B. T., Avdellidou, C., Morbidelli, A., 2017. Identification of a primordial asteroid family constrains the original planetesimal population. Science.

- Durda, D. D., Bottke, W. F., Enke, B. L., Merline, W. J., Asphaug, E., Richardson, D. C., Leinhardt, Z. M., 2004. The formation of asteroid satellites in large impacts: results from numerical simulations. Icarus 170, 243–257.
- Durda, D. D., Bottke, W. F., Nesvorný, D., Enke, B. L., Merline, W. J., Asphaug, E., Richardson, D. C., 2007. Size-frequency distributions of fragments from SPH/ N-body simulations of asteroid impacts: Comparison with observed asteroid families. Icarus 186, 498–516.
- Fujiwara, A., Cerroni, P., Davis, D., Ryan, E., di Martino, M., 1989. Experiments and scaling laws for catastrophic collisions. In: Binzel, R. P., Gehrels, T., Matthews, M. S. (Eds.), Asteroids II, pp. 240–265.
- Harris, A. W., Lagerros, J. S. V., 2002. Asteroids in the Thermal Infrared. Asteroids III, 205–218.
- Harris, A. W., Mueller, M., Lisse, C. M., Cheng, A. F., 2009. A survey of Karin cluster asteroids with the Spitzer Space Telescope. Icarus 199, 86–96.
- Hirayama, K., 1918. Groups of asteroids probably of common origin. AJ 31, 185–188.
- Jedicke, R., Larsen, J., Spahr, T., 2002. Observational Selection Effects in Asteroid Surveys. Asteroids III, 71–87.
- Jedicke, R., Metcalfe, T. S. Icarus.
- Knežević, Z., Milani, A., 2003. Proper element catalogs and asteroid families. A&A 403, 1165–1173.
- Knežević, Z., Pavlović, R., 2002. Young Age for the Veritas Asteroid Family Confirmed? Earth Moon and Planets 88, 155–166.

- Levison, H. F., Duncan, M. J., 1994. The long-term dynamical behavior of short-period comets. Icarus 108, 18–36.
- Masiero, J. R., Mainzer, A. K., Bauer, J. M., Grav, T., Nugent, C. R., Stevenson, R., 2013. Asteroid Family Identification Using the Hierarchical Clustering Method and WISE/NEOWISE Physical Properties. ApJ 770, 7.
- Masiero, J. R., Mainzer, A. K., Grav, T., Bauer, J. M., Jedicke, R., 2012. Revising the Age for the Baptistina Asteroid Family Using WISE/NEOWISE Data. ApJ 759, 14.
- Michel, P., Benz, W., Richardson, D. C., 2004. Catastrophic disruption of pre-shattered parent bodies. Icarus 168, 420–432.
- Michel, P., Benz, W., Tanga, P., Richardson, D. C., 2001. Collisions and Gravitational Reaccumulation: Forming Asteroid Families and Satellites. Science 294, 1696–1700.
- Michel, P., Jutzi, M., Richardson, D. C., Benz, W., 2011. The Asteroid Veritas: An intruder in a family named after it? Icarus 211, 535–545.
- Michel, P., Richardson, D. C., Durda, D. D., Jutzi, M., Asphaug, E., 2015. Collisional Formation and Modeling of Asteroid Families. Asteroids IV, 341–354.
- Milani, A., Cellino, A., Knezević, Z., Novaković, B., Spoto, F., Paolicchi, P., 2014. Asteroid families classification: Exploiting very large datasets. Icarus 239, 46–73.
- Milani, A., Farinella, P., 1994. The age of the Veritas asteroid family deduced by chaotic chronology. Nature 370, 40–42.
- Molnar, L. A., Haegert, M. J., 2009. Details of Recent Collisions of Asteroids 832 Karin and 158 Koronis. In: AAS/Division for Planetary Sciences Meeting Abstracts #41, Volume 41 of AAS/Division for Planetary Sciences Meeting Abstracts, pp. 27.05.

- Nesvorný, D., 2010. Nesvorny HCM Asteroid Families V1.0. NASA Planetary Data System 133.
- Nesvorný, D., Bottke, W. F., 2004. Detection of the Yarkovsky effect for main-belt asteroids. Icarus 170, 324–342.
- Nesvorný, D., Bottke, W. F., Levison, H. F., Dones, L., 2003. Recent Origin of the Solar System Dust Bands. ApJ 591, 486–497.
- Nesvorný, D., Bottke, W. F., Jr., Dones, L., Levison, H. F., 2002. The recent breakup of an asteroid in the main-belt region. Nature 417, 720–771.
- Nesvorný, D., Brož, M., Carruba, V., 2015. Identification and Dynamical Properties of Asteroid Families. Asteroids IV, 297–321.
- Nesvorný, D., Enke, B. L., Bottke, W. F., Durda, D. D., Asphaug, E., Richardson, D. C., 2006. Karin cluster formation by asteroid impact. Icarus 183, 296–311.
- Novaković, B., Tsiganis, K., Knežević, Z., 2010. Chaotic transport and chronology of complex asteroid families. MNRAS 402, 1263–1272.
- Oszkiewicz, D. A., Muinonen, K., Bowell, E., Trilling, D., Penttilä, A., Pieniluoma, T., Wasserman, L. H., Enga, M.-T., 2011. Online multi-parameter phasecurve fitting and application to a large corpus of asteroid photometric data. J. Quant. Spec. Radiat. Transf. 112, 1919–1929.
- Pravec, P., Harris, A. W., 2007. Binary asteroid population. 1. Angular momentum content. Icarus 190, 250–259.
- Pravec, P., Harris, A. W., Kušnirák, P., Galád, A., Hornoch, K., 2012. Absolute magnitudes of asteroids and a revision of asteroid albedo estimates from WISE thermal observations. Icarus 221, 365–387.

- Radović, V., 2017. Limitations of backward integration method for asteroid family age estimation. MNRAS 471, 1321–1329.
- Radović, V., Novaković, B., Carruba, V., Marčeta, D., 2017. An automatic approach to exclude interlopers from asteroid families. MNRAS 470, 576–591.
- Spoto, F., Milani, A., Knežević, Z., 2015. Asteroid family ages. Icarus 257, 275–289.
- Tsiganis, K., Knežević, Z., Varvoglis, H., 2007. Reconstructing the orbital history of the Veritas family. Icarus 186, 484–497.
- Seveček, P., Brož, M., Nesvorný, D., Enke, B., Durda, D., Walsh, K., Richardson, D. C., 2017. SPH/N-Body simulations of small (D = 10km) asteroidal breakups and improved parametric relations for Monte-Carlo collisional models. Icarus 296, 239–256.
- Vereš, P., Jedicke, R., Fitzsimmons, A., Denneau, L., Granvik, M., Bolin, B., Chastel, S., Wainscoat, R. J., Burgett, W. S., Chambers, K. C., Flewelling, H., Kaiser, N., Magnier, E. A., Morgan, J. S., Price, P. A., Tonry, J. L., Waters, C., 2015. Absolute magnitudes and slope parameters for 250,000 asteroids observed by Pan-STARRS PS1 - Preliminary results. Icarus 261, 34–47.
- Vokrouhlický, D., Bottke, W. F., Chesley, S. R., Scheeres, D. J., Statler, T. S., 2015. The Yarkovsky and YORP Effects. Asteroids IV, 509–531.
- Vokrouhlický, D., Brož, M., Bottke, W. F., Nesvorný, D., Morbidelli, A., 2006. Yarkovsky/YORP chronology of asteroid families. Icarus 182, 118–142.
- Vokrouhlický, D., Brož, M., Morbidelli, A., Bottke, W. F., Nesvorný, D., Lazzaro, D., Rivkin, A. S., 2006. Yarkovsky footprints in the Eos family. Icarus 182, 92–117.

- Walsh, K. J., Delbó, M., Bottke, W. F., Vokrouhlický, D., Lauretta, D. S., 2013. Introducing the Eulalia and new Polana asteroid families: Re-assessing primitive asteroid families in the inner Main Belt. Icarus 225, 283–297.
- Willman, M., Jedicke, R., Nesvorný, D., Moskovitz, N., Ivezić, Ž., Fevig, R., 2008. Redetermination of the space weathering rate using spectra of Iannini asteroid family members. Icarus 195, 663–673.
- Zappalà, V., Bendjoya, P., Cellino, A., Farinella, P., Froeschlé, C. Asteroid families: Search of a 12,487-asteroid sample using two different clustering techniques. Icarus.
- Zappalà, V., Cellino, A., Dell'oro, A., Migliorini, F., Paolicchi, P., 1996. Reconstructing the Original Ejection Velocity Fields of Asteroid Families. Icarus 124, 156–180.
- Zappalà, V., Cellino, A., dell'Oro, A., Paolicchi, P., 2002. Physical and Dynamical Properties of Asteroid Families. Asteroids III, 619–631.
- Zappalà, V., Cellino, A., Farinella, P., Knežević, Z., 1990. Asteroid families. I Identification by hierarchical clustering and reliability assessment. AJ 100, 2030–2046.

This manuscript was prepared with the AAS ${\rm IAT}_{\rm E}{\rm X}$ macros v5.2.