Phase Retrieval From Binary Measurements

Subhadip Mukherjee and Chandra Sekhar Seelamantula, Senior Member, IEEE

Abstract—We consider the problem of signal reconstruction from quadratic measurements that are encoded as +1 or -1depending on whether they exceed a predetermined positive threshold or not. Binary measurements are fast to acquire and inexpensive in terms of hardware. We formulate the problem of signal reconstruction using a *consistency criterion*, wherein one seeks to find a signal that is in agreement with the measurements. To enforce consistency, we construct a convex cost using a one-sided quadratic penalty and minimize it using an iterative accelerated projected gradient-descent (APGD) technique. The PGD scheme reduces the cost function in each iteration, whereas incorporating momentum into PGD, notwithstanding the lack of such a descent property, exhibits faster convergence than PGD empirically. We refer to the resulting algorithm as binary phase retrieval (BPR). Considering additive white noise contamination prior to quantization, we also derive the Cramér-Rao Bound (CRB) for the binary encoding model. Experimental results demonstrate that the BPR algorithm yields a signal-toreconstruction error ratio (SRER) of approximately 25 dB in the absence of noise. In the presence of noise prior to quantization, the SRER is within 2 to 3 dB of the CRB.

Index Terms—Binary phase retrieval, consistency, lifting, accelerated projected gradient-descent, Cramér-Rao bound.

I. INTRODUCTION

PHASE retrieval (PR) is encountered in several imaging applications such as X-ray crystallography [1], holography [2], microscopy [3], coherent modulation imaging [4], coherent diffraction imaging [5], [6], etc. Since the sensors can record only complex wavefront intensities, it becomes imperative to recover the phase from the magnitude measurement in order to reconstruct the underlying object. This illposed inverse problem can be solved by acquiring oversampled magnitude measurements and incorporating signal priors such as non-negativity, compact support, sparsity, etc.

The early contributions in PR were due to Fienup [7], [9], Gerchberg and Saxton [8], who proposed iterative error reduction algorithms. There are also techniques that rely on Hilbert integral relations between the log-magnitude and the phase of the Fourier transform for certain classes of signals [10]. Recently, we developed PR algorithms for a class of two-dimensional (2-D) signals [11] and for signals belonging to principal shift-invariant spaces [12].

Recently, the problem of PR has been addressed within the realm of sparsity and magnitude-only *compressive sensing* (CS). Yu and Vetterli have proposed a sparse spectral factorization technique [13], and established uniqueness guarantees. Moravec et al. proposed *compressive PR* [14], by enforcing the constraint of compressibility on the signal. A greedy local search-based algorithm for sparse PR (GESPAR), was proposed by Schechtman et al. [15]. Other notable contributions for sparse PR include techniques based on dictionary learning (DOLPHIn) [16], generalized message passing [17], simulated annealing for sparse Boolean signals [18], majorizationminimization for recovery from undersampled measurements [19], etc. We developed the *sparse Fienup algorithm* [20], where sparsity is enforced via hard-thresholding in the signal domain. Vaswani et al. [21] recently proposed an alternating minimization technique for recovering a low-rank matrix from quadratic measurements corresponding to projections with each of its columns. Fogel et al. [22] showed that incorporating signal priors such as sparsity and positivity lead to a significant speed-up of iterative reconstruction techniques.

A seminal contribution in PR is the PhaseLift framework of Candès et al. [23], [24], which relies on lifting the groundtruth vector to a matrix such that the quadratic measurements get converted to an equivalent set of linear measurements. Reconstruction is achieved by solving a tractable semi-definite program (SDP). Sparsity was imposed within the PhaseLift framework using the ℓ_1 penalty [25], or *log-det* relaxation [26]. Gradient-descent approaches for PR that do not rely on lifting include the Wirtinger Flow (WF) method [27] and its truncated version (TWF) [28]. These algorithms are scalable and have convergence guarantees for the spectral initialization [29]. Waldspurger et al. developed PhaseCut [30], where PR is formulated as a non-convex quadratic program and solved using a block-coordinate-descent approach, having a per-iteration complexity comparable to that of Gerchberg-Saxton-type algorithms.

The problem of measurement quantization was considered in the context of CS, but not PR. Zymnis et al. considered the problem of reconstruction from quantized CS measurements [31]. Boufounos and Baraniuk addressed the problem of binary CS [32] and proposed a fixed-point continuation algorithm for signal recovery. The other notable works in the context of binary CS include [33]–[39].

This Paper: We consider a scenario where quadratic measurements of a signal are compared with a threshold $\tau > 0$ and are encoded using the binary alphabet ± 1 . From the perspective of analog-to-digital conversion, it is efficient to encode coarsely by sampling at a high rate, than to encode finely at a low sampling rate [40]–[43]. Our reconstruction algorithm combines the principles of lifting and consistent reconstruction, originally introduced in [32], and employs an accelerated projected gradient-descent strategy, which is found to have a better empirical performance than PGD (cf. Appendix B). We also consider additive white noise contamination before binary encoding and derive the Cramér-Rao Bound (CRB), which serves as the theoretical benchmark. Experimental results demonstrate that the proposed algorithm yields a reconstruction that is accurate to within 2 to 3 dB of the CRB.

The authors are with the Department of Electrical Engineering, Indian Institute of Science, Bangalore-560012, India. Phone: +918022932695; Fax: +918023600444; Email: subhadipm@iisc.ac.in, chandra.sekhar@ieee.org.

II. THE BINARY PHASE RETRIEVAL (BPR) PROBLEM

The objective in standard PR for real signals is to reconstruct $\boldsymbol{x}^* \in \mathbb{R}^n$ from quadratic measurements $b_i = |\boldsymbol{a}_i^\top \boldsymbol{x}^*|^2$, i = 1 : m, where $\{\boldsymbol{a}_i\}$ are Gaussian sampling vectors drawn independently from $\mathcal{N}(\boldsymbol{0}, \boldsymbol{I}_n)$, \boldsymbol{I}_n being the $n \times n$ identity matrix. The notation i = 1 : m is used as a compact version of $i = 1, 2, \dots, m$. In BPR, the squared-magnitude measurements are encoded using -1 or +1 by comparing them against a predetermined threshold $\tau > 0$, resulting in the sign measurements $y_i = \text{sgn}\left(|\boldsymbol{a}_i^\top \boldsymbol{x}^*|^2 - \tau\right), i = 1 : m$, where $\text{sgn}(\cdot)$ denotes the signum function.

The key idea behind *consistent reconstruction* is to seek a vector \boldsymbol{x} that is in agreement with the measurements, so that the reconstructed vector, when passed through the same acquisition process, matches the given measurements. The consistency condition could be expressed succinctly as $y_i \left(|\boldsymbol{a}_i^{\top} \boldsymbol{x}|^2 - \tau \right) > 0, \forall i$. Effectively, the problem is:

Find
$$\boldsymbol{x} \in \mathbb{R}^n$$
 s.t. $y_i \left(\left| \boldsymbol{a}_i^\top \boldsymbol{x} \right|^2 - \tau \right) > 0, i = 1 : m.$ (1)

We combine the requirement of *consistent recovery* with the principle of *lifting* [23], [24], and formulate a suitable cost function for minimization. By *lifting*, one expresses the quadratic term as $|a_i^{\top} x|^2 = \text{Tr}(A_i X)$, where $X = xx^{\top}$, $A_i = a_i a_i^{\top}$, and $\text{Tr}(\cdot)$ denotes the trace operator. Since X is positive semi-definite $(X \succeq 0)$ and has rank one, consistent recovery in the lifted domain takes the following form:

Find
$$\mathbf{X} \succeq \mathbf{0}$$
 s.t. $y_i (\operatorname{Tr} (\mathbf{A}_i \mathbf{X}) - \tau) > 0$ and $\operatorname{rank}(\mathbf{X}) = 1$,

for i = 1 : m. In order to solve this problem, we formulate an optimization cost using the one-sided quadratic loss $f : \mathbb{R} \to \mathbb{R}$, defined as $f(u) = \frac{1}{2}u^2 \mathbb{1}_{(u \le 0)}$, where $\mathbb{1}$ is the indicator function. The BPR problem is cast as

$$\hat{\boldsymbol{X}} = \arg\min_{\boldsymbol{X} \succeq 0} F(\boldsymbol{X}) \text{ subject to } \operatorname{rank}(\boldsymbol{X}) = 1,$$
 (2)

where $F(\mathbf{X}) = \sum_{i=1}^{m} f(y_i (\operatorname{Tr}(\mathbf{A}_i \mathbf{X}) - \tau))$. The one-sided quadratic loss essentially penalizes *lack of consistency*. The problem in (2) can be solved by employing projected gradientdescent (PGD) or its accelerated counterpart (APGD), which incorporates a momentum factor [44]. Our recovery algorithm for BPR employing APGD is listed in Algorithm 1. The rank-1 projection can be computed efficiently using *power iterations* [45, Ch. 7]. A proof that the PGD scheme decreases the cost in each iteration is given in Appendix B. This guarantee does not carry over to APGD because although the cost in (2) is convex, the rank-1 constraint is not. However, experimentally, we found that APGD leads to a faster convergence and hence we employ APGD in the proposed BPR algorithm. Similar observations were made in the context of low-rank matrix completion [46] and PhaseLift [24].

III. SIMULATION RESULTS

If $\hat{x} \in \mathbb{R}^n$ is a consistent solution to the BPR problem, so is $-\hat{x}$. In order to factor out the effect of the global sign, an appropriate measure to quantify the accuracy of reconstruction *vis-à-vis* the ground truth x^* would be the globallysign-invariant signal-to-reconstruction error ratio (SRER) [24],

Algorithm 1 The Binary Phase Retrieval (BPR) algorithm.

1. Initialization: Set $X^0 = Y^0 = \mathbf{0}_{n \times n}$, $\theta^0 = 1$, and $N_{\text{iter}} = \text{Maximum iteration count.}$

2. For $t = 1 : N_{\text{iter}}$, do: 1) Line-search: $\eta^t = \arg\min_{\eta>0} F\left(\mathbf{X}^t - \eta \nabla F\left(\mathbf{X}^t\right)\right)$, 2) $\mathbf{X}^{t+1} = \mathcal{P}_{\text{rank}-1}\left(\mathbf{Y}^t - \eta^t \nabla F\left(\mathbf{Y}^t\right)\right) = \hat{\mathbf{x}}\hat{\mathbf{x}}^{\top}$, 3) $\theta^{t+1} = 2\left(1 + \sqrt{1 + \frac{4}{(\theta^t)^2}}\right)^{-1}$, and 4) $\mathbf{Y}^{t+1} = \mathbf{X}^{t+1} + \theta^{t+1}\left(\frac{1}{\theta^t} - 1\right)\left(\mathbf{X}^{t+1} - \mathbf{X}^t\right)$. 3. Output: $\hat{\mathbf{x}}$, which is an estimate of \mathbf{x}^* .

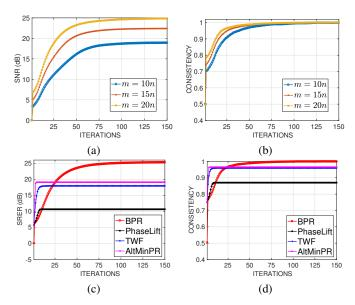


Fig. 1. (Color online) Performance assessment of the BPR algorithm on noise-free measurements: (a) Reconstruction SRER; and (b) Consistency, for different values of m. A comparison of (c) SRER; and (d) consistency vis-à-vis the state-of-the-art algorithms for m = 20n.

defined as SRER = $10 \log_{10} \left[\max_{\alpha \in \{-1,+1\}} \frac{\|\boldsymbol{x}^*\|_2^2}{\|\alpha \, \hat{\boldsymbol{x}} - \boldsymbol{x}^*\|_2^2} \right] dB$. The second measure that is relevant in the context of BPR is *consistency* of the reconstruction $\hat{\boldsymbol{x}}$ with the measurements, which is computed as $\Upsilon = \frac{1}{m} \sum_{i=1}^m \mathbbm{1}_{\left(y_i \left(|\boldsymbol{a}_i^\top \hat{\boldsymbol{x}}|^2 - \tau\right) > 0\right)}$. The consistency measure Υ is the fraction of measurements correctly explained by the reconstruction $\hat{\boldsymbol{x}}$. Consequently, $0 \leq \Upsilon \leq 1$, and $\Upsilon = 1$ is the best one could hope to achieve.

A. Signal Reconstruction in the Absence of Noise

Consider an instance of x^* drawn uniformly at random from the unit-sphere in \mathbb{R}^n , and the measurement vectors $a_i \sim \mathcal{N}(\mathbf{0}, \mathbf{I}_n)$, where n = 64. The threshold τ is chosen such that the measurements are encoded as +1 or -1 with equal probability. In this case, $|a_i^\top x^*|^2$ follows a χ_1^2 distribution, corresponding to which the threshold value turns out to be $\tau = 0.4550$. The equiprobable encoding strategy is popular and was also adopted in quantized CS [31] and binary CS problems [32]. The optimal step-size η^t is determined according to Step 2.1 of Algorithm 1, with a small search range [0, 0.0025] and precision of 10^{-5} .

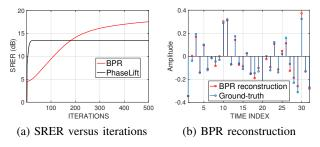


Fig. 2. (Color online) A comparison of BPR and PhaseLift corresponding to structured illumination with an oversampling of $\frac{m}{n} = 20$.

The SRER and consistency versus iterations corresponding to different oversampling factors $\frac{m}{n}$ are shown in Figures 1(a) and (b), respectively. The results have been averaged over 20 independent trials. As expected, the SRER increases with increase in $\frac{m}{n}$. Higher oversampling factors also lead to faster convergence of Υ .

To the best of our knowledge, this paper introduces the binary PR problem for the first time. Hence, there is no prior art for making comparisons. One way to compare with techniques such as PhaseLift [23], [24], AltMinPR [29], and TWF [28], is to model the quantization noise as an additive perturbation on the measurements. Further, such a comparison calls for an appropriate encoding of y_i for the competing techniques – the ± 1 encoding would not be appropriate for them because their cost functions involve a quadratic that measures the distance between $|a_i^{\top} \hat{x}|^2$ and y_i , and no \hat{x} , not even x^* , would optimize their cost function. This is not an issue with BPR since the cost relies on consistency. Hence, in order to be fair to the other techniques, we replace the -1 and +1 symbols with the centroids of the intervals $[0, \tau]$ and $[\tau,\infty)$, respectively, computed with respect to the χ_1^2 density. These turn out to be 0.1427 and 1.8573, respectively. The details of the settings for the competing algorithms are provided in Appendix D.

A comparison is shown in Figures 1(c) and (d) for the same experimental setup considered in Figures 1(a) and (b). The competing techniques converge relatively fast and do a reasonable job even with binary quantization. The BPR algorithm, on the other hand, takes more iterations to ensure high consistency, but ultimately results in an estimate that has a much higher accuracy (about 5 dB in this instance) and superior consistency with the measurements. A comparison of the run-times is provided in Appendix E.

B. Signal Reconstruction With Fourier Measurements

Although Gaussian measurements are considered in Section III-A, the BPR algorithm can be applied to Fourier measurements as well. Consider a Fourier sampling scheme of the structured illumination type, employed in the context of PhaseLift [24]. In this setup, one considers the measurement matrix $\boldsymbol{A} = \left[(\boldsymbol{F} \boldsymbol{W}_1)^\top (\boldsymbol{F} \boldsymbol{W}_2)^\top \cdots (\boldsymbol{F} \boldsymbol{W}_k)^\top \right]^\top$ where \boldsymbol{F} is the $n \times n$ discrete Fourier transform (DFT) matrix, \boldsymbol{W}_j s are $n \times n$ diagonal matrices containing random binary entries (0 or 1 with probability $\frac{1}{2}$) on the diagonal, and $k = \frac{m}{n}$ is the oversampling factor. The measurements $|\boldsymbol{a}_i^\top \boldsymbol{x}^*|^2$, where \boldsymbol{a}_i

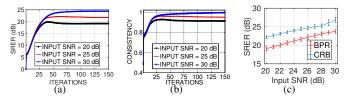


Fig. 3. (Color online) Performance of BPR in noise: (a) reconstruction SRER, (b) consistency, and (c) SRER versus the CRB.

denotes the *i*th row of A, are quantized as ± 1 , depending on whether they exceed a threshold τ or not. The threshold τ is set such that Prob $(|a_i^\top x^*|^2 > \tau) = \text{Prob}(|a_i^\top x^*|^2 < \tau) = \frac{1}{2}$. The reconstruction performance of BPR and PhaseLift for this setting is shown in Figure 2. We observe that PhaseLift converges faster than BPR, but the SRER of BPR, upon convergence, is about 4 dB higher than that of PhaseLift. Further details of BPR with Fourier measurements are provided in Appendix C.

C. Signal Reconstruction in the Presence of Noise

The measurements in the presence of additive white noise ξ_i prior to quantization are given by

$$y_i = \operatorname{sgn}\left(\left|\boldsymbol{a}_i^{\top} \boldsymbol{x}^*\right|^2 + \xi_i - \tau\right), i = 1:m, \quad (3)$$

where $\{\xi_i\}_{i=1}^m \stackrel{\text{i.i.d.}}{\sim} \mathcal{N}\left(0, \sigma_{\xi}^2\right)$. The input SNR is defined as $\text{SNR}_{\text{in}} = \frac{1}{m\sigma_{\xi}^2} \sum_{i=1}^m |a_i^\top x^*|^4$. The experimental parameters are kept the same as in Section III-A with m = 20n. The results are shown in Figure 3. From Figure 3(a), we observe that the SRER steadily improves with increasing input SNR. A comparison with Figure 1(a) reveals that the SRER corresponding to $\text{SNR}_{\text{in}} = 30 \text{ dB}$ is nearly the same as that obtained with clean measurements. The consistency is also high (cf. Figure 3(b)), which is indicative of the inherent noise robustness due to binary quantization. As expected, the consistency drops at low input SNR.

D. Noise Robustness: SRER vis-à-vis the CRB

The theoretical benchmark against which the performance of the BPR algorithm could be compared is the CRB, which is derived in Appendix A. For illustration, we consider the ground-truth signal x^* to be a sum of two sinusoids, with the ℓ^{th} entry $x_{\ell}^* = \kappa \left[1.5 \sin \left(\frac{4\pi \ell}{n} \right) + 2.5 \cos \left(\frac{14\pi \ell}{n} \right) \right], \ell = 0$: n-1, where n=64 and the normalizing constant κ ensures that $\|\boldsymbol{x}^*\|_2 = 1$. The sampling vectors $\{\boldsymbol{a}_i\}_{i=1}^m \sim \mathcal{N}(\boldsymbol{0}, \boldsymbol{I}_n)$. Reconstruction is carried out using BPR and the SRER corresponding to each input SNR is averaged over 20 independent noise realizations for a fixed set of a_i . Since $\{a_i\}_{i=1}^m$ are random, we have to perform one more level of averaging of the SRERs with respect to the realizations of a_i . For this purpose, we generate 20 different measurement matrices and compute the average SRER and the standard deviation - these are shown in Figure 3(c) as a function of the input SNR. We observe that BPR attains SRERs within 2 to 3 dB of the CRB at all input SNRs. In this case, the standard deviations are

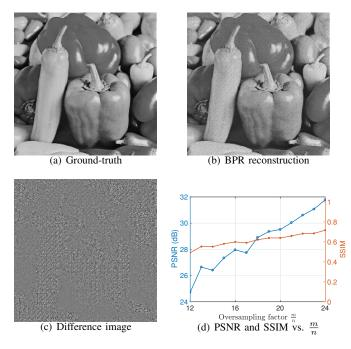


Fig. 4. (Color online) Image reconstruction using BPR. The reconstruction shown in (b) has PSNR = 29.60 dB and SSIM = 0.64.

limited to within 1 dB of the average, which goes to show that the variability in SRER with respect to $\{a_i\}$ is small.

E. An Example of Image Reconstruction

Consider the Peppers image of size 256×256 (cf. Figure 4(a)), divided into nonoverlapping patches of size 8×8 leading to a total of 1024 patches. The effective dimension of the image is $n = 256^2$ and the *total* number of measurements is m. The sampling vectors are drawn independently following $\boldsymbol{a}_i \sim \mathcal{N}(0, \boldsymbol{I}_{64}), 1 \leq i \leq m/1024$. We analyze the reconstruction performance ($N_{\text{iter}} = 75$) as a function of the oversampling factor $\frac{m}{n}$. Reconstruction is performed patch-wise. A small search range [0, 0.0055] is chosen for the optimal η^t with a precision of 10^{-5} . The image reconstruction quality is quantified using the structural similarity index (SSIM) [49] and the peak SNR defined as $PSNR = 20 \log_{10} \frac{255 \sqrt{n}}{\|I - \hat{I}\|_{F}} dB$, where I is the image, \hat{I} is the reconstruction, and $\|\cdot\|_{\rm F}$ denotes the Frobenius norm. The PSNR and SSIM measures shown in Figure 4(d) increase with $\frac{m}{n}$ and indicate a good quality of reconstruction. An example reconstruction for $\frac{m}{n} = 20$ is shown in Figure 4(b) and the reconstruction error is shown in Figure 4(c). The results show that the BPR algorithm is capable of retrieving the phase accurately.

IV. CONCLUSIONS

We have addressed the problem of phase retrieval from oversampled binary measurements and demonstrated accurate reconstruction both in the presence and absence of noise. The optimization problem is formulated by amalgamating the principle of lifting with that of consistent recovery, enforced by means of a one-sided quadratic loss function. One can also solve the BPR problem as generalized LASSO [47], [48], ignoring the nonlinearities in the measurement. However, the performance guarantees developed in [47], [48] cease to apply as they require the entries of A_i to be Gaussian, which does not hold in the case of BPR (since $A_i = a_i a_i^{\top}$). The proposed BPR algorithm is iterative, based on APGD, and achieves an SRER of nearly 25 dB for 20 times oversampling. For images, the PSNR is as high as 30 dB and the SSIM is about 0.75. We have also considered the effect of noise and derived the CRB. The BPR algorithm is also robust to noise and lies within 2 to 3 dB of the CRB although it was not particularly optimized to combat noise. Relaxing the consistency criterion appropriately based on the noise level might lead to robustness – this aspect requires further investigation.

APPENDIX A Cramér-Rao Bound

We derive the CRB for the binary measurements in (3), corresponding to a fixed set of sensing signals $\{a_i\}_{i=1}^{m}$. Related works in which CRBs were derived for PR are in the context of Gaussian noise corrupting the quadratic measurements [50], non-additive Gaussian noise prior to computing the quadratic measurement [51], uniformly distributed additive noise arising out of high-rate quantization [52], frame-based measurements [53], and Fourier measurements [54]. In contrast to these works, our focus is on the extreme case of binary quantization, where none of the previously derived bounds hold.

The measurement in (3) has the probability mass function

$$p(y_i) = \left(1 - \Phi\left(\tau - \left|\boldsymbol{a}_i^{\top} \boldsymbol{x}^*\right|^2\right)\right)^{\bar{y}_i} \left(\Phi\left(\tau - \left|\boldsymbol{a}_i^{\top} \boldsymbol{x}^*\right|^2\right)\right)^{1 - \bar{y}_i}$$

where $\bar{y}_i = \frac{1 + y_i}{2}$, $y_i \in \{-1, +1\}$, and Φ is the cumulative distribution function (c.d.f.) of noise. The log-likelihood function corresponding to the measurement vector $\boldsymbol{y} = [y_1, y_2, \cdots, y_m]$

is given by

$$p_{\log}(\boldsymbol{x}^{*}) = \sum_{i=1}^{m} \bar{y}_{i} \log (1 - \Phi(v_{i})) + (1 - \bar{y}_{i}) \log (\Phi(v_{i})), \quad (4)$$

where $v_i = \tau - u_i^2$, with $u_i = \boldsymbol{a}_i^\top \boldsymbol{x}^*$. Differentiating both sides of (4) with respect to \boldsymbol{x}^* gives

$$\nabla p_{\log}\left(\boldsymbol{x}^{*}\right) = \sum_{i=1}^{m} \bar{y}_{i} \frac{2u_{i} \Phi'\left(v_{i}\right)}{1 - \Phi\left(v_{i}\right)} \boldsymbol{a}_{i} - (1 - \bar{y}_{i}) \frac{2u_{i} \Phi'\left(v_{i}\right)}{\Phi\left(v_{i}\right)} \boldsymbol{a}_{i}.$$
 (5)

Indeed the regularity condition $\mathbb{E}_{y}[\nabla p_{\log}(x^*)] = 0$, where \mathbb{E} denotes the expectation, is satisfied, thereby guaranteeing existence of the CRB. Differentiating (5) again gives

$$\nabla^2 p_{\log} \left(\boldsymbol{x}^* \right) = \sum_{i=1}^m \bar{y}_i \frac{\left(1 - \varphi_i\right) \left(2\varphi_i' - 4u_i^2 \varphi_i''\right) - 4u_i^2 \varphi_i'^2}{\left(1 - \varphi_i\right)^2} \boldsymbol{A}_i$$
$$- \left(1 - \bar{y}_i\right) \frac{\varphi_i \left(2\varphi_i' - 4u_i^2 \varphi_i''\right) + 4u_i^2 \varphi_i'^2}{\varphi_i^2} \boldsymbol{A}_i,$$

where $A_i = a_i a_i^{\top}, \varphi_i = \Phi(v_i), \varphi'_i = \Phi'(v_i)$, and $\varphi''_i = \Phi''(v_i)$. The Fisher information matrix is given by

$$\boldsymbol{I}_{\boldsymbol{x}^*} = -\mathbb{E}_{\boldsymbol{y}} \left[\nabla^2 p_{\log} \left(\boldsymbol{x}^* \right) \right] = \sum_{i=1}^m \frac{4u_i^2 \varphi_i'^2}{\varphi_i \left(1 - \varphi_i \right)} \boldsymbol{A}_i.$$
(6)

The CRB for an unbiased estimate \hat{x} is given as $\text{Cov}(\hat{x}) \succeq I_{x^*}^{-1}$. In the specific instance where the noise samples are i.i.d. Gaussian, as considered in Sections III-C and III-D, Φ and Φ' are the Gaussian c.d.f. and p.d.f., respectively.

APPENDIX B DESCENT PROPERTY OF BPR WITH PROJECTED GRADIENT DESCENT (PGD)

Consider the update rule of a projected gradient-descent (PGD) algorithm for BPR:

$$\boldsymbol{X}^{t+1} = \mathcal{P}_{\text{rank}-1} \left(\boldsymbol{X}^{t} - \eta^{t} \nabla F \left(\boldsymbol{X} \right) |_{\boldsymbol{X} = \boldsymbol{X}^{t}} \right), \qquad (7)$$

which can be rewritten as

$$\boldsymbol{X}^{t+1} = \arg\min_{\boldsymbol{X}\in\mathcal{R}_{1}} \frac{1}{2\eta^{t}} \left\| \boldsymbol{X} - \left(\boldsymbol{X}^{t} - \eta^{t} \nabla F\left(\boldsymbol{X} \right) \right\|_{\boldsymbol{X}=\boldsymbol{X}^{t}} \right) \right\|_{\mathrm{F}}^{2},$$
(8)

where $\|\cdot\|_{F}$ denotes the Frobenius norm and \mathcal{R}_{1} is the set of all symmetric rank-1 matrices. Rearranging terms, the update turns out to be equivalent to

$$\boldsymbol{X}^{t+1} = \arg\min_{\boldsymbol{X}\in\mathcal{R}_1} P\left(\boldsymbol{X}, \boldsymbol{X}^t\right), \qquad (9)$$

where $P(\boldsymbol{X}, \boldsymbol{X}^{t})$ is defined as

$$P(\boldsymbol{X}, \boldsymbol{X}^{t}) = F(\boldsymbol{X}^{t}) + \operatorname{Tr}\left(\nabla F(\boldsymbol{X}^{t})^{\top} (\boldsymbol{X} - \boldsymbol{X}^{t})\right) \\ + \frac{1}{2\eta^{t}} \|\boldsymbol{X} - \boldsymbol{X}^{t}\|_{\mathrm{F}}^{2}.$$

Suppose the gradient of $F(\mathbf{X})$ is Lipschitz continuous (which we shall establish next), i.e., there exists a constant L > 0 such that

$$\left\|\nabla F\left(\boldsymbol{X}\right) - \nabla F\left(\boldsymbol{Y}\right)\right\|_{\mathrm{F}} \leq L \left\|\boldsymbol{X} - \boldsymbol{Y}\right\|_{\mathrm{F}}$$

for every pair of symmetric matrices $(\boldsymbol{X}, \boldsymbol{Y})$. Then, for $\eta^{t} < \frac{1}{L}$, we have $F(\boldsymbol{X}) \leq P(\boldsymbol{X}, \boldsymbol{X}^{t})$ for any symmetric \boldsymbol{X} , and, in particular, $F(\boldsymbol{X}^{t+1}) \leq P(\boldsymbol{X}^{t+1}, \boldsymbol{X}^{t})$. Since \boldsymbol{X}^{t} and \boldsymbol{X}^{t+1} belong to \mathcal{R}_{1} , we have that

$$F\left(\boldsymbol{X}^{t+1}\right) \leq P\left(\boldsymbol{X}^{t+1}, \boldsymbol{X}^{t}\right) \stackrel{(i)}{\leq} P\left(\boldsymbol{X}^{t}, \boldsymbol{X}^{t}\right) = F\left(\boldsymbol{X}^{t}\right),$$

where the inequality (i) is a consequence of (9). Therefore, the PGD algorithm reduces the objective provided that $F(\mathbf{X})$ has a Lipschitz-continuous gradient. That $\nabla F(\mathbf{X})$ is indeed Lipschitz continuous is established next.

A. Lipschitz continuity of $\nabla F(\mathbf{X})$

Recall that

$$F(\boldsymbol{X}) = \sum_{i=1}^{m} f(y_i \left(\operatorname{Tr} \left(\boldsymbol{A}_i \boldsymbol{X} \right) - \tau \right) \right).$$

For convenience, denote $u_i = y_i (\operatorname{Tr} (\boldsymbol{A}_i \boldsymbol{X}) - \tau)$. The $(j_1, j_2)^{\text{th}}$ entry of the gradient $\boldsymbol{G} = \nabla F(\boldsymbol{X})$ is given by

$$\boldsymbol{G}_{j_1,j_2} = \sum_{i=1}^{m} f'(u_i) y_i a_{ij_1} a_{ij_2}, \qquad (10)$$

where f' denotes the derivative of f. Differentiating (10) further with respect to X_{k_1,k_2} , we get the Hessian (which

is a tensor):

$$\mathbb{H}_{j_1, j_2, k_1, k_2} = \sum_{i=1}^m f''(u_i) a_{ij_1} a_{ij_2} a_{ik_1} a_{ik_2}$$

after noting that $y_i^2 = 1$. The function f'' denotes the subdifferential of f' and since $f(u) = \frac{1}{2}u^2 \mathbb{1}_{(u \le 0)}$, it follows that $f''(u_i) \le 1$.

For any positive-definite $U \in \mathbb{R}^{n \times n}$, we have

$$\begin{split} &\sum_{j_{1},j_{2}=1}^{n}\sum_{k_{1},k_{2}=1}^{n}\boldsymbol{U}_{j_{1},j_{2}}\mathbb{H}_{j_{1},j_{2},k_{1},k_{2}}\boldsymbol{U}_{k_{1},k_{2}} \\ &= \sum_{i=1}^{m}f''(u_{i})\left(\boldsymbol{a}_{i}^{\top}\boldsymbol{U}\boldsymbol{a}_{i}\right)^{2} \\ &\leq \sum_{i=1}^{m}\left(\boldsymbol{a}_{i}^{\top}\boldsymbol{U}\boldsymbol{a}_{i}\right)^{2} \\ &\leq \lambda_{\max}^{2}\left(\boldsymbol{U}\right)\sum_{i=1}^{m}\|\boldsymbol{a}_{i}\|_{2}^{4}, \end{split}$$

where $\lambda_{\max}(U)$ is the spectral norm or the largest eigenvalue of U. Denoting $C_0 = \sum_{i=1}^m \|a_i\|_2^4$ and using the fact that the spectral norm is dominated by the Frobenius norm, we have $\lambda_{\max}^2(U) \le \|U\|_{\mathrm{F}}^2$, and therefore

$$\sum_{j_1,j_2=1}^n \sum_{k_1,k_2=1}^n \boldsymbol{U}_{j_1,j_2} \mathbb{H}_{j_1,j_2,k_1,k_2} \boldsymbol{U}_{k_1,k_2} \le C_0 \left\| \boldsymbol{U} \right\|_{\mathrm{F}}^2,$$

thereby establishing that $\nabla F(\mathbf{X})$ is Lipschitz-continuous.

Lipschitz continuity guarantees that the PGD algorithm for BPR does not increase the cost function in every iteration. This property is not guaranteed to hold when a momentum factor is added in every iteration, due to non-convexity of the rank-1 constraint. However, we have observed empirically that the incorporation of a momentum term does reduce the cost at a rate faster than the PGD scheme (cf. Figure 5). A similar observation was made my Candès et al. in the context of PhaseLift (cf. Section 4.1 of reference [27]).

APPENDIX C Binary Phase Retrieval With Fourier Measurements

Here, we illustrate that the BPR algorithm is not restricted to Gaussian measurements and can be applied to Fourier measurements as well. We consider a Fourier sampling scheme of the structured illumination type, which was considered in the context of PhaseLift. In this setup, one considers the measurement matrix

$$\boldsymbol{A} = \begin{bmatrix} \boldsymbol{F} \boldsymbol{W}_1 \\ \boldsymbol{F} \boldsymbol{W}_2 \\ \vdots \\ \boldsymbol{F} \boldsymbol{W}_k \end{bmatrix}, \qquad (11)$$

where F is the $n \times n$ discrete Fourier transform (DFT) matrix, W_j s are $n \times n$ diagonal matrices containing random binary entries (0 or 1 with probability $\frac{1}{2}$) on the diagonal, and $k = \frac{m}{n}$ is

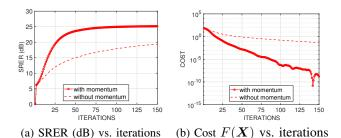


Fig. 5. (Color online) A comparison of the BPR algorithm implemented with and without the momentum factor.

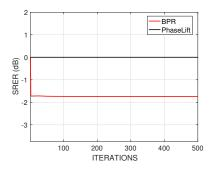


Fig. 6. (Color online) Recovery failure of BPR and PhaseLift corresponding to oversampled DFT magnitude measurements with no randomization (that is, W_{j} s are not used). The oversampling factor is taken to be $\frac{m}{n} = 20$.

the oversampling factor. The measurements $|a_i^{\rm H}x|^2$, where a_i is complex-valued and denotes the i^{th} row of the A constructed as described in (11) above, are quantized as ± 1 , depending on whether they exceed a threshold τ or not. In this case, $|a_i^{\mathrm{H}}x|^2 = \mathrm{Tr}(A_iX)$, where $A_i = a_{i_{\mathrm{re}}}a_{i_{\mathrm{re}}}^{\top} + a_{i_{\mathrm{im}}}a_{i_{\mathrm{im}}}^{\top}$, and X is real. The subscripts 're' and 'im' denote the real and imaginary parts, respectively. The threshold τ is set according to the criterion described in Section III B. To recall, the threshold auis set such that $\operatorname{Prob}\left(|\boldsymbol{a}_i^{\mathrm{H}}\boldsymbol{x}|^2 > \tau\right) = \operatorname{Prob}\left(|\boldsymbol{a}_i^{\mathrm{H}}\boldsymbol{x}|^2 < \tau\right) = \frac{1}{2}$. The reconstruction performance of BPR and PhaseLift for this setting is shown in Figure 2. We observe that PhaseLift converges faster than BPR, but the SRER of BPR is about 4 dB higher than that of PhaseLift after convergence.

Instead of using the structured illumination model considered above, if one were to employ only oversampled DFT measurement matrices (without the randomizing W_i s), both BPR and PhaseLift would fail to reconstruct the signal as illustrated in Figure 6.

APPENDIX D SETTINGS FOR THE OTHER ALGORITHMS

The settings for the competing algorithms are explained in the following. We are unable to include this discussion in the main manuscript due to the four-page constraint.

• The PhaseLift algorithm minimizes the quadratic loss

$$Q(\boldsymbol{X}) = \sum_{i=1}^{m} \left(\operatorname{Tr} \left(\boldsymbol{A}_{i} \boldsymbol{X} \right) - y_{i} \right)^{2},$$

where $\{y_i\}_{i=1}^m$ are the measurements, using an accelerated projected gradient algorithm. In the implementation,

we choose the step-size parameter following the exact line-search procedure, for which a closed-form expression can be calculated as follows:

$$\eta_{\text{PhaseLift}}^{t} = \frac{\sum_{i}^{m} \left(\text{Tr} \left(\boldsymbol{A}_{i} \boldsymbol{X}^{t} \right) - y_{i} \right) \text{Tr} \left(\boldsymbol{A}_{i} \boldsymbol{G}^{t} \right)}{\sum_{i}^{m} \left(\text{Tr} \left(\boldsymbol{A}_{i} \boldsymbol{G}^{t} \right) \right)^{2}}, \quad (12)$$

where $G^{t} = \nabla Q(X) |_{X = X^{t}}$. For TWF, we employed the implementation available on the authors' website¹. The TWF routine accepts the measurements y_i and the sampling vectors a_i for reconstruction, and returns an estimate \hat{x} of the ground-truth. The implementation assumes a Poisson likelihood on the measurements, leading to the loss function

$$egin{aligned} L(oldsymbol{x}) &=& \sum_{i=1}^m \ell\left(y_i, ig|oldsymbol{a}_i^ op oldsymbol{x}ig|^2
ight) \ &=& \sum_{i=1}^m y_i \log\left(ig|oldsymbol{a}_i^ op oldsymbol{x}ig|^2
ight) - ig|oldsymbol{a}_i^ op oldsymbol{x}ig|^2\,. \end{aligned}$$

AltMinPR is implemented exactly following the AltMin-Phase algorithm proposed in [29].

APPENDIX E A COMPARISON OF RUN-TIMES

The per-iteration run-times of the algorithms under consideration are given in Table I. All algorithms are implemented on MATLAB-2016b platform, running on a Mac-OS 11.06 computer having 8 GB RAM and 3.2 GHz Intel Core i5 processor. The asymptotic per-iteration complexity of BPR is the same as that of PhaseLift and AltMinPR, namely $\mathcal{O}(n^3)$, where n is the dimension of the ground-truth vector. BPR has the overhead of step-size selection, which is done numerically using a grid search and accounts for a large portion (nearly 99.7%) of the per-iteration run-time as shown in Table I. In contrast, the optimal step-size for exact line-search in case of PhaseLift can be computed in closed-form as shown in (12) - this takes an order of magnitude lesser time than a grid search.

REFERENCES

- [1] R. P. Millane, "Phase retrieval in crystallography and optics," J. Opt. Soc. Amer. A, vol. 7, no. 3, pp. 394-411, Mar. 1990.
- A. Szoke, "Holographic microscopy with a complicated reference," J. [2] Imag. Sci. Technol., vol. 41, pp. 332-341, 1997.
- [3] A. J. J. Drenth, A. Huiser, and H. Ferwerda, "The problem of phase retrieval in light and electron microscopy of strong objects," Optica Acta, vol. 22, pp. 615-628, 1975.
- [4] F. Zhang, B. Chen, G. R. Morrison, J. Vila-Comamala, M. Guizar-Sicairos, and I. K. Robinson, "Phase retrieval by coherent modulation imaging," Nature Communications, Article no. 13367, Nov. 2016.
- [5] C. Shen, J. Tan, C. Wei, and Z. Liu, "Coherent diffraction imaging by moving a lens," Opt. Exp., vol. 24, no. 15, pp. 16520-16529, 2016.
- [6] C. Shen, X. Bao, J. Tan, S. Liu, and Z. Liu, "Two noise-robust axial scanning multi-image phase retrieval algorithms based on Pauta criterion and smoothness constraint," Opt. Exp., vol. 25, no. 14, pp. 16235-16249, 2017
- [7] J. R. Fienup, "Phase retrieval algorithms: A comparison," Appl. Opt., vol. 21, pp. 2758-2769, 1982.

¹http://web.stanford.edu/~yxchen/TWF/.

Algorithm	Total per-iteration run-time	Per-iteration line-search time
	(in seconds)	(in seconds)
BPR	0.6318	0.6304
PhaseLift	0.0689	0.0682 (Closed-form)
TWF	1.93×10^{-4}	Not applicable
AltMinPR	9.90×10^{-3}	Not applicable

TABLE I

A comparison of run-time per iteration corresponding to various algorithms. The total per-iteration run-time is inclusive of line-search, in case of BPR and PhaseLift.

- [8] R. W. Gerchberg and W. O. Saxton, "A practical algorithm for the determination of phase from image and diffraction plane pictures," *Optik*, vol. 35, pp. 237–246, 1972.
- [9] H. H. Bauschke, P. L. Combettes, and D. Luke, "Phase retrieval, error reduction algorithm, and Fienup variants: A view from convex optimization," *J. Opt. Soc. Amer. A*, vol. 19, pp. 1334–1345, 2002.
- [10] C. S. Seelamantula, N. Pavillon, C. Depeursinge, and M. Unser, "Exact complex-wave reconstruction in digital holography," *J. Opt. Soc. Amer. A*, vol. 28, no. 6, pp. 983–992, Jun. 2011.
- [11] B. A. Shenoy and C. S. Seelamantula, "Exact phase retrieval for a class of 2-D parametric signals," *IEEE Trans. Signal Process.*, vol. 63, no. 1, pp. 90–103, 2015.
- [12] B. A. Shenoy, S. Mulleti, and C. S. Seelamantula, "Exact phase retrieval in principal shift-invariant spaces," *IEEE Trans. Signal Process.*, vol. 64, no. 2, pp. 406–416, 2016.
- [13] Y. M. Yu and M. Vetterli, "Sparse spectral factorization: Unicity and reconstruction algorithms," in *Proc. IEEE Intl. Conf. Acoust. Speech, Signal Process.*, pp. 5976–5979, 2011.
- [14] M. L. Moravec, J. K. Romberg, and R. G. Baraniuk, "Compressive phase retrieval," in *Proc. SPIE Int. Symp. Opt. Sci. Tech.*, vol. 6701, Sep. 2007.
- [15] Y. Shechtman, A. Beck, and Y. C. Eldar, "GESPAR: Efficient phase retrieval of sparse signals," *IEEE Trans. Signal Process.*, vol. 62, no. 4, pp. 928–938, Feb. 2014.
- [16] A. M. Tillmann, Y. C. Eldar, and J. Mairal, "DOLPHIn–Dictionary learning for phase retrieval," *IEEE Trans. Signal Process.*, vol. 64, no. 24, Dec. 2016.
- [17] P. Schniter and S. Rangan, "Compressive phase retrieval via generalized approximate massage passing," *IEEE Trans. Signal Process.*, vol. 63, no. 4, pp. 1043–1055, Feb. 2015.
- [18] W. Peng and H. Wang, "Binary sparse phase retrieval via simulated annealing," *Math. Probl. in Engg.*, Article ID 8257612, May 2016.
- [19] T. Qiu and D. P. Palomar, "Undersampled sparse phase retrieval via majorization-minimization," *IEEE Trans. Signal Process.*, vol. 65, no. 22, pp. 5957–5969, Nov. 2017.
- [20] S. Mukherjee and C. S. Seelamantula, "Fienup algorithm with sparsity constraints: Application to frequency-domain optical-coherence tomography," *IEEE Trans. Signal Process.*, vol. 62, no. 18, pp. 4659–4672, Sep. 2014.
- [21] N. Vaswani, S. Nayer, and Y. C. Eldar, "Low rank phase retrieval," *IEEE Trans. Signal Process.*, vol. 65, no. 15, pp. 4059–4074, Aug. 2017.
- [22] F. Fogel, I. Waldspurger, and A. d'Aspremont, "Phase retrieval for imaging problems," *Math. Prog. Comp.*, vol. 8, issue 3, pp. 311–335, Sep. 2016.
- [23] E. J. Candès, T. Strohmer, and V. Voroninski, "PhaseLift: Exact and stable signal recovery from magnitude measurements via convex programming," *Comm. on Pure and Appl. Math.*, vol. 66, issue 8, pp. 1241– 1274, Aug. 2013.
- [24] E. J. Candès, Y. C. Eldar, T. Strohmer, and V. Voroninski, "Phase retrieval via matrix completion," *SIAM J. Imag. Sci.*, vol. 6, issue 1, pp. 199–224, Feb. 2013.
- [25] H. Ohlsson, A. Y. Yang, R. Dong, and S. S. Sastry, "Compressive phase retrieval from squared output measurements via semidefinite programming," in *Proc.* 16th *IFAC Symp. on System Identification*, vol. 45, issue 16, pp. 89–94, Jul. 2012.
- [26] Y. Shechtman, Y. C. Eldar, A. Szameit, and M. Segev, "Sparsity based sub-wavelength imaging with partially incoherent light via quadratic compressed sensing," *Opt. Exp.*, vol. 19, no. 16, pp. 14807–14822, 2011.
- [27] E. J. Candès, X. Li, and M. Soltanolkotabi, "Phase retrieval via Wirtinger flow: Theory and algorithms," *IEEE Trans. Info. Theory*, vol. 61, no. 4, pp. 1985–2007, Apr. 2015.

- [28] Y. Chen and E. J. Candès, "Solving random quadratic systems of equations is nearly as easy as solving linear systems," in *Proc. Advances* in *Neural Info. Process. Systems* 28, 2015.
- [29] P. Netrapalli, P. Jain, and S. Sanghavi, "Phase retrieval using alternating minimization," *IEEE Trans. Signal Process.*, vol. 63, no. 18, pp. 4814– 4826, Sep. 2015.
- [30] I. Waldspurger, A. d'Aspremont, and S. Mallat, "Phase recovery, maxcut and complex semidefinite programming," *Math. Program.*, vol. 149, issue 1–2, pp. 47–81, Feb. 2015.
- [31] A. Zymnis, S. Boyd, and E. J. Candès, "Compressed sensing with quantized measurements," *IEEE Signal Process. Lett.*, vol. 17, no. 2, pp. 149–152, Feb. 2010.
- [32] P. T. Boufounos and R. G. Baraniuk, "1-bit compressive sensing," in Proc. Conf. on Info. Science and Systems, Princeton, NJ, Mar. 2008.
- [33] A. Gupta, R. Nowak, and B. Recht, "Sample complexity for 1-bit compressed sensing and sparse classification," in *Proc. Int. Symp. Info. Theory*, 2010.
- [34] Y. Plan and R. Vershynin, "One-bit compressed sensing by linear programming," *Comm. on Pure and Appl. Math.*, vol. 66, issue 8, pp. 1275–1297, Aug. 2013.
- [35] P. T. Boufounos, "Greedy sparse signal reconstruction from sign measurements," in *Proc. Asilomar Conf. on Signals, Systems, and Computation* (SSC), Asilomar, CA, Nov. 2009.
- [36] M. Yan, Y. Yang, and S. Osher, "Robust 1-bit compressive sensing using adaptive outlier pursuit," *IEEE Trans. Signal Process.*, vol. 60, no. 7, pp. 3868–3875, Jul. 2012.
- [37] L. Jacques, J. N. Laska, P. T. Boufounos, and R. G. Baraniuk, "Robust 1bit compressive sensing via binary stable embeddings of sparse vectors," *IEEE Trans. Info Theory*, vol. 59, no. 4, pp. 2082–2102, Apr. 2013.
- [38] Y. Plan and R. Vershynin, "Robust 1-bit compressed sensing and sparse logistic regression: A convex programming approach," *IEEE Trans. Info. Theory*, vol. 59, no. 1, pp. 482-494, Jan. 2013.
- [39] A Bourquard and M. Unser, "Binary compressed imaging," *IEEE Trans. Image Process.*, vol. 22, no. 3, pp. 1042–1055, Mar. 2013.
- [40] B. Baker, "How delta-sigma ADCs work, Part 1," *Texas Instruments Inc.*, url: http://www.ti.com/lit/an/slyt423a/slyt423a.pdf, 2011.
- [41] S. Park, "Motorola digital signal processors, principles of sigmadelta modulation for analog-to-digital converters," url: http://www. numerix-dsp.com/appsnotes/APR8-sigma-delta.pdf, Mar. 1997.
- [42] R. H. Walden, "Analog-to-digital converter survey and analysis," *IEEE J. Sel. Areas Comm.*, vol. 17, no. 4, pp. 539–550, Apr. 1999.
- [43] B. Le, T. W. Rondeau, J. H. Reed, and C. W. Bostian, "Analog-to-digital converters," *IEEE Signal Process. Mag.*, vol. 22, no. 6, pp. 69–77, 2005.
- [44] Y. E. Nesterov, Introductory Lectures on Convex Optimization: A Basic Course, Kluwer Academic Publishers, London, 2004.
- [45] G. H. Golub and C. H. Van Loan, *Matrix Computations*. Fourth edition, JHU Press, Oct. 1996.
- [46] J. Geng, X. Yang, X. Wang, and L. Wang, "An accelerated iterative hardthresholding method for matrix completion," *Intl. J. Signal Process.*, *Image Process., and Patt. Recog.*, vol. 8, no. 7, pp. 141–150, 2015.
- [47] Y. Plan and R. Vershynin, "The generalized lasso with non-linear observations," *IEEE Trans. Info. Theory*, vol. 62, no. 3, pp. 1528–1537, 2016.
- [48] C. Thrampoulidis, E. Abbasi, and B. Hassibi, "Lasso with non-linear measurements is equivalent to one with linear measurements," *Advances* in Neural Info. Process. Systems, 2015.
- [49] Z. Wang, A. C. Bovik, H. R. Sheikh, and E. P. Simoncelli, "Image quality assessment: From error visibility to structural similarity," *IEEE Trans. Image Process.*, vol. 13, no. 4, pp. 600–612, Apr. 2004.
- [50] R. Balan, "Reconstruction of signals from magnitudes of redundant

representations: The complex case," Found. Comp. Math., pp. 1-45, 2013.

- [51] R. Balan, "The Fisher information matrix and the CRLB in a non-AWGN model for the phase retrieval problem," in *Proc. Intl. Conf.* Sampl. Theory and Applications, pp. 178-182, 2015.
- [52] C. Qian, N. D. Sidiropoulos, K. Huang, L. Huang, and H. C. So, "Phase retrieval using feasible point pursuit: Algorithms and Cramér-Rao bound," IEEE Trans. Signal Process., vol. 64, no. 20, pp. 5282-5296, Oct. 2016.
- [53] A. S. Bandeira, J. Cahill, D. G. Mixon, and A. A. Nelson, "Saving phase: Injectivity and stability for phase retrieval," Appl. and Comp. Harmonic *Anal.*, vol. 37, no. 1, pp. 106–125, 2014. [54] J. N. Cederquist and C. C. Wackerman, "Phase-retrieval error: A lower
- bound," J. Opt. Soc. Amer. A, vol. 4, no. 9, pp. 1788-1792, 1987.