Growth exponents of the etching model in high dimensions

Evandro A Rodrigues, Bernardo A Mello, Fernando A Oliveira

Institute of Physics, University of Brasilia, Caixa Postal 04513, 70919-970 Brasilia-DF, Brazil

E-mail: evandro@fis.unb.br

Abstract.

In this work we generalise the etching model [1] to d + 1 dimensions. The dynamic exponents of this model are compatible with those of the KPZ Universality Class. We investigate the roughness dynamics with surfaces up to d = 6. We show that the data from all substrate lengths and for all dimension can be collapsed in to one common curve. We determine the dynamic exponents as a function of the dimension. Moreover, our results suggest that d = 4 is not an upper critical dimension for the etching model, and that it fulfills the Galilean Invariance.

Published as: J. Phys. A: Math. Theor. 48 (2015) 035001 doi:10.1088/1751-8113/48/3/035001

PACS numbers: 81.15.Aa 05.10.-a 05.40.-a 68.35.Ja

Submitted to: J. Phys. A: Math. Gen.

1. Introduction

Over recent decades, surface dynamics has become an intense research topic in complexity. This interest has partially been motivated by the description of several real world system dynamics such as stochastic processes, weather and population dynamics. Under the statistical approach, the detailed structure of these systems is abstracted, and modelled in simple ways. Those models have been grouped into universality classes of similar dynamics [2].

Of particular interest in the study of growing surfaces is the KPZ equation [3]

$$\partial_t h(\vec{x}, t) = \mu \nabla^2 h + \frac{\lambda}{2} (\vec{\nabla} h)^2 + \eta(\vec{x}, t).$$
(1)

It describes the kinetics of a d dimensional surface in a space of d+1 dimensions. The roughness smoothing is controlled by the surface tension μ , λ quantifies the non-linear growth and η is the non-correlated noise. Besides its theoretical applications, the KPZ equation describes many real world systems, such as flame front propagation [4] and deposition of thin films [5].

For the particular case of the KPZ in 1 + 1 dimensions, the dynamic exponents have been known for more than twenty years [6, 7] and one exact solution was recently discussed by Sasamoto et al [8]. However, there are no such exact results for higher dimensions. In these cases the growth exponents are obtained by two approaches: numerical simulations and approximate methods.

The non-linear character of the KPZ equations leads to behaviors similar to those found in cellular automata models of atomistic surfaces. Some of the recent developments include extensions on the Eden Model [9], use of the high parallelism of GPU computation [10] and numerical integration of the KPZ equation [11]. Since simulations of large substrates and higher dimensionality are memory bounded and very time consuming, numerical approaches are limited by hardware availability.

By use of renormalization group techniques it has been conjectured that the KPZ equation is the field theory of many surface growth models, such as the Eden model, ballistic deposition, the RSOS model and the PNG model[12]. A rigorous proof has been provided by Bertini and Giacomin [13] in the case of the RSOS model.

Most stochastic models of surface dynamics with relaxation present the behavior described by the Family-Vicsek (FV) relation [14]. As shown in figure 1, the roughness w(t) grows initially as a power-law function of time, with exponent β . When $t \to \infty$ the roughness saturates at

$$w_s \propto L^{lpha},$$
 (2)

where L is the substrate size. These properties are expressed in the FV relation:

$$w(t,L) = w_s f(t/t_{\times},\beta) = \begin{cases} w_y t^{\beta} & \text{if } t \ll t_{\times} \\ w_s & \text{if } t \gg t_{\times} \end{cases}$$
(3)

The two regimes are separated by the saturation time t_{\times} , defined as the intersection of the two functions above, leading to

$$t_{\times} \propto L^{z},$$
 (4)

with $z = \alpha/\beta$.

Bearing in mind the attention obtained by the KPZ and related model, even if only numerical solutions were considered, one would expect most of its dynamics should be fully understood by now. However, that is not the case. For example, the absence of exact solutions leads to the much debated possibility of an upper critical dimension (UCD) d_c for the dynamic exponents. For a concise review see [15].

From the results of numerical experiments, mathematical expressions involving integers have been proposed to describe how the dynamic exponents of models belonging to the KPZ universality class depend on the dimension d, i.e. $\alpha = \alpha(d)$, $\beta = \beta(d)$ and z = z(d). The best known are those for the RSOS model, by Kim and Kosterlitz [16], for the Eden model [17] by Kerstész and Wolf, the heuristic approach to the strong-coupling regime by Stepanow [18] and a tentative method based on quantization of the exponents by Lässig[19]. Unfortunately, further numerical results have shown that these expressions are neither exact nor precise [20, 21, 22, 23].

Analytical methods such as mapping of the directed polymer [24], perturbation expansion [25] and mode-coupling techniques [26] among others [27, 28, 29, 30] suggest the value $d_c = 4$. On the other hand, such a limit was not found by numerical studies [17, 31, 32], or by the numerical and theoretical results obtained by Scharwartz and Perlsman [15].

In this work we contribute to the discussion regarding dynamic exponent values by extending the Etching Algorithm by Mello et al [1] to d+1 spatial dimensions. The exponents obtained in those works by simulations of this model are mostly compatible with the values of the KPZ equation.

Here we determine the exponents for $1 \le d \le 6$ and we compare them with other numerical results in the existing literature, concluding that if the UCD exists, it is no less than $d_c = 6$. Moreover, we show that this version of the etching model obeys the Galilean Invariance.

2. The etching model in d dimensions

Surface roughness obtained by numerical simulation of a discrete atomistic model often presents the FV scaling. Examples are the ballistic deposition (BD) [33] and the Wolf-Villain [34] model (WV).

One of those models is the etching algorithm, which is a simple atomistic model that mimics the etching of a crystalline solid by a liquid [1]. It was originally proposed for d = 1, in which case the scaling exponents are very close to those of the KPZ equation, namely $\alpha = 0.4961 \pm 0.0003$ and $\beta = 0.330 \pm 0.001$. For this reason the model is believed to belong to the KPZ universality class, although this has not been formally proven.

Some properties of this model have been investigated, such as its Kramers-Moyal coefficients and Markov length scale[35], maximum and minimum height distribution[36], height and roughness distributions in thin films[37] and a variation of the model on 2 + 1 dimensions used to test a novel method for roughness exponent estimation[38].

In the present work we investigate the dynamics and the exponents of the roughness of this model extended to d + 1 dimensions. For this model, the "solid" is a square lattice exposed to a solvent, and the removal probability of each cell is proportional to its exposed area. The cellular automata with d = 1 is

(i) at discrete instant T one horizontal site i = 1, 2..., L is randomly chosen;

(ii)
$$h_i(T+1) = h_i(T) + 1;$$

(iii) if $h_{i+\delta}(T) < h_i(T)$, do $h_{i+\delta}(T+1) = h_i(T)$, where $\delta = \pm 1$ are the first neighbours.

The general case i and δ are vectors and δ runs over the 2^d first neighbours of the hypercube. If L is the substrate length in each direction, the total number of sites is L^d . The normalized time t defines the time unity as L^d cellular automata iterations, i.e., $t = T/L^d$.

Note that (i) and (ii) introduce randomness in time and space, this is equivalent to the noise η in the KPZ equation. The off-diagonal condition (iii), combines the linear Laplacian term – which tends to smooth the surface reducing its curvature – with a nonlinear term, the lateral growth, equivalent to the Burgers equation. Of course this cellular automata is not the KPZ, but we expect it to mimic the KPZ dynamics for d + 1 dimensions as it does for 1 + 1.

For each dimension d, the simulations are performed with several substrate lengths L. For each value of d and L, the experiment is repeated several times, and the ensemble average taken to reduce noise. As commonly done in surface dynamics simulations, we apply periodic boundary conditions to reduce the unwanted finite length effects.

Figure 1 shows the roughness evolution for some substrate lengths of dimensions d = 1, 4 and 6 in a log-log scale. The same behavior appears for d = 2, 3 and 5 dimensions. The short range correlations develop at very small time scales $t \leq 1$, resulting in deviations from the FV. This transient plays an important role in determining the growing exponents, mainly for higher dimensions, where computer power limitations impose small values of L, leading to small values of t_{\times} . After that time all substrates show the expected power law like behavior for $t \ll t_{\times}$, saturating when $t \gg t_{\times}$.

3. The data collapse

Later in this work we obtain the parameters w_s , β and t_{\times} from our simulation data. Once the values of w_s and t_{\times} are known for every L of a given d, the corresponding data may be rescaled, resulting in the collapse predicted by the FV relation (3).

The parameters β , and t_{\times} are responsible for the collapse at $t \ll t_{\times}$, while the parameter w_s is responsible for the collapse at $t \gg t_{\times}$. If these parameters are to be obtained from fitting the roughness as a function of the time for each value of d and L, then this is the minimal set of parameters required to collapse the data. The agreement is verified in both extreme regions of figures 2a and 2b, indicating that these parameters were properly obtained.

4. Finding the dynamic exponents

Power law fitting (PL) is a common method used to determine the parameters of (3). It consists of fitting the values of w_y , β_L , and w_s by using the two expressions of (3) at $t \ll t_{\times}$ and $t \gg t_{\times}$. After this, the value of t_{\times} can be determined by the intersections of the functions of the two regimes.

In this work, we refine the usual power law fitting by using a numerical iterative data collapse. Our method consists of initially obtaining a set of exponents and using this initial set as a seed for the next curve. Using this simple technique, we observe a significant increase in precision for the case where d = 1, for which exact exponents are known.

The transient at $t \leq 1$ is a problem for small substrates, for which the value of t_{\times} may be so low that the roughness saturation mixes with the short range correlation,

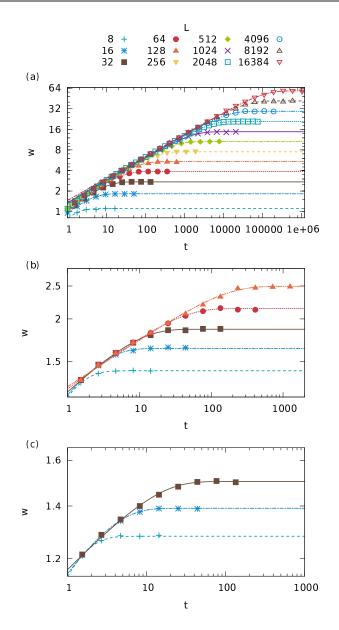


Figure 1. Roughness w(L, t) from the etching model as a function of time, for surfaces with (a) d = 1, (b) d = 4, and(c) d = 6, showing only data points for $t < 15t_{\times}$ for clarity. The lines are guides for illustration.

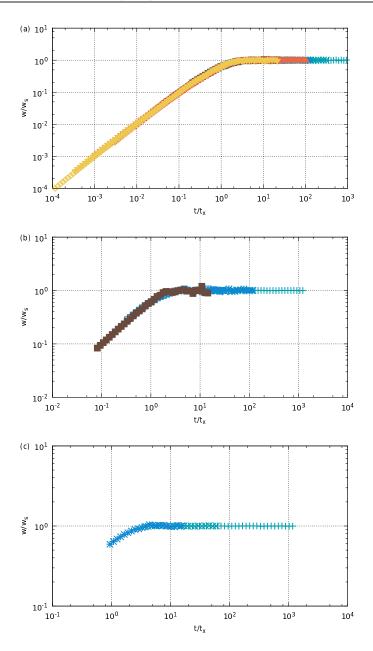


Figure 2. Collapse of the data from all values of L for each dimension d, (a) d = 1, (b) d = 4, and(c) d = 6. The collapse was achieved by applying the scales indicated in the labels of the axis. Only points with t > 10 were included in the above plot to exclude the transients at $t \leq 1$.

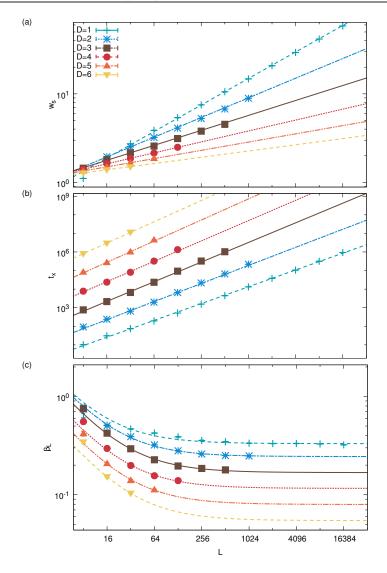


Figure 3. Parameters of (3) plotted as functions of L with d = 1...6. (a) $w_s(L)$, (b) $t_{\times}(L)$ multiplied by 10^d for better visualization, and (c) $\beta_L(L)$. In all simulations $L = 2^n$, with n integer.

affecting the evaluation of β and t_{\times} . For that reason, we do not expect the parameter β to be independent of L. To make this clear, we use the subscript L in the parameter β_L obtained in such a way.

The values of β_L , w_s and t_{\times} for each value of d and L were obtained from roughness fitting and plotted in figure 3.

As prescribed by the FV, $w_s \propto L^{\alpha}$ and $t_{\times} \propto L^z$, for a big enough L. When substrates are small, $t_{\times} \approx 1$, the power laws are disturbed by the transient behavior occurring at this time scale. Therefore, the exponents must rely more strongly on the points with higher values of L.

When performing the fitting of figure 3 we incorporated the error obtained from

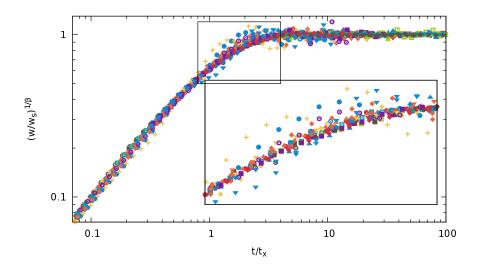


Figure 4. Collapse of the data from all values of L for all dimensions d. The collapse was achieved by applying the scales indicated in the labels of the axis. The inset contains a zoom around the saturation time t_x .

the roughness fitting. The fitting error is a combination of the error due to the stochastic data fluctuation and the error due to the deviation between the fitting function and the data. Since that deviation is strong at $t \leq 1$, the use of the fitting error from the roughness data in the fittings of figure 3 reduces the weight of the points with small L, because, in these cases, a significant part of the data has small values of t.

The fitting of power laws to the points of figures 3a-b leads, respectively, to the exponents α and z.

Because β_L is the main parameter controlling the curve shape at small values of t, it is also the parameter most strongly disturbed by the initial transient. If we define β as the asymptotic value of β_L , it can be found by using the points from figure 3c to do the finite size scaling

$$\beta_L = \beta \left(1 + \frac{A_0}{L^{\gamma}} \right). \tag{5}$$

Where $\gamma \approx 1$ and A_0 are parameters to be adjusted. From now on we will use the size independent value β .

5. Universality

In the last section we have seen that for a given dimension d when we scale the axes as $w \to w/w_s$ and $t \to t/t_{\times}$ all curves collapse in a single one. Since we know that the exponentes depends on the dimension. We conjecture how would those curves behave if now we scale the axes as $(w/w_s)^{\frac{1}{\beta}}$ and t/t_{\times} ? The results are exhibited in figure 4, where we plot all the curves for all dimension. We use a method of minimization of the error and from that we can obtain the collapse of all data, i.e. for all dimensions d and for all lengths L. That seems to be an universal behaviour. Moreover, the exponents obtained by this method are much more precise than when we have the collapse for just on single dimension d. It is notable that even considering that the y scale should amplify statistical noise, the data from all curves collapses very well around the saturation time t_{\times} , as well as the extremes for $t/t_{\times} \to \infty$ and $t/t_{\times} \to 0$

These results suggest that $(w/w_s)^{\frac{1}{\beta}} = g(t/t_{\times})$ where the function g(x) satisfy

$$w(t,L) = w_s g(t/t_{\times})^{\beta} = \begin{cases} w_y t^{\beta} & \text{if } t \ll t_{\times} \\ w_s & \text{if } t \gg t_{\times} \end{cases},$$
(6)

i.e. the FV relation.

6. Upper critical dimension and Galilean Invariance

Before presenting our results we present in Tables 1 and 2 the values of α and β from other authors. Ala-Nissila[23] performed simulations of the RSOS growth model for dimensions $d \ge 4$. Marinari et al [31] use a RSOS discretization of the surface, finding values for surfaces of up to 4 + 1 dimensions. Katzav And Schartz[39] obtained these exponents for ballistic deposition. Pagnani and Parisi[40] use multisurface coding on four dimensional RSOS model. Ódor et al[41] map growth models onto driven lattice gases of *d*-mers. Canet et al [42] developed a simple approximation of the nonpertubative renormalization group for the KPZ equation. Tang et al [21] propose a hypercube-stacking model.

Table 1. Growth exponent α as obtained from several authors.

d	Ala[23]	Ma[31]	Ka[39]	Od[41]	Ca[42]	Pa[40]
1	_	_	0.45	_	0.50	
2	_	0.393(3)	0.26	0.395(5)	0.33	
3	_	0.3135(15)	0.12	0.29(1)	0.17	
4	0.141(1)	0.255(3)	—	0.245(5)	0.075	0.2537(8)
5	—	—	—	0.22(1)	—	
6	_	_	_	_	_	

Table 2. Growth exponent β as obtained from several authors.

d	Ta[21]	Ala[23]	Od[41]
1	0.333(1)	_	0.333(5)
2	0.240(1)	—	0.240(1)
3	0.180(5)	—	0.184(5)
4	_	0.16(1)	0.15(1)
5	_	0.11(1)	0.115(5)
6	—	0.09(1)	_

Table 3 shows the values of α , β , and z obtained as described in the previous paragraphs for the etching model. Undoubtedly, the exponents are not constant for d > 4. Altogether, our results suggest that there is not an UCD $d_c \leq 6$, in agreement with previous results [17, 31, 32, 15].

d	α	β	z	$\alpha + z$
1	0.497(5)	0.331(3)	1.50(8)	2.00(1)
2	0.369(8)	0.244(2)	1.61(5)	1.98(2)
3	0.280(7)	0.168(1)	1.75(9)	2.03(2)
4	0.205(3)	0.116(3)	1.81(3)	2.02(1)
5	0.154(2)	0.079(3)	1.88(6)	2.04(1)
6	0.117(1)	0.054(1)	1.90(6)	2.01(1)

Table 3. Dynamic exponents obtained from the fittings of figure 3. A evidence of the precision of these exponents is the value of $\alpha + z$, which should be 2.

The renormalization group yields a version of the Galilean Invariance (GI) [43] for the KPZ equation as

$$\alpha + z = 2. \tag{7}$$

This relation is considered to be true for all dimensions, making it a reliable metric of exponent values for higher dimensions. The universality of this relation has been questioned in a recent work [44] where Wio et al demonstrate that it is possible for a system to show KPZ scaling without obeying the GI.

On the sixth column of table 3 we present our values of $\alpha + z$. It is difficult to compare our results concerning the GI with other authors because some of them use $z = \alpha/\beta$ and the GI to produce β and z. We have determined those exponents independently. The dynamic exponents obtained here are precise enough, up to 5 dimensions, allowing us to conclude that the GI holds for the etching model. However, it is interesting to note that previous works by Tang et al [45, 46] analysed the etching model on surfaces with a fractional dimension such as the Sierpinski Carpet (d = 1.465), the Sierpinski Arrowhead and the crab (d = 1.585). On both works, the expected condition of $\alpha + z = 2$ is not confirmed for such dimensions. This is worth to mention, however, it is not a surprise since fractal geometries are not continuos.

7. Conclusion

We have successfully generalized the etching model for d + 1 dimensions, which has characteristics similar to KPZ model, and also obtained the growth exponents for $d \leq 6$ and have shown the data collapse for several substrate lengths and dimensions see figure 4 This was obtained through a simple scaling of the axes, resulting in a perfect collapse of the data, at least up to d = 6.

We studied the dependence of the dynamic exponents with the dimension d. Our data suggest that there is no UCD $d_c = 4$ for the etching model. The exponents obtained here are precise enough to allow us to conclude that the GI holds for dimensions $d \leq 6$ integer. It is interesting to mention that the etching model on surfaces with a fractional dimension[45, 46] could violate the GI. If the Galilean Invariance is violated on fractal dimensions, such result should not be a surprise, since there is no continuum space transformations in fractal geometry.

To date, we have not presented a proof that the etching model is equivalent to the KPZ, such as the proof given by Bertini and Giacomin [13] for the RSOS model. The combination of the renormalization of probability of height distribution in a lattice [47] with recent scaling for asymptotic times [48] could yield some result to this problem.

Moreover we expect as well that we could obtain the function g discussed in the section V. We are working to show that in subsequent publications.

More than 20 years after the KPZ seminal work we still do not have a final solution for some important questions, nevertheless very good numerical methods and theoretical approaches have been suggested, which clearly indicates that this is still a very rich research field. We also hope that this work stimulates new research toward solutions to those problems.

Acknowledgments

This work was supported by the Conselho Nacional de Desenvolvimento Científico e Tecnologico (CNPQ), the Coordenação de Aperfeiçoamento de Pessoal de Nível Superior (CAPES), the Fundação de Apoio a Pesquisa do Distrito Federal (FAPDF), and the Companhia Nacional de Abastecimento (CONAB).

References

- B. A. Mello, A. Chaves, and F. A. Oliveira. Discrete atomistic model to simulate etching of a crystalline solid. *Physical Review E*, 63(4):041113, March 2001.
- [2] T. Family, F. Vicsek. Scaling of the active zone in the Eden process on percolation networks and the ballistic deposition model. *Journal of Physics A: Mathematical and General*, 18:L75, 1985.
- [3] M. Kardar, G. Parisi, and Y.C. Zhang. Dynamic scaling of growing interfaces. *Physical Review Letters*, 56(9):889–892, 1986.
- [4] N. Provatas, T. Ala-Nissila, M. Grant, and K. R. Elder. Flame propagation in random media. *Physical Review E*, 51(5):4232–4237, 1995.
- [5] A.E. Lita and J.E. Sanchez Jr. Effects of grain growth on dynamic surface scaling during the deposition of Al polycrystalline thin films. *Physical Review B*, 61(11):7692, 2000.
- [6] T. Hwa and E. Frey. Exact scaling function of interface growth dynamics. *Physical Review A*, 44(12):7873–7876, 1991.
- [7] E. Frey, U. C Täuber, and T. Hwa. Mode-coupling and renormalization group results for the noisy Burgers equation. *Physical review. E, Statistical physics, plasmas, fluids, and related interdisciplinary topics*, 53(5):4424–4438, May 1996.
- [8] T. Sasamoto and H. Spohn. One-Dimensional Kardar-Parisi-Zhang Equation: An Exact Solution and its Universality. *Physical Review Letters*, 104(23):230602, June 2010.
- S. Hosseinabadi, A. A. Masoudi, and M. Sadegh Movahed. Solid-on-solid model for surface growth in 2+1 dimensions. *Physica B: Condensed Matter*, 405(8):2072–2077, April 2010.
- [10] J. Kelling and G. Ódor. Extremely large-scale simulation of a Kardar-Parisi-Zhang model using graphics cards. *Physical Review E*, 84(6):061150, December 2011.
- [11] V. G. Miranda and F. D. A. Aarão Reis. Numerical study of the Kardar-Parisi-Zhang equation. *Physical Review E*, 77(3):031134, March 2008.
- [12] T Sasamoto and T Imamura. Fluctuations of the one-dimensional polynuclear growth model in half-space. Journal of statistical physics, 115(May), 2004.
- [13] L. Bertini. Stochastic Burgers and KPZ equations from particle systems. Communications in mathematical physics, 183(3):571–607, 1997.
- [14] F. Family and T. Vicsek. Dynamics of fractal surfaces. World Scientific, Singapore, 1991.
- [15] M. Schwartz and E. Perlsman. Upper critical dimension of the Kardar-Parisi-Zhang equation. *Physical Review E*, 85(5):050103, May 2012.
- [16] J. M. Kim, J.M. Kosterlitz, and T. Ala-Nissila. Surface growth and crossover behaviour in a restricted solid-on-solid model. *Journal of Physics A: Mathematical and General*, 24:5569, 1991.
- [17] K. Moser, J. Kertész, and D.E. Wolf. Numerical solution of the Kardar-Parisi-Zhang equation in one, two and three dimensions. *Physica A: Statistical Mechanics and its Applications*, 178(2):215–226, 1991.
- [18] S. Stepanow. Heuristic approach to the strong-coupling regime of the Kardar-Parisi-Zhang equation. *Physical Review E*, 55(5):R4853–R4856, May 1997.

- M. Lässig. Quantized scaling of growing surfaces. Physical review letters, 80(11):2366-2369, March 1998.
- [20] B. M. Forrest and L. H. Tang. Surface roughening in a hypercube-stacking model. *Physical review letters*, 64(12):1405–1408, 1990.
- [21] L. H. Tang, B. M. Forrest, and D. E. Wolf. Kinetic surface roughening. II. Hypercube-stacking models. *Physical Review A*, 45(10):7162–7179, 1992.
- [22] T. Ala-Nissila, T. Hjelt, J. M. Kosterlitz, and O. Venäläinen. Scaling exponents for kinetic roughening in higher dimensions. *Journal of Statistical Physics*, 72(1-2):207–225, 1993.
- [23] T. Ala-Nissila. Comment on Upper critical dimension of the Kardar-Parisi-Zhang equation. *Physical review letters*, 80(4):9007, 1998.
- [24] T. Halpin-Healy. Diverse manifolds in random media. Physical review letters, 62(4):442–445, January 1989.
- [25] K. J. Wiese. On the Perturbation Expansion of the KPZ Equation. Journal of Statistical Physics, 93(1/2):143–154, October 1998.
- [26] J. K. Bhattacharjee. Upper critical dimension of the Kardar-Parisi-Zhang equation. Journal of Physics A: Mathematical and General, 31:L93–L96, 1998.
- [27] M. Lässig. On the renormalization of the Kardar-Parisi-Zhang equation. Nuclear Physics B, 50:559–574, 1995.
- [28] M. Lässig and H. Kinzelbach. Upper critical dimension of the Kardar-Parisi-Zhang equation. *Physical review letters*, 85(5 Pt 1):050103, May 1997.
- [29] A. J. McKane T. Blum. Improved Pertubation theory for the Kadar-Parisi-Zhang Equation. *Physical Review E*, 52(5):4741–4744, 1995.
- [30] M. A. Moore, T. Blum, J. P. Doherty, and M. Marsili. Glassy Solutions of the Kadar-Parisi-Zhang Equation. *Physical Review Letters*, 74(21):4257–4260, 1995.
- [31] E. Marinari, A. Pagnani, and G. Parisi. Critical exponents of the KPZ equation via multi-surface coding numerical simulations. *Journal of Physics A*, 33(2):8181, 2000.
- [32] E. Marinari, A. Pagnani, G. Parisi, and Z. Rácz. Width distributions and the upper critical dimension of Kardar-Parisi-Zhang interfaces. *Physical Review E*, 65(2):026136, January 2002.
- [33] M.J. Vold. Computer simulation of floc formation in a colloidal suspension. Journal of Colloid Science, 18(7):684–695, 1963.
- [34] D. E. Wolf and J. Villain. Growth with Surface Diffusion. Europhysics Letters (EPL), 13(5):389– 394, November 1990.
- [35] S. Kimiagar, G. R. Jafari, and M. R. R. Tabar. Markov analysis and KramersMoyal expansion of the ballistic deposition and restricted solid-on-solid models. *Journal of Statistical Physics*, 2008(02):P02010, February 2008.
- [36] T. J. Oliveira and F. D. A. Aarão Reis. Maximal-and minimal-height distributions of fluctuating interfaces. *Physical Review E*, 77:041605, 2008.
- [37] T. Paiva and F. D. A. Aarão Reis. Height and roughness distributions in thin films with KardarParisiZhang scaling. Surface Science, 601(2):419–424, January 2007.
- [38] F. D. A. Aarão Reis. Roughness fluctuations, roughness exponents and the universality class of ballistic deposition. *Physica A: Statistical Mechanics and its Applications*, 364:190–196, May 2006.
- [39] E. Katzav and M. Schwartz. What is the connection between ballistic deposition and the Kardar-Parisi-Zhang equation? *Physical Review E*, 70(6):1–8, December 2004.
- [40] Andrea Pagnani and Giorgio Parisi. Multisurface coding simulations of the restricted solid-onsolid model in four dimensions. *Physical Review E*, 87(1):010102, January 2013.
- [41] G. Ódor, B. Liedke, and K. H. Heinig. Directed d-mer diffusion describing the Kardar-Parisi-Zhang-type surface growth. *Physical Review E*, 81(3):031112, March 2010.
- [42] L. Canet, H. Chaté, B. Delamotte, and N. Wschebor. Nonperturbative Renormalization Group for the Kardar-Parisi-Zhang Equation. *Physical Review Letters*, 104(15):150601, April 2010.
- [43] H. E. Stanley A. L. Barabasi. Fractal concepts in surface growth. Cambridge University Press, 1995.
- [44] H. Wio, J. Revelli, R. Deza, C. Escudero, and M. de La Lama. Discretization-related issues in the Kardar-Parisi-Zhang equation: Consistency, Galilean-invariance violation, and fluctuationdissipation relation. *Physical Review E*, 81(6):066706, June 2010.
- [45] G. Tang, Z. Xun, R. Wen, K. Han, H. Xia, D. Hao, W. Zhou, X. Yang, and Y. Chen. Discrete growth models on deterministic fractal substrate. *Physica A: Statistical Mechanics and its Applications*, 389(21):4552–4557, November 2010.
- [46] Z. Xun, Y. Zhang, Y. Li, H. Xia, D. Hao, and G. Tang. Dynamic scaling behaviors of the discrete growth models on fractal substrates. *Journal of Statistical Mechanics: Theory and Experiment*, 2012(10):P10014, October 2012.

- [47] F. A. Oliveira, B. A. Mello, and I. M. Xavier Jr. Scaling transformation of random walk distributions in a lattice. *Physical Review E*, 61(6):7200–7203, 2000.
- [48] R. M. S. Ferreira, M. V. S. Santos, C. C. Donato, J. S. Andrade Jr, and F. A Oliveira. Analytical results for long-time behavior in anomalous diffusion. *Physical Review E*, 86(2):021121, August 2012.