Beyond Forward Shortcuts: Fully Convolutional Master-Slave Networks (MSNets) with Backward Skip Connections for Semantic Segmentation

Abrar H. Abdulnabi^{1,2} Stefan Winkler² Gang Wang³

¹ School of EEE, Nanyang Technological University (NTU), Singapore
² Advanced Digital Sciences Center (ADSC), University of Illinois at Urbana-Champaign, Singapore
³ Alibaba Group

Abstract

Recent deep CNNs contain forward shortcut connections; i.e. skip connections from low to high layers. Reusing features from lower layers that have higher resolution (location information) benefit higher layers to recover lost details and mitigate information degradation. However, during inference the lower layers do not know about high layer features, although they contain contextual high semantics that benefit low layers to adaptively extract informative features for later layers. In this paper, we study the influence of backward skip connections which are in the opposite direction to forward shortcuts, i.e. paths from high layers to low layers. To achieve this - which indeed runs counter to the nature of feed-forward networks – we propose a new fully convolutional model that consists of a pair of networks. A 'Slave' network is dedicated to provide the backward connections from its top layers to the 'Master' network's bottom layers. The Master network is used to produce the final label predictions. In our experiments we validate the proposed FCN model on ADE20K (ImageNet scene parsing), PASCAL-Context, and PASCAL VOC 2011 datasets.

1. Introduction

Deep Convolutional Neural Networks (CNNs) achieve impressive performance on many computer vision tasks, including image classification [23, 31, 17], object detection [29] and semantic segmentation [26, 6, 41]. Deep CNNs extract hierarchical features by applying successive pooling and convolution layers with classifiers in an end-to-end trainable network [40].

Fully Convolutional Networks (FCNs) [26] are a natural extension of deep CNNs (e.g. [31] is adapted for image segmentation). Unlike image classification, where only a single prediction is expected per image, the task is to generate a prediction label map for the whole input image. To maintain the original image resolution, FCNs employ upsampling layers to undo the effect of the downsampling produced by the pooling layers. Interestingly, FCNs contain skip connections from early pooling layers (*pool*3 and *pool*4) to upsampling layers. Such forward shortcut connections have two benefits: one is to avoid information degradation during the training process as evidenced by the residual block identity mapping in [17]; the other is to integrate bottom layer features, which usually contain detailed low information for label prediction in the inference process.

In FCNs (or general deep CNNs), when extracting bottom layer features, the network is not aware of information at higher layers. This is actually a drawback: if bottom layers understand the context earlier, they can adaptively extract more informative features. For example, when labeling a car image region, once the bottom layers know the region contains a car, they may focus on the car-like visual patterns. Based on this motivation, we propose backward skip connections which transfer information from higher layers to bottom layers directly. Figure 1 shows some interesting examples where our MSNet model (MSNet-FB2) is able to correctly label the object regions meanwhile other baselines fail. We can notice in these sample images that the overall high-level context plays an important role in discriminating the central object. Backward skip connections that are provided in our model help to pass such high-layer information as early as possible to low layers to extract informative features.

Specifically, in our paper we observe the following: *higher layers features are substantial to be conditioned on in the lower layers*. Directly skipping and fusing features from the high layers back to lower layers shows consistently better results throughout our experiments.

Given the fact that layers are stacked in a feed-forward manner in CNNs, connecting layers backward seems im-

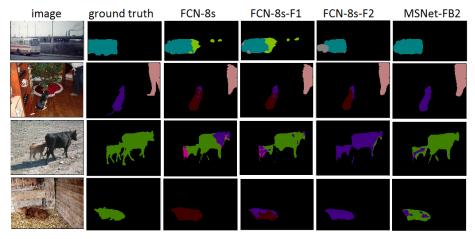


Figure 1. (Best viewed in color). Refer to Section 4.2 for baseline definitions. Our MSNet model (last column) can correctly label object regions as the backward skip connections allow the lower layers to learn more informative features by receiving information from higher layers (contextually-aware). The sample images are from PASCAL VOC 2011 [14] validation set.

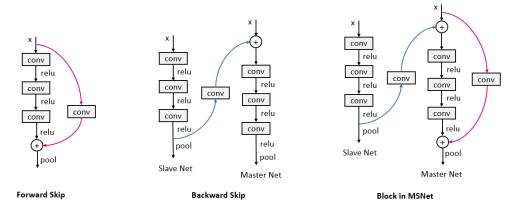


Figure 2. 'Forward skip' is an illustration of one forward skip connection in our own baseline FCN-8s-F1. 'Backward Skip' is our proposed design where we align two networks, a Master and Slave. The Slave network provides the backward skip connections from its higher layers to the Master network lower layers. 'Block in MSNet' shows an illustration of our final model's skip connections, where additional forward skip connections have been added to the Master.

possible as it would create cyclic loops inside the network. We overcome this problem by designing a pair of networks, each of which is originally an FCN-8s model. Only one of them – the 'Master' – is used to produce label predictions. The other network – the 'Slave' – is only responsible for providing the backward skip connections from its higher layers to the Master's lower layers. The whole Master-Slave Network (MSNet) model is trained end-to-end. We evaluate our models on competitive benchmarks: ADE20K [44], PASCAL-Context [28] and PASCAL VOC 2011 [14], and we observe that our novel networks significantly outperform baselines which don't engage backward skip connections.

2. Related Work

There are two research directions in the literature to tackle image segmentation, the first is by developing different CNN architectures which mainly evolve the idea of skip connections into different forms and designs, and the second is incorporating contextual modeling methods to collect different (multi-scale) contextual information that benefit local pixel classification.

2.1. Evolution of Skip Connections in CNNs

Highway Networks [33] propose to shortcut the flow through gating units to ease the training of a very deep CNN. ResNets [17] show competitive results by proposing to shortcut the flow through similar identity mapping connections. The basic idea is to skip from one layer (leaving some layers in between) and aggregate/sum with other later layer (usually by simple additive function). The skip connection can be gated/learnable or can be engaged directly (identity connection) and accompanied with prior convolutions, pooling or upsampling if needed. When FCNs are developed for segmentation [26], they propose skip connections that are designed to aggregate multi-scale feature maps of different channel dimensions. Similarly, simple convolutions are employed while skipping to further rematch feature dimensions prior fusing the feature maps. Beside, upsampling /bilinear interpolation is also employed to rematch feature spacial dimensions in case if the feature maps are being fused in different resolutions (transposed convolution can be also used instead). ResNets and Highway networks are considered to have shorter skips compared to FCNs which contain much longer skips (many layers are skipped in between) [13]. Follow up works are developed to provide different styles of skips (both long and short) such as Stochastic Depth [19] and Swapout [32]. Meanwhile DenseNets are also proposed to have extremely dense forward skip connections (such as each layer is densely connected to all proceeding layers) [18, 20]. Another orthogonal line of works propose skips but in wider version of CNNs [39, 34]. Different from all these forward skip connections, our model is designed with backward skip connections.

2.2. CNNs and Contextual Modeling

Engaging larger contextual information from other regions are usually important for local pixel classification. CNNs implicitly employ contextual information through its natural integration of multi-scale (hierarchical) features across the layers. However, excessively enlarging the receptive fields in the convolutions layers to capture longer/global context is insufficient [43]. Skip connections in FCNs can be considered as one solution to overcome this limitation by aggregating the intermediate features for classification [26]. Other works propose to explicitly encode global contextual information by stacking Recurrent Neural Network layers (RNNs) within CNNs. RNNs and their variants like Long Short-Term Memory networks (LSTMs) and Gated Recurrent Units (GRUs) are effective in encoding the dependency between different image regions and thus encode the global contextual information into local representations [43, 30]. Another line of works consider mainly the convolution operations and applied Atrous and dilated convolutions to perform contextual modeling [38, 7]. Conditional Random Fields (CRFs) and Markov Random Fields (MRFs) are also used to model the contextual label dependency [7, 42, 24]. Most of the proposed methods stack CRFs on top of the classification layers in CNNs to serve as a post processing stage and can further capture the co-occurrence relationships between labels. However, our model is intended to improve the original FCNs structure and thus complementary to all these proposed models in the literature (e.g. our model can be easily extended and trained with RNNs or stacked with CRFs)

3. Fully Convolutional MSNets

While existing artificial CNNs have only forward connections, the biological brain – for example in the visual system – has complex connections of ample recurrent feedback between neurons [10, 11]. This inspired us to evolve FCNs to have variable length of backward skip connections to mimic those feedback connections in the brain.

The forward skip connections in basic FCN model encourage the reuse of feature maps from bottom layers to top layers and help to recover better resolution. In our model, we upgrade the FCN to contain backward skip connections from top layers to bottom layers. These connections enable the lower layers to be aware of higher-level information and context, as a result, the lower layers can extract features which are more informative for higher layers. In this section, we provide the details of our proposed model. First, we briefly review our first baseline which is 'FCN-8s' structure [26] since we adopt it as our basic building blocks in our MSNet model. Second, we further extend and improve FCN-8s to contain more forward skip connections and propose another two strong baselines. Third, we introduce our MSNet model that contains the backward skip connections only and discuss about the specifics of the proposed design. Finally, we further enhance our MSNet so that the Master network is upgraded into one of our improved baselines in addition to its backward skip connections.

3.1. Baseline Models

FCN originally are designed to extend image classification networks like the VGG Net [31] to tackle image segmentation. FCN architecture consists of: 1) a downsampling path that contains mainly seven convolutional blocks separated by five pooling layers (stacked in an alternating manner); 2) an upsampling path that contains upsampling layers to recover the original input resolution; 3) skip forward connections that are branched from the downsampling path and fused to the upsampling path to aid in recovering the lost spatial information and to produce detailed segmentation. The early design 'FCN-32s' does not include skip connections, whereas FCN-16s has one skip connection from *pool4* layer, and FCN-8s has skip connections from both pool4 and pool3 layers. Figure 3 shows the basic FCN-8s structure in the Slave network model. As shown in the downsampling path in the network, almost all the convolutional blocks contain 2-3 convolutions in addition to 2-3 non-linear activation layers (ReLU) inserted in between. Except for the last two convolutional blocks, they contain 3 fully-connected layers, 2 ReLUs and 2 dropout layers.

While FCN-8s only has two forward skip connections to the upsampling layers, we add extra forward skip connections to construct stronger baselines. While designing the baseline structures, our main consideration is: *skipping from where to where and how many skips are ad*-

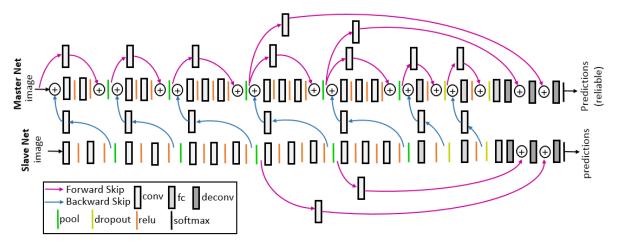


Figure 3. (Best viewed in colors). A detailed overview of our MSNet-FB1 model. The model consists of two networks; Master and Slave. Slave is a basic FCN-8s. The Master is a FCN-8s-F1 (as our baseline) and contains the backward skip connections taken from the Slave network. The forward propagation starts in the Slave network, and then the generated feature maps are fed back to lower layers in the Master network serving as backward skip connections within the Master. Notice that the backward skip connection (blue arrows) are exactly the inverse of the forward skip connections (purple arrows).

equate. We gradually add skips and shrink their lengths from low to high layers while recording the performance. Throughout the experimentation we observe that having at least one forward skip connection within the convolutional blocks and multiple skips from the direct preceding blocks provide most of the improvement gain in the performance (notice that blocks are separated by pooling or dropout layers). However, densely connecting each block to all preceding block is costly (as the network capacity will also grow), thus, the number of skip connections from neighboring blocks should be set properly.

We develop two stronger FCN-8s-based baselines with more forward skip connections. If the input to a convolutional block L is \mathbf{x}_L (in our FCN-8s model, $L = \{1, 2, 3, ..., 7\}$), the output from it is \mathbf{y}_L , which becomes \mathbf{x}_{L+1} after a successive pooling or dropout layers. Mathematically, the general formula for adding N forward skip connections from direct preceding blocks to block L is:

$$\mathbf{y}_{L} = \mathcal{F}(\mathbf{x}_{L}) + \sum_{l=L-(N-1)}^{L} W_{l} \mathbf{x}_{l}$$
(1)

where $1 \le N \le L$ and W_l is a convolutional transformation to rematch the feature dimensions¹. $\mathcal{F}(.)$ is a convolutional block function that consists of multiple convolutions and non-linear activations (ReLU).

FCN-8s-F1: the design of our first baseline is a special case of Equation (1) where N = 1. In this case, each block has one skip connection within itself (from its beginning to

its end) and the formula becomes:

$$\mathbf{y}_L = \mathcal{F}(\mathbf{x}_L) + W_L \mathbf{x}_L \tag{2}$$

FCN-8s-F2: in the design of our second baseline, we add more skips from previous blocks, where we set N = 3 and the formula becomes:

$$\mathbf{y}_L = \mathcal{F}(\mathbf{x}_L) + W_L \mathbf{x}_L + W_{L-1} \mathbf{x}_{L-1} + W_{L-2} \mathbf{x}_{L-2} \quad (3)$$

where $W_{L|L-1|L-2}$ are convolutional transformations (not shared). Notice that $W_{L-1|L-2}$ are accompanied with extra pooling layers beside the convolutions to rematch feature map spatial dimensions.

3.2. Master-Slave Network Design

In this paper, we propose to add backward skip connections to FCNs. However, if we simply add them in an FCN, we will create cyclic loops in the network, thus, training becomes a problem. To overcome this challenge, we propose a Master-Slave network design.

Figure 3 shows in details our proposed final structure. The model consists of two FCN-8s networks (*none* of their parameters are shared). Only one network which is the Master is considered to produce reliable final predictions. The other network which is the Slave is only responsible to feed the Master with the required backward skip connections. The Slave is not provided with any backward skip connections from the Master network and its predictions are totally ignored. However, both networks are optimized to minimize similar losses.

Notice that the backward skip connections are the inverse of our forward skip connections as previously formulated in Equation (1). Hence, the general formula for adding P

¹In our experiments, we notice that adding a convolution layer to transform the feature map even if they originally have similar dimensions works better than directly aggregating them.

backward skip connections to block L of the Master network is denoted as:

$$\mathbf{y}_{L}^{m} = \mathcal{F}(\mathbf{x}_{L}^{m} + \sum_{l=L}^{L+(P-1)} U_{l} \mathbf{y}_{l}^{s})$$
(4)

where \mathbf{y}_L^m is the output of block L in the Master network and \mathbf{y}_L^s is the output of block L in the Slave network (m and s refer to Master and Slave). U_l is a convolutional transformation applied on the feature maps from the Slave network.

Based on Equation (4), our Master network can learn to discover visual patterns from \mathbf{x}_L^m that are more compatible with \mathbf{y}_L^s .

In our model designs, we define two structures as counterparts to our previously designed baselines. **MSNet-B1** is the inverse of FCN-8s-F1 while **MSNet-B2** is the inverse of FCN-8s-F2. In MSNet-B1, each block in the Master network is provided with one backward skip from the Slave (from the end of the peer block in the Slave). In MSNet-B2, each block in the Master network is provided with multiple backward skip connections from proceeding blocks in the Slave network (we set P = 3).

We further upgrade our Master network to also have internal dense forward skip connections similar to our baselines. Overall, the forward and backward skip connections in block L in the Master network are formulated as:

$$\mathbf{y}_{L}^{m} = \mathcal{F}(\mathbf{x}_{L}^{m} + \sum_{l=L}^{L+(P-1)} U_{l} \mathbf{y}_{l}^{s}) + \sum_{l=L-(N-1)}^{L} W_{l} \mathbf{x}_{l}^{m} \quad (5)$$

where W_l and U_l are convolutional transformations.

In summary, our model mainly contains three types of components in the downsampling path: 1) convolutional block; 2) forward-skip-fuse (skip forward through a convolution layer and fuse in a summation layer); 3) backward-skip-fuse (skip backward through a convolution layer and a summation layer). Forward-skip-fuse may contain an extra pooling layer if the fusion is between multi-scale feature maps. Similarly, backward-skip-fuse may have an upsampling layer to properly fuse the multi-scale feature maps. Details of these components are shown in Figure 4. The Figure visualize an example with L = 3, N = 3 and P = 3 in MSNet-FB2 model.

4. Experiments

We evaluate our method on three competitive image segmentation benchmark datasets: ADE20K, PASCAL-Context and PASCAL VOC 2011. We provide evaluation details of our proposed network and other hyperparameters and design choices.

4.1. Datasets

ADE20K [44] has 20210 training, 2000 validation and 3352 testing images. It is created for the ImageNet scene

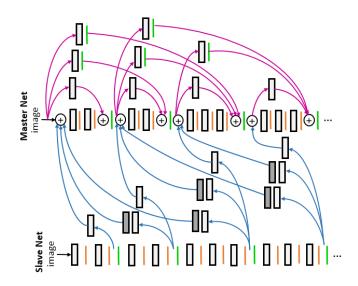


Figure 4. (Best viewed in colors). An illustration of several convolutional blocks of our MSNet-FB2 with dense skip connections. Notice that the Master network is FCN-8s-F2. We set P = 3 and N = 3. Here the dense backward skip connections are in inverse directions to the dense forward skip connections. Refer to Figure 3 for the Legend.

parsing challenge. The segmentation task in this dataset is to label each pixel to one of the 150 semantic classes.

PASCAL-Context [28] has 4998 training images and 5105 testing images. The images are sampled originally from the PASCAL VOC 2010 dataset and re-labeled at the pixel-level for the segmentation task. In total, there are 540 classes, however, in our experiments we only consider the task of labeling 59 classes (most frequent classes) for evaluation.

PASCAL VOC 2011 [14] have around 11287 training images, 736 images as validation set and 1111 testing images. The task here is to classify each pixel into one of 21 categories, including 20 foreground object classes and one background class.

Evaluation We use three main metrics to evaluate our method following the recent literature: the percentage of all correctly classified pixels - Pixel Accuracy (**PA**), Per-class Accuracy (**CA**), and the Intersection-Over-Union (**IU**).

4.2. Baselines and Methods

In summary, our baselines and models are:

FCN-8s: the basic FCN structure with two forward skip connections from *pool*3 and *pool*4.

FCN-8s-F1: improved FCN-8s structure that contains more forward skip connections within each convolutional block (refer to Section 3.1 for details).

FCN-8s-F2: densely connected FCN-8s structure that

Algorithm	ADE20K			PASCAL-Context			PASCAL VOC 2011		
	PA(%)	CA(%)	IU	PA(%)	CA(%)	IU(%)	PA(%)	CA(%)	IU(%)
FCN-8s	71.3	40.3	29.4	67.5	52.3	39.1	91.2	77.6	65.5
FCN-8s-F1	73.5	41.2	31.4	70.7	52.3	40.7	91.1	76.4	66.0
MSNet-B1	75.1	42.7	32.9	71.8	52.5	41.7	92.1	77.6	68.3
MSNet-FB1	74.8	41.7	32.5	73.3	53.5	42.1	91.9	77.2	67.7
FCN-8s-F2	73.7	42.0	31.7	69.0	51.1	38.8	91.9	77.5	66.9
MSNet-B2	75.2	43.0	33.3	71.9	50.6	39.7	92.0	78.0	68.6
MSNet-FB2	75.7	43.8	33.8	70.1	50.3	39.9	92.3	80.3	69.2

Table 1. Results on the ADE20K [44] (validation set), PASCAL-Context [28] and PASCAL VOC 2011 (validation set) [14]. Refer to Section 4.2 for detailed definitions.

contains N = 3 forward skip connections (refer to Section 3.1 for details).

MSNet-B1: a Master-Slave network model where the backward skip connections from the Slave network to the Master network are in inverse direction to the forward skip connections in FCN-8s-F1. Here, the Master and Slave networks are basic FCN-8s models.

MSNet-B2: similar to MSNet-B1, but the backward skip connections from the Slave network to the Master network are in inverse direction to the forward skip connections proposed in baseline FCN-8s-F2. The number of the backward skips are set to P = 3.

MSNet-FB1: similar to MSNet-B1, but the Master is upgraded to be our baseline FCN-8s-F1. The Slave network is basic FCN-8s.

MSNet-FB2: similar to MSNet-B2, but the Master is upgraded to be our baseline FCN-8s-F2. The Slave network is basic FCN-8s.

4.3. Optimization Details

MSNet is end-to-end differentiable and trainable using the backpropagation algorithm (we use the stochastic gradient descent (SGD) with momentum). Both the Master and the Slave networks are trained to minimize the cross entropy log-loss averaged over all image patches (we only consider the semantically labeled ones), but they are *not* jointly trained. In the forward pass, the propagation begins in the Slave network. When it reaches the first backward skip connections, it triggers the propagation in the Master network to start. The execution order is alternating between both networks to make sure that all the feature maps of the backward skip connections are generated prior to any forward propagation in a lower layer in the Master network. In the backward pass, the execution order is reversed.

Hyperparameters like the momentum is initialized and fixed to 0.9, meanwhile the learning rate is initialized to 10^{-5} , and it decays exponentially with the rate of 10% after 10 epochs, and after 5 epochs when it finish the first 30 epochs. We follow [26] to train our basic FCN-8s models. We initialize all our networks with the VGG ImageNet-

Algorithm	~Train (ms)	\sim Test (ms)	
FCN-8s	183.4	55.6	
FCN-8s-F1	195.4	54.6	
FCN-8s-F2	238.4	65.6	
MSNet-B1	388.3	108.7	
MSNet-B2	411.7	114.7	
MSNet-FB1	409.2	113.4	
MSNet-FB2	475.4	130.2	
FCN-8s-F1 FCN-8s-F2 MSNet-B1 MSNet-B2 MSNet-FB1	195.4 238.4 388.3 411.7 409.2	$54.6 \\ 65.6 \\ 108.7 \\ 114.7 \\ 113.4$	

Table 2. We report training and testing run time on the validation set of ADE20K (averaged over 20 trials for an input image of 384×384 on NVIDIA GeForce GTX Titan X and the companion CPU is Intel Xeon E5-2650 v2 at 2.60GHz).

Algorithm		Test		
	PA(%)	CA(%)	IU(%)	IU(%)
MSNet-FB1	91.9	77.2	67.7	69.3
MSNet-FB1+CRF	92.4	78.3	68.9	70.3
MSNet-FB2	92.3	80.0	69.2	70.5
MSNet-FB2+CRF	92.8	80.9	70.3	71.4

Table 3. Results on the validation and testing sets of PAS-CAL VOC 2011 [14]. MSNet-*+CRF refers to applying fullyconnected CRF on top of the label predictions generated from our MSNet models (post processing step).

pretrained model [31]. We used the publicly available Mat-ConvNet MATLAB implementations [35]. The reported results are based on the model trained for 50 epochs. After we generate the class likelihood per each pixel in the image, we calculate the cross entropy loss for training. Thus, the error signal of each image is averaged across all valid/semantically-labeled pixels (we ignore the contribution of unlabeled pixels in the loss calculation). We also report the learning and inference run time of our baselines and our methods as shown in Table 2.

4.4. Results

Table 1 show the prediction results on the ADE20K, PASCAL-Context and PASCAL VOC 2011 datasets.

Adding Backward Shortcuts helps: our model MSNet-B1 improves over FCN-8s by 3.5%, 2.6% and 2.8% respectively (IU). While MSNet-B2 improves over FCN-8s by 3.9%, 0.6% and 3.1% respectively (IU). The experiments show that the higher layers' features are indeed important during lower layers' features extraction. Higher abstractions can help lower layers to learn more informative lower features (as high-level context is explored early).

Backward and Forward Shortcuts are complementary: as shown in Table 1, MSNet-FB1 improves over FCN-8s-F1 by 1.1%, 1.4% and 1.7% respectively (IU). While MSNet-FB2 improves over FCN-8s-F2 by 2.1%, 1.1% and 2.3% respectively (IU). The results show that both types of skip connections are complementary and important. We notice the MSNet-FB2 performs better than MSNet-FB1 on PASCAL VOC and ADE20K, but worse on PASCAL Context. This may be due to that MSNet-FB2 is more dense and complex (higher capacity) and thus require more training data to generalize better. For example, ADE20K contains the highest number of training examples and MSNet-FB2 performs well on it.

Backward Shortcuts outperform Forward Shortcuts: interestingly, MSNet-B2 which contains only backward skip connections outperforms both baselines FCN-8s-F1 and FCN-8s-F2 in all datasets. Similarly, MSNet-B1 consistently outperform its counterpart FCN-8s-F1. These findings show that high layers' features are indeed beneficial for extracting more informative low features.

MSNets are complementary to CRFs: In order to evaluate the orthogonality of our MSNet with other common methods like CRF, we perform post-processing on top of MSNet using the Fully-connected Conditional Random Fields implementations [22]. Fully-connected CRF is one of the most common contextual modeling methods applied in scene labeling (it is one of the state-of-the-art works that applied in [6, 7]). As shown in Table 3, MSNet-FB2+CRF and MSNet-FB1-CRF outperform MSNet-FB2 and MSNet-FB1 by at least 1.0% respectively. This performance gain illustrates that our proposed method is complementary to other existing frameworks.

Qualitative Results of MSNets: we show the qualitative accuracy results in Figure 5. The quality of the label predictions is significantly improved over FCN-8s as more forward skip connections are engaged (the baselines) and also when backward skip connections are engaged (MSNet models).

Comparison with the State-of-the-art: we compare the performance of our MSNet models with other state-of-theart methods on image segmentation. Notice that we didn't engage any additional training data (like from Microsoft Common Objects in Context (MS COCO) dataset [12]). We also didn't employ any Batch Normalization layers as our main focus is to improve the original design of FCNs. It is also important to mention that there are some methods that use different settings than us like adopting very deep Residual Networks [17] (e.g. [41], [36] and [7]) or employ-

Algorithm	PA(%)	CA(%)	IU(%)
FCN-8s [26]	65.9	46.5	35.1
FCN-8s [21]	67.5	52.3	39.1
DeepLab [7]	-	-	37.6
DeepLab-CRF [7]	-	-	39.6
HO-CRF [2]	-	-	41.3
CNN-CRF [24]	71.5	53.9	43.3
CRF-RNN [42]	-	-	39.3
ParseNet [25]	67.5	52.3	39.1
ConvPP-8 [37]	-	-	41.0
PixelNet [4]	-	51.5	41.4
O2P [5]	-	-	18.1
CFM [9]	-	-	34.4
BoxSup [8]	-	-	40.5
MSNet-FB1	73.0	53.5	42.1

Table 4. Performance comparison on PASCAL-Context [28].

Algorithm	PA(%)	CA(%)	IU(%)
SegNet [3]	71.0	31.1	21.6
FCN-8s [26]	71.3	40.3	29.4
DilatedNet [38]	73.6	44.6	32.3
Cascade-SegNet [44]	71.8	37.9	27.5
Cascade-DilatedNet [44]	74.5	45.4	34.9
MSNet-FB2	75.7	43.8	33.8

Table 5. Performance comparison on the validation set from ADE20K [44].

Algorithm	IU(%)
BerkeleyRC [1]	39.1
SDS [16]	52.6
R-CNN [15]	47.9
FCN-8s [26]	62.7
FCN-8s [21]	67.5
Zoomout [27]	64.4
CRF-RNN[42]	72.4
MSNet-FB2	70.5

Table 6. Average performance comparison on the test set from PASCAL VOC 2011 [14].

ing Dilated convolutions [7]. However, we use VGG-based networks, and note our backward skip techniques can be potentially used as well to enhance their models. The quantitative results comparison on ADE20K, PASCAL-Context and PASCAL VOC 2011 datasets are listed in Table 5, 4 and 6 respectively. Notice that in Table 4, we compare on the validation set of ADE20K. For Table 6, we evaluate on PASCAL VOC 2011 test set. Our models perform competitively on all datasets to those models which have similar sittings with us.

5. Conclusions

In this paper, a new type of skip connection is presented. We upgraded the structure of FCN-8s with two designs: first

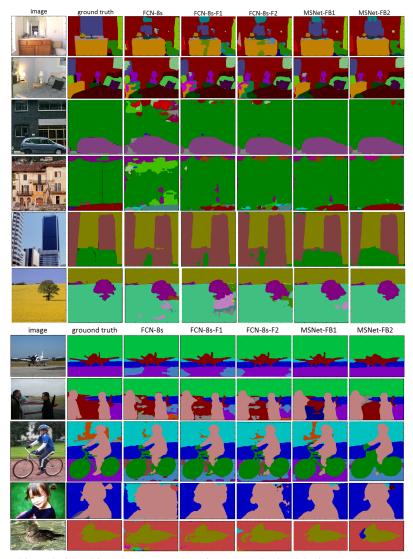


Figure 5. (Best to be zoomed in and viewed in colors) Examples of some qualitative labeling results. For each row, we show the input image, its ground truth, label prediction maps for FCN-8s, FCN-8s-F1, FCN-8s-F2 and our proposed models MSNet-FB1 and MSNet-FB2. The test images are from ADE20K validation set [44] (top) and PASCAL-Context [28] (bottom). The MSNet-FB1 and MSNet-FB2 have extra backward skip connections and improve the quality of the label prediction maps compared with baselines. The FCN-F2 and FCN-F2 baselines improve over FCN-8s as they have more forward skip connections.

we add more forward skip connections from lower layers to higher layers (beside its original two skips from *pool3* and *pool4*), and second we propose new backward skip connections that fuse higher layers feature maps into lower layers. In order to achieve this, we design our model as a pair of Master and Slave networks. They are twin versions of FCN-8s, however, the Master is upgraded with more forward skips. The Slave is only responsible for feeding the Master with backward skip connections from its higher layers to the Master lower layers. The Master is accountable to produce the final prediction maps. Our experiments show that lower layers can adaptively extract more informative and beneficial features if they are aware as early as possible with high layer feature representations.

References

- P. Arbelaez, M. Maire, C. Fowlkes, and J. Malik. Contour detection and hierarchical image segmentation. In *TPAMI*, 2011.
- [2] A. Arnab, S. Jayasumana, S. Zheng, and P. H. Torr. Higher order conditional random fields in deep neural networks. *CoRR*, 2016.
- [3] V. Badrinarayanan, A. Kendall, and R. Cipolla. Segnet: A deep convolutional encoder-decoder architecture for image segmentation. *CoRR*, abs/1511.00561, 2015.

- [4] A. Bansal, X. Chen, B. Russell, A. Gupta, and D. Ramanan. Pixelnet: Towards a general pixel-level architecture. *CoRR*, 2016.
- [5] J. Carreira, R. Caseiro, J. Batista, and C. Sminchisescu. Semantic segmentation with second-order pooling. In *ECCV*, 2012.
- [6] L. Chen, G. Papandreou, I. Kokkinos, K. Murphy, and A. L. Yuille. Semantic image segmentation with deep convolutional nets and fully connected crfs. In *ICLR*, 2015.
- [7] L. C. Chen, G. Papandreou, I. Kokkinos, K. Murphy, and A. L. Yuille. Deeplab: Semantic image segmentation with deep convolutional nets, atrous convolution, and fully connected crfs. *CoRR*, 2016.
- [8] J. Dai, K. He, and J. Sun. Boxsup: Exploiting bounding boxes to supervise convolutional networks for semantic segmentation. *ICCV*, 2015.
- [9] J. Dai, K. He, and J. Sun. Convolutional feature masking for joint object and stuff segmentation. In CVPR, 2015.
- [10] P. Dayan and L. F. Abbott. Theoretical neuroscience. *The MIT Press*, 806, 2001.
- [11] G. Deco and T. S. Lee. The role of early visual cortex in visual integration: a neural model of recurrent interaction. *European Journal of Neuroscience*, 2004.
- [12] J. Deng, W. Dong, R. Socher, L. J. Li, K. Li, and L. Fei-Fei. Microsoft coco: Common objects in context. In ECCV, 2014.
- [13] M. Drozdzal, E. Vorontsov, G. Chartrand, S. Kadoury, and C. Pal. The importance of skip connections in biomedical image segmentation. *CoRR*, abs/1608.04117, 2016.
- [14] M. Everingham, L. Van Gool, C. K. I. Williams, J. Winn, and A. Zisserman. The PASCAL Visual Object Classes Challenge 2011 (VOC2011) Results. http://www.pascalnetwork.org/challenges/VOC/voc2011/workshop/index.html.
- [15] R. B. Girshick, J. Donahue, T. Darrell, and J. Malik. Rich feature hierarchies for accurate object detection and semantic segmentation. *CVPR*, 2014.
- [16] B. Hariharan, P. Arbelaez, R. B. Girshick, and J. Malik. Simultaneous detection and segmentation. *ECCV*, 2014.
- [17] K. He, X. Zhang, S. Ren, and J. Sun. Deep residual learning for image recognition. *CoRR*, abs/1512.03385, 2015.
- [18] G. Huang, Z. Liu, and K. Q. Weinberger. Densely connected convolutional networks. *CoRR*, abs/1608.06993, 2016.
- [19] G. Huang, Y. Sun, Z. Liu, D. Sedra, and K. Q. Weinberger. Deep networks with stochastic depth. *CoRR*, abs/1603.09382, 2016.
- [20] S. Jégou, M. Drozdzal, D. Vázquez, A. Romero, and Y. Bengio. The one hundred layers tiramisu: Fully convolutional densenets for semantic segmentation. *CoRR*, abs/1611.09326, 2016.
- [21] L. Jonathan, S. Evan, and D. Trevor. Fully convolutional networks for semantic segmentation. *CoRR*, 2016.
- [22] P. Krahenbuhl and V. Koltun. Efficient inference in fully connected crfs with gaussian edge potentials. In *NIPS*, 2011.
- [23] A. Krizhevsky, I. Sutskever, and G. E. Hinton. Imagenet classification with deep convolutional neural networks. In *NIPS*, 2012.

- [24] G. Lin, C. Shen, I. D. Reid, and A. van den Hengel. Efficient piecewise training of deep structured models for semantic segmentation. *CoRR*, 2015.
- [25] W. Liu, A. Rabinovich, and A. C. Berg. Parsenet: Looking wider to see better. *CoRR*, 2015.
- [26] J. Long, E. Shelhamer, and T. Darrell. Fully convolutional networks for semantic segmentation. In *CVPR*, 2015.
- [27] M. Mostajabi, P. Yadollahpour, and G. Shakhnarovich. Feedforward semantic segmentation with zoom-out features. In *CVPR*, 2015.
- [28] R. Mottaghi, X. Chen, X. Liu, N.-G. Cho, S.-W. Lee, S. Fidler, R. Urtasun, and A. Yuille. The role of context for object detection and semantic segmentation in the wild. In *CVPR*, 2014.
- [29] S. Ren, K. He, R. B. Girshick, and J. Sun. Faster R-CNN: towards real-time object detection with region proposal networks. *CoRR*, abs/1506.01497, 2015.
- [30] B. Shuai, Z. Zuo, G. Wang, and B. Wang. Dag-recurrent neural networks for scene labeling. In CVPR, 2016.
- [31] K. Simonyan and A. Zisserman. Very deep convolutional networks for large-scale image recognition. *CoRR*, abs/1409.1556, 2014.
- [32] S. Singh, D. Hoiem, and D. A. Forsyth. Swapout: Learning an ensemble of deep architectures. *CoRR*, abs/1605.06465, 2016.
- [33] R. K. Srivastava, K. Greff, and J. Schmidhuber. Highway networks. *CoRR*, abs/1505.00387, 2015.
- [34] S. Targ, D. Almeida, and K. Lyman. Resnet in resnet: Generalizing residual architectures. *CoRR*, abs/1603.08029, 2016.
- [35] A. Vedaldi and K. Lenc. Matconvnet convolutional neural networks for matlab. In *Proceeding of the ACM Int. Conf. on Multimedia*, 2015.
- [36] Z. Wu, C. Shen, and A. van den Hengel. Bridging category-level and instance-level semantic image segmentation. *CoRR*, 2016.
- [37] S. Xie, X. Huang, and Z. Tu. Top-down learning for structured labeling with convolutional pseudoprior. *CoRR*, 2016.
- [38] F. Yu and V. Koltun. Multi-scale context aggregation by dilated convolutions. *CoRR*, 2016.
- [39] S. Zagoruyko and N. Komodakis. Wide residual networks. *CoRR*, abs/1605.07146, 2016.
- [40] M. D. Zeiler and R. Fergus. Visualizing and understanding convolutional networks. In ECCV, 2014.
- [41] H. Zhao, J. Shi, X. Qi, X. Wang, and J. Jia. Pyramid scene parsing network. *CoRR*, abs/1612.01105, 2016.
- [42] S. Zheng, S. Jayasumana, B. Romera-Paredes, V. Vineet, Z. Su, D. Du, C. Huang, and P. H. S. Torr. Conditional random fields as recurrent neural networks. In *ICCV*, 2015.
- [43] Y. Zhicheng, Z. Hao, J. Yangqing, B. Thomas, and Y. Yizhou. Combining the best of convolutional layers and recurrent layers: A hybrid network for semantic segmentation. arXiv preprint arXiv:1603.04871, 2016.
- [44] B. Zhou, H. Zhao, X. Puig, S. Fidler, A. Barriuso, and A. Torralba. Semantic understanding of scenes through the ADE20K dataset. *CoRR*, abs/1608.05442, 2016.