Modulation-doped β-(Al_{0.2}Ga_{0.8})₂O₃/Ga₂O₃ Field-Effect Transistor

Sriram Krishnamoorthy ^{1, a, b)}, Zhanbo Xia ^{1, a, b)}, Chandan Joishi ^{1, 2}, Yuewei Zhang¹, Joe McGlone ¹, Jared Johnson ³, Mark Brenner ¹, Aaron R. Arehart ¹, Jinwoo Hwang ³, Saurabh Lodha² and Siddharth Rajan ^{1, 3, b)}

¹Department of Electrical & Computer Engineering, The Ohio State University, Columbus, OH 43210, USA ²Department of Electrical Engineering, Indian Institute of Technology Bombay, Mumbai 400 076, India ³Department of Materials Science and Engineering, The Ohio State University, Columbus, OH 43210, USA

^{a)} Sriram Krishnamoorthy and Zhanbo Xia contributed equally to this work

^{b)} Authors to whom correspondence should be addressed.

Electronic mail: krishnamoorthy.13@osu.edu, xia.104@osu.edu, rajan.21@osu.edu

Abstract

Modulation-doped heterostructures are a key enabler for realizing high mobility and better scaling properties for high performance transistors. We report the realization of modulation-doped twodimensional electron gas (2DEG) at β -(Al_{0.2}Ga_{0.8})₂O₃/ Ga₂O₃ heterojunction using silicon delta doping. The formation of a 2DEG was confirmed using capacitance voltage measurements. A modulation-doped 2DEG channel was used to realize a modulation-doped field-effect transistor. The demonstration of modulation doping in the β -(Al_{0.2}Ga_{0.8})₂O₃/ Ga₂O₃ material system could enable heterojunction devices for high performance electronics.

Beta- Gallium Oxide^{1,2} (GO) is a promising ultra-wide band gap material with a band gap of 4.6 eV. Its large band gap and availability of bulk substrates grown using melt-based growth techniques^{3,4,5,6,7,8,9,10,11,12} make it attractive for high power¹³, high frequency, and optoelectronic^{14,15} applications. Field effect transistors^{16,17,18,19,20,21} and diodes with up to 1 kV^{22} breakdown have been demonstrated by several groups using both beta and other polymorphs of GO. Most transistor results in this material system¹⁶⁻²¹⁾ have been based on field-effect transistors with relatively thick channels, using Schottky or metal-oxide gate structures for charge modulation. However, as in conventional III-V semiconductors, two-dimensional electron gas (2DEG) channels provide several advantages for scaling of devices, as well as for higher mobility²³. In particular, in the case of GO, where the room-temperature bulk mobility is relatively low, the screening of phonon scattering in high density 2D electron gases has been predicted to lead to significantly higher mobility²⁴. This high mobility combined with the vertical scaling enabled by 2DEGs would be very beneficial for a range of high performance device applications that exploit the large band gap of GO. Recently, such a scaled thin channel approach using delta impurity doping was used to realize a delta-doped FET²⁵ with high transconductance and current density. A modulation-doped structure would enable higher mobility than a delta-doped layer by reducing the effect of impurity scattering.

Al₂O₃ is stable in the corundum polytype while Ga₂O₃ has multiple polytypes, with the monoclinic crystal structure (β -Ga₂O₃) being the most stable. Alloying of Al with β -Ga₂O₃ to realize β -(Al_xGa_{1-x})₂O₃ (AGO) has been investigated²⁶ and Al₂O₃ mole fraction as high as 61% was reported while maintaintaining phase purity for molecular beam epitaxy-grown films²⁷. Al₂O₃ mole fraction up to 80% have been reported for AGO powders prepared using solution combustion synthesis²⁸ and pulsed laser deposition²⁹. Evidence of modulation doping has also

been reported in at the AGO/GO heterojunction using unintentional doping of the AGO³⁰. In this work, we report on the electrical characteristics of a delta modulation-doped epitaxial AGO/GO heterostructure and demonstrate a modulation-doped AGO/GO modulation-doped field effect transistor (MODFET).

An AGO/GO modulation-doped heterostructure (epitaxial stack shown in Figure 1(a)) was grown on Fe-doped (010) β -Ga₂O₃ semi-insulating substrates³¹. The epitaxial structure consisted of 125 nm unintentionally-doped (UID) GO buffer layer and a 21 nm AGO barrier layer with delta doping in the AGO barrier. AGO spacer layer thickness of 3 nm was used to maximize the modulation doping efficiency. Before initiating the growth, the substrate was heated up to 800 °C to remove adsorbed impurities on the substrate to avoid any parasitic channel in the buffer layer. The sample was grown³² by oxygen plasma- assisted molecular beam epitaxy using a Ga flux of 8 x 10⁻⁸ Torr, Oxygen plasma power of 300W, and chamber pressure of 1.5 x 10⁻⁵ Torr. AGO was grown³³ using an Al flux of 1.6 x 10⁻⁸ Torr while keeping Ga flux at 8×10^{-8} Torr. For the delta-doped layer, the Si shutter was opened for 7 seconds (0.25 nm), with the Si cell temperature set to 925° C. While multiple delta-doped layers were used to achieve high charge density in our earlier report²⁵, we used a single sheet of delta-doped layer with a lowered target doping density of ~ $9.5 \times 10^{12} \text{ cm}^{-2}$ in this work. The doping density was lowered to enable complete modulation of the 2DEG charge. High resolution X-ray diffraction (HRXRD) measurements was used to determine the composition of the AGO barrier layer (Fig. 1(b)). Assuming pseudomorphic growth, the peak separation between the AGO and the Ga₂O₃ peak was used to determine the Al composition³⁴ of the AGO barrier layer as 20%. The full width half maximum (FWHM) value of the AGO peak was measured to be 0.24 deg, which is higher than the typical thickness-related broadening observed in AlGaN/GaN heterostructures for the same

barrier layer thickness (0.2 deg FWHM for AlGaN peak), indicating that the crystalline quality of the AGO layer can be improved further. Atomic force microscopy (Fig. 1(c)) indicates smooth surface morphology with an rms roughness of 0.7 nm. The cross-sectional scanning transmission electron microscope (STEM) image of a sample grown using identical growth conditions is shown in Fig. 1 (d). The STEM image clearly shows the presence of AGO/GO heterojunction with a nominal thickness of 20-21 nm for the AGO layer.

Ohmic contacts were formed using a side-metal contact, where the ohmic regions were etched down to 40 nm, thick Ti (60 nm)/ Au (50 nm)/ Ni (100 nm) metal was deposited, and annealed at 470°C in N₂ ambient for 1 min in a rapid thermal anneal system. Mesa isolation was carried out using BCl₃- based ICP-RIE etch, and gate metal stack of Ni/Au/Ni was deposited on the sample surface to form a Schottky barrier contact. Hall measurements were carried out using patterned van der Pauw structures, and sheet charge density of 5 x 10^{12} cm⁻² and mobility of 74 cm²/Vs were measured (sheet resistance of ~ 16.7 kΩ/square).

Capacitance-voltage characterization (Fig. 2(a)) (10 kHz) showed characteristic accumulation behavior indicating the presence of a 2D electron gas. A total sheet charge density of 8.5 x 10^{12} cm⁻² was extracted from the CV curve. Anti-clockwise hysteresis of approximately 0.1 V was observed in double-sweep CV measurements suggesting motion of charged ions or defects within the structure. Further characterization is required to understand the observed hysteresis behavior. No frequency dispersion was observed between CV measurements at 1 kHz and 10 kHz. CV measurements could not be performed at higher frequencies due to the high series resistance in this structure.

The discrepency between the charge density measured using Hall measurements and the CV charge is attributed to the incomplete ionization of donors in AGO at equilibrium ($V_{GS} = 0$

V). Delta doping in the AGO barrier layer results in reduction of seperation between AGO conduction band edge and the fermi level. This results in a reduced energy difference between the donor energy level and the fermi level, leading to incomplete ionization of donors at equilibirum. When a negative gate bias is applied, the conduction band in the delta-doped AGO layer and the donor energy level are pulled up relative to the fermi level, resulting in increased ionization of donors. The donor ionization process continues with increased negative bias until all the donors are completely ionized. When the donors are completely ionized, further increase in negative gate bias voltage depletes the 2DEG at the heterojunction. Hence CV characterization is expected to overstimate the 2DEG equilibrium charge density. Furthermore, modulation of the ionized donors with gate bias results in a parasitic capacitance parallel to the 2DEG capacitance affecting the extraction of 2DEG characterisitics (charge location) exclusively from CV measurements.

The apparent charge concentration profile extracted from CV characteristics is shown in Fig.2 (b). We have taken into account the spread of dielectric constant (10 ^{35,36}- 13 ³⁷) reported in the litreature. It should be noted that the dielectric constant of GO/AGO along the (010) orientation has not been characterized yet. The charge profile extracted from the CV measurements clearly shows charge confinement. Location of the apparent charge profile peak (assuming $\varepsilon_r = 13$) at the dopant site is due to the effect of the parasitic capacitance resulting from donor ionization, which is confirmed from CV simulation explained below.

The equilibrium energy band diagram (Fig. 3(a)) was calculated using self-consistent Schrodinger-Poisson simulations (bandeng)³⁸, for a nominal Al₂O₃ molefraction of 20% for the AGO barrier. Material parameters (ϵ - relative permittivity, m^{*}_e – effective electron mass, Φ_B – AGO surface barrier, ΔE_c – AGO/GO conduction band offset) were based on previous experimental and theoretical estimates and are listed in Table 1. The Schottky barrier height was extracted to be 1.4 eV using internal photoemission measurements [see Supplementary material Fig. S1]. The calculated equilibrium sheet charge (5 x 10^{12} cm⁻²) matches well with the experiment (Hall measurement) if an AGO/GO conduction band offset of 0.6 eV and a donor energy level of 135 meV (E_C – E_D) is assumed in AGO. This would indicate that the band gap difference²⁷ appears completely as conduction band offset in AGO/GO heterojunction. The Si donor sheet density in the delta-doped layer was set to be 9.5 ×10¹² cm⁻². The simulated CV curve matched well with the experiments when the dielectric constant was assumed to be 13³⁷. Further detailed experiments are required to measure band offsets and donor energy level in AGO.

Material Property	Value
Ga_2O_3 bandgap	4.6 eV
$(Al_{0.2}Ga_{0.8})_2O_3\\ bandgap$	5.2 eV ⁽²⁹⁾
ΔE_{c}	0.6 eV
3	10 ^(35,36) – 13 ⁽³⁷⁾
E _C - E _D	135 meV
m [*] _e	0.27
$\Phi_{\rm B}$	1.4 eV

TABLE I. Material parameters used for AGO/GO band diagram simulation

Electrical characterisitcs of the AGO/GO MODFET is shown in Fig. 4. Due to the nonohmic source/drain contacts (Supplementary information Fig. S2) and high contact resistance, the transistor characterisitcs were measured on I-shaped structures consisting of wide source/drain contact/access regions ($W_{contact} = 100 \ \mu m$) and a narrow channel region ($W_{channel} = 2 \ \mu m$), (Fig. 4 (a)). The maximum current (Figure 4 (a)) normalized with respect to the channel width was measured to be 5.5 mA/mm. Measurements on devices with different channel width and length dimensions clearly indicate that the measured current density is rather limited by the contacts (Fig. S3, Table S1). The pinch-off voltage of -3 V measured in the transfer characteristics (Fig. 5(b)) was similar to the pinch-off voltage in the CV characteristics, and an on-off ratio of 2.5 x 10⁵ was obtained. A peak transconductance of 1.75 mS/mm was measured. While this report of modulation doping in such a transistor structure shows the feasibility of this approach, further growth optimization would be needed to achieve the optimal mobility.

In summary, we report modulation doped $(Al_{0.2}Ga_{0.8})_2O_3/Ga_2O_3$ heterostructures with evidence of carrier transfer from the $(Al_{0.2}Ga_{0.8})_2O_3$ layer to the Ga₂O₃ layer. Early results on field effect transistors confirm the presence of a 2D electron gas. Further work on improving the transport and resistance in such devices could enable the realization of high performance heterostructure devices based on the AGO/GO material system.

Supplementary Material:

See supplementary material for internal photoemission characterization of the $Ni/(Al_{0.2} Ga_{0.8})_2O_3$ barrier height, source/drain contact characterization, and the effect of device width, length on maximum drain current of AGO/GO MODFET.

Acknowledgement:

We acknowledge funding from Office of Naval Research, Grant Number N00014-12-1-0976 (EXEDE MURI). We acknowledge funding from The Ohio State University Institute of Materials Research (IMR) Multidisciplinary Team Building Grant. We thank Air Force Research Laboratory, WPAFB, Dayton Ohio for support.

Figure Captions

Figure 1: (Color online) (a) Epitaxial structure , (b) High resolution X-ray diffraction characterization, (c) Atomic force microscopy image of a typical sample surface, and (d) cross-section STEM image of AGO/GO MODFET grown on insulating Fe-doped GO substrate.

Figure 2: (Color online) (a) Experimental capacitance-voltage characteristics of AGO/GO MODFET, (b) apparent electron concentration profile extracted from CV measurements for dielectric constant values of 10 and 13.

Figure 3: (Color online) (a) Experimental capacitance-voltage characteristics of AGO/GO MODFET, (b) apparent electron concentration profile extracted from CV measurements for dielectric constant of 10 and 13.

Figure 4: (Color online) (a) Output characteristics and (b) transfer characteristics of AGO/GO MODFET sample C showing FET operation with charge modulation, pinch-off and a high ON/OFF ratio.

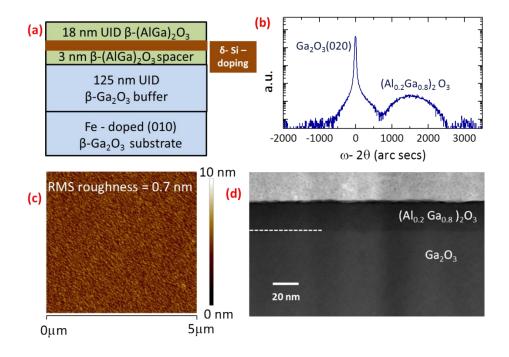


Figure 1

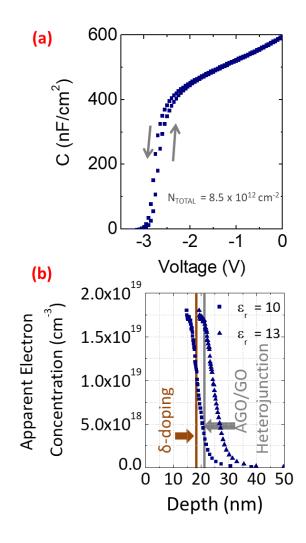


Figure 2

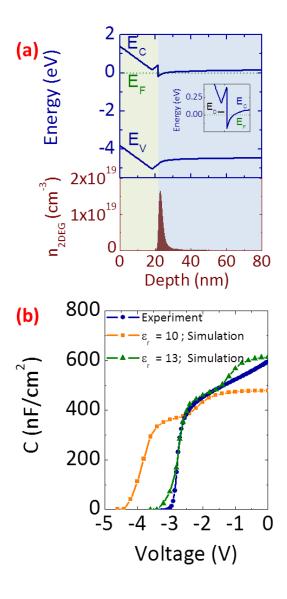


Figure 3

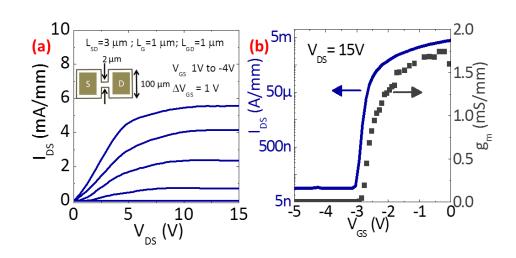


Figure 4

REFERENCES

¹ Tippins, H. H. "Optical absorption and photoconductivity in the band edge of β - Ga 2 O 3." *Physical Review* 140, no. 1A, A316 (1965).

² Lorenz, M. R., J. F. Woods, and R. J. Gambino. "Some electrical properties of the semiconductor β Ga2O3." *Journal of Physics and Chemistry of Solids* 28, no. 3, 403-404 (1967).

³ Galazka, Z., R. Uecker, K. Irmscher, M. Albrecht, D. Klimm, M. Pietsch, M. Brützam, R. Bertram, S. Ganschow, and R. Fornari. "Czochralski growth and characterization of β-Ga2O3 single crystals." *Crystal Research and Technology* 45, no. 12, 1229-1236 (2010).

⁴ Irmscher, K., Z. Galazka, M. Pietsch, R. Uecker, and R. Fornari. "Electrical properties of β-Ga2O3 single crystals grown by the Czochralski method." *Journal of Applied Physics* 110, no. 6, 063720 (2011).

⁵ Aida, Hideo, Kengo Nishiguchi, Hidetoshi Takeda, Natsuko Aota, Kazuhiko Sunakawa, and Yoichi Yaguchi. "Growth of β -Ga2O3 single crystals by the edge-defined, film fed growth method." *Japanese Journal of Applied Physics* 47, no. 11R, 8506 (2008).

⁶ Víllora, Encarnación G., Kiyoshi Shimamura, Yukio Yoshikawa, Takekazu Ujiie, and Kazuo Aoki. "Electrical conductivity and carrier concentration control in β-Ga 2 O 3 by Si doping." *Applied Physics Letters* 92, no. 20, 202120 (2008).

⁷ Zhang, Jungang, Bin Li, Changtai Xia, Guangqing Pei, Qun Deng, Zhaohui Yang, Wusheng Xu Hongsheng Shi, Feng Wu, Yongqing Wu, Jun Xu, "Growth and spectral characterization of β -Ga 2 O 3 single crystals." *Journal of Physics and Chemistry of Solids* 67, no. 12, 2448-2451 (2006).

⁸ Víllora, Encarnación G., Kiyoshi Shimamura, Yukio Yoshikawa, Kazuo Aoki, and Noboru Ichinose. "Large-size β-Ga 2 O 3 single crystals and wafers." *Journal of Crystal Growth* 270, no. 3, 420-426 (2004).

⁹ Tomm, Y., P. Reiche, D. Klimm, and T. Fukuda. "Czochralski grown Ga 2 O 3 crystals." *Journal of crystal growth* 220, no. 4, 510-514 (2000).

¹⁰ Ueda, Naoyuki, Hideo Hosono, Ryuta Waseda, and Hiroshi Kawazoe. "Synthesis and control of conductivity of ultraviolet transmitting β -Ga 2 O 3 single crystals." *Applied Physics Letters* 70, no. 26, 3561-3563 (1997).

¹¹ Oishi, Toshiyuki, Yuta Koga, Kazuya Harada, and Makoto Kasu. "High-mobility β -Ga2O3 () single crystals grown by edge-defined film-fed growth method and their Schottky barrier diodes with Ni contact." *Applied Physics Express* 8, no. 3, 031101 (2015).

¹² Nikolaev, V. I., V. Maslov, S. I. Stepanov, A. I. Pechnikov, V. Krymov, I. P. Nikitina, L. I. Guzilova, V. E. Bougrov, and A. E. Romanov. "Growth and characterization of β-Ga 2 O 3 crystals." *Journal of Crystal Growth* 457, 132-136 (2017).

¹³ Higashiwaki, Masataka, Hisashi Murakami, Yoshinao Kumagai, and Akito Kuramata. "Current status of Ga2O3 power devices." *Japanese Journal of Applied Physics* 55, no. 12, 1202A1 (2016).

¹⁴ Oshima, Takayoshi, Takeya Okuno, Naoki Arai, Norihito Suzuki, Harumichi Hino, and Shizuo Fujita. "Flame detection by a β-Ga2O3-based sensor." *Japanese Journal of Applied Physics* 48, no. 1R, 011605 (2009).

¹⁵ Singh Pratiyush, Anamika, Sriram Krishnamoorthy, Swanand Vishnu Solanke, Zhanbo Xia, Rangarajan Muralidharan, Siddharth Rajan, and Digbijoy N. Nath. "High responsivity in molecular beam epitaxy grown β -Ga2O3 metal semiconductor metal solar blind deep-UV photodetector." *Applied Physics Letters* 110, no. 22 (2017): 221107.

¹⁶ Higashiwaki, Masataka, Kohei Sasaki, Takafumi Kamimura, Man Hoi Wong, Daivasigamani Krishnamurthy, Akito Kuramata, Takekazu Masui, and Shigenobu Yamakoshi. "Depletion-mode Ga2O3 metal-oxide-semiconductor field-effect transistors on β -Ga2O3 (010) substrates and temperature dependence of their device characteristics." *Applied Physics Letters* 103, no. 12, 123511 (2013).

¹⁷ Wong, Man Hoi, Kohei Sasaki, Akito Kuramata, Shigenobu Yamakoshi, and Masataka Higashiwaki. "Field-plated Ga 2 O 3 MOSFETs with a breakdown voltage of over 750 V." *IEEE Electron Device Letters* 37, no. 2, 212-215 (2016).

¹⁸ Green, Andrew J., Kelson D. Chabak, Eric R. Heller, Robert C. Fitch, Michele Baldini, Andreas Fiedler, Klaus Irmscher, Günter Wagner, Zbigniew Galazka, Stephen E. Tetlak, Antonio Crespo, Kevin Leedy, Gregg H. Jessen, "3.8-MV/cm Breakdown Strength of MOVPE-Grown Sn-Doped \$\ beta \$-Ga 2 O 3 MOSFETs." *IEEE Electron Device Letters* 37, no. 7, 902-905 (2016).

¹⁹ Hwang, Wan Sik, Amit Verma, Hartwin Peelaers, Vladimir Protasenko, Sergei Rouvimov, Huili Xing, Alan Seabaugh, Wilfried Haensch, Chris Van de Walle, Zbigniew Galazka, Martin Albrecht, Roberto Fornari and Debdeep Jena, "High-voltage field effect transistors with widebandgap β -Ga2O3 nanomembranes." *Applied Physics Letters* 104, no. 20, 203111 (2014).

²⁰ Zhou, Hong, Kerry Maize, Gang Qiu, Ali Shakouri, and Peide D. Ye. "\b {eta}-Ga2O3 on Insulator Field-effect Transistors with Drain Currents Exceeding 1.5 A/mm and Their Selfheating Effect." *arXiv preprint arXiv:1703.06197* (2017).

²¹ Chabak, Kelson D., Neil Moser, Andrew J. Green, Dennis E. Walker Jr, Stephen E. Tetlak, Eric Heller, Antonio Crespo, Robert Fitch, Jonathan P. McCandless, Kevin Leedy, Michele Baldini, Gunter Wagner, Zbigniew Galazka, Xiuling Li, and Gregg Jessen, "Enhancement-mode Ga2O3 wrap-gate fin field-effect transistors on native (100) β -Ga2O3 substrate with high breakdown voltage." *Applied Physics Letters* 109, no. 21 (2016): 213501. ²² Konishi, Keita, Ken Goto, Hisashi Murakami, Yoshinao Kumagai, Akito Kuramata, Shigenobu Yamakoshi, and Masataka Higashiwaki. "1-kV vertical Ga2O3 field-plated Schottky barrier diodes." *Applied Physics Letters* 110, no. 10, 103506 (2017).

²³ Mimura, Takashi, Satoshi Hiyamizu, Toshio Fujii, and Kazuo Nanbu. "A new field-effect transistor with selectively doped GaAs/n-AlxGa1-xAs heterojunctions." *Japanese journal of applied physics* 19, no. 5, L225 (1980).

²⁴ Ma, Nan, Nicholas Tanen, Amit Verma, Zhi Guo, Tengfei Luo, Huili Xing, and Debdeep Jena. "Intrinsic electron mobility limits in β-Ga2O3." *Applied Physics Letters* 109, no. 21, 212101 (2016).

²⁵ Krishnamoorthy, Sriram, Zhanbo Xia, Sanyam Bajaj, Mark Brenner, and Siddharth Rajan.
"Delta-doped Beta-Gallium Oxide Field Effect Transistor." *Appl. Phys. Express*, 10, 051102 (2017).

²⁶ Roy, Rustum, V. G. Hill, and E. F. Osborn. "Polymorphism of Ga2O3 and the System Ga2O3—H2O." *Journal of the American Chemical Society* 74, no. 3, 719-722 (1952).

²⁷ Oshima, Takayoshi, Takeya Okuno, Naoki Arai, Yasushi Kobayashi, and Shizuo Fujita. "β-Al2xGa2-2xO3 Thin Film Growth by Molecular Beam Epitaxy." *Japanese Journal of Applied Physics* 48, no. 7R, 070202 (2009).

²⁸ Krueger, Benjamin W., Christopher S. Dandeneau, Evan M. Nelson, Scott T. Dunham, Fumio S. Ohuchi, and Marjorie A. Olmstead. "Variation of Band Gap and Lattice Parameters of β -(AlxGa1- x) 2O3 Powder Produced by Solution Combustion Synthesis." *Journal of the American Ceramic Society* 99, no. 7, 2467-2473 (2016).

²⁹ Zhang, Fabi, Katsuhiko Saito, Tooru Tanaka, Mitsuhiro Nishio, Makoto Arita, and Qixin Guo. "Wide bandgap engineering of (AlGa) 2O3 films." *Applied Physics Letters* 105, no. 16 (2014), 162107.

³⁰ Oshima, Takayoshi, Yuji Kato, Naoto Kawano, Akito Kuramata, Shigenobu Yamakoshi, Shizuo Fujita, Toshiyuki Oishi, and Makoto Kasu. "Carrier confinement observed at modulation-doped β -(Al x Ga1- x) 2O3/Ga2O3 heterojunction interface." *Applied Physics Express* 10, no. 3, 035701 (2017).

³¹ Web [http://www.tamura-ss.co.jp/en/products/gao/index.html].

³² Okumura, Hironori, Masao Kita, Kohei Sasaki, Akito Kuramata, Masataka Higashiwaki, and James S. Speck. "Systematic investigation of the growth rate of β-Ga2O3 (010) by plasmaassisted molecular beam epitaxy." *Applied Physics Express* 7, no. 9, 095501 (2014).

³³ Kaun, Stephen W., Feng Wu, and James S. Speck. " β -(Al {sub x} Ga {sub 1- x}){sub 2} O {sub 3}/Ga {sub 2} O {sub 3}(010) heterostructures grown on β -Ga {sub 2} O {sub 3}(010) substrates by plasma-assisted molecular beam epitaxy." *Journal of Vacuum Science and Technology. A, Vacuum, Surfaces and Films* 33, no. 4 (2015).

³⁴ Oshima, Yuichi, Elaheh Ahmadi, Stefan C. Badescu, Feng Wu, and James S. Speck. "Composition determination of β-(Al x Ga1– x) 2O3 layers coherently grown on (010) β-Ga2O3 substrates by high-resolution X-ray diffraction." *Applied Physics Express* 9, no. 6, 061102 (2016).

³⁵ Hoeneisen, B., C. A. Mead, and M. A. Nicolet. "Permittivity of β-Ga2O3 at low frequencies." *Solid-State Electronics* 14, no. 10 (1971): 1057-1059.

³⁶ Passlack, M., N. E. J. Hunt, E. F. Schubert, G. J. Zydzik, M. Hong, J. P. Mannaerts, R. L. Opila, and R. J. Fischer. "Dielectric properties of electron-beam deposited Ga2O3 films." *Applied physics letters* 64, no. 20 (1994): 2715-2717.

³⁷ Lee, Sang-A., Jae-Yeol Hwang, Jong-Pil Kim, Se-Young Jeong, and Chae-Ryong Cho. "Dielectric characterization of transparent epitaxial Ga 2 O 3 thin film on n-Ga N/Al 2 O 3 prepared by pulsed laser deposition." *Applied physics letters* 89, no. 18 (2006): 182906.

³⁸ M. Grundmann, Web [http://my.ece.ucsb.edu/mgrundmann/bandeng/].