Quantum Monte Carlo calculations of light nuclei with local chiral two- and three-nucleon interactions

J. E. Lynn,^{1,2,*} I. Tews,^{3,†} J. Carlson,⁴ S. Gandolfi,⁴ A. Gezerlis,⁵ K. E. Schmidt,⁶ and A. Schwenk^{1,2,7}

¹Institut für Kernphysik, Technische Universität Darmstadt, 64289 Darmstadt, Germany

²ExtreMe Matter Institute EMMI, GSI Helmholtzzentrum für Schwerionenforschung GmbH, 64291 Darmstadt, Germany

³Institute for Nuclear Theory, University of Washington, Seattle, Washington 98195-1550, USA

⁴ Theoretical Division, Los Alamos National Laboratory, Los Alamos, New Mexico 87545, USA

⁵Department of Physics, University of Guelph, Guelph, Ontario, N1G 2W1, Canada

⁶Department of Physics, Arizona State University, Tempe, Arizona 85287, USA

⁷ Max-Planck-Institut für Kernphysik, Saupfercheckweg 1, 69117 Heidelberg, Germany

Local chiral effective field theory interactions have recently been developed and used in the context of quantum Monte Carlo few- and many-body methods for nuclear physics. In this work, we go over detailed features of local chiral nucleon-nucleon interactions and examine their effect on properties of the deuteron, paying special attention to the perturbativeness of the expansion. We then turn to three-nucleon interactions, focusing on operator ambiguities and their interplay with regulator effects. We then discuss the nuclear Green's function Monte Carlo method, going over both wave-function correlations and approximations for the two- and three-body propagators. Following this, we present a range of results on light nuclei: Binding energies and distribution functions are contrasted and compared, starting from several different microscopic interactions.

I. INTRODUCTION

Theoretical nuclear physics has undergone a renaissance in recent decades because of two main developments: The increasing reach and precision of nuclear many-body methods, and the formulation of systematic nuclear interactions based on chiral effective field theory (EFT).

Ab initio many-body methods in nuclear physics include the no-core shell model [1], nuclear lattice simulations [2], the coupled-cluster method [3, 4], the in-medium similarity renormalization group (SRG) method [5], self-consistent Green's function methods [6, 7], and quantum Monte Carlo (QMC) methods [8]. Among these, QMC methods, which are based on the imaginary-time evolution of a trial wave function and include the Green's function Monte Carlo (GFMC) method and the auxiliary-field diffusion Monte Carlo (AFDMC) method, are notable for their high accuracy across various physical systems.

In a typical calculation, QMC methods reach uncertainties of $\sim 1\%$. By design, QMC methods introduce only a limited number of approximations that can be controlled and accounted for systematically. Both the GFMC method and the AFDMC method rely on the diffusion equation

$$\lim_{\tau \to \infty} e^{-H\tau} \left| \Psi_T \right\rangle \to \left| \Psi_0 \right\rangle \,, \tag{1}$$

where H is the Hamiltonian of the system, τ is imaginary time, and $|\Psi_T\rangle$ is a trial state for the system not orthogonal to the ground state $|\Psi_0\rangle$. These "diffusion" methods solve Eq. (1) stochastically by casting it as a path integral and sampling the paths using Monte Carlo methods. This allows one to extract ground- and low-lying excitedstate properties of nuclear systems with high accuracy.

Furthermore, QMC methods are notable because they approach the many-body problem with a correlated wave-function-oriented framework. For certain nuclear systems, e.g., the Hoyle state of ¹²C, many-body methods that rely on basis-set expansions can experience difficulties in capturing physics that requires a large number of basis states to describe, such as clustering effects. For QMC methods, which rely on a trial wave function to describe the state of interest, these effects are more straightforward to incorporate. While the GFMC method has an unfavorable scaling behavior with respect to the nucleon number A, the above-mentioned strengths make QMC calculations of smaller systems an ideal benchmark for other methods.

Besides the exciting advancements for nuclear manybody methods, the development of chiral EFT as a tool for the derivation of systematic nuclear interactions connected to the underlying theory of strong interactions, quantum chromodynamics (QCD), represents a major step forward in nuclear theory. The idea, first presented by Weinberg in the 1990s [9-11], is to write down the most general Lagrangian consistent with all the symmetries of the underlying theory, including the chiral symmetry of low-energy QCD, in terms of the relevant degrees of freedom at low energies, i.e., nucleons and pions. Together with a power counting scheme to order the resulting contributions according to their importance, the result is a low-energy effective field theory for nuclear forces. The idea was further developed by van Kolck et al. in early pioneering work [12–14]. The first "modern" chiral EFT interactions with a χ^2 /datum around 1 in a fit to NN scattering data were introduced in the early 2000s by Entem and Machleidt [15] and by Epelbaum *et*

^{*} E-mail: joel.lynn@gmail.com

[†] E-mail: itews@uw.edu

The advantages of the chiral EFT approach to nuclear interactions over commonly used phenomenological approaches include the ability to systematically determine consistent many-body interactions and electroweak currents, as well as to estimate theoretical uncertainties. The chiral EFT approach, however, is not without some open problems. These include, e.g., power counting schemes, residual cutoff dependences, and associated regulator artifacts. In the past few years, various groups have investigated several aspects involved in constructing nuclear forces from chiral EFT, e.g., the fitting protocol [17, 18], regulators [19, 20], or uncertainty estimates [21], with the goal of improving predictions based on chiral interactions.

For many years, chiral EFT interactions could not be implemented in QMC methods because these interactions are derived in momentum space and are typically nonlocal while QMC methods rely on local interactions. In spite of some work to remedy this shortcoming [22], it remains technically challenging to develop QMC methods that both can use nonlocal interactions and lead to results without large statistical uncertainties; see also Ref. [23] for an alternative approach.

In recent years, however, it was realized that all sources of nonlocality can be removed up to next-to-next-toleading order (N²LO) in the standard Weinberg power counting. This led to the development of local chiral interactions and their implementation in QMC methods [19, 24–27] and has allowed for the first QMC studies of light nuclei, neutron matter, and other light neutron systems with chiral EFT interactions at N²LO including 3N interactions [28–32]. In this paper, we provide details for the calculations of light nuclei and present additional results.

The structure of this paper is as follows. In Sec. II, we discuss how local chiral EFT interactions have been derived, highlight some interesting features of these local interactions, and discuss open questions. In Sec. III, we describe the GFMC and AFDMC methods in more detail and discuss the necessary changes in order to accommodate local chiral EFT interactions. In Sec. IV, we provide a summary of results for light nuclei obtained with QMC methods and chiral EFT interactions. Finally, we give a summary in Sec. V.

II. LOCAL CHIRAL INTERACTIONS

As stated in the introduction, chiral EFT is a systematic way of organizing nuclear interactions. Based on the most general Lagrangian consistent with the symmetries of QCD, and combined with a power counting scheme, it is possible to expand nuclear interactions in a series with the expansion parameter p/Λ_b , where p is a typical low-momentum scale in nuclear systems of the order of the pion mass m_{π} , and $\Lambda_b \sim 500$ MeV is the breakdown scale that determines the range of applicability of the EFT. Then, nuclear interactions can be arranged as

$$V_{NN} = V_{NN}^{(0)} + V_{NN}^{(2)} + V_{NN}^{(3)} + \dots, \qquad (2)$$

where the superscript denotes the chiral order (the power of $Q \sim p/\Lambda_b$ in the corresponding contributions). At leading order (LO), Q^0 , two contributions add to the nuclear interaction: the one-pion exchange (OPE) and momentum-independent short-range contact interactions. At higher orders, two-pion–exchange interactions (TPE) and momentum-dependent (derivative) contact interactions appear. For more details on chiral EFT, see Refs. [33, 34].

Because chiral EFT is naturally formulated in momentum space, it can contain nonlocal parts by construction. In this section, we review the strategy to remove all sources of nonlocality, present selected results for the deuteron, show details of the inclusion of 3N interactions at N²LO, and discuss several open questions regarding locality and regularization.

A. Locality in chiral EFT

Chiral EFT interactions, with the exception of early pioneering work [12], have been developed in momentum space. We define the incoming (outgoing) single-particle momenta in the NN sector as \mathbf{p}_1 , \mathbf{p}_2 (\mathbf{p}'_1 , \mathbf{p}'_2). Then the incoming (outgoing) relative momentum \mathbf{p} (\mathbf{p}'), the momentum transfer \mathbf{q} , and momentum transfer in the exchange channel \mathbf{k} are defined as

$$\mathbf{p} \equiv \frac{1}{2}(\mathbf{p}_1 - \mathbf{p}_2), \ \mathbf{p}' \equiv \frac{1}{2}(\mathbf{p}'_1 - \mathbf{p}'_2),$$
 (3a)

$$\mathbf{q} \equiv \mathbf{p}_1 - \mathbf{p}_1' = \mathbf{p}_2' - \mathbf{p}_2 = \mathbf{p} - \mathbf{p}', \qquad (3b)$$

$$\mathbf{k} \equiv \frac{1}{2} (\mathbf{p} + \mathbf{p}') \,. \tag{3c}$$

The Fourier transformation of a function of \mathbf{q} leads to a local function in coordinate space that depends only on the two-particle distance \mathbf{r} , whereas a function of \mathbf{k} does not.

Chiral EFT NN interactions depend on two linearly independent momenta out of the four possible momenta (**p** and **p**' or **q** and **k**). There are two possible sources of nonlocality (**k** dependence):

- 1. The momentum-space regulator functions used to regulate high-momentum contributions to the interaction and
- 2. momentum-dependent higher order contact operators.

We review the method to remove these sources of nonlocality, which was first discussed in Ref. [35] and later employed in practice in Refs. [24, 25].

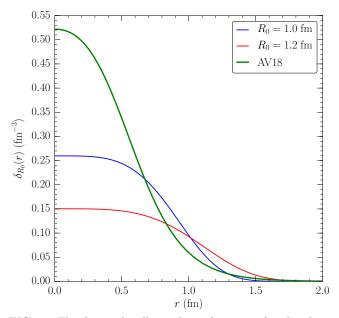


FIG. 1. The (normalized) regulator functions for the shortrange contact contributions to the local chiral interactions with the typical low (hard, $R_0 = 1.0$ fm) and high (soft, $R_0 = 1.2$ fm) coordinate-space cutoffs. In addition, we show the Woods-Saxon core for the central part of the Argonne v_{18} interaction for deuteron pairs. (See text for details.)

1. Local regulators

When employing chiral EFT interactions in few- and many-body calculations, momentum-dependent regulator functions need to be introduced to cutoff divergences from high-momentum modes. The typical functional form employed to regulate both the short-range contact interactions and long-range pion exchanges in nonlocally regulated chiral EFT interactions is

$$f(p^2) = \exp\left[-(p^2/\Lambda_{NN}^2)^n\right],$$
 (4)

where Λ_{NN} is the momentum-space cutoff for the NN sector of the interaction and n is an integer. Then, the interaction $V(\mathbf{p}, \mathbf{p}')$ is regulated as

$$V(\mathbf{p}, \mathbf{p}') \to V(\mathbf{p}, \mathbf{p}') f(p^2) f(p'^2) .$$
(5)

Even when these regulators are applied to a local interaction $V(\mathbf{p}, \mathbf{p}') = V(\mathbf{q})$, e.g., a momentum-independent contact interaction or the local one-pion-exchange interaction, the regularized interaction becomes nonlocal due to the explicit \mathbf{k} dependence of the regulator functions.

A possible solution is to introduce local short- and long-range regulators. In our case, we regulate the chiral interactions directly in coordinate space. Short-range contact interactions, which Fourier transform to δ functions in coordinate space, are regulated by "smearing them out," i.e.,

$$\delta^{(3)}(\mathbf{r}) \to \delta_{R_0}(r) = \frac{e^{-(r/R_0)^n}}{\frac{4\pi}{n}\Gamma(\frac{3}{n})R_0^3}.$$
 (6)

In this work, we choose n = 4. The constant R_0 serves as a coordinate-space cutoff parameter. The normalization is chosen such that

$$\int \mathrm{d}^3 r \,\delta_{R_0}(r) = 1\,. \tag{7}$$

For the long-range parts of the interaction, we use a similar functional form:

$$f_{\text{long}}(r) = 1 - e^{-(r/R_0)^4}$$
. (8)

In Fig. 1, we compare the short-range regulator used in the local chiral interactions for two values of the cutoff parameter R_0 with the short-range part used in the Argonne v_{18} interaction [36]. Specifically, the shortrange part of the Argonne v_{18} interaction is given by $[P_{ST,NN}^i + \mu r Q_{ST,NN}^i + (\mu r)^2 R_{ST,NN}^i]W(r)$, where μ is the average pion mass; P, Q, and R are a set of parameters; and W(r) is a Woods-Saxon potential. We display this short-range part of the Argonne v_{18} interaction in the central channel for deuteron-like pairs, i = c (central), ST = 01, and NN = np, and normalize as in Eq. (7); see Ref. [36] for details on the values of the parameters P, Q, R, and μ and the Woods-Saxon potential W(r).

Regarding the range of cutoff parameters, one would like to take R_0 as small as possible in coordinate space to minimize regulator artifacts. However, as has been argued in Ref. [37] in the context of the multiple-scattering series, the chiral expansion for the pion-exchange potentials breaks down for distances of $r \sim 0.8$ fm. For $r \gtrsim 1.0$ fm, the convergence of the multiple-scattering series, however, is found to be rather fast. Taking R_0 to be arbitrarily large, on the other hand, cuts off longrange pion physics that is resolved. We therefore adopt the range 1.0–1.2 fm for the cutoff R_0 .

Although we stress that there is no direct correspondence between coordinate- and momentum-space cutoffs, a possibility of comparing the coordinate-space cutoff R_0 with typical momentum-space cutoff parameters Λ_{NN} can be obtained by Fourier transforming the coordinatespace regulator function Eq. (6), integrating over all momenta, and identifying the result with a sharp cutoff. This gives $\Lambda_{NN} = \hbar c [6\pi^2 \delta_{R_0}(0)]^{1/3}$, and thus we identify the corresponding momentum scales $\sim 500 \text{ MeV}$ with $R_0 = 1.0$ fm, and ~ 400 MeV with $R_0 = 1.2$ fm. While a clear translation between coordinate-space and momentum-space cutoffs can only be obtained when looking at a particular system or channel, we note that the estimated range encompassed by our cutoff choice is typical of other nonlocal chiral EFT interactions; see also [38]

Regarding the long-range regulator, there are additional advantages in choosing a local regulator function. As has been argued recently [21], the standard regulator choice Eq. (4) distorts the analytic structure of the partial-wave amplitude near threshold. Since the longrange interactions in chiral EFT are local [with the exception of relativistic corrections entering at next-to-nextto-next-to-leading order (N³LO)], it is logical to employ a local regulator in coordinate space, which cuts off the short-range part of the pion-exchange interactions but leaves the long-range part undisturbed. For this reason, a (different) local long-range regulator function is also chosen in the semilocal interactions of Epelbaum *et al.* [21, 39].

To regularize pion loops in the TPE contributions at NLO and higher orders, we use the framework of spectral function regularization (SFR). In SFR, the integrals over loop momenta in the spectral representation of the TPE contributions are cut off at $\tilde{\Lambda}$. In the following, we use the SFR cutoff $\tilde{\Lambda} = 1000$ MeV since only a negligible dependence on its choice was found [25, 28]. In particular, increasing the SFR cutoff from 1 to 1.4 GeV lowered the ⁴He binding energy and the energy per particle of pure neutron matter (with only NN interactions in both cases) by less than ~ 2%, which is well within the ~ 5% truncation uncertainty at this order.

2. Local contact operators

Choosing local regulators removes the first source of nonlocality in chiral interactions. The second source of nonlocality originates in the momentum dependence of higher order contact interactions. Up to N^2LO , these can be eliminated by exploiting Fierz ambiguities. At next-to-leading order (NLO), i.e., Q^2 in the chiral expansion, the general set of contact operators consistent with all the symmetries contains 14 different operators. In addition to spin-isospin dependences, these operators contain momentum dependences of the form q^2 and k^2 or $\mathbf{q} \times \mathbf{k}$, where the k^2 dependences are undesirable for local interactions. One can show using the Pauli principle that between antisymmetric states only 7 out of the 14 operators are linearly independent. Six linearly independent operators can be chosen to be local $(q^2 \text{ dependent})$ while the 7th operator can be chosen to be the spin-orbit interaction; see Ref. [25] for more details.

At N^3LO , there are an additional 15 linearly independent contact operators. Only 8 of these are local, while the other 7 operators contain **k** dependences that cannot be removed. Nevertheless, it is possible to construct maximally local N^3LO interactions that contain, at most, nonlocalities of second order in momentum; see Ref. [26] for initial work in this direction. To summarize, by choosing an appropriate set of contact operators and local regulator functions, all sources of nonlocality in chiral EFT can be removed up to N^2LO .

3. Uncertainty estimates

To estimate the truncation uncertainty of the chiral expansion, we follow Ref. [21] and estimate the uncertainty

of an observable X at N^2LO as

$$\Delta X^{\text{N}^{2}\text{LO}} = \max\left(Q^{4} \left|X^{\text{LO}}\right|, Q^{2} \left|X^{\text{NLO}} - X^{\text{LO}}\right|, \right.$$

$$Q \left|X^{\text{N}^{2}\text{LO}} - X^{\text{NLO}}\right|\right),$$
(9)

and correspondingly at lower orders. Furthermore, we require the uncertainties to be at least the size of the actual higher order corrections. We define the scale Qas $Q = \max(p/\Lambda_b, m_\pi/\Lambda_b)$ with p being a typical momentum scale of the system. For the work we present below, for nuclei, we choose $Q = m_{\pi}/\Lambda_b$, whereas for our neutron matter results, we take Q from the average momentum in a Fermi gas $Q = \sqrt{3/5k_F/\Lambda_b}$, with Fermi momentum k_F ; see Ref. [29]. This choice is conservative, because typical binding momenta in nuclei are smaller than the pion mass. These uncertainty estimates provide a quantitative estimate of the effect of truncating the chiral expansion at some order ν . A careful statistical analysis using Bayesian procedures has been undertaken in Ref. [40], where it was shown that the prescription we use, first introduced in Ref. [21], results in $\nu/(\nu + 1) \times 100\%$ degree-of-belief (DOB) intervals. That is, our NLO and $N^{2}LO$ uncertainty estimates are equivalent to 50% and $\sim 67\%$ DOB intervals.

Further details of the NN interaction, e.g., on the inclusion of charge-independence and charge-symmetry breaking terms, the values of the fitted low-energy constants (LECs), and phase shifts, are given in Ref. [25].

B. Deuteron properties

The deuteron is the lightest nucleus with A > 1 in nature and provides a natural testing ground for the NNinteraction. In this section, we present some properties of this simple system using chiral interactions at N²LO. The deuteron wave function can be written in terms of its S- [u(r)] and D-wave [w(r)] components as

$$\psi_d^{(M_J)}(\mathbf{r}) = \left[\frac{u(r)}{r} + \frac{S_{12}(\hat{\mathbf{r}})}{\sqrt{8}}\frac{w(r)}{r}\right]\frac{\chi_{M_J}}{\sqrt{4\pi}},\qquad(10)$$

where χ_{M_J} is the spin wave function for the total angular momentum projection M_J , and $S_{ik}(\mathbf{r}) = 3\boldsymbol{\sigma}_i \cdot \hat{\mathbf{r}} \boldsymbol{\sigma}_k \cdot \hat{\mathbf{r}} - \boldsymbol{\sigma}_i \cdot \boldsymbol{\sigma}_k$ is the tensor operator. The *S*- and *D*-wave components are normalized such that

$$\int_0^\infty \mathrm{d}r r^2 \left[\left(\frac{u(r)}{r} \right)^2 + \left(\frac{w(r)}{r} \right)^2 \right] = 1.$$
 (11)

The S- and D-wave components in momentum space are then related by Fourier-Bessel transforms

$$\frac{\tilde{u}(q)}{q} = 4\pi \int_0^\infty \mathrm{d}r r^2 j_0(qr) \frac{u(r)}{r} \,, \qquad (12a)$$

$$\frac{\tilde{w}(q)}{q} = 4\pi \int_0^\infty \mathrm{d}r r^2 j_2(qr) \frac{w(r)}{r} \,, \qquad (12\mathrm{b})$$

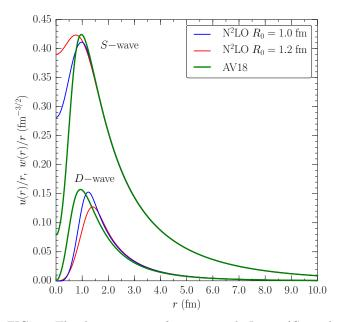


FIG. 2. The deuteron wave functions with L = 0 (S-wave) and L = 2 (D-wave) at N²LO for $R_0 = 1.0$ fm and $R_0 =$ 1.2 fm. Also shown are the deuteron wave functions for the Argonne v_{18} interaction.

(where $j_l(x)$ is a spherical Bessel function) so that the normalization is

$$\int_0^\infty \frac{\mathrm{d}q q^2}{(2\pi)^3} \left[\left(\frac{\tilde{u}(q)}{q}\right)^2 + \left(\frac{\tilde{w}(q)}{q}\right)^2 \right] = 1.$$
(13)

We show the S- and D-wave components of the deuteron wave function in Fig. 2 for chiral interactions at N²LO with two different cutoff scales along with the deuteron wave function for the Argonne v_{18} interaction. Compared to the hard Argonne v_{18} interaction, the S-wave components of the local chiral interactions are softer, reflected in the larger value at vanishing pair separation r. As a result, the D-wave component is pushed away from r = 0. In addition, the D-wave component at N²LO with cutoff $R_0 = 1.0$ fm ($R_0 = 1.2$ fm) has a node at ~ 0.2 fm (~ 0.02 fm). This node has no physical consequences for the deuteron structure and for both cutoffs occurs at very short distances, where the uncertainty coming from the truncation of the chiral expansion is largest.

In Table I, we collect a number of properties of the deuteron at N^2LO and compare with experiment. The deuteron binding energy is not used in fits of the LECs and can be used as a check for the local potentials. At N^2LO , the deuteron binding energy is consistent with experiment taking into account the uncertainties.

TABLE I. Deuteron properties including the binding energy E_b , asymptotic D/S ratio η_d , quadrupole moment Q_d (impulse approximation), and root-mean-square (rms) matter radius $\sqrt{\langle r_d^2 \rangle}$. Electromagnetic interaction effects are neglected here (when included they change the values below only within the uncertainties). The uncertainties for the local chiral interactions represent the discussed truncation error estimate. See text for more details. Experimental values are from Refs. [41–44].

	$R_0 = 1.0 \text{ fm}$	$R_0 = 1.2 \text{ fm}$	Exp
$E_b (MeV)$	2.21(2)	2.20(3)	2.224575(9)
η_d	0.0263(3)	0.0267(6)	0.0256(4)
$Q_d \ (\mathrm{fm}^2)$	0.286(5)	0.289(6)	0.2859(3)
$\sqrt{\langle r_d^2 \rangle}~({\rm fm})$	1.97(2)	1.97(3)	1.9660(68)

1. Momentum distribution

The deuteron momentum distribution can be written in terms of the S- and D-wave components as

$$n(q) = \frac{1}{4\pi} \left[\left(\frac{\tilde{u}(q)}{q} \right)^2 + \left(\frac{\tilde{w}(q)}{q} \right)^2 \right], \qquad (14)$$

so that the normalization is

$$\int \frac{\mathrm{d}^3 q}{(2\pi)^3} n(q) = 1.$$
 (15)

In Fig. 3, we show the deuteron momentum distribution for our two cutoff choices along with the momentum distribution obtained for the Argonne v_{18} interac-

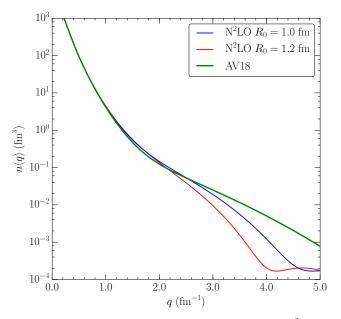


FIG. 3. The deuteron momentum distributions at N²LO for the two different cutoff scales we use. Also shown is the deuteron momentum distribution for the Argonne v_{18} interaction.

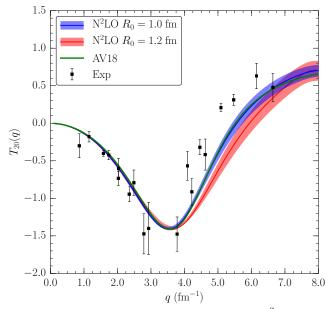


FIG. 4. The deuteron tensor polarization at N²LO for the two different cutoff scales we use. The bands correspond to an estimate for the uncertainty coming from the truncation of the chiral expansion as described in the text. Also shown is the deuteron tensor polarization for the Argonne v_{18} interaction. The experimental data are from Ref. [46].

tion. It is interesting to note that the three momentum distributions display very similar behavior up to the respective cutoffs of the two chiral interactions. For $R_0 = 1.0 \text{ fm} \sim 500 \text{ MeV} \approx 2.5 \text{ fm}^{-1}$, the blue curve begins to deviate significantly from the Argonne v_{18} result at momenta $\sim 2.5 \text{ fm}^{-1}$, while for $R_0 = 1.2 \text{ fm} \sim$ $400 \text{ MeV} \approx 2.0 \text{ fm}^{-1}$, the red curve begins to deviate significantly from the Argonne v_{18} result at $\sim 2.0 \text{ fm}^{-1}$. However, we also emphasize that momentum distributions are necessarily renormalization scale and scheme dependent and are thus not observable [45].

2. Tensor polarization

Since momentum distributions are scheme and scale dependent, we now consider the tensor polarization. The charge form factors for different M_J states are given by

$$F_{C,M_J}(q) = \frac{1}{2} \int d^3 r' \,\rho_d^{(M_J)}(\mathbf{r}') e^{i\mathbf{q}\cdot\mathbf{r}'} \,, \qquad (16)$$

with the deuteron two-body density $\rho_d^{(M_J)}(\mathbf{r}')$ in state M_J in terms of the distance \mathbf{r}' from the center of mass:

$$\rho_d^{(0)}(\mathbf{r}') = \frac{4}{\pi} \left[C_0(2r') - 2C_2(2r')P_2(\cos\theta) \right], \quad (17a)$$

$$\rho_d^{(\pm 1)}(\mathbf{r}') = \frac{4}{\pi} \left[C_0(2r') + C_2(2r')P_2(\cos\theta) \right] \,. \tag{17b}$$

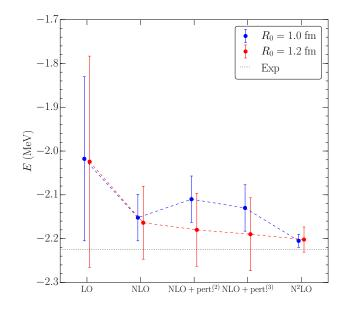


FIG. 5. The deuteron energy at LO, NLO, and N²LO for $R_0 = 1.0$ fm (1.2 fm) in blue (red). The error bars are the uncertainty estimates coming from the truncation of the chiral expansion as described in the text. Also shown, between the NLO and N²LO results, are second- and third-order perturbation theory calculations for the N²LO deuteron energies, taking $H_{\rm NLO}$ as the unperturbed Hamiltonian, and treating $V_{\rm N^2LO} - V_{\rm NLO}$ as a perturbation. For the perturbation-theory calculations, we take as the uncertainty the same estimate as for the NLO calculations. The dashed lines serve as guides to the eye. The horizontal dotted line is the experimental binding energy.

The functions C_0 and C_2 are in turn written in terms of the S- and D-wave components of the deuteron wave function:

$$C_0(r) = \left(\frac{u(r)}{r}\right)^2 + \left(\frac{w(r)}{r}\right)^2, \qquad (18a)$$

$$C_2(r) = \sqrt{2} \left(\frac{u(r)}{r}\right) \left(\frac{w(r)}{r}\right) - \frac{1}{2} + \left(\frac{w(r)}{r}\right)^2.$$
 (18b)

The tensor polarization $T_{20}(q)$ is defined (in the impulse approximation) by [47]

$$T_{20}(q) \approx -\sqrt{2} \frac{F_{C,0}^2(q) - F_{C,1}^2(q)}{F_{C,0}^2(q) + 2F_{C,1}^2(q)}.$$
 (19)

We compare the tensor polarization for both cutoffs and for the Argonne v_{18} interaction with experimental data [46] in Fig. 4. The first minimum of $T_{20}(q)$ is experimentally known at $q \approx 3.5(5)$ fm⁻¹ [46–48], in agreement with the predictions of all three cases displayed. At higher values of q, we expect some disagreement between our calculations and experiment given that we work in the impulse approximation.

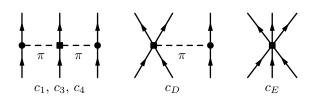


FIG. 6. The diagrams contributing to 3N interactions at N²LO. Solid lines are nucleons; dashed lines are pions.

3. Perturbation-theory calculations

The chiral expansion is meant to be a perturbative expansion in powers of a small parameter $Q \sim p/\Lambda_b$. One may well ask if the expected perturbative expansion is evident in the interactions themselves. To investigate this, we treat the difference of the N²LO and the NLO interactions as a perturbation

$$V_{\rm pert} \equiv V_{\rm N^2LO} - V_{\rm NLO} \tag{20}$$

and perform first-, second-, and third-order perturbationtheory calculations for the deuteron binding energy. For example, at first order,

$$\left\langle \psi_d^{(\text{NLO})} \middle| H_{\text{NLO}} + V_{\text{pert}} \middle| \psi_d^{(\text{NLO})} \right\rangle$$

= $E_{\text{NLO}} + \left\langle \psi_d^{(\text{NLO})} \middle| V_{\text{pert}} \middle| \psi_d^{(\text{NLO})} \right\rangle$. (21)

These results at second order and above are displayed in Fig. 5. As is evident from the figure, the softer interaction with $R_0 = 1.2$ fm is more perturbative than the harder interaction with $R_0 = 1.0$ fm. In both cases, the perturbative series appears to be converging to the value at N²LO, but the convergence is faster for the $R_0 = 1.2$ fm cutoff.

C. Three-nucleon interactions at N²LO

Phenomenological models for 3N interactions, including the Urbana [49], Illinois [50], and Tucson-Melbourne [51] models, have been very successfully used in QMC calculations of nuclear systems. These models are based on the 3N TPE interaction that was first proposed by Fujita and Miyazawa nearly 60 years ago [52]. Despite their undeniable success, they suffer from several shortcomings: They do not emerge naturally from the phenomenological NN interactions and they are not systematically improvable.

In chiral EFT, however, 3N interactions naturally emerge in the expansion and are consistent with the NNinteractions. Furthermore, they are systematically improvable. The leading 3N interactions appear at N²LO in Weinberg power counting and can be visualized in terms of the diagrams in Fig. 6. The first diagram, proportional to the pion-nucleon LECs c_1 , c_3 , and c_4 , corresponds to the long-range S- and P-wave TPE interactions by Fujita and Miyazawa. The LECs c_i already appear in the subleading TPE interactions at the NN level at the same chiral order, which highlights the consistency of the NN and 3N interactions in chiral EFT. The second diagram, proportional to the LEC c_D , is an intermediate-range one-pion-exchange-contact interaction, and the third diagram, proportional to the LEC c_E , is a 3N contact interaction.

The diagrams in Fig. 6 give rise to the following momentum-space 3N interactions:

$$V_C = \frac{1}{2} \left(\frac{g_A}{2F_\pi} \right)^2 \sum_{\pi(ijk)} \frac{(\boldsymbol{\sigma}_i \cdot \mathbf{q}_i)(\boldsymbol{\sigma}_j \cdot \mathbf{q}_j)}{(\mathbf{q}_i^2 + m_\pi^2)(\mathbf{q}_j^2 + m_\pi^2)} F_{ijk}^{\alpha\beta} \tau_i^{\alpha} \tau_j^{\beta} ,$$
(22a)

$$V_D = -\frac{g_A}{8F_\pi^2} \frac{c_D}{F_\pi^2 \Lambda_\chi} \sum_{\pi(ijk)} \frac{\boldsymbol{\sigma}_j \cdot \mathbf{q}_j}{\mathbf{q}_j^2 + m_\pi^2} (\boldsymbol{\tau}_i \cdot \boldsymbol{\tau}_j) (\boldsymbol{\sigma}_i \cdot \mathbf{q}_j) ,$$
(22b)

$$V_E = \frac{c_E}{2F_\pi^4 \Lambda_\chi} \sum_{i \neq j} \boldsymbol{\tau}_i \cdot \boldsymbol{\tau}_j , \qquad (22c)$$



FIG. 7. The c_D -dependent diagram with a fictitious heavy scalar particle σ exchanged between two of the nucleons making the participants in the pion exchange explicit. Solid lines are nucleons, the dashed line is a pion, and the dotted line is the fictitious heavy scalar particle.

where Roman indices refer to nucleon number, Greek indices refer to Cartesian coordinates, $\pi(ijk)$ gives all permutations of the indices, g_A is the axial-vector coupling constant, F_{π} is the pion decay constant, Λ_{χ} is taken to be a heavy meson scale, and m_{π} is the pion mass. The function $F_{ijk}^{\alpha\beta}$ is defined in Ref. [19] and depends on the LECs, c_1 , c_3 , and c_4 . The two LECs c_D and c_E first appear in the 3N sector at N²LO and have to be fitted to $A \geq 3$ experimental data. We discuss our fitting procedure further below.

1. Local 3N interactions

The Fourier transformations of Eqs. (22a) to (22c) can be found in Ref. [19]. Here, we briefly review some important details from that work and point out additional details that arose in the implementation of the coordinatespace interactions in finite nuclei and neutron matter.

In commonly used phenomenological models, any short-range structures which arise in the Fourier transformation of long-range parts of the 3N forces are typically absorbed by other short-range structures (e.g., the scalar short-range structure in the Urbana IX (UIX) 3N interaction): However, we retain these additional structures explicitly. Our regularization scheme for the 3N interactions is consistent with that used in the NN sector, i.e., δ functions denoting contact interactions are replaced with Eq. (6), long-range pion-exchange interactions are regulated by applying Eq. (8), and the 3N cutoff parameter is taken in the same range as the NN cutoff parameter (in the following, we choose $R_{3N} = R_0 = 1.0 - 1.2$ fm). The full Fourier transformations of Eq. (22a) are available in Ref. [19], but we note that a compact form of V_{C,c_3}^{ijk} and V_{C,c_4}^{ijk} can be obtained by writing them in the form of an anticommutator and a commutator of a modified coordinate-space pion propagator

$$\mathcal{X}_{ij}(\mathbf{r}) \equiv X_{ij}(\mathbf{r}) - \frac{4\pi}{m_{\pi}^2} \delta_{R_{3N}}(r) \boldsymbol{\sigma}_i \cdot \boldsymbol{\sigma}_j \,. \tag{23}$$

See the Appendix for details.

2. Regulator artifacts

As was discussed in Refs. [19, 20, 29], the use of local regulators in the 3N sector leads to two kinds of observable regulator artifacts. The first kind of regulator artifact affects the short-range parts of the interactions in Eqs. (22b) and (22c). These parts retain additional ambiguities at finite cutoff $R_{3N} \neq 0$. The first ambiguity concerns the choice of momentum variables in the Fourier transformation. Depending on how this choice is made, Eq. (22b) Fourier transforms to one of the following two equations:

$$V_{D1} = \frac{g_A c_D m_\pi^2}{96\pi\Lambda_\chi F_\pi^4} \sum_{i < j < k} \sum_{\text{cyc}} \boldsymbol{\tau}_i \cdot \boldsymbol{\tau}_k \left[X_{ik}(\mathbf{r}_{kj}) \delta_{R_{3N}}(r_{ij}) + X_{ik}(\mathbf{r}_{ij}) \delta_{R_{3N}}(r_{kj}) - \frac{8\pi}{m_\pi^2} \boldsymbol{\sigma}_i \cdot \boldsymbol{\sigma}_k \delta_{R_{3N}}(r_{ij}) \delta_{R_{3N}}(r_{kj}) \right], \quad (24a)$$

$$V_{D2} = \frac{g_A c_D m_\pi^2}{96 \pi \Lambda_\chi F_\pi^4} \sum_{i < j < k} \sum_{\text{cyc}} \boldsymbol{\tau}_i \cdot \boldsymbol{\tau}_k \left[X_{ik}(\mathbf{r}_{ik}) - \frac{4\pi}{m_\pi^2} \boldsymbol{\sigma}_i \cdot \boldsymbol{\sigma}_k \delta_{R_{3N}}(r_{ik}) \right] \left[\delta_{R_{3N}}(r_{ij}) + \delta_{R_{3N}}(r_{kj}) \right], \tag{24b}$$

where $X_{ik}(\mathbf{r}) = [S_{ik}(\mathbf{r})T(r) + \boldsymbol{\sigma}_i \cdot \boldsymbol{\sigma}_k]Y_{ik}(r)$ is the coordinate-space pion propagator, and the tensor and Yukawa functions are defined as $T(r) = 1 + 3/(m_{\pi}r) + 3/(m_{\pi}r)^2$ and $Y(r) = e^{-m_{\pi}r}/r$. The sum with i < j < kruns over all particles 1 to A, and the cyclic sum runs over the cyclic permutations of a given triple. It is clear that in the limit $R_{3N} \to 0$ the two possible V_D structures are identical, because then the δ functions enforce i = j(k = j) in the first (second) term. The interaction V_D does not distinguish which of the two nucleons in the contact interaction participates in the pion exchange. The term V_{D2} can also be obtained by imagining a heavy fictitious scalar particle being exchanged between the two nucleons in the contact; see Fig. 7. This ambiguity was already pointed out in Ref. [53].

The second ambiguity in the 3N short-range interactions relates to the choice of the contact operator in Eq. (22c). The same Fierz-rearrangement freedom that allows for a selection of local contact operators entering in the NN sector at NLO also allows for the selection of one out of the following six operators in the 3N sector [54]:

$$\{ \mathbb{1}, \boldsymbol{\sigma}_{i} \cdot \boldsymbol{\sigma}_{j}, \boldsymbol{\tau}_{i} \cdot \boldsymbol{\tau}_{j}, \boldsymbol{\sigma}_{i} \cdot \boldsymbol{\sigma}_{j} \boldsymbol{\tau}_{i} \cdot \boldsymbol{\tau}_{j}, \\ \boldsymbol{\sigma}_{i} \cdot \boldsymbol{\sigma}_{j} \boldsymbol{\tau}_{i} \cdot \boldsymbol{\tau}_{k}, [(\boldsymbol{\sigma}_{i} \times \boldsymbol{\sigma}_{j}) \cdot \boldsymbol{\sigma}_{k}] [(\boldsymbol{\tau}_{i} \times \boldsymbol{\tau}_{j}) \cdot \boldsymbol{\tau}_{k}] \}.$$

$$(25)$$

The usual choice is $\tau_i \cdot \tau_j$. This Fierz-rearrangement freedom holds as long as the regulator is symmetric under individual nucleon permutations. However, in the presence of local regulators, the Fierz-rearrangement freedom is violated, and different operator choices can lead to different results. Corrections to the violated Fierz rearrangement freedom are of higher order in chiral EFT. A systematic study of these effects in the NN sector is in preparation [55]. In the following, we have explored three different choices for the contact operator:

$$V_{E\tau} = \frac{c_E}{\Lambda_{\chi} F_{\pi}^4} \sum_{i < j < k} \sum_{\text{cyc}} \boldsymbol{\tau}_i \cdot \boldsymbol{\tau}_k \delta_{R_{3N}}(r_{kj}) \delta_{R_{3N}}(r_{ij}) ,$$
(26a)

$$V_{E1} = \frac{c_E}{\Lambda_{\chi} F_{\pi}^4} \sum_{i < j < k} \sum_{\text{cyc}} \delta_{R_{3N}}(r_{kj}) \delta_{R_{3N}}(r_{ij}) , \qquad (26b)$$

$$V_{E\mathcal{P}} = \frac{c_E}{\Lambda_{\chi} F_{\pi}^4} \sum_{i < j < k} \sum_{\text{cyc}} \mathcal{P} \,\delta_{R_{3N}}(r_{kj}) \delta_{R_{3N}}(r_{ij}) \,.$$
(26c)

The first two operator structures are chosen because 1and $\tau_i \cdot \tau_j$ have opposite signs in light nuclei but the same sign in neutron matter and thus give an estimate of the uncertainty due to this ambiguity. The last choice contains the projection operator \mathcal{P} that projects on to triples with $S = \frac{1}{2}$ and $T = \frac{1}{2}$,

$$\mathcal{P} \equiv \frac{1}{36} \left(3 - \sum_{i < j} \boldsymbol{\sigma}_i \cdot \boldsymbol{\sigma}_j \right) \left(3 - \sum_{k < l} \boldsymbol{\tau}_k \cdot \boldsymbol{\tau}_l \right), \qquad (27)$$

where the sums are over pairs in a given triple. These are the triples that survive in the limit $\delta_{R_{3N}}(r) \to \delta^{(3)}(\mathbf{r})$, that is, the limit $R_{3N} \to 0$ (or $\Lambda \to \infty$ in momentum space).

The second regulator artifact affects the long-range 3NTPE interaction. It has been found that the effective 3Ncutoff for a local regulator is lower (in momentum space) than for a typical nonlocal regulator [19, 20]. As a consequence, one finds less repulsion from a local 3N TPE interaction than for the standard nonlocal formulation. This, again, is a regulator artifact that vanishes when $R_{3N} \rightarrow 0$. Lowering the 3N cutoff well below the NNcutoff, however, leads to collapses because the increasing 3N attraction cannot be counteracted by additional NNrepulsion; see Ref. [19].

3. Fitting procedure

We now turn to the fitting procedure for the LECs c_D and c_E . This procedure was presented and discussed in Ref. [29], but we review it here for completeness. In the past, the binding energies of ³H and ⁴He or the binding energy of ${}^{3}H$ and the *nd* doublet scattering length $^{2}a_{nd}$ have been used to fix c_{D} and c_{E} . However, these observables are correlated and thus underconstrain the two LECs [56]. The 3N couplings have also been fit to the ${}^{3}\text{H}$ binding energy and the ${}^{4}\text{He}$ radius [57]. Arguments can be made that 3N interactions should be fit in A < 3 systems only [56] or that reproducing observables over a wider range in the nuclear chart is more appropriate [18, 50]. We take a middle-ground approach and have two goals with our fitting strategy: (1) to probe properties of light nuclei and (2) to probe T = 3/2 physics. With these in mind, we take as observables the ⁴He binding energy and n- α scattering *P*-wave phase shifts. The n- α system is the lightest nuclear system for which three neutrons can be found interacting and thus provides an indirect constraint on T = 3/2 physics.

We first find contours for c_D and c_E that reproduce the ⁴He binding energy. We further constrain c_D and c_E by calculating the $P \ 3/2^-$ and $P \ 1/2^-$ phase shifts for the n- α system as described in Ref. [58] and demanding a good reproduction of the splitting between these two P-wave phase shifts. See Ref. [29] for more details.

In Ref. [29], we explored the various combinations of V_D [Eqs. (24a) and (24b)] and V_E [Eqs. (26a)–(26c)] and found some dependence on these choices. In particular, no fit to both observables (the ⁴He binding energy and the n- α *P*-wave scattering phase shifts) was obtained for the case with V_{D1} and the softer cutoff $R_0 = 1.2$ fm. For all other combinations, results for light nuclei with A = 3, 4 were similar. Below we take a representative choice $(V_{D2}, V_{E\tau})$ for the results we display.

III. QUANTUM MONTE CARLO METHODS

In this section, we provide details on QMC methods including the variational Monte Carlo (VMC) method, which is used as a starting point for both GFMC and AFDMC calculations.

A. Variational Monte Carlo

The variational Monte Carlo (VMC) method relies on the Rayleigh-Ritz variational principle:

$$\frac{\langle \Psi_T | H | \Psi_T \rangle}{\langle \Psi_T | \Psi_T \rangle} \ge E_0 , \qquad (28)$$

where $|\Psi_T\rangle = |\Psi_T(\{c_i\})\rangle$ is a trial wave function with a set of adjustable parameters $\{c_i\}$, and E_0 is the energy of the ground state of H. The equality above only holds if $|\Psi_T\rangle = |\Psi_0\rangle$, the ground state of H.

For few-body nuclei with A = 3,4 the form of the variational trial wave function is given as

$$|\Psi_T\rangle = \left[1 + \sum_{i < j < k} U_{ijk}\right] \left[\mathcal{S}\prod_{i < j} (1 + U_{ij})\right] |\Psi_J\rangle .$$
 (29)

The two-body part of the wave function consists of a symmetrized product of correlation operators acting on a Jastrow wave function,

$$\left[\mathcal{S} \prod_{i < j} (1 + U_{ij}) \right] |\Psi_J\rangle , \qquad (30)$$

where the Jastrow wave function is

$$\Psi_J \rangle = \prod_{i < j} f_c(r_{ij}) \left| \Phi \right\rangle \,. \tag{31}$$

The Jastrow factor is a product of central two-body correlations f_c acting on an appropriate antisymmetric singleparticle state. For few-body nuclei with $A = 3, 4, |\Phi\rangle$ can be taken as an appropriate antisymmetric linear combination of spin-isospin states. For example, for ⁴He, one can take

$$|\Phi_4\rangle = \mathcal{A} |p\uparrow p\downarrow n\uparrow n\downarrow\rangle . \tag{32}$$

The correlation operators are defined as

$$U_{ij} = \sum_{p} u_p(r_{ij}) O_{ij}^{(p)} , \qquad (33)$$

where the $\{O_{ij}^{(p)}\}$ are the operators

$$\{\boldsymbol{\sigma}_i \cdot \boldsymbol{\sigma}_j, \boldsymbol{\tau}_i \cdot \boldsymbol{\tau}_j, \boldsymbol{\sigma}_i \cdot \boldsymbol{\sigma}_j \boldsymbol{\tau}_i \cdot \boldsymbol{\tau}_j, S_{ij}, S_{ij} \boldsymbol{\tau}_i \cdot \boldsymbol{\tau}_j, \mathbf{L} \cdot \mathbf{S}\},$$
(34)

taken from the two-body interaction. We use the shorthand notation $p = \{\sigma, \tau, \sigma\tau, t, t\tau, b\}$ for the operators as in Ref. [59]. The symmetrizer in Eqs. (29) and (30) is necessary to maintain the overall antisymmetry of the

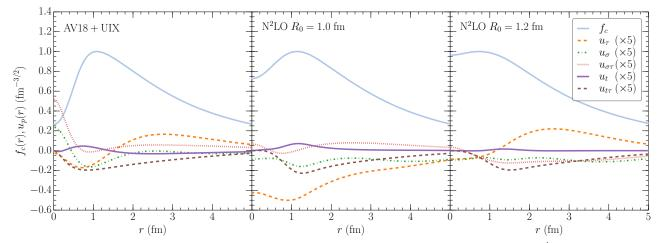


FIG. 8. Correlations of Eqs. (31) and (33) entering the trial wave functions used in the calculations of ⁴He for the AV18 + UIX (left panel), N²LO $R_0 = 1.0$ fm, (middle panel), and N²LO $R_0 = 1.2$ fm (right panel) interactions.

wave function, since in general the U_{ij} do not commute with each other. In Fig. 8, we display the two-body correlations f_c , and $\{u_p\}$ obtained in the simulation of ⁴He with the N²LO interactions with both cutoffs as well as those obtained for the Argonne v_{18} NN interaction supplemented by the UIX 3N interaction. What can be seen from these correlations, most particularly in the case of the central correlation f_c , is the softening of the interaction as we take the cutoff from $R_0 = 1.0$ fm to $R_0 = 1.2$ fm. We find that the spin-orbit correlation has only a minimal effect on the variational energies we obtain and a relatively high computational cost, and therefore we set $u_b(r_{ij}) = 0$ in our calculations.

The three-body correlation operator takes the following form:

$$U_{ijk} = \epsilon V_{ijk}(\bar{r}_{ij}, \bar{r}_{jk}, \bar{r}_{ik}), \qquad (35)$$

where \bar{r} is a scaled relative separation and ϵ is a small negative constant. This form is suggested by perturbation theory [49]. In addition to the explicit three-body correlations of Eq. (35), a central, geometric three-body correlation is wrapped into the two-body correlations,

$$\tilde{u}_p(r_{ij}) = \prod_{k \neq i,j} f_{ijk} u_p(r_{ij}) , \qquad (36)$$

with

$$f_{ijk} = 1 - t_1 \left(\frac{r_{ij}}{R_{ijk}}\right)^{t_2} \exp(-t_3 R_{ijk}), \qquad (37)$$

where $R_{ijk} = r_{ij} + r_{jk} + r_{ik}$ and the $\{t_i\}$ are variational parameters. These correlations serve to reduce the repulsion which arises from the product of certain spin-isospin correlation operators when any two nucleons come close together. Reducing this repulsion was found to improve variational energies with wave functions of the form of Eq. (30) [60]. Equation (28) is evaluated by means of Monte Carlo integration,

$$\langle H \rangle = \frac{\sum_{a,b} \int d\mathbf{R} [\Psi_a^{\dagger}(\mathbf{R}) H \Psi_b(\mathbf{R}) / W_{ab}(\mathbf{R})] W_{ab}(\mathbf{R})}{\sum_{a,b} \int d\mathbf{R} [\Psi_a^{\dagger}(\mathbf{R}) \Psi_b(\mathbf{R}) / W_{ab}(\mathbf{R})] W_{ab}(\mathbf{R})},$$
(38)

where a and b stand for a given order of operators in the product Eq. (30), a complete sum over all spin and isospin states is assumed, and the integrals are performed as a Monte Carlo integration over the coordinate-space configurations $\mathbf{R} = {\mathbf{r}_1, \mathbf{r}_2, \ldots, \mathbf{r}_A}$. The sums over the orders a and b are also performed via a Monte Carlo sampling as discussed below. The weight function can be taken as

$$W_{ab}(\mathbf{R}) = |\operatorname{Re}\left\{\langle \Psi_a^{\dagger}(\mathbf{R})\Psi_b(\mathbf{R})\rangle\right\}|, \qquad (39)$$

for example. In practice, because of the different orders a and b in the left and right wave functions, Eq. (39) is not guaranteed to be nonzero, and so we add to it an additional term proportional to $\sum_{s,t} |\Psi_a(\mathbf{R}; s, t)^{\dagger} \Psi_b(\mathbf{R}; s, t)|$. That is, we add a term proportional to the sum of the absolute value of the overlaps of the individual spin-isospin components of the wave functions.

The symmetrizer in Eqs. (29) and (30) requires, in principle, the evaluation of all [A(A-1)/2]! possible orderings of the operators. To save computational cost, the order of operators is instead sampled. This approximation does not contribute much to the statistical variance since all orderings share the same linear (dominant) contributions and the differences between different orderings are proportional to $\{u_n^2\}$.

The Metropolis algorithm is employed and the result is, after sufficient equilibration, a set of configurations labeled by the 3A coordinates and the orderings of the operators, $\{\mathbf{R}, a, b\}$, which are distributed according to the square of the trial wave function. As the integration and sum over all orderings is done stochastically, there is an error associated with the expectation value of any operator $\langle O \rangle$, given by

$$\sigma_O = \sqrt{\frac{\langle O^2 \rangle - \langle O \rangle^2}{N - 1}}, \qquad (40)$$

where N is the number of statistically independent evaluations. For more details, see Refs. [8, 59].

With the algorithm described above, the variational parameters $\{c_i\}$ are adjusted to minimize the expectation value of the Hamiltonian in Eq. (28). Wave functions so obtained can be used as reasonable approximations to the exact ground state (especially in few-body nuclei) and are a necessary starting point for the GFMC method.

B. Diffusion Monte Carlo

Even with the sophisticated wave functions described in Sec. III A, it is not possible to construct by hand exact solutions to the many-body Schrödinger equation. Diffusion Monte Carlo methods including the AFDMC and GFMC methods rely on the fact that, given a nuclear system specified by the Hamiltonian H with ground state $|\Psi_0\rangle$ and a trial wave function for that system $|\Psi_T\rangle$ with nonvanishing overlap with the ground state,

$$\lim_{\tau \to \infty} \mathrm{e}^{-H\tau} |\Psi_T\rangle \to |\Psi_0\rangle . \tag{41}$$

The object $e^{-H\tau}$ is the many-body imaginary-time Green's function (or imaginary-time propagator) for the system with the imaginary time τ . This "sifting" property of the imaginary-time propagator is easy to understand if the trial wave function is expanded in a complete set of eigenstates of H, $\{|\phi_n\rangle\}$, with energies $\{E_n\}$,

$$e^{-(H-E_T)\tau} |\Psi_T\rangle = \sum_{n=0}^{\infty} e^{-(E_i - E_T)\tau} a_n |\phi_n\rangle , \qquad (42)$$

where we have introduced the trial energy E_T and $a_n = \langle \phi_n | \Psi_T \rangle$. In principle, E_T can take any value, but it is often adjusted to be the ground-state energy (or the energy of the low-lying excited state sought). Then, since $E_i > E_T$ for all i > 0, in the large-imaginarytime limit all of the excited-state components of the trial state are exponentially damped and one is left with the exact many-body ground state. In this language, we can say that with the VMC method alone it is not possible to avoid some contamination in nuclear wave functions from excited states. That is, while we can make a_0 of Eq. (42) the dominant contribution through the adjustment of the variational parameters $\{c_i\}$, it is not possible with the VMC method alone to guarantee that $a_{n>0} = 0$.

In the remainder of this section, we discuss diffusion Monte Carlo methods, paying particular attention to the GFMC method, which we use to calculate properties of light nuclei. For more details, we refer to Ref. [8] and references therein. We begin with a discussion of the calculation of the imaginary-time propagator, which plays a central role in diffusion Monte Carlo methods. In general, it is difficult to compute the exact manybody imaginary-time propagator for arbitrary imaginary times. Instead, the properties of the exponential are exploited to rewrite the propagation to large imaginary time as a product of small propagations,

$$e^{-H\tau} = \prod_{i=1}^{N} e^{-H\Delta\tau}, \qquad (43)$$

with $\Delta \tau = \tau/N$, and N large enough ($\Delta \tau$ small enough) such that one of several approximations can be used to calculate the short-imaginary-time propagator. In the case of the AFDMC method, for example, a Trotter breakup is used [8],

$$e^{-H\Delta\tau} = \left[\prod_{i < j} e^{-V_{ij}\frac{\Delta\tau}{2}}\right] e^{-T\Delta\tau} \left[\prod_{i < j} e^{-V_{ij}\frac{\Delta\tau}{2}}\right] + \mathcal{O}(\Delta\tau^3),$$
(44)

where T is the kinetic energy operator and V_{ij} is a local two-body interaction. In Eq. (44), the order in the product on the left is taken in the opposite order of the product on the right. This keeps the propagator unitary (in real time) and eliminates terms of $\mathcal{O}(\Delta \tau^2)$.

In the GFMC method, the exact two-body propagator is used to construct the many-body propagator, as suggested by studies of condensed helium systems [61]:

$$\begin{aligned} \langle \alpha \mathbf{R} | e^{-H\Delta\tau} | \beta \mathbf{R}' \rangle \\ &\equiv G_{\alpha\beta}(\mathbf{R}, \mathbf{R}'; \Delta\tau) \\ &= G_0(\mathbf{R}, \mathbf{R}'; \Delta\tau) \Big\langle \alpha \Big| \mathcal{S} \prod_{i < j} \frac{g_{ij}(\mathbf{r}_{ij}, \mathbf{r}'_{ij}; \Delta\tau)}{g_{0,ij}(\mathbf{r}_{ij}, \mathbf{r}'_{ij}; \Delta\tau)} \Big| \beta \Big\rangle + \mathcal{O}(\Delta\tau^3) \,. \end{aligned}$$

$$\tag{45}$$

Here, α and β stand for the appropriate spin-isospin states for a given nucleus, $\mathbf{R} = {\mathbf{r}_1, \mathbf{r}_2, \dots, \mathbf{r}_A}$ and $\mathbf{R}' = {\mathbf{r}'_1, \mathbf{r}'_2, \dots, \mathbf{r}'_A}$ are the collections of 3A coordinates before and after the propagation step, $G_0(\mathbf{R}, \mathbf{R}'; \Delta \tau)$ is the many-body free-particle imaginary-time propagator

$$G_0(\mathbf{R}, \mathbf{R}'; \Delta \tau) = \left(\frac{m}{2\pi\hbar^2 \Delta \tau}\right)^{\frac{3A}{2}} \exp\left[-\frac{(\mathbf{R} - \mathbf{R}')^2}{2\hbar^2 \Delta \tau/m}\right],\tag{46}$$

 g_{ij} is the exact two-body interacting imaginary-time propagator,

$$g_{ij}(\mathbf{r}_{ij}, \mathbf{r}'_{ij}; \Delta \tau) = \left\langle \mathbf{r}_{ij} \right| e^{-H_{ij} \Delta \tau} \left| \mathbf{r}'_{ij} \right\rangle , \qquad (47)$$

which can be computed to high accuracy (~8- to 10-digit accuracy or better than half machine precision), and $g_{0,ij}$ is the two-body free-particle analog of g_{ij} . This construction allows for taking much larger time steps than in the Trotter breakup in Eq. (44). The trade-off is that the calculation of the exact two-body propagator of Eq. (47) is too costly to compute "on the fly" and must be carried out in advance and stored on a grid of points to be interpolated on during the GFMC propagation. The complete two-body propagator depends on initial and final relative coordinates, the initial and final spin states of the pair, and the isospin of the pair,

$$\langle \alpha | g(\mathbf{r}, \mathbf{r}'; \Delta \tau) | \beta \rangle \rightarrow \langle \mathbf{r}' S M'_S T M_T | \mathrm{e}^{-H \Delta \tau} | \mathbf{r} S M_S T M_T \rangle ,$$

$$(48)$$

where the indices ij as in Eq. (47) are suppressed here and in what follows for simplicity unless they are explicitly needed for clarity. Reference [62] originally proposed using fast Fourier transforms (FFT) and the Trotter break up for scalar interactions, and this idea was adapted to realistic nuclear interactions in Ref. [49]. In this method, interactions are first decomposed into partial waves. The nuclear Hamiltonian commutes with the operators J^2 , J_z , S^2 , T^2 , and T_z , and, thus, sets them as good channel quantum numbers: $\mathbf{S} = \mathbf{S}_1 + \mathbf{S}_2$ is the total spin, $\mathbf{J} = \mathbf{L} + \mathbf{S}$ is the total angular momentum, and $\mathbf{T} = \mathbf{T}_1 + \mathbf{T}_2$ is the total isospin. Then, the channel propagators $\langle r' J M_J L' ST M_T | e^{-H\Delta\tau} | r J M_J L ST M_T \rangle$ are computed and resummed to obtain the two-body propagator:

$$\langle \mathbf{r}' S M'_S T M_T | \mathbf{e}^{-H\Delta\tau} | \mathbf{r} S M_S T M_T \rangle$$

$$= \sum_{\gamma} C^{JM}_{SM'_S L'M'_L} Y_{L'M'_L}(\Omega') C^{JM}_{SM_S LM_L} Y^*_{LM_L}(\Omega)$$

$$\times \langle r' J M_J L' S T M_T | \mathbf{e}^{-H\Delta\tau} | r J M_J L S T M_T \rangle .$$

$$(49)$$

Here, γ stands for the set of quantum numbers $\{JMLL'M_LM'_L\}$, *C* is a Clebsch-Gordan coefficient, *Y* is a spherical harmonic, and Ω (Ω') are the angular coordinates of **r** (**r**').

Each of the channel propagators is calculated by breaking up the (already-small) time step $\Delta \tau$ into smaller steps $\delta \tau = \Delta \tau / N_{\tau}$, with N_{τ} large, using the symmetrized Trotter breakup, and FFT:

$$e^{-H\Delta\tau} = (e^{-H\delta\tau})^{N_{\tau}}, \qquad (50a)$$

$$e^{-H\delta\tau} = e^{-V\delta\tau/2} e^{-T\delta\tau} e^{-V\delta\tau/2} + \mathcal{O}(\delta\tau^3).$$
 (50b)

In Eq. (50b), the right-most exponential acts upon an array of initial relative separations, the result is transformed to momentum space using FFT, the exponential of the kinetic energy acts upon that result, which is then transformed back to coordinate space using FFT, where-upon the left-most exponential acts upon the array. This method introduces errors of $\mathcal{O}(\delta\tau^3)$, is fast, and is easy to implement.

An alternative method is to diagonalize the channel Hamiltonians in momentum space [22]. When the interaction is nonlocal (no longer diagonal in coordinate space), then the advantages of the Trotter breakup vanish. That is, it is just as difficult to calculate the matrix elements $\langle \mathbf{r}' | e^{-V\Delta \tau} | \mathbf{r} \rangle$ as it is to calculate the original matrix elements $\langle \mathbf{r}' | e^{-H\Delta \tau} | \mathbf{r} \rangle$. In order to diagonalize the channel Hamiltonians, we take as an orthonormal basis the set of spherical Bessel functions which solve the free radial Schrödinger equation with a Dirichlet boundary condition at some radius R much beyond the range of the interaction,

$$\phi_{nL}(r) = \sqrt{\frac{2}{R^3 j'_L (k_n R)^2}} j_L(k_n r) \,, \tag{51}$$

where $\{k_n\}$ is the set of discrete momenta for a given Land R. In this basis, the kinetic energy is diagonal, and the potential-energy matrix elements can be obtained with simple matrix multiplications, which perform the necessary numerical integrals. While this method was originally developed to calculate two-body propagators for nonlocal interactions, it works equally well for local interactions, providing equal accuracy and speed when compared with the symmetrized Trotter break up with FFT.

So far, we have discussed only the contribution to the many-body propagator coming from NN interactions. We include 3N interactions in the propagator as a symmetric linear approximation to $e^{-V_{3N}\Delta\tau}$:

$$G_{\alpha\beta}(\mathbf{R},\mathbf{R}';\Delta\tau) = G_0(\mathbf{R},\mathbf{R}';\Delta\tau) \Big\langle \alpha \Big| \mathbbm{1} - \frac{\Delta\tau}{2} \sum_p V_{3N}^{(p)}(\mathbf{R}) \Big| \gamma \Big\rangle \\ \times \Big\langle \gamma \Big| \mathcal{S} \prod_{i < j} \frac{g_{ij}(\mathbf{r}_{ij},\mathbf{r}'_{ij};\Delta\tau)}{g_{0,ij}(\mathbf{r}_{ij},\mathbf{r}'_{ij};\Delta\tau)} \Big| \delta \Big\rangle \Big\langle \delta \Big| \mathbbm{1} - \frac{\Delta\tau}{2} \sum_p V_{3N}^{(p)}(\mathbf{R}') \Big| \beta \Big\rangle,$$
(52)

where the sums $\sum_{p} V_{3N}^{(p)}$ are over all 3N operators of Eqs. (A.1a)–(A.1c), one of Eqs. (A.2a) and (A.2b), and one of Eqs. (A.3a)–(A.3c). As before, α , β , γ , and δ are appropriate spin-isospin states and γ and δ are summed over. This linear approximation is a controlled approximation that becomes more exact with smaller $\Delta \tau$. There are improvements to this linear approximation

possible. For example, replacing $[\mathbb{1} - \frac{\Delta \tau}{2} \sum_{p} V_{3N}^{(p)}(\mathbf{R})]$ with $\prod_{p} [\mathbb{1} - \frac{\Delta \tau}{2} V_{3N}^{(p)}(\mathbf{R})]$ would capture at least some $\mathcal{O}(\Delta \tau^2)$ effects. Another possibility is to include all parts of the 3N interaction that can be rewritten effectively as two-body operators into the two-body propagator as suggested in Ref. [63] [these include the TPE *P*-wave anticommutator contribution Eq. (A.1b), the TPE *S*-wave contribution Eq. (A.1a), the V_D contributions Eqs. (A.2a) and (A.2b), and two of the three V_E contributions Eqs. (A.3a) and (A.3b)]. However, we have found that with the time step we typically use, $\Delta \tau = 0.0005 \text{ MeV}^{-1}$, the time-step error introduced by this linear approximation is negligible.

With the imaginary-time propagator so obtained, one would ideally like to calculate expectation values such as $\langle O(\tau) \rangle = \frac{\langle \Psi(\tau) | O | \Psi(\tau) \rangle}{\langle \Psi(\tau) | \Psi(\tau) \rangle}$, with $\Psi(\tau)$ defined as

$$\Psi(\mathbf{R}_N;\tau) \equiv \int \prod_{i=0}^{N-1} \mathrm{d}\mathbf{R}_i G(\mathbf{R}_{i+1},\mathbf{R}_i;\Delta\tau) \Psi_T(\mathbf{R}_0) \,. \tag{53}$$

However, in practice, one does not have direct access to the propagated wave function, and an evaluation of that expectation value is cumbersome for spin- and isospindependent operators, and especially for momentumdependent operators. Thus, what is more commonly used is the mixed expectation value of a given operator (suppressing the spin-isospin indices), defined as

$$\langle O \rangle_{\text{mixed}} \equiv \frac{\langle \Psi_T | O | \Psi(\tau) \rangle}{\langle \Psi_T | \Psi(\tau) \rangle} = \frac{\int d\mathbf{\mathcal{R}} \Psi_T^{\dagger}(\mathbf{R}_N) O G(\mathbf{R}_N, \mathbf{R}_{N-1}; \Delta \tau) \cdots G(\mathbf{R}_1, \mathbf{R}_0; \Delta \tau) \Psi_T(\mathbf{R}_0)}{\int d\mathbf{\mathcal{R}} \Psi_T^{\dagger}(\mathbf{R}_N) G(\mathbf{R}_N, \mathbf{R}_{N-1}; \Delta \tau) \cdots G(\mathbf{R}_1, \mathbf{R}_0; \Delta \tau) \Psi_T(\mathbf{R}_0)},$$
(54)

<

with the paths $d\mathbf{\mathcal{R}} \equiv \prod_{i=0}^{N-1} d\mathbf{R}_i$, and the total imaginary time $\tau = N\Delta\tau$. The paths are Monte Carlo sampled to perform the integrals. Note that the operator O must act on the trial wave function (to the left).

The mixed estimate introduces an explicit dependence on the trial wave function. However, if the trial wave function is a good approximation, we can write

$$\Psi(\tau) = \Psi_T + \delta \Psi(\tau) \,, \tag{55}$$

where $\delta \Psi(\tau)$ is the (small) correction to the trial wave function introduced by the imaginary-time propagation, and keep terms only of $\mathcal{O}(\delta \Psi(\tau))$. Then we have

$$\langle O(\tau) \rangle = \frac{\langle \Psi(\tau) | O | \Psi(\tau) \rangle}{\langle \Psi(\tau) | \Psi(\tau) \rangle}$$

$$\approx \langle O(\tau) \rangle_{\text{mixed}} + \left(\langle O(\tau) \rangle_{\text{mixed}} - \langle O \rangle_T \right),$$
(56)

where $\langle O \rangle_T$ is the variational estimate. Thus, if Ψ_T is a good approximation to the exact wave function obtained through imaginary-time propagation (as measured by the relative smallness of the difference $\langle O(\tau) \rangle_{\text{mixed}} - \langle O \rangle_T$) when compared with $\langle O(\tau) \rangle_{\text{mixed}}$, then the mixed estimate introduces only a small systematic uncertainty. Typically we aim for the difference between the mixed and variational estimates to be no larger than ~ 5% of the mixed estimate. There are other ways to avoid the use of mixed estimates, such as computing the observable in the midpoint of the path [64], but this requires a propagation time twice as long as in the mixed-estimate case. Note that in the case of the energy expectation value, $\langle H \rangle$, the Hamiltonian and the imaginary-time propagator commute. In this case,

$$H(\tau)\rangle_{\text{mixed}} = \frac{\langle \Psi_T | e^{-H\tau} H | \Psi_T \rangle}{\langle \Psi_T | e^{-H\tau} | \Psi_T \rangle}$$
$$= \frac{\langle \Psi_T | e^{-H\tau/2} H e^{-H\tau/2} | \Psi_T \rangle}{\langle \Psi_T | e^{-H\tau/2} e^{-H\tau/2} | \Psi_T \rangle} \qquad (57)$$
$$= \frac{\langle \Psi(\tau) | H | \Psi(\tau) \rangle}{\langle \Psi(\tau) | \Psi(\tau) \rangle},$$

such that $\lim_{\tau\to\infty} \langle H(\tau) \rangle_{\text{mixed}} = E_0$. In short, for the Hamiltonian, the mixed estimate is identical to the normal estimate.

When performing the propagation, one has to employ another approximation. Nucleons are fermions and their many-body wave functions contain nodal surfaces. As a consequence, a configuration that crosses a nodal surface introduces a sign change in the matrix elements in Eq. (54). At large τ , these sign changes contribute to a decreasing denominator, causing large statistical fluctuations (large variance). This is the famous fermion sign problem. One way to circumvent this problem is the so-called constrained path algorithm: for a detailed description, see Ref. [63]. In short, the idea is to discard configurations that in future propagations would only contribute to the variance. If one knew the exact wave function, then the overlap of these discarded configurations with the ground-state wave function would be zero $\langle \Psi_{\text{discarded}} | \Psi_0 \rangle = 0$. However, since we do not in general know the exact ground-state wave function, the constraint is imposed on the overlap with the trial wave function so that the average of the overlaps $\langle \Psi_{\rm discarded} | \Psi_T \rangle$ over the random walk is approximately zero. This approximation was inspired by the fixed-node approximation used in condensed matter systems.

For scalar wave functions (no spin or isospin dependence) the fixed-node approximation provides both a way to tame the sign problem, and results in an upper

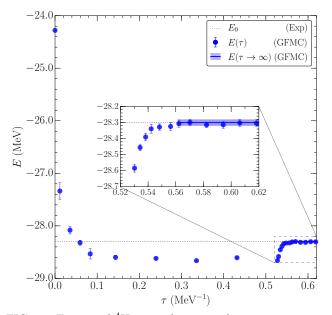


FIG. 9. Energy of ⁴He as a function of imaginary time in constrained-path GFMC calculations. Past $\tau \sim 0.5 \text{ MeV}^{-1}$ we show the transient estimation. The inset shows the details of the transient estimation and the region used to extract the ground-state energy and uncertainty (light blue band). Note that each point represents an average over a given (varying) imaginary-time interval. The imaginary-time intervals averaged over are shorter at the beginning and end of the propagation in order to show more detail in these intervals.

bound to the ground-state energy. However, because of the spin and isospin dependence of the nuclear case, the constrained-path algorithm no longer supplies a strict upper bound, as has been discussed and demonstrated in Ref. [63]. To overcome this additional difficulty, in cases where the constrained-path algorithm is used, we take a number n_u of unconstrained steps after convergence of the constrained-path calculation. We take n_u as large as possible. Typically, $n_u \sim 20$ before the fermion sign problem overwhelms the signal. This "transient estimation" results in significantly improved estimates, introducing an error, for example, in ⁶Li of just $\sim 0.5\%$; see Ref. [63]. Figure 9 gives an example of a constrained-path calculation of the ground-state energy of ⁴He and the subsequent transient estimation. Note that the constrainedpath propagation overbinds the system, demonstrating that for some trial wave functions the constrained-path estimate is not an upper bound.

IV. ENERGIES AND OTHER RESULTS FOR A = 3, 4

The light nuclei with A = 3,4 are a minimal testing ground for any nuclear Hamiltonian: The reasonable reproduction of binding energies and radii in these nuclei is a basic yardstick against which our local chiral interactions can be measured. In this section, we present the main results for light nuclei that we have obtained with our local chiral EFT NN and 3N interactions at N²LO [29]. We emphasize the order-by-order convergence of observables in the A = 3, 4 nuclei and present a detailed breakdown of the contributions to the energies from various components of the NN and 3N interactions. We also show several one-body distributions and the related longitudinal charge form factor.

A. Energies of light nuclei at LO, NLO, and N^2LO

At LO, the NN interaction consists simply of the one-pion exchange potential and two contact interactions with LECs fit to NN scattering phase shifts. With only the basic pion physics present and little freedom to fit the phase shifts, essentially only the large scattering length plus OPE physics can be reproduced, and the resulting potential is excessively attractive in low partial waves. This can be seen in Fig. 10, where at LO, the ground-state energies of A = 3, 4 nuclei are significantly lower than experiment. In fact, the LO NN interaction overbinds by as much as ~ 50% (~ 30%) for A = 4(A = 3). At NLO, the NN interaction is too repulsive and leads to underbinding. However, the deviation from experiment decreases to $\sim 25\%$ ($\sim 15\%$) for A = 4(A = 3). Finally, at N²LO, the 3N interaction with two free LECs enters. We fit c_D and c_E directly to the binding energy of ${}^{4}\text{He}$, (see Sec. II C) and, since the binding energies of the A = 3 systems are highly correlated with the binding energy of 4 He (i.e., the Tjon line [65, 66]), the A = 3 binding energies are also well reproduced.

The uncertainties in Fig. 10 contain contributions from the GFMC statistical uncertainties as well as from an estimate for the theoretical uncertainty coming from the truncation of the chiral expansion (as discussed in Sec. II). The theoretical uncertainties display at least three desirable features: (1) They encompass, order by order, the cutoff variation in the energy, (2) order by order, the experimental energy is within the uncertainty bands, and (3) as the chiral order increases, the uncertainty coming from the truncation of the chiral expansion decreases rapidly. Thus, at N³LO, we can expect that while the energies of these systems will not change dramatically, the uncertainties will continue to reduce.

In addition to Fig. 10, we show more details of various contributions to the A = 3, 4 energies in GFMC calculations in Table II, where the softer nature of the interaction with $R_0 = 1.2$ fm is evident from the lower kinetic energies compared to the case with $R_0 = 1.0$ fm. Note, however, that the kinetic energy by itself is not an observable.

The trend represented in Fig. 10 is also present in the radii of the system: See Fig. 11 and Table III. Here we compute the so-called point-proton radii of A = 3, 4 sys-

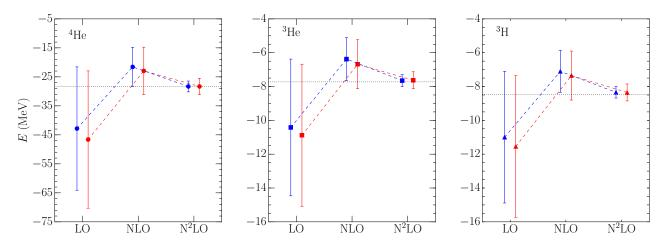


FIG. 10. Energies as calculated using the GFMC method at LO, NLO, and N²LO for A = 3, 4 nuclei. The uncertainties include an estimate for the uncertainty coming from the truncation of the chiral expansion. In blue (red) are the energies with the cutoff $R_0 = 1.0$ fm ($R_0 = 1.2$ fm). The horizontal lines are the experimental values.

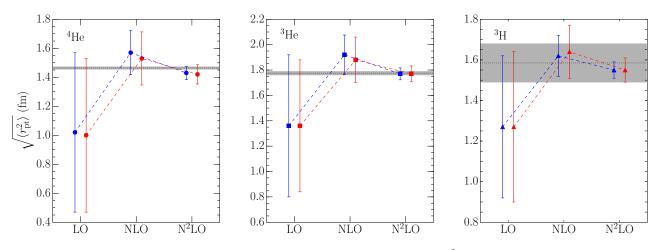


FIG. 11. Point-proton radii as calculated using the GFMC method at LO, NLO, and N²LO for A = 3, 4 nuclei. The uncertainties include an estimate for the uncertainty coming from the truncation of the chiral expansion. In blue (red) are the energies with the cutoff $R_0 = 1.0$ fm ($R_0 = 1.2$ fm). The horizontal bands are the experimental values with uncertainties.

tems:

$$\left\langle r_{\rm pt}^2 \right\rangle \equiv \left\langle \Psi_0 \left| \frac{1}{Z} \sum_{i=1}^A \left(\frac{1 + \tau_{z,i}}{2} \right) r_i^2 \right| \Psi_0 \right\rangle,$$
 (58)

where $(1 + \tau_z)/2$ is a projection operator onto protons and Z is the number of protons. However, the measured charge radius includes effects from the charge densities of the finite-sized nucleons themselves. The relationship between the point-proton radius and the observable charge radius r_c is given by

$$\left\langle r_{\rm c}^2 \right\rangle = \left\langle r_{\rm pt}^2 \right\rangle + \left\langle r_p^2 \right\rangle + \frac{N}{Z} \left\langle r_n^2 \right\rangle + \frac{3}{4} \frac{(\hbar c)^2}{m_p^2} \,, \tag{59}$$

where $\sqrt{\langle r_p^2 \rangle} = 0.8751(61)$ fm is the root-mean-square (rms) charge radius of the proton [67], N is the number of neutrons, $\langle r_n^2 \rangle = -0.1161(22)$ fm² is the mean-square charge radius of the neutron [67], and m_p is the

proton mass. The last term of Eq. (59) is the so-called Darwin-Foldy correction to the proton charge radius [68]. For larger A, there are also spin-orbit corrections to the charge radius [69]. The experimental charge radii are from Ref. [70] (⁴He and ³He) and Ref. [71] (³H).

The correlation between the energies and radii of the nuclei are evident in Fig. 11 and Table III. At LO, as the nuclei are significantly overbound, the point-proton radii are significantly smaller than the values extracted from experiment. At NLO, with the nuclei underbound, the point-proton radii are too large. At N²LO, with reasonable reproduction of the nuclear binding energies for the A = 3, 4 systems, the calculated point-proton radii are in good agreement within both the experimental and theoretical uncertainties. Note that the relatively large uncertainty quoted in the point-proton radius for ³H extracted from experiment is due to the relatively large uncertainty in the charge radius for this nucleus: Com-

		$R_0~({ m fm})$	K	V_{NN}	V_{3N}	V_{C,c_1}	V_{C,c_3}	V_{C,c_4}	V_{D2}	$V_{E\tau}$
³ Н	LO	1.0	60.2(2)	-74.0(2)						
		1.2	55.5(1)	-67.8(1)						
	NLO	1.0	46.3(2)	-54.4(2)						
		1.2	36.9(2)	-45.0(2)						
	$N^{2}LO$	1.0	42.7(2)	-50.6(2)	-1.32(2)	-0.08(1)	-1.22(2)	-0.53(7)	0.0	0.51(1)
		1.2	37.6(1)	-45.9(1)	-0.87(1)	-0.06(1)	-0.27(1)	-0.35(3)	-0.09(1)	-0.10(1)
	AV18+UIX		51.4(2)	-59.4(2)	-1.23(1)					
³ He	LO	1.0	60.0(1)	-73.0(1)						
	LO	1.2	55.0(1)	-67.4(1)						
	NLO	1.0	43.9(3)	-51.5(3)						
		1.2	36.4(2)	-44.3(2)						
	$N^{2}LO$	1.0	41.3(3)	-50.5(2)	-1.27(2)	-0.08(1)	-1.16(2)	-0.53(9)	0.0	0.49(1)
		1.2	36.8(1)	-45.1(1)	-0.83(1)	-0.05(1)	-0.26(1)	-0.34(3)	-0.08(1)	-0.09(1)
	AV18+UIX		50.4(1)	-58.4(1)	-1.20(1)					
	LO	1.0	142.0(2)	-193.4(2)						
⁴ He	LO	1.2	132.1(2)	-183.5(2)						
	NLO	1.0	90.2(3)	-115.9(3)						
		1.2	73.0(3)	-99.4(2)						
	$N^{2}LO$	1.0	90.9(2)	-116.1(2)	-7.46(4)	-0.41(1)	-6.74(5)	-2.6(2)	0.0	2.34(2)
		1.2	79.9(2)	-106.3(2)	-5.56(4)	-0.30(1)	-1.78(3)	-1.7(2)	-1.24(4)	-0.51(1)
	AV18+UIX		115.8(1)	-140.4(1)	-6.73(2)					

TABLE II. Kinetic and potential energy contributions to the GFMC energy at LO, NLO, and N²LO for both cutoffs and for a particular choice of 3N D and E operators [Eqs. (A.2b) and (A.3a)]. For $R_0 = 1.0$ fm, $c_D = 0.0$, $c_E = -0.63$, while for $R_0 = 1.2$ fm, $c_D = 3.5$, $c_E = 0.085$ [29]. For comparison, we also show results for the Argonne $v_{18} NN$ interaction supplemented with the UIX 3N interaction. V_{3N} stands for the sum of all 3N contributions. All energies are in MeV.

TABLE III. Point-proton radii as calculated in Eq. (59) at LO, NLO, and N²LO for both cutoffs for the A = 3, 4 nuclei. The theoretical uncertainties are from both the GFMC statistical uncertainties as well as the theoretical uncertainty coming from the truncation of the chiral expansion as described in Sec. II. Experimental values are from Refs. [67, 68, 70, 71] with uncertainties calculated using standard propagation of uncertainty methods. All radii are in fm.

	$^{3}\mathrm{H}$		³ H	Ie	$^{4}\mathrm{He}$	
R_0	$1.0~{\rm fm}$	1.2 fm	$1.0~{\rm fm}$	$1.2~{\rm fm}$	$1.0~{\rm fm}$	1.2 fm
LO	1.27(35)	1.27(37)	1.36(56)	1.36(52)	1.02(55)	1.00(53)
NLO	1.62(10)	1.64(13)	1.92(16)	1.88(18)	1.57(15)	1.53(18)
$\rm N^{2}LO$	1.55(4)	1.55(6)	1.77(5)	1.77(6)	1.43(5)	1.42(7)
Exp	1.59	(10)	1.78(2)		1.46(1)	

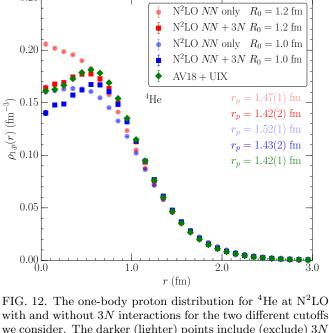
pare $r_{\rm c}({}^{3}{\rm He}) = 1.973(14)$ fm with $r_{\rm c}({}^{3}{\rm H}) = 1.755(86)$ fm. The experimental uncertainty is roughly a factor of six larger for ${}^{3}{\rm H}$ than for ${}^{3}{\rm He}$.

B. More details on distributions

In addition to energies and radii, we have also calculated one-body distributions. The one-body point distributions are defined as

$$\rho_{1,N}(r) \equiv \frac{1}{4\pi r^2} \left\langle \Psi_0 \right| \sum_{i=1}^A \frac{1 \pm \tau_{z,i}}{2} \delta(r - |\mathbf{r}_i - \mathbf{R}_{\rm cm}|) \left| \Psi_0 \right\rangle,\tag{60}$$

with N = p (taking the positive sign in the projector $\frac{1+\tau_z}{2}$) giving the point-proton distribution and N = n (taking the negative sign in the projector $\frac{1-\tau_z}{2}$) giving the point-neutron distribution. When folded with the spatial proton charge distribution, the point proton distribution is promoted to the charge distribution, which is the Fourier transform of the charge form factor measured in electron scattering experiments. The short-distance behavior of the presented point-nucleon distributions are not as well constrained, because the high momentum-



0.25

with and without 3N interactions for the two different cutoffs we consider. The darker (lighter) points include (exclude) 3Ninteractions. The corresponding point-proton radii are shown in a color-coded fashion to the right. The uncertainties quoted for the point-proton radii include only the GFMC statistical uncertainties. See Table III for more details on the pointproton radii including uncertainties from the truncation of the chiral expansion.

exchange charge form factor is challenging to measure and to calculate accurately. Nevertheless, the charge radius (or point-proton radius) as an integrated quantity is well constrained by experiment, and our results reproduce within uncertainties the point-proton radii extracted from experiment.

In Fig. 12, we show the point-proton distribution in ⁴He for both cutoffs $R_0 = 1.0, 1.2$ fm at N²LO with and without the 3N interaction. The corresponding point-proton radius is shown in a color-coded way on the right-hand side of the figure. Though it is not consistent from the EFT point of view to show the N²LO results without the 3N interaction, it is nevertheless instructive to see the effects of the 3N interaction in this way. One can see that its effect is to increase the density of protons at intermediate distances from the center of mass ($r \sim 1.0$ fm) while decreasing their density at short distances, yielding a peak at about $r \sim 0.6$ fm. The effect of this shift is to bring the overall point-proton radius into better agreement with the number extracted from the experimental charge radius.

In Fig. 13 we show the one-body point-proton and neutron distributions for ³He at N²LO for both cutoffs. At short distances from the center of mass, the distributions for the cutoff $R_0 = 1.2$ fm demonstrate a softer character: There is a higher probability of finding either a neutron or a proton at short distances from the center of mass than is the case for the distributions calculated

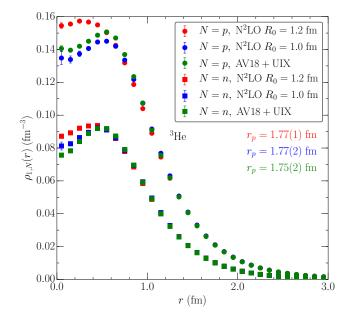


FIG. 13. The one-body proton and neutron distributions for ${}^{3}\text{He}$ at N²LO for the two different cutoffs we consider. The corresponding point-proton radii are shown in a color-coded fashion to the right. The uncertainties quoted for the point-proton radii include only the GFMC statistical uncertainties. See Table III for more details on the point-proton radii including uncertainties from the truncation of the chiral expansion.

with the $R_0 = 1.0$ fm cutoff. As is the case for ⁴He, only the large-*r* part of the distributions can be well constrained, and in this region, both cutoffs agree. We also show the corresponding point-proton radii with statistical GFMC uncertainties only, to demonstrate that integrated quantities such as the charge radius are essentially cutoff independent for these light systems at this order of the chiral expansion. Finally, in Fig. 13, one can see that the proton distribution is qualitatively twice the neutron distribution, but there are quantitative differences due to the presence of isospin-symmetry-breaking terms in the Hamiltonian.

The point-proton and point-neutron distributions we calculate are related to the experimentally observable electric charge form factor. In particular, the longitudinal electric charge form factor is given by

$$F_L(q) = \frac{1}{Z} \frac{G_E^p(Q_{\rm el}^2)\tilde{\rho}_p(q) + G_E^n(Q_{\rm el}^2)\tilde{\rho}_n(q)}{\sqrt{1 + Q_{\rm el}^2/(4m_N^2)}}, \qquad (61)$$

where $\tilde{\rho}$ are the Fourier transforms of the point-nucleon distributions defined in Eq. (60), $G_E^{n,p}$ are the single nucleon electric charge form factors for the neutron n and proton p and $Q_{\rm el}^2$ is the four-momentum squared:

$$Q_{\rm el}^2 = \mathbf{q}^2 - \omega_{\rm el}^2 \tag{62}$$

with

$$\omega_{\rm el} = \sqrt{q^2 + m_A^2} - m_A \,. \tag{63}$$

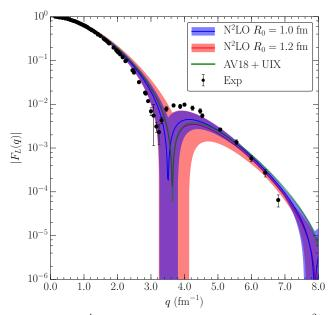


FIG. 14. The ⁴He longitudinal charge form factor at N²LO for both cutoffs and for the AV18 + UIX interactions. The uncertainty bands include the statistical GFMC uncertainties added in quadrature (for the N²LO results) to the uncertainty from the truncation of the chiral expansion as described in the text. The data are from an unpublished compilation by Sick based on Refs. [74–78].

Above, m_N and m_A are the average nucleon mass and the mass of the target nucleus, respectively. For the single-nucleon charge form factors $G_E^{n,p}$, we use the parametrizations of Kelly [72], which enforce the correct asymptotic behavior as $Q_{\rm el}^2 \to 0$ and $Q_{\rm el}^2 \to \infty$. In Fig. 14, we present the longitudinal electric charge

In Fig. 14, we present the longitudinal electric charge form factor for ⁴He compared with an unpublished compilation by Sick [73] of the data from Refs. [74–78]. The figure is log scaled as charge form factors are often plotted, but this scaling artificially enhances the apparent size of the uncertainties. However, the figure should be read as simply that at N²LO the uncertainty in the location of the first minimum in the ⁴He charge form factor is roughly 0.6–0.8 fm⁻¹. Note that calculations are performed without two-body currents, and thus the poorer comparison with data at higher q is somewhat expected [8].

V. SUMMARY

In this paper, we presented additional details on and results for QMC calculations of light nuclei with local chiral NN and 3N interactions. We discussed deuteron properties in detail, employing a soft and a hard local chiral interaction. We found that local chiral interactions give a reasonable description of the deuteron binding energy, rms radius, asymptotic D/S ratio, and quadrupole moment. Furthermore, local chiral interactions reproduce the experimentally known first minimum of the deuteron tensor polarization.

We then performed perturbative calculations for both interactions in the deuteron, using the difference of the N^2LO and NLO interactions as a perturbation around the NLO result. While both perturbative series seem to converge to the N^2LO result, we found the softer interaction to be more perturbative, as expected.

We then presented additional details on our calculations of radii and binding energies of the light A = 3, 4nuclei ³H, ³He, and ⁴He. For each binding energy and radius and for both local chiral interactions, we observed an order-by-order convergence toward the experimental value. Finally, we discussed proton and neutron distributions for ³He and ⁴He.

Together with the results of Ref. [29], we have established QMC methods with local chiral interactions as a versatile tool to study properties of light nuclei and neutron matter.

ACKNOWLEDGMENTS

We thank S. Bacca, P. Klos, and D. Lonardoni for useful discussions. This work was supported by the ERC Grant No. 307986 STRONGINT, the National Science Foundation Grants No. PHY-1430152 (JINA-CEE) and No. PHY-1404405, the U.S. DOE under Grants No. DE-AC52-06NA25396 and No. DE-FG02-00ER41132, the NUCLEI SciDAC program, the Natural Sciences and Engineering Research Council (NSERC) of Canada, and the LANL LDRD program. Computational resources have been provided by the Jülich Supercomputing Center, the Lichtenberg high performance computer of the TU Darmstadt, and Los Alamos Open Supercomputing. We also used resources provided by NERSC, which is supported by the U.S. DOE under Contract No. DE-AC02-05CH11231.

Appendix: COMPLETE COORDINATE-SPACE EXPRESSIONS FOR THE 3N INTERACTION AT N²LO

As noted in Sec. II C, the TPE parts of the 3N interaction V_C can be compactly written in terms of the standard coordinate-space pion propagator $X_{ij}(\mathbf{r})$ (defined in that section) and a modified coordinate-space pion propagator

 $\mathcal{X}_{ij}(\mathbf{r}) \equiv X_{ij}(\mathbf{r}) - \frac{4\pi}{m_{\pi}^2} \delta_{R_{3N}}(r) \boldsymbol{\sigma}_i \cdot \boldsymbol{\sigma}_j$. We also define the function $U(r) = 1 + 1/(m_{\pi}r)$. Then, the complete TPE part of the interaction can be written as

$$V_{C,c_1} = \frac{g_A^2 m_\pi^4 c_1}{16\pi^2 F_\pi^4} \sum_{i < j < k} \sum_{\text{cyc}} U(r_{ij}) Y(r_{ij}) U(r_{kj}) Y(r_{kj}) \boldsymbol{\tau}_i \cdot \boldsymbol{\tau}_k \boldsymbol{\sigma}_i \cdot \hat{\mathbf{r}}_{ij} \boldsymbol{\sigma}_k \cdot \hat{\mathbf{r}}_{kj} , \qquad (A.1a)$$

$$V_{C,c_3} = \frac{g_A^2 m_{\pi}^4 c_3}{1152\pi^2 F_{\pi}^4} \sum_{i < j < k} \sum_{\text{cyc}} \{ \boldsymbol{\tau}_i \cdot \boldsymbol{\tau}_k, \boldsymbol{\tau}_k \cdot \boldsymbol{\tau}_j \} \{ \mathcal{X}_{ik}(\mathbf{r}_{ik}), \mathcal{X}_{kj}(\mathbf{r}_{kj}) \},$$
(A.1b)

$$V_{C,c_4} = -\frac{g_A^2 m_\pi^4 c_4}{2304\pi^2 F_\pi^4} \sum_{i < j < k} \sum_{\text{cyc}} [\boldsymbol{\tau}_i \cdot \boldsymbol{\tau}_k, \boldsymbol{\tau}_k \cdot \boldsymbol{\tau}_j] [\mathcal{X}_{ik}(\mathbf{r}_{ik}), \mathcal{X}_{kj}(\mathbf{r}_{kj})].$$
(A.1c)

The remaining parts of the interaction are written as

$$V_{D1} = \frac{g_A c_D m_\pi^2}{96\pi \Lambda_\chi F_\pi^4} \sum_{i < j < k} \sum_{\text{cyc}} \boldsymbol{\tau}_i \cdot \boldsymbol{\tau}_k \left[X_{ik}(\mathbf{r}_{kj}) \delta_{R_{3N}}(r_{ij}) + X_{ik}(\mathbf{r}_{ij}) \delta_{R_{3N}}(r_{kj}) - \frac{8\pi}{m_\pi^2} \boldsymbol{\sigma}_i \cdot \boldsymbol{\sigma}_k \delta_{R_{3N}}(r_{ij}) \delta_{R_{3N}}(r_{kj}) \right], \quad (A.2a)$$

$$V_{D2} = \frac{g_A c_D m_\pi^2}{96\pi\Lambda_\chi F_\pi^4} \sum_{i < j < k} \sum_{\text{cyc}} \boldsymbol{\tau}_i \cdot \boldsymbol{\tau}_k \left[X_{ik}(\mathbf{r}_{ik}) - \frac{4\pi}{m_\pi^2} \boldsymbol{\sigma}_i \cdot \boldsymbol{\sigma}_k \delta_{R_{3N}}(r_{ik}) \right] \left[\delta_{R_{3N}}(r_{ij}) + \delta_{R_{3N}}(r_{kj}) \right],$$
(A.2b)

$$V_{E\tau} = \frac{c_E}{\Lambda_{\chi} F_{\pi}^4} \sum_{i < j < k} \sum_{\text{cyc}} \boldsymbol{\tau}_i \cdot \boldsymbol{\tau}_k \delta_{R_{3N}}(r_{kj}) \delta_{R_{3N}}(r_{ij}) , \qquad (A.3a)$$

$$V_{E1} = \frac{c_E}{\Lambda_{\chi} F_{\pi}^4} \sum_{i < j < k} \sum_{\text{cyc}} \delta_{R_{3N}}(r_{kj}) \delta_{R_{3N}}(r_{ij}) , \qquad (A.3b)$$

$$V_{E\mathcal{P}} = \frac{c_E}{\Lambda_{\chi} F_{\pi}^4} \sum_{i < j < k} \sum_{\text{cyc}} \mathcal{P} \,\delta_{R_{3N}}(r_{kj}) \delta_{R_{3N}}(r_{ij}) \,. \tag{A.3c}$$

We remind the reader that the projection operator \mathcal{P} is defined in Eq. (27). We note that some differences exist between these expressions compared with those in Ref. [19]. Under the change $\sum_{\pi(ijk)} \rightarrow \sum_{cyc}$, Eqs. (A.1a) and (A.3a) to (A.3c) pick up an additional factor of 2 and Eq. (A.2a) picks up an additional term with $i \leftrightarrow k$. In addition, Eqs. (A.1b) and (A.1c) pick up factors of $\frac{1}{2}$ and $\frac{1}{2i}$, respectively, from the replacements $\tau_i \cdot \tau_j = \frac{1}{2} \{ \tau_i \cdot \tau_k, \tau_k \cdot \tau_j \}$ and $\tau_i \cdot (\tau_j \times \tau_k) = \frac{1}{2i} [\tau_i \cdot \tau_k, \tau_k \cdot \tau_j]$.

- B. R. Barrett, P. Navrátil, and J. P. Vary, "Ab initio no core shell model," Prog. Part. Nucl. Phys. 69, 131–181 (2013).
- [2] E. Epelbaum, H. Krebs, D. Lee, and U.-G. Meißner, "Ab Initio Calculation of the Hoyle State," Phys. Rev. Lett. 106, 192501 (2011).
- [3] G. Hagen, T. Papenbrock, M. Hjorth-Jensen, and D. J. Dean, "Coupled-cluster computations of atomic nuclei," Rept. Prog. Phys. 77, 096302 (2014).
- [4] G. Hagen, A. Ekström, C. Forssén, G. R. Jansen, W. Nazarewicz, T. Papenbrock, K. A. Wendt, S. Bacca, N. Barnea, B. Carlsson, *et al.*, "Neutron and weak-charge distributions of the ⁴⁸Ca nucleus," Nature Phys. **12**, 186– 190 (2016).
- [5] H. Hergert, S. K. Bogner, T. D. Morris, A. Schwenk, and K. Tsukiyama, "The In-Medium Similarity Renormalization Group: A novel *ab initio* method for nuclei," Phys. Rept. **621**, 165–222 (2016).
- [6] A. Carbone, A. Cipollone, C. Barbieri, A. Rios, and A. Polls, "Self-consistent Green's functions formalism with three-body interactions," Phys. Rev. C 88, 054326 (2013).

- [7] V. Somà, A. Cipollone, C. Barbieri, P. Navrátil, and T. Duguet, "Chiral two- and three-nucleon forces along medium-mass isotope chains," Phys. Rev. C 89, 061301 (2014).
- [8] J. Carlson, S. Gandolfi, F. Pederiva, S. C. Pieper, R. Schiavilla, K. E. Schmidt, and R. B. Wiringa, "Quantum Monte Carlo methods for nuclear physics," Rev. Mod. Phys. 87, 1067–1118 (2015).
- [9] S. Weinberg, "Nuclear forces from chiral lagrangians," Phys. Lett. B 251, 288–292 (1990).
- [10] S. Weinberg, "Effective chiral Lagrangians for nucleon pion interactions and nuclear forces," Nucl. Phys. B 363, 3–18 (1991).
- [11] S. Weinberg, "Three-body interactions among nucleons and pions," Phys. Lett. B 295, 114–121 (1992).
- [12] C. Ordóñez, L. Ray, and U. van Kolck, "Nucleon-nucleon potential from an effective chiral Lagrangian," Phys. Rev. Lett. 72, 1982–1985 (1994).
- [13] U. van Kolck, "Few-nucleon forces from chiral Lagrangians," Phys. Rev. C 49, 2932–2941 (1994).
- [14] C. Ordóñez, L. Ray, and U. van Kolck, "Two-nucleon potential from chiral Lagrangians," Phys. Rev. C 53, 2086-

2105 (1996).

- [15] D. R. Entem and R. Machleidt, "Accurate chargedependent nucleon-nucleon potential at fourth order of chiral perturbation theory," Phys. Rev. C 68, 041001 (2003).
- [16] E. Epelbaum, W. Glöckle, and U.-G. Meißner, "The two-nucleon system at next-to-next-to-leading order," Nucl. Phys. A 747, 362–424 (2005).
- [17] A. Ekström, G. Baardsen, C. Forssén, G. Hagen, M. Hjorth-Jensen, G. R. Jansen, R. Machleidt, W. Nazarewicz, T. Papenbrock, J. Sarich, and S. M. Wild, "Optimized Chiral Nucleon-Nucleon Interaction at Next-to-Next-to-Leading Order," Phys. Rev. Lett. **110**, 192502 (2013).
- [18] A. Ekström, G. R. Jansen, K. A. Wendt, G. Hagen, T. Papenbrock, Carlsson B., C. Forssén, M. Hjorth-Jensen, P. Navrátil, and W. Nazarewicz, "Accurate nuclear radii and binding energies from a chiral interaction," Phys. Rev. C **91**, 051301 (2015).
- [19] I. Tews, S. Gandolfi, A. Gezerlis, and A. Schwenk, "Quantum Monte Carlo calculations of neutron matter with chiral three-body forces," Phys. Rev. C 93, 024305 (2016).
- [20] A. Dyhdalo, R. J. Furnstahl, K. Hebeler, and I. Tews, "Regulator artifacts in uniform matter for chiral interactions," Phys. Rev. C 94, 034001 (2016).
- [21] E. Epelbaum, H. Krebs, and U.-G. Meißner, "Improved chiral nucleon-nucleon potential up to next-to-next-tonext-to-leading order," Eur. Phys. J. A 51, 53 (2015).
- [22] J. E. Lynn and K. E. Schmidt, "Real-space imaginarytime propagators for non-local nucleon-nucleon potentials," Phys. Rev. C 86, 014324 (2012).
- [23] A. Roggero, A. Mukherjee, and F. Pederiva, "Quantum Monte Carlo Calculations of Neutron Matter with Nonlocal Chiral Interactions," Phys. Rev. Lett. **112**, 221103 (2014).
- [24] A. Gezerlis, I. Tews, E. Epelbaum, S. Gandolfi, K. Hebeler, A. Nogga, and A. Schwenk, "Quantum Monte Carlo Calculations with Chiral Effective Field Theory Interactions," Phys. Rev. Lett. **111**, 032501 (2013).
- [25] A. Gezerlis, I. Tews, E. Epelbaum, M. Freunek, S. Gandolfi, K. Hebeler, A. Nogga, and A. Schwenk, "Local chiral effective field theory interactions and quantum Monte Carlo applications," Phys. Rev. C 90, 054323 (2014).
- [26] M. Piarulli, L. Girlanda, R. Schiavilla, R. Navarro Pérez, J. E. Amaro, and E. Ruiz Arriola, "Minimally nonlocal nucleon-nucleon potentials with chiral two-pion exchange including Δ resonances," Phys. Rev. C **91**, 024003 (2015).
- [27] M. Piarulli, L. Girlanda, R. Schiavilla, A. Kievsky, A. Lovato, L. E. Marcucci, S. C. Pieper, M. Viviani, and R. B. Wiringa, "Local chiral potentials with Δ-intermediate states and the structure of light nuclei," Phys. Rev. C 94, 054007 (2016).
- [28] J. E. Lynn, J. Carlson, E. Epelbaum, S. Gandolfi, A. Gezerlis, and A. Schwenk, "Quantum Monte Carlo Calculations of Light Nuclei Using Chiral Potentials," Phys. Rev. Lett. 113, 192501 (2014).
- [29] J. E. Lynn, I. Tews, J. Carlson, S. Gandolfi, A. Gezerlis, K. E. Schmidt, and A. Schwenk, "Chiral Three-Nucleon Interactions in Light Nuclei, Neutron- α Scattering, and Neutron Matter," Phys. Rev. Lett. **116**, 062501 (2016).

- [30] P. Klos, J. E. Lynn, I. Tews, S. Gandolfi, A. Gezerlis, H.-W. Hammer, M. Hoferichter, and A. Schwenk, "Quantum Monte Carlo calculations of two neutrons in finite volume," Phys. Rev. C 94, 054005 (2016).
- [31] J.-W. Chen, W. Detmold, J. E. Lynn, and A. Schwenk, "Short Range Correlations and the EMC Effect in Effective Field Theory," arXiv:1607.03065.
- [32] S. Gandolfi, H.-W. Hammer, P. Klos, J. E. Lynn, and A. Schwenk, "Is a Trineutron Resonance Lower in Energy than a Tetraneutron Resonance?" Phys. Rev. Lett. 118, 232501 (2017).
- [33] E. Epelbaum, H.-W. Hammer, and U.-G. Meißner, "Modern theory of nuclear forces," Rev. Mod. Phys. 81, 1773–1825 (2009).
- [34] R. Machleidt and D. R. Entem, "Chiral effective field theory and nuclear forces," Phys. Rep. 503, 1–75 (2011).
- [35] M. Freunek, Nucleon-nucleon interaction in chiral effective field theory in configuration space, Diploma thesis, Universität Bonn and Forschungszentrum Jülich, Bonn, Germany, (2007).
- [36] R. B. Wiringa, V. G. J. Stoks, and R. Schiavilla, "Accurate nucleon-nucleon potential with charge-independence breaking," Phys. Rev. C 51, 38–51 (1995).
- [37] V. Baru, E. Epelbaum, C. Hanhart, M. Hoferichter, A. E. Kudryavtsev, and D. R. Phillips, "The multiplescattering series in pion-deuteron scattering and the nucleon-nucleon potential: perspectives from effective field theory," Eur. Phys. J. A 48, 69 (2012).
- [38] J. Hoppe, C. Drischler, R. J. Furnstahl, K. Hebeler, and A. Schwenk, "Weinberg eigenvalues for chiral nucleonnucleon interactions," arXiv:1707.06438.
- [39] E. Epelbaum, H. Krebs, and U.-G. Meißner, "Precision Nucleon-Nucleon Potential at Fifth Order in the Chiral Expansion," Phys. Rev. Lett. 115, 122301 (2015).
- [40] R. J. Furnstahl, N. Klco, D. R. Phillips, and S. Wesolowski, "Quantifying truncation errors in effective field theory," Phys. Rev. C 92, 024005 (2015).
- [41] C. Van Der Leun and C. Alderliesten, "The deuteron binding energy," Nucl. Phys. A 380, 261–269 (1982).
- [42] N. L. Rodning and L. D. Knutson, "Asymptotic *D*-state to *S*-state ratio of the deuteron," Phys. Rev. C 41, 898– 909 (1990).
- [43] D. M. Bishop and L. M. Cheung, "Quadrupole moment of the deuteron from a precise calculation of the electric field gradient in D₂," Phys. Rev. A 20, 381–384 (1979).
- [44] G.G. Simon, Ch. Schmitt, and V.H. Walther, "Elastic electric and magnetic *e-d* scattering at low momentum transfer," Nucl. Phys. A **364**, 285–296 (1981).
- [45] R. J. Furnstahl and H.-W. Hammer, "Are occupation numbers observable?" Phys. Lett. B 531, 203–208 (2002).
- [46] D. Abbott *et al.* (The Jefferson Lab t₂₀ Collaboration), "Phenomenology of the deuteron electromagnetic form factors," Eur. Phys. J. A 7, 421–427 (2000).
- [47] J. L. Forest, V. R. Pandharipande, S. C. Pieper, R. B. Wiringa, R. Schiavilla, and A. Arriaga, "Femtometer toroidal structures in nuclei," Phys. Rev. C 54, 646–667 (1996).
- [48] C. Zhang *et al.* (The BLAST collaboration), "Precise Measurement of Deuteron Tensor Analyzing Powers with BLAST," Phys. Rev. Lett. **107**, 252501 (2011).
- [49] B. S. Pudliner, V. R. Pandharipande, J. Carlson, S. C. Pieper, and R. B. Wiringa, "Quantum Monte Carlo calculations of nuclei with A ≤ 7," Phys. Rev. C 56, 1720– 1750 (1997).

- [50] S. C. Pieper, V. R. Pandharipande, R. B. Wiringa, and J. Carlson, "Realistic models of pion-exchange threenucleon interactions," Phys. Rev. C 64, 014001 (2001).
- [51] S. A. Coon and H. K. Han, "Reworking the Tucson-Melbourne Three-Nucleon Potential," Few Body Syst. 30, 131–141 (2001).
- [52] J. Fujita and H. Miyazawa, "Pion Theory of Three-Body Forces," Prog. Theor. Phys. 17, 360–365 (1957).
- [53] P. Navrátil, "Local three-nucleon interaction from chiral effective field theory," Few Body Syst. 41, 117–140 (2007).
- [54] E. Epelbaum, A. Nogga, W. Glöckle, H. Kamada, U.-G. Meißner, and H. Witała, "Three-nucleon forces from chiral effective field theory," Phys. Rev. C 66, 064001 (2002).
- [55] L. Huth, I. Tews, J. E. Lynn, and A. Schwenk, "Analyzing the fierz rearrangement freedom for local chiral two-nucleon potentials," arXiv:1708.03194.
- [56] D. Gazit, S. Quaglioni, and P. Navrátil, "Three-Nucleon Low-Energy Constants from the Consistency of Interactions and Currents in Chiral Effective Field Theory," Phys. Rev. Lett. 103, 102502 (2009).
- [57] K. Hebeler, S. K. Bogner, R. J. Furnstahl, A. Nogga, and A. Schwenk, "Improved nuclear matter calculations from chiral low-momentum interactions," Phys. Rev. C 83, 031301 (2011).
- [58] K. M. Nollett, S. C. Pieper, R. B. Wiringa, J. Carlson, and G. M. Hale, "Quantum Monte Carlo Calculations of Neutron-α Scattering," Phys. Rev. Lett. 99, 022502 (2007).
- [59] R. B. Wiringa, "Variational calculations of few-body nuclei," Phys. Rev. C 43, 1585–1598 (1991).
- [60] J. Lomnitz-Adler, V. R. Pandharipande, and R. A. Smith, "Monte Carlo calculations of triton and ⁴He nuclei with the Reid potential," Nucl. Phys. A 361, 399–411 (1981).
- [61] D. M. Ceperley, "Path integrals in the theory of condensed helium," Rev. Mod. Phys. 67, 279–355 (1995).
- [62] K. E. Schmidt and M. A. Lee, "High-accuracy Trotterformula method for path integrals," Phys. Rev. E 51, 5495–5498 (1995).
- [63] R. B. Wiringa, S. C. Pieper, J. Carlson, and V. R. Pandharipande, "Quantum Monte Carlo calculations of A = 8 nuclei," Phys. Rev. C **62**, 014001 (2000).

- [64] M. H. Kalos, "Stochastic wave function for atomic helium," J. Comput. Phys. 1, 257–276 (1966).
- [65] J. A. Tjon, "Low-energy nucleon-trinucleon scattering in the integral equation approach," Phys. Lett. B 63, 391– 394 (1976).
- [66] L. Platter, H.-W. Hammer, and U.-G. Meißner, "On the correlation between the binding energies of the triton and the α -particle," Phys. Lett. B **607**, 254–258 (2005).
- [67] C. Patrignani *et al.* (Particle Data Group), "Review of particle physics," Chin. Phys. C 40, 100001 (2016).
- [68] J. L. Friar, J. Martorell, and D. W. L. Sprung, "Nuclear sizes and the isotope shift," Phys. Rev. A 56, 4579–4586 (1997).
- [69] A. Ong, J. C. Berengut, and V. V. Flambaum, "Effect of spin-orbit nuclear charge density corrections due to the anomalous magnetic moment on halonuclei," Phys. Rev. C 82, 014320 (2010).
- [70] I. Sick, "Zemach moments of ³He and ⁴He," Phys. Rev. C 90, 064002 (2014).
- [71] A. Amroun, V. Breton, J.-M. Cavedon, B. Frois, D. Goutte, F. P. Juster, Ph. Leconte, J. Martino, Y. Mizuno, X.-H. Phan, S. K. Platchkov, I. Sick, and S. Williamson, "³H and ³He electromagnetic form factors," Nucl. Phys. A 579, 596–626 (1994).
- [72] J. J. Kelly, "Simple parametrization of nucleon form factors," Phys. Rev. C 70, 068202 (2004).
- [73] I. Sick, (private communication).
- [74] R. F. Frosch, J. S. McCarthy, R. E. Rand, and M. R. Yearian, "Structure of the He⁴ nucleus from elastic electron scattering," Phys. Rev. 160, 874–879 (1967).
- [75] U. Erich, H. Frank, D. Haas, and H. Prange, "Elastische Elektronenstreuung an ⁴He zwischen 30 und 59 MeV,"
 Z. Phys. A 209, 208–218 (1968).
- [76] J. S. McCarthy, I. Sick, and R. R. Whitney, "Electromagnetic structure of the helium isotopes," Phys. Rev. C 15, 1396–1414 (1977).
- [77] R. G. Arnold, B. T. Chertok, S. Rock, W. P. Schütz, Z. M. Szalata, D. Day, J. S. McCarthy, F. Martin, B. A. Mecking, I. Sick, and G. Tamas, "Elastic Electron Scattering from ³He and ⁴He at High Momentum Transfer," Phys. Rev. Lett. **40**, 1429–1432 (1978).
- [78] C. R. Ottermann, G. Köbschall, K. Maurer, K. Röhrich, Ch. Schmitt, and V. H. Walther, "Elastic electron scattering from ³He and ⁴He," Nucl. Phys. A **436**, 688–698 (1985).