Adaptive Huber Regression: Optimality and Phase Transition

Qiang Sun^{*}, Wen-Xin Zhou[†] and Jianqing Fan[‡]

Abstract

Big data are often contaminated by outliers and heavy-tailed errors, which makes many conventional methods inadequate. To address this challenge, we propose the adaptive Huber regression for robust estimation and inference. The key observation is that the robustification parameter should adapt to the sample size, dimension and moments for optimal tradeoff between bias and robustness. Our framework is able to handle heavy-tailed data with bounded $(1+\delta)$ -th moment for any $\delta > 0$. We establish a sharp phase transition for robust estimation of regression parameters in both low and high dimensions: when $\delta \ge 1$, the estimator admits a sub-Gaussian-type deviation bound without sub-Gaussian assumptions on the data, while only a slower rate is available in the regime $0 < \delta < 1$ and the transition is smooth and optimal. Moreover, a nonasymptotic Bahadur representation for finite-sample inference is derived when the variance is finite. Numerical experiments lend further support to our obtained theory.

Keywords: Bias and robustness tradeoff, adaptive Huber regression, finite-sample inference, heavy-tailed data, minimax optimality, phase transition.

1 Introduction

Modern data acquisitions have facilitated the collection of massive and high dimensional data with complex structures. Along with holding great promises for discovering subtle population patterns that is less achievable with small-scale data, big data have introduced a series of new challenges to data analysis both computationally and statistically [Loh and Wainwright (2015); Fan et al. (2017)]. During the last two decades, extensive progress has been made towards extracting useful information from massive data with high dimensional features and sub-Gaussian tails [Tibshirani (1996); Fan and Li (2001); Efron et al. (2004); Bickel, Ritov and Tsybakov (2009)]. We refer to the monographs, Bühlmann and van de

^{*}Department of Operations Research and Financial Engineering, Princeton University, Princeton, NJ 08544, USA. E-mail: qsun.ustc@gmail.com.

[†]Department of Mathematics, University of California, San Diego, La Jolla, CA 92093, USA. E-mail: stevewenxin@hotmail.com. Supported by NIH Grant R01-GM072611-12.

[‡]Department of Operations Research and Financial Engineering, Princeton University, Princeton, NJ 08544, USA. E-mail: jqfan@princeton.edu. Supported by NSF Grants DMS-1206464 and DMS-1406266 and NIH Grant R01-GM072611-12.

Geer (2011) and Hastie, Tibshirani and Wainwright (2015), for a systematic coverage of contemporary statistical methods and theory for high dimensional data. The sub-Gaussian condition, although is quite convenient for theoretical analysis, is not really realistic in many practical applications since modern data are often collected with low quality. In fact, with an enormous amount of automatically measured features, by chance alone, some of them may exhibit tails that are much heavier than those of sub-Gaussian or sub-exponential distributions. A recent study on functional magnetic resonance imaging (fMRI) [Eklund. Nichols and Knutsson (2016)] shows that the principal cause of invalid fMRI inferences is that data do not follow the assumed Gaussian shape, which speaks to the need of validating the statistical methods being used in the field of neuroimaging. In a microarray data example considered in Wang, Peng and Li (2015), it is observed that some gene expression levels have heavy tails as their kurtosises are much larger than 3, the kurtosis of a normal distribution. Outliers frequently arise in microarray experiments due to the array chip artifacts such as uneven spray of reagents within arrays. In addition, it is well known that financial returns and microeconomic variables often exhibit heavy tails. Therefore, it is imperative to develop new statistical inference procedures that are robust against heavytailed errors and other potential forms of contamination.

Standard statistical procedures, such as the least squares method, often behave poorly in the presence of heavy-tailed data [Catoni (2012)]. The term "heavy-tailed random variable X" used in this paper is to describe the variable X for which the measure of its tail, $\mathbb{P}(|X| > t)$, decays to zero polynomially in 1/t as $t \to \infty$. An important step towards estimation under heavy-tailedness has been made by Catoni (2012), whose focus is on estimating the mean of a univariate probability distribution. Let X be a real-valued, nondegenerate random variable with mean $\mu = \mathbb{E}(X)$ and variance $\sigma^2 = \operatorname{var}(X)$, and assume that X_1, \ldots, X_n are independent and identically distributed (i.i.d.) copies of X. For any prespecified exception probability t > 0, Catoni constructs a robust mean estimator $\hat{\mu}_{\mathcal{C}}(t)$ that deviates from the true mean μ logarithmically in 1/t, that is,

$$\mathbb{P}\left[\left|\widehat{\mu}_{\mathcal{C}}(t) - \mu\right| \le C\sigma\left\{\frac{\log(1/t)}{n}\right\}^{1/2}\right] \ge 1 - 2t,\tag{1.1}$$

while the empirical mean deviates from the true mean only polynomially in 1/t. Further, Devroye et al. (2016) developed adaptive sub-Gaussian estimators that are independent of the prespecified exception probability. Beyond the problem of mean estimation, Brownlees, Joly and Lugosi (2015) extended Catoni's idea to study empirical risk minimization problems when the losses are not bounded. Generalizations of the univariate results to those for matrices, such as the covariance matrices, can be found in Giulini (2016), Catoni (2016), Minsker (2016) and Fan, Li and Wang (2017). Fan, Li and Wang (2017) modified Huber's procedure [Huber (1973)] to obtain a robust estimator, which is concentrated around the true mean with exponentially high probability in the sense of (1.1), and also proposed a robust procedure for high dimensional linear regression under asymmetric and heavy-tailed errors with bounded second moments.

In this paper, we revisit and investigate further the robust regression problem, which was initiated by Peter Huber in his seminal work [Huber (1973)]. From a nonasymptotic perspective, we study the robustness of the Huber regression estimator against heavy-tailed

errors, which is different from the contamination model setup in Huber (1973) and is of particular interest in high dimensional data analysis [Delaigle, Hall and Jin (2011)]. Asymptotic properties of the Huber estimator with a fixed robustification parameter (to be defined in Section 2) have been well studied in the literature. See, for example, Huber (1973), Yohai and Maronna (1979), Portnoy (1985), Mammen (1989) and He and Shao (1996, 2000). Fan, Li and Wang (2017) are among the first to study robust regression with only bounded second moments and possibly asymmetric error distributions in high dimensions. Yet few nonasymptotic results on robust regression exist, including the concentration of measure phenomenon, minimax optimality and finite-sample inference. To close this gap, we propose and study the Huber regression with an adaptive robustification parameter, which is referred to as *adaptive Huber regression*, for robust estimation and inference. In particular, we do not assume the symmetry and homoscedasticity for error distributions, so that the problem of current interest is intrinsically different from median and quantile regressions.

We made four major contributions towards robust modeling in this paper. First and foremost, we establish nonasymptotic deviation bounds for robust regression estimators when the error variables have only finite $(1 + \delta)$ -th moments. By providing the matching lower bound, we observe a sharp phase transition phenomenon, which is in line with that discovered by Devroye et al. (2016) in the univariate mean estimation problem. Second, we derive a nonasymptotic Bahadur representation for the adaptive Huber estimator when $\delta \geq 1$. This provides a theoretical foundation for robust finite-sample inference. Third, a similar phase transition for sparse adaptive Huber regression is established in high dimensions. By defining the effective dimension and effective sample size, we present the nonasymptotic results from the two different regimes in a unified form. Last, by exploiting the localized analysis developed in Fan et al. (2017), we remove the artificial bounded parameter constraint imposed in previous works. See, for example, Spokoiny (2012), Loh and Wainwright (2015) and Fan, Li and Wang (2017).

The rest of the paper proceeds as follows. In Section 2, we define the Huber loss and robustification parameter, followed by the proposal of adaptive Huber regression in both low and high dimensions. We sharply characterize the nonasymptotic performance of the proposed estimator in Section 3. We describe the algorithm and implementation in Section 4. Section 5 is devoted to numerical studies. We conclude the paper with further discussions in Section 6. Proofs of the main theorems are given in the Appendix. Due to the page limitation, proofs of the lemmas and propositions, along with some additional results, are collected in the supplemental material [Sun, Zhou and Fan (2017)].

Notation: We fix some notations that will be used throughout this paper. For any vector $\boldsymbol{u} = (u_1, \ldots, u_d)^{\mathrm{T}} \in \mathbb{R}^d$ and $q \ge 1$, $\|\boldsymbol{u}\|_q = (\sum_{j=1}^d |u_j|^q)^{1/q}$ is the ℓ_q norm. For any vectors $\boldsymbol{u}, \boldsymbol{v} \in \mathbb{R}^d$, we write $\langle \boldsymbol{u}, \boldsymbol{v} \rangle = \boldsymbol{u}^{\mathrm{T}} \boldsymbol{v}$. Moreover, we let $\|\boldsymbol{u}\|_0 = \sum_{j=1}^d 1(u_j \neq 0)$ denote the number of nonzero entries of \boldsymbol{u} , and set $\|\boldsymbol{u}\|_{\infty} = \max_{1 \le j \le d} |u_j|$. For two sequences of real numbers $\{a_n\}_{n\ge 1}$ and $\{b_n\}_{n\ge 1}$, $a_n \lesssim b_n$ denotes $a_n \le Cb_n$ for some constant C > 0 independent of $n, a_n \gtrsim b_n$ if $b_n \lesssim a_n$, and $a_n \asymp b_n$ signifies the case that $a_n \lesssim b_n$ and $b_n \lesssim a_n$. For two scalars, we use $a \land b = \min\{a, b\}$ to denote the minimum of a and b. If \boldsymbol{A} is an $m \times n$ matrix, we use $\|\boldsymbol{A}\|$ to denote its spectral norm, defined by $\|\boldsymbol{A}\| = \max_{\boldsymbol{u} \in \mathbb{S}^{n-1}} \|\boldsymbol{A}\boldsymbol{u}\|_2$, where $\mathbb{S}^{n-1} = \{\boldsymbol{u} \in \mathbb{R}^n : \|\boldsymbol{u}\|_2 = 1\}$ is the unit sphere in \mathbb{R}^n . For an $n \times n$ matrix \boldsymbol{A} , we use

 $\lambda_{\max}(\mathbf{A})$ and $\lambda_{\min}(\mathbf{A})$ to denote the maximum and minimum eigenvalues of \mathbf{A} , respectively. For two $n \times n$ matrices \mathbf{A} and \mathbf{B} , we write $\mathbf{A} \preceq \mathbf{B}$ if $\mathbf{B} - \mathbf{A}$ is positive semi-definite. For a function $f : \mathbb{R}^d \to \mathbb{R}$, we use ∇f to denote its gradient vector in \mathbb{R}^d as long as it exists.

2 Methodology

Consider a heteroscedastic linear regression model $y = \mathbf{x}^{\mathrm{T}} \boldsymbol{\beta}^* + \varepsilon$, from which we observe n samples, $\{(y_i, \mathbf{x}_i) : i = 1, ..., n\}$, satisfying

$$y_i = \boldsymbol{x}_i^{\mathrm{T}} \boldsymbol{\beta}^* + \varepsilon_i, \text{ with } \mathbb{E}(\varepsilon_i | \boldsymbol{x}_i) = 0 \text{ and } v_{i,\delta} = \mathbb{E}(|\varepsilon_i|^{1+\delta}) < \infty.$$
 (2.1)

Assuming only the finiteness of second moments, the standard ordinary least squares (OLS) estimator, denoted by $\hat{\beta}^{\text{ols}}$, only admits a suboptimal polynomial-type deviation bound, and thus does not concentrate around β^* enough for some applications (e.g., large-scale simultaneous inference). The key observation that underpins this suboptimality of the OLS estimator is the sensitivity of quadratic loss to outliers [Huber (1973); Catoni (2012)]. To overcome this drawback, we propose to use the Huber loss with an adaptive robustification parameter to robustify the estimation procedure against heavy-tailed errors and other potential forms of contamination. We begin with the definitions of the Huber loss and the related robustification parameter.

Definition 2.1 (Huber Loss and Robustification Parameter). The Huber loss $\ell_{\tau}(\cdot)$ [Huber (1964)] is defined as

$$\ell_{\tau}(x) = \begin{cases} \frac{1}{2}x^2, & \text{if } |x| \le \tau, \\ \tau |x| - \frac{1}{2}\tau^2, & \text{if } |x| > \tau, \end{cases}$$

where $\tau > 0$ is referred to as the *robustification parameter* that trades bias for robustness in mean estimation problems.

The Huber loss, $\ell_{\tau}(x)$, is quadratic for small values of x, and becomes linear when x gets larger. The parameter τ controls the blending of quadratic and ℓ_1 losses, which can be regarded as two extremes of the Huber loss with $\tau = \infty$ and $\tau \to 0$, respectively. Comparing with the least squares, outliers are down weighted or removed in the Huber loss. What is different from the classical setting is that we allow the parameter τ to adapt to the sample size, dimension and moments for a better tradeoff between bias and robustness. As $\tau \to \infty$ is needed to reduce the bias when the error distribution is asymmetric, this loss is also called the RA-quadratic (robust approximation to quadratic) loss in Fan, Li and Wang (2017).

Define the loss function $\mathcal{L}_{\tau}(\boldsymbol{\beta}) = n^{-1} \sum_{i=1}^{n} \ell_{\tau}(y_i - \boldsymbol{x}_i^{\mathrm{T}} \boldsymbol{\beta})$ for $\boldsymbol{\beta} \in \mathbb{R}^d$. The Huber estimator is defined through the following convex optimization problem:

$$\widehat{\boldsymbol{\beta}}_{\tau} = \operatorname*{argmin}_{\boldsymbol{\beta} \in \mathbb{R}^d} \mathcal{L}_{\tau}(\boldsymbol{\beta}).$$
(2.2)

In low dimensions, under the condition that $v_{\delta} = n^{-1} \sum_{i=1}^{n} \mathbb{E}(|\varepsilon_{i}|^{1+\delta}) < \infty$ for some $\delta > 0$, we will prove that $\hat{\beta}_{\tau}$ with $\tau \asymp \min\{v_{\delta}^{1/(1+\delta)}, v_{1}^{1/2}\} n^{\max\{1/(1+\delta), 1/2\}}$ (the first factor is kept in order to show its explicit dependence on the moment) achieves the minimax optimal rate of convergence $\sqrt{d\tau}^{-(\delta \wedge 1)} \asymp \sqrt{dn}^{-\min\{\delta/(1+\delta), 1/2\}}$, where d is the dimension

of β^* . The phase transition at $\delta = 1$ can be easily observed. Proposition 1 in Section 3.1.1 indicates that the bias introduced by the Huber loss scales at the rate $\tau^{-\delta}$. This suggests that when $0 < \delta \leq 1$, the approximation bias matches the optimal rate of convergence, which is of order $n^{-\delta/(1+\delta)}$, when holding *d* fixed. Additionally, robustification leads to a sub-Gaussian-type deviation inequality in the sense of (1.1). When higher moments exist, that is $\delta > 1$, the approximation bias decays at a faster rate and is negligible compared to the estimation error, which admits convergence rate in the order of $n^{-1/2}$.

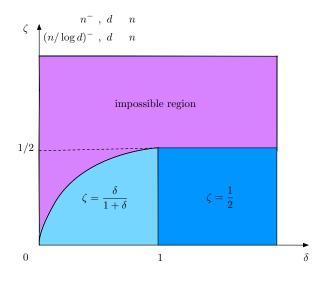


Figure 1: Phase transition in terms of ℓ_2 -rate of convergence for the adaptive Huber estimator. With fixed effective dimension, $\|\widehat{\beta}_{\tau} - \beta^*\|_2 \approx n_{\text{eff}}^{-\delta/(1+\delta)}$, when $0 < \delta < 1$; $\|\widehat{\beta}_{\tau} - \beta^*\|_2 \approx n_{\text{eff}}^{-1/2}$, when $\delta \geq 1$. Here n_{eff} is the effective sample size: $n_{\text{eff}} = n$ in low dimensions while $n_{\text{eff}} = n/\log d$ in high dimensions.

In the high dimensional regime, we propose the following sparse adaptive Huber regression with a slightly different choice of the robustification parameter:

$$\widehat{\boldsymbol{\beta}}_{\tau,\lambda} = \underset{\boldsymbol{\beta} \in \mathbb{R}^d}{\operatorname{argmin}} \left\{ \mathcal{L}_{\tau}(\boldsymbol{\beta}) + \lambda \|\boldsymbol{\beta}\|_1 \right\}, \text{ where } \tau \asymp \nu_{\delta} \left(\frac{n}{\log d} \right)^{\max\{1/(1+\delta), 1/2\}} \text{ and } \lambda \asymp \nu_{\delta} \left(\frac{\log d}{n} \right)^{\min\{\delta/(1+\delta), 1/2\}},$$

$$(2.3)$$

where $\nu_{\delta} = \min\{v_{\delta}^{1/(1+\delta)}, v_{1}^{1/2}\}$. When it is clear from the context, the dependence of $\widehat{\beta}_{\tau,\lambda}$ on λ is sometimes suppressed. Let s be the size of the true support $S \equiv \operatorname{supp}(\beta^*)$. Then, the proposed sparse Huber estimator achieves the minimax optimal rate of convergence, which is of order $\sqrt{s} \left(\frac{\log d}{n}\right)^{\min\{\delta/(1+\delta),1/2\}}$, for estimating β^* in ℓ_2 -error with high probability. For $0 < \delta \leq 1$, the obtained estimator has the convergence rate of order $\sqrt{s} \lambda \approx \sqrt{s} \left(\frac{\log d}{n}\right)^{\delta/(1+\delta)}$, and the approximation bias scales at the rate $\tau^{-\delta}$, matching the order of shrinkage bias λ .

To unify the rates of convergence in the above two different regimes, we define the *effective dimension*, d_{eff} , to be d in low dimensions and s in high dimensions. In other words, d_{eff} denotes the number of nonzero (unknown) parameters of the problem. The *effective sample size*, n_{eff} , is defined as $n_{\text{eff}} = n$ and $n_{\text{eff}} = n/\log d$ in low and high dimensions,

respectively. We will establish a sharp phase transition: when $\delta \geq 1$, the proposed estimator enjoys a sub-Gaussian rate of convergence, while it only achieves a slower rate when $0 < \delta < 1$. This is summarized in Figure 1. Specifically, we will show that, for any $\delta \in (0, \infty)$, the proposed estimators with $\tau \simeq \min\{v_{\delta}^{1/(1+\delta)}, v_{1}^{1/2}\} n_{\text{eff}}^{\max\{1/(1+\delta), 1/2\}}$ achieve the following optimal rate of convergence:

$$\left\|\widehat{\boldsymbol{\beta}}_{\tau} - \boldsymbol{\beta}^*\right\|_2 \approx d_{\text{eff}}^{1/2} n_{\text{eff}}^{-\min\{\delta/(1+\delta), 1/2\}}, \quad \text{with large probability.}$$
(2.4)

3 Nonasymptotic Theory

In this section, we study the concentration of measure phenomenon and minimax optimality for the proposed estimators. In addition, a nonasymptotic Bahadur representation is derived for finite-sample inference when second moments of the error variables exists.

3.1 Adaptive Huber Regression

We start with adaptive Huber regression in the low dimensional setting. First, we develop a bias approximation bound for the Huber regression coefficient to the underlying true parameters. We then establish the phase transition by providing both the upper and lower bounds. Based on these results, we further develop a nonasymptotic Bahadur representation for finite-sample inference. The results are carried out under both fixed and random designs.

3.1.1 Fix Design

We investigate the robust estimator $\hat{\beta}_{\tau}$ given in (2.2) in the low dimensional regime under fix designs. We make the following regularity condition.

Condition 3.1. The covariate vectors $\{\boldsymbol{x}_i\}_{i=1}^n$ are standardized such that $\max_{1 \leq i \leq n} \|\boldsymbol{\tilde{x}}_i\|_{\infty} \leq 1$, where $\boldsymbol{\tilde{x}}_i \equiv \mathbf{S}_n^{-1/2} \boldsymbol{x}_i$ and $\mathbf{S}_n \equiv n^{-1} \sum_{i=1}^n \boldsymbol{x}_i \boldsymbol{x}_i^{\mathrm{T}}$ is nonsingular.

Note that, for any $\tau > 0$, $\hat{\beta}_{\tau}$ given in (2.2) is a sample version of the following *M*-estimator

$$\boldsymbol{\beta}_{\tau}^{*} \equiv \operatorname*{argmin}_{\boldsymbol{\beta} \in \mathbb{R}^{d}} \mathbb{E}\{\mathcal{L}_{\tau}(\boldsymbol{\beta})\} = \operatorname*{argmin}_{\boldsymbol{\beta} \in \mathbb{R}^{d}} \frac{1}{n} \sum_{i=1}^{n} \mathbb{E}\{\ell_{\tau}(y_{i} - \boldsymbol{x}_{i}^{\mathrm{T}}\boldsymbol{\beta})\},$$
(3.1)

where the expectation is taken over the error variables $\varepsilon_1, \ldots, \varepsilon_n$. We call β_{τ}^* the Huber regression coefficient, which is in general different from the vector of true parameters β^* . The presence of the approximation error $\|\beta_{\tau}^* - \beta^*\|_2$ is a direct consequence of robustification and asymmetric error distributions. Heuristically, choosing a sufficiently large τ reduces this approximation error at the cost of losing robustness (the extreme case of $\tau = \infty$ corresponds to the least squares estimator). Our first result reveals that how the size of τ affects the approximation error $\|\beta_{\tau}^* - \beta^*\|_2$. Its proof is given in the supplemental material [Sun, Zhou and Fan (2017)]. Recall that $v_{\delta} = n^{-1} \sum_{i=1}^{n} v_{i,\delta}$, where $v_{i,\delta} = \mathbb{E}(|\varepsilon_i|^{1+\delta})$ is defined in (2.1). **Proposition 1.** Assume that $v_{\delta} < \infty$ for some $\delta > 0$ and the matrix $\mathbf{S}_n = n^{-1} \sum_{i=1}^n \boldsymbol{x}_i \boldsymbol{x}_i^{\mathrm{T}}$ is nonsingular. Then $\boldsymbol{\beta}_{\tau}^*$ must satisfy

$$\left\|\mathbf{S}_{n}^{1/2}(\boldsymbol{\beta}_{\tau}^{*}-\boldsymbol{\beta}^{*})\right\|_{2} \leq \begin{cases} 2v_{\delta}\tau^{-\delta}, & \text{if } 0 < \delta < 1, \ \tau \ge (4v_{\delta}m_{n}^{2})^{1/(1+\delta)}, \\ 2v_{\delta}\tau^{-\delta}, & \text{if } \delta \ge 1, \ \tau \ge (2v_{1})^{1/2}m_{n}, \end{cases}$$
(3.2)

where $m_n \equiv \max_{1 \le i \le n} \|\mathbf{S}_n^{-1/2} \boldsymbol{x}_i\|_2$.

The following result gives a nonasymptotic upper bound on the ℓ_2 -error with an exponentialtype exception probability. Recall that $\nu_{\delta} = \min\{v_{\delta}^{1/(1+\delta)}, v_1^{1/2}\}$ for any $\delta > 0$.

Theorem 3.1 (Upper Bound). Assume that Condition 3.1 holds and that v_{δ} is finite for some $0 < \delta < \infty$. Then, for any t > 0 and $\tau_0 \ge \nu_{\delta}$, with probability at least $1 - (2d+1)e^{-t}$, the estimator $\hat{\beta}_{\tau}$ with $\tau = \tau_0 (n/t)^{\max\{1/(1+\delta), 1/2\}}$ must satisfy

$$\left\|\mathbf{S}_{n}^{1/2}(\widehat{\boldsymbol{\beta}}_{\tau}-\boldsymbol{\beta}^{*})\right\|_{2} \leq 4\tau_{0}\sqrt{d}\left(\frac{t}{n}\right)^{\min\{\delta/(1+\delta),1/2\}},\tag{3.3}$$

as long as $n \geq 32d^2t$. Further assume that $c_{\ell} \equiv \lambda_{\min}(\mathbf{S}_n) > 0$, then we must have

$$\left\|\widehat{\boldsymbol{\beta}}_{\tau} - \boldsymbol{\beta}^*\right\|_2 \le 4\tau_0 c_{\ell}^{-1} \sqrt{d} \left(\frac{t}{n}\right)^{\min\{\delta/(1+\delta), 1/2\}}$$

Remark 1. It is worth mentioning that the proposed robust estimator depends on both the prespecified confidence level and the unknown parameter $v_{\delta}^{1/(1+\delta)}$ (standard deviation when $\delta = 1$). The choice of t is user-specific and flexible, which may depend on the particular problem of interest. See, for example, Zhou et al. (2016) for applications of the adaptive Huber regression to large-scale multiple testing under dependence. Adaptation to the unknown $(1+\delta)$ -th moment is indeed a much more complex issue. In Section 5, we suggest a simple data-driven choice of τ with nice numerical performance. A general adaptive construction of τ can be obtained via Lepski's method [Lepski (1991)], which replies on "crude" preliminary lower and upper bounds on $v_{\delta}^{1/(1+\delta)}$. We leave the theoretical guarantee and numerical implementation of this procedure for future research.

Remark 2. Note that we do not assume $\mathbb{E}(|\varepsilon_i|^{1+\delta}|\mathbf{x}_i)$ to be a constant, and hence the proposed method accommodates heteroscedastic regression models, where ε_i may possibly depend on \mathbf{x}_i . For example, ε_i can take the form of $\sigma(\mathbf{x}_i)\iota_i$, where $\sigma(\cdot) : \mathbb{R}^d \to (0, \infty)$ is a positive function, and ι_i 's are random variables satisfying $\mathbb{E}(\iota_i) = 0$ and $\mathbb{E}(|\iota_i|^{1+\delta}) < \infty$.

Theorem 3.1 indicates that, with only bounded $(1+\delta)$ -th moment, the adaptive Huber estimator achieves $n^{-\min\{\delta/(1+\delta),1/2\}}$ rate of convergence with exponentially high probability. A natural question that arises is whether the upper bound in (3.3) is optimal. To address this question, we provide a matching lower bound up to a logarithmic factor. Let $\mathcal{P}_{\delta}^{v_{\delta}}$ be the class of all distributions on \mathbb{R} whose $(1+\delta)$ -th absolute central moment equals v_{δ} . Let $\mathbf{X} =$ $(\boldsymbol{x}_1, \ldots, \boldsymbol{x}_n)^{\mathrm{T}} = (\boldsymbol{x}^1, \ldots, \boldsymbol{x}^d) \in \mathbb{R}^{n \times d}$ be the design matrix and $\mathcal{U}_n = \{\boldsymbol{u} : \boldsymbol{u} \in \{-1, 1\}^n\}$.

Theorem 3.2 (Lower Bound). Let $\varepsilon_1, \ldots, \varepsilon_n$ be i.i.d. copies of the random variable ε with distribution \mathbb{P} . Assume that there exists $\boldsymbol{u} \in \mathcal{U}_n$ such that $\|\boldsymbol{n}^{-1}\mathbf{X}^{\mathrm{T}}\boldsymbol{u}\|_{\min} \geq \alpha$ for

some $\alpha > 0$. Suppose that $\delta \in (0, \infty)$. Then, for any $t \in [0, n/2]$ and any estimator $\widehat{\boldsymbol{\beta}} = \widehat{\boldsymbol{\beta}}(y_1, \ldots, y_n, t)$ possibly depending on t, we have

$$\sup_{\mathbb{P}\in\mathcal{P}_{\delta}^{v_{\delta}},\,\boldsymbol{\beta}^{*}\in\mathbb{R}^{d}}\mathbb{P}\left[\left\|\widehat{\boldsymbol{\beta}}-\boldsymbol{\beta}^{*}\right\|_{2}\geq\nu_{\delta}\frac{\alpha\sqrt{d}}{c_{u}}\left(\frac{t}{n}\right)^{\min\{\delta/(1+\delta),1/2\}}\right]\geq\frac{e^{-2t}}{2},$$

where $c_u = \lambda_{\max}(\mathbf{S}_n)$.

Theorem 3.2 reveals the nonexistence of sub-Gaussian regression estimators when $\delta < 1$. It widens the phenomenon observed in Theorem 3.1 in Devroye et al. (2016) on the nonexistence of sub-Gaussian mean estimators. In addition to the eigenvalue assumption, we need to assume that there exists a $\boldsymbol{u} \in \mathcal{U}_n \subset \mathbb{R}^n$ such that the minimum angle between $n^{-1}\boldsymbol{u}$ and \boldsymbol{x}^j 's is non-diminishing. This assumption comes from the intuition that the linear subspace spanned by \boldsymbol{x}^j 's is at most rank d and thus can not span the whole space \mathbb{R}^n . We note that this assumption naturally holds in the univariate mean estimation problem where $\mathbf{X} = (1, \ldots, 1)^{\mathrm{T}}$ and we can take $\boldsymbol{u} = (1, \ldots, 1)^{\mathrm{T}}$ and $\alpha = 1$. This lower bound result, together with the upper bound, shows that the adaptive Huber estimator achieves near-optimal (up to a logarithmic factor) deviations. Moreover, it indicates that the Huber estimator with an adaptive robustification parameter τ has a sharp phase transition: when $\delta \geq 1$, $\hat{\beta}_{\tau}$ converges to the true parameter at the standard rate $\sqrt{d} n^{-1/2}$, while only a slower rate of order $\sqrt{d} n^{-\delta/(1+\delta)}$ is available when the second moment does not exist.

In addition to estimation, construction of confidence sets is another important problem in statistics. Polynomial-type deviation inequalities, such as those for the least square estimators with heavy-tailed data, typically result in too wide confidence intervals. This is because the length of the confidence interval does not only scale with $n^{-1/2}$ but also scales with the exception probability polynomially; see the discussion below (1.1).

Faster concentration of the adaptive Huber estimator enables us to construct sharper confidence sets. To achieve this, we prove a nonasymptotic version of the Bahadur representation. In particular, we derive an exponential-type tail probability bound for the remainder of the Bahadur representation for $\hat{\beta}_{\tau}$ when the error variable has a finite second moment. In addition to Condition 3.1, we also need the following assumption on the covariate vectors. Recall that $\mathbf{S}_n \equiv n^{-1} \sum_{i=1}^n \boldsymbol{x}_i \boldsymbol{x}_i^{\mathrm{T}}$.

Condition 3.2. There exist constants $\kappa, M > 0$ such that

$$\sup_{\boldsymbol{u}\in\mathbb{S}^{d-1}}\frac{1}{n}\sum_{i=1}^{n}(\boldsymbol{u}^{\mathrm{T}}\widetilde{\boldsymbol{x}}_{i})^{4}\exp(\kappa|\boldsymbol{u}^{\mathrm{T}}\widetilde{\boldsymbol{x}}_{i}|^{2})\leq M,$$

where $\widetilde{\boldsymbol{x}}_i = \mathbf{S}_n^{-1/2} \boldsymbol{x}_i$'s are as in Condition 3.1.

Condition 3.2 is needed to bound the tail probability of quadratic forms of the Hessian matrix $\nabla^2 \mathcal{L}_{\tau}(\beta)$ in a neighborhood of β^* by using tools from empirical processes; see the proof of Theorem 3.3 for details. It is a non-stochastic analog of the sub-Gaussian assumption on the covariate vectors $\boldsymbol{x}_1, \ldots, \boldsymbol{x}_n$. To see this, note that if \boldsymbol{x}_i 's are i.i.d. random vectors drawn from \boldsymbol{x} , the law of large numbers reveals that $n^{-1} \sum_{i=1}^n (\boldsymbol{u}^T \tilde{\boldsymbol{x}}_i)^4 e^{\kappa |\boldsymbol{u}^T \tilde{\boldsymbol{x}}_i|^2} \to \mathbb{E}(\boldsymbol{u}^T \tilde{\boldsymbol{x}})^4 e^{\kappa |\boldsymbol{u}^T \tilde{\boldsymbol{x}}|^2}$ almost surely as $n \to \infty$, where $\tilde{\boldsymbol{x}} = \boldsymbol{\Sigma}^{-1/2} \boldsymbol{x}$ with $\boldsymbol{\Sigma} = \operatorname{cov}(\boldsymbol{x})$ and $\mathbb{E}(\tilde{\boldsymbol{x}}^T \boldsymbol{u})^4 e^{\kappa |\boldsymbol{u}^T \tilde{\boldsymbol{x}}|^2}$ is finite provided that \boldsymbol{x} is sub-Gaussian; see Condition 3.3 in Section 3.1.2 for random design analysis.

Theorem 3.3 (Nonasymptotic Bahadur Representation). Assume that Conditions 3.1 and 3.2 hold, and that v_1 is finite. Then, for any t > 0 and $\tau_0 \ge v_1^{1/2}$, the estimator $\hat{\beta}_{\tau}$ given in (2.2) with $\tau = \tau_0 (n/t)^{1/2}$ satisfies that, with probability greater than $1 - 2(d+1)e^{-t}$,

$$\left\|\mathbf{S}_{n}^{1/2}(\widehat{\boldsymbol{\beta}}_{\tau}-\boldsymbol{\beta}^{*})-\frac{1}{n}\sum_{i=1}^{n}\ell_{\tau}'(\varepsilon_{i})\widetilde{\boldsymbol{x}}_{i}\right\|_{2} \leq A\tau_{0}(d+t)^{1/2}\frac{\sqrt{dt}}{n}$$
(3.4)

whenever $n \ge \max\{32d^2t, 2\kappa^{-2}(2d+t)\}$, where $\mathbf{\Delta}_n \equiv n^{-1}\sum_{i=1}^n v_{i,1}\widetilde{\mathbf{x}}_i\widetilde{\mathbf{x}}_i^{\mathrm{T}}$ and A > 0 is a constant depending only on M and $\tau_0^{-2} \|\mathbf{\Delta}_n\|$.

Theorem 3.3 provides a finite-sample approximation of $\hat{\beta}_{\tau}$ by a sum of independent random vectors. The remainder of such an approximation exhibits sub-exponential tails as long as the error variables have finite second moments. Unlike the least squares estimator, the adaptive Huber estimator does not admit an explicit closed-form representation, which causes the main difficulty for analyzing its nonasymptotic properties. Theorem 3.3 reveals that, up to a higher-order remainder, the property of $\hat{\beta}_{\tau}$ mainly depends on its linear approximation term, which is much easier to deal with.

Note that the OLS estimator $\hat{\boldsymbol{\beta}}^{\text{ols}}$ admits a closed-form expression that $\hat{\boldsymbol{\beta}}^{\text{ols}} - \boldsymbol{\beta}^* = \mathbf{S}_n^{-1}(n^{-1}\sum_{i=1}^n \varepsilon_i \boldsymbol{x}_i)$. When ε_i follows a heavy-tailed distribution, the worst case deviations of the empirical mean, say $n^{-1}\sum_{i=1}^n \varepsilon_i \boldsymbol{x}_i$, can be large and suboptimal [Catoni (2012)]. Therefore, the deviations of the OLS estimator to $\boldsymbol{\beta}^*$ may increase remarkably when the error distribution is far from Gaussian, while as indicated by Theorem 3.1, the new estimator $\hat{\boldsymbol{\beta}}_{\tau}$ defined in (2.2) with a properly chosen τ will not. In addition, Theorem 3.3 shows that although $\hat{\boldsymbol{\beta}}_{\tau}$ does not have a closed-form expression, $\hat{\boldsymbol{\beta}}_{\tau} - \boldsymbol{\beta}^*$ can be approximated by $\mathbf{S}_n^{-1}\{n^{-1}\sum_{i=1}^n \ell_{\tau}'(\varepsilon_i)\boldsymbol{x}_i\}$ with a higher-order remainder. Note that $\ell_{\tau}'(\varepsilon) = \varepsilon_i 1(|\varepsilon| \leq \tau) + \tau 1(\varepsilon > \tau) - \tau 1(\varepsilon < -\tau)$ is a truncated version of ε . Hence, the corresponding empirical average $n^{-1}\sum_{i=1}^n \ell_{\tau}'(\varepsilon_i)\boldsymbol{x}_i$ is less sensitive to outliers.

Regarding the truncated random variable $\ell'_{\tau}(\varepsilon_i)$, the following result shows that the differences between the first two moments of $\ell'_{\tau}(\varepsilon_i)$ and ε_i depend on τ and the moments of ε_i . The higher moment ε_i has, the faster these differences decay as a function of τ . We summarize this observation in the following proposition. We drop *i* for ease of presentation.

Proposition 2. Assume that $\mathbb{E}(\varepsilon) = 0$, $\sigma^2 = \mathbb{E}(\varepsilon^2) > 0$ and $\mathbb{E}(|\varepsilon|^{2+\iota}) < \infty$ from some $\iota \geq 0$. Then, we have

$$|\mathbb{E}\ell_{\tau}'(\varepsilon)| \leq \min\left\{\tau^{-1}\sigma^{2}, \tau^{-1-\iota}\mathbb{E}\left(|\varepsilon|^{2+\iota}\right)\right\}.$$

Moreover, if $\iota > 0$,

$$\sigma^2 - 2\iota^{-1}\tau^{-\iota}\mathbb{E}(|\varepsilon|^{2+\iota}) \le \mathbb{E}\{\ell_\tau'(\varepsilon)\}^2 \le \sigma^2.$$

Proposition 2, along with Theorem 3.3, reveals that the adaptive Huber estimator can achieve nonasymptotic robustness against heavy-tailed errors, while enjoying high efficiency when τ diverges to ∞ . The proof of this result is given in the supplementary material [Sun, Zhou and Fan (2017)].

3.1.2 Random Design

In this section, we derive counterparts of Theorems 3.2 and 3.3 under random designs.

Condition 3.3. The covariate vector $\boldsymbol{x} \in \mathbb{R}^d$ is sub-Gaussian, i.e.,

$$\left\| \mathbf{\Sigma}^{-1/2} \boldsymbol{x} \right\|_{\psi_2} \equiv \sup_{\boldsymbol{u} \in \mathbb{S}^{d-1}} \left\| \boldsymbol{u}^{\mathrm{T}} \mathbf{\Sigma}^{-1/2} \boldsymbol{x} \right\|_{\psi_2} \leq A_0 < \infty$$

for some positive constant A_0 , where $\Sigma = \mathbb{E}(\boldsymbol{x}\boldsymbol{x}^{\mathrm{T}})$ is invertible, and $\|\cdot\|_{\psi_2}$ is the sub-Gaussian norm defined by $\|X\|_{\psi_2} = \sup_{\ell \geq 1} \ell^{-1/2} (\mathbb{E}|X|^\ell)^{1/\ell}$ for any random variable X [Vershynin (2012)].

Throughout this section, for simplicity, we assume the independent error variables ε_i 's in model (2.1) are independent of \boldsymbol{x}_i 's and have mean zero. The conditional heteroscedastic model can be allowed with slightly modifications as before. With this setup, $v_{\delta} = n^{-1} \sum_{i=1}^{n} v_{i,\delta}$ with $v_{i,\delta} = \mathbb{E}(|\varepsilon_i|^{1+\delta})$. Recall that $\nu_{\delta} \equiv \min\{v_{\delta}^{1/(1+\delta)}, v_{1}^{1/2}\}$.

Theorem 3.4. Suppose Condition 3.3 holds.

(I) Assume that $v_{\delta} < \infty$ for some $\delta > 0$. Then, for any t > 0 and $\tau_0 \ge \nu_{\delta}$, the estimator $\widehat{\beta}_{\tau}$ with $\tau = \tau_0 (n/t)^{\max\{\delta/(1+\delta), 1/2\}}$ satisfies that, with probability greater than $1 - (2d+3)e^{-t}$,

$$\left\| \mathbf{\Sigma}^{1/2} (\hat{\boldsymbol{\beta}}_{\tau} - \boldsymbol{\beta}^*) \right\|_2 \le C_1 \tau_0 (\log n + t)^{1/2} \sqrt{d} \left(\frac{t}{n} \right)^{\min\{\delta/(1+\delta), 1/2\}}$$
(3.5)

as long as $n \ge C_2(\log n + t)dt$, where $C_1, C_2 > 0$ are constants depending only on A_0 .

(II) Assume that $v_1 < \infty$. Then, for any t > 0 and $\tau_0 \ge v_1^{1/2}$, the estimator $\hat{\beta}_{\tau}$ with $\tau = \tau_0 \sqrt{n/(d+t)}$ satisfies that as long as $n \ge C_3 \sqrt{d} (d+t)$,

$$\mathbb{P}\left\{\left\|\boldsymbol{\Sigma}^{1/2}(\widehat{\boldsymbol{\beta}}_{\tau}-\boldsymbol{\beta}^{*})\right\|_{2} \ge C_{4} v_{1}^{1/2} \sqrt{\frac{d+t}{n}}\right\} \le 9e^{-t}$$
(3.6)

and

$$\mathbb{P}\left\{\left\|\boldsymbol{\Sigma}^{1/2}(\widehat{\boldsymbol{\beta}}_{\tau}-\boldsymbol{\beta}^{*})-\frac{1}{n}\sum_{i=1}^{n}\ell_{\tau}'(\varepsilon_{i})\widetilde{\boldsymbol{x}}_{i}\right\|_{2}\geq C_{5}v_{1}^{1/2}\frac{d+t}{n}\right\}\leq10e^{-t},\qquad(3.7)$$

where C_3 - C_5 are positive constants depending only on (A_0, τ_0) .

Remark 3. Observe that the deviation bound (3.5) with $\delta = 1$ and $t \simeq \log n$ reveals the convergence rate $\sqrt{(\log n)^2 d/n}$ under the scaling that $n \gtrsim (\log n)^2 d$; while the bound (3.6) gives a faster rate of order $\sqrt{(\log n + d)/n}$ under a stronger scaling condition $n \gtrsim d^{3/2}$. The main difference comes from the approach we use to bound the quadratic forms of a d-dimensional random vector, say $\boldsymbol{\xi}$, as described below.

(1) Under weaker moment conditions that $\mathbb{E}(|\varepsilon|^{1+\delta}) < \infty$ for some $0 < \delta \leq 1$, we first use the elementary inequality $\|\boldsymbol{\xi}\|_2 \leq \sqrt{d} \|\boldsymbol{\xi}\|_{\infty}$, and then bound the tail probability of $\|\boldsymbol{\xi}\|_{\infty}$ using the union bound and a bound on the moment generating function.

(2) Under the finite second moment condition, we directly bound the tail probability of $\|\boldsymbol{\xi}\|_2$ using techniques from empirical process theory [Spokoiny (2013)].

The first part of Theorem 3.4 gives the rate of convergence, whereas the second part gives a Bahadur representation for the estimator under random designs. In the second part of Theorem 3.4, by taking $t = A \log n$ for some constant A > 0, we see that as long as $n \gtrsim d^{3/2}$, the robust estimator $\hat{\beta}_{\tau}$ with $\tau \approx \sqrt{n/(d + A \log n)}$ satisfies

$$\widehat{\beta}_{\tau} = \beta^* + \frac{1}{n} \sum_{i=1}^n \ell_{\tau}'(\varepsilon_i) \Sigma^{-1} x_i + O\left(\frac{d + \log n}{n}\right)$$

with probability at least $1 - O(n^{-A})$. From an asymptotic point of view, this implies that if the dimension d grows with n in such a way that

$$d^{3/2} = o(n) \quad \text{as } n \to \infty, \tag{3.8}$$

then for any deterministic vector $\boldsymbol{a} \in \mathbb{R}^d$, the distribution of $\boldsymbol{a}^{\mathrm{T}}(\hat{\boldsymbol{\beta}}_{\tau} - \boldsymbol{\beta}^*)$ coincides with that of $n^{-1}\sum_{i=1}^n \ell_{\tau}'(\varepsilon_i)\boldsymbol{a}^{\mathrm{T}}\boldsymbol{\Sigma}^{-1}\boldsymbol{x}_i$ asymptotically as long as $\|\boldsymbol{\Sigma}^{-1/2}\boldsymbol{a}\|_2^2$ converges. If $\varepsilon_1, \ldots, \varepsilon_n$ are independent copies of ε with variance σ^2 and $\mathbb{E}(|\varepsilon|^{2+\delta}) < \infty$ for some $\delta > 0$, taking $\tau \approx \sqrt{n/(d + \log n)}$ in Proposition 2 implies that $n^{-1/2}\sum_{i=1}^n \ell_{\tau}'(\varepsilon_i)\boldsymbol{a}^{\mathrm{T}}\boldsymbol{\Sigma}^{-1}\boldsymbol{x}_i$ follows a normal distribution with mean zero and variance $\sigma^2 \|\boldsymbol{\Sigma}^{-1/2}\boldsymbol{a}\|_2^2$ asymptotically. It is worth mentioning that the scaling condition (3.8) improves that in Portnoy (1985) by getting rid of an additional log n term.

3.2 Adaptive Huber Regression in High Dimensions

In this section, we sharply characterize the statistical performance of the sparse adaptive Huber estimator in high dimensions when the dimension d is allowed to grow with sample size n exponentially fast. The analysis is carried out under fix designs, and can be extended to random designs based on a conditional argument, in a similar spirit to the previous section. We start with a modified version of the localized restricted eigenvalue introduced by Fan et al. (2017), which is needed for high dimensional nonasymptotic analysis under general loss functions. Let $\mathbf{H}_{\tau}(\boldsymbol{\beta}) \equiv \nabla^2 \mathcal{L}_{\tau}(\boldsymbol{\beta})$ denote the Hessian matrix. Recall that $\boldsymbol{\mathcal{S}} \equiv \operatorname{supp}(\boldsymbol{\beta}^*) \subseteq \{1, \ldots, d\}$, with $|\boldsymbol{\mathcal{S}}| = s$, is the true support set.

Definition 3.1 (Localized Restricted Eigenvalue, LRE). The localized restricted eigenvalue of $\mathbf{H}_{\tau}(\boldsymbol{\beta})$ is defined as

$$\kappa_{+}(m,\gamma,r) = \sup \left\{ \boldsymbol{u}^{\mathrm{T}} \mathbf{H}_{\tau}(\boldsymbol{\beta}) \boldsymbol{u} : (\boldsymbol{u},\boldsymbol{\beta}) \in \mathcal{C}(m,\gamma,r) \right\},\\ \kappa_{-}(m,\gamma,r) = \inf \left\{ \boldsymbol{u}^{\mathrm{T}} \mathbf{H}_{\tau}(\boldsymbol{\beta}) \boldsymbol{u} : (\boldsymbol{u},\boldsymbol{\beta}) \in \mathcal{C}(m,\gamma,r) \right\},$$

where $C(m, \gamma, r) \equiv \{(\boldsymbol{u}, \boldsymbol{\beta}) \in \mathbb{S}^{d-1} \times \mathbb{R}^d : \forall J \subseteq \{1, \dots, d\} \text{ satisfying } S \subseteq J, |J| \leq m, \|\boldsymbol{u}_{J^c}\|_1 \leq \gamma \|\boldsymbol{u}_J\|_1, \|\boldsymbol{\beta} - \boldsymbol{\beta}^*\|_1 \leq r\}$ is a local ℓ_1 cone.

The LRE is defined in a local neighborhood of β^* in the sense of ℓ_1 -distance. This facilitates our proof, while Fan et al. (2017) use the ℓ_2 -distance to define the local region.

Condition 3.4. For $\mathbf{H}_{\tau}(\boldsymbol{\beta})$, we say that the localized restricted eigenvalue condition holds with the triplet (k, γ, r) , denoted as $\text{LRE}(k, \gamma, r)$, if $0 < \kappa_l \leq \kappa_-(k, \gamma, r) \leq \kappa_+(k, \gamma, r) \leq \kappa_u < \infty$.

The condition above is referred to as the LRE condition [Fan et al. (2017)]. It is a unified condition for studying generalized loss functions, whose Hessians may possibly depend on β . For Huber loss, Condition 3.4 also depends on the error variables. The following definition concerns the restricted eigenvalues of \mathbf{S}_n instead of $\mathbf{H}_{\tau}(\boldsymbol{\beta})$.

Definition 3.2 (Restricted Eigenvalue, RE). The restricted maximum and minimum eigenvalues of S_n are defined respectively as

$$\rho_{+}(m,\gamma) = \sup_{\boldsymbol{u}} \left\{ \boldsymbol{u}^{\mathrm{T}} \mathbf{S}_{n} \boldsymbol{u} : \boldsymbol{u} \in \mathcal{C}(m,\gamma) \right\},\$$
$$\rho_{-}(m,\gamma) = \inf_{\boldsymbol{u}} \left\{ \boldsymbol{u}^{\mathrm{T}} \mathbf{S}_{n} \boldsymbol{u} : \boldsymbol{u} \in \mathcal{C}(m,\gamma) \right\},\$$

where $\mathcal{C}(m,\gamma) \equiv \{ \boldsymbol{u} \in \mathbb{S}^{d-1} : \forall J \subseteq \{1,\ldots,d\} \text{ satisfying } S \subseteq J, |J| \leq m, \|\boldsymbol{u}_{J^c}\|_1 \leq \gamma \|\boldsymbol{u}_J\|_1 \}.$

Condition 3.5. For \mathbf{S}_n , we say that the restricted eigenvalue condition holds with the doublet (k, γ) , denoted as $\operatorname{RE}(k, \gamma)$, if $0 < \kappa_l \leq \rho_-(k, \gamma) \leq \rho_+(k, \gamma) \leq \kappa_u < \infty$.

To make Condition 3.4 practically useful, in what follows, we show that Condition 3.5 implies Condition 3.4 with high probability. Recall that $v_{\delta} = n^{-1} \sum_{i=1}^{n} v_{i,\delta}$.

Lemma 3.1. Assume that the covariates are standardized such that $\max_{1 \le i \le n} \|\boldsymbol{x}_i\|_{\infty} \le 1$. For any prespecified integer $k \ge 1$ and r, t > 0, suppose that $\tau \ge (v_{\delta}k)^{1/(1+\delta)} \lor r$ and $n \ge k^2 t$. Then, Condition 3.5 implies Condition 3.4 with high probability, i.e., if $0 < \kappa_l \le \rho_-(k, \gamma) \le \rho_+(k, \gamma) \le \kappa_u < \infty$, we must have $0 < \kappa_l/2 \le \kappa_-(k, \gamma, r) \le \kappa_+(k, \gamma, r) \le \kappa_u < \infty$, with probability at least $1 - e^{-t}$.

With the above preparations in place, we are now ready to present the main results on the adaptive Huber estimator in high dimensions. Recall that $\nu_{\delta} \equiv \min\{v_{\delta}^{1/(1+\delta)}, v_{1}^{1/2}\}$.

Theorem 3.5 (Upper Bound in High Dimensions). Assume Condition 3.5 holds with $(k, \gamma) = (2s, 3)$ and the covariate vectors $\boldsymbol{x}_1, \ldots, \boldsymbol{x}_n$ are standardized such that $\max_{1 \le i \le n} \|\boldsymbol{x}_i\|_{\infty} \le 1$. For any t > 0, let $\tau = \tau_0 (n/t)^{1/(1+\delta)}$ for some $\tau_0 \ge \nu_{\delta}$ and $\lambda \ge 4\tau n^{-1}t$. Then, with probability at least $1 - (2s+1)e^{-t}$, the penalized adaptive Huber estimator $\hat{\boldsymbol{\beta}}_{\tau,\lambda}$ defined in (2.3) satisfies

$$\left\|\widehat{\boldsymbol{\beta}}_{\tau,\lambda} - \boldsymbol{\beta}^*\right\|_2 \le 3\kappa_l^{-1}\lambda\sqrt{s},\tag{3.9}$$

,

as long as $n \gtrsim s^2 t$. In particular, for any A > 0, by taking $t = (A + 1) \log d$ such that

$$\tau \asymp \nu_{\delta} \left(\frac{n}{\log d} \right)^{\max\{1/(1+\delta), 1/2\}} \quad \text{and} \quad \lambda \asymp \nu_{\delta} \left(\frac{\log d}{n} \right)^{\min\{\delta/(1+\delta), 1/2\}}$$

then, with probability at least $1 - d^{-A}$, we have

$$\left\|\widehat{\boldsymbol{\beta}}_{\tau,\lambda} - \boldsymbol{\beta}^*\right\|_2 \lesssim \kappa_{\ell}^{-1} \nu_{\delta} \sqrt{s} \left\{ \frac{(1+A)\log d}{n} \right\}^{\min\{\delta/(1+\delta), 1/2\}}.$$
(3.10)

The result above suggests that the sparse adaptive Huber estimator with an adaptive robustification parameter converges at the rate $\sqrt{s} \{(\log d)/n\}^{\max\{\delta/(1+\delta),1/2\}}$ with overwhelming probability. When only the second moment of the error variable exists, the proposed estimator performs as well as the penalized OLS regression as if sub-Gaussian errors were assumed. We advocate the use of Huber's robust regression since sub-Gaussian condition often fails in practice [Wang, Peng and Li (2015); Eklund, Nichols and Knutsson (2016)]. Finally, we prove a matching lower bound for estimating β^* in the *s*-sparse set $\mathbb{B}_0(s) \equiv \{\beta \in \mathbb{R}^d : \|\beta\|_0 = s\}$. Recall the definition of \mathcal{U}_n in Theorem 3.2.

Theorem 3.6 (Lower Bound in High Dimensions). Let $\varepsilon_1, \ldots, \varepsilon_n$ be i.i.d. copies of the random variable ε with distribution \mathbb{P} . Suppose that Condition 3.5 holds with k = 2s and $\gamma = 0$. Further assume that there exist a set \mathcal{A} with $|\mathcal{A}| = s$ and $\mathbf{u} \in \mathcal{U}_n$ such that $\|\mathbf{X}_{\mathcal{A}}^{\mathrm{T}}\mathbf{u}/n\|_{\min} \ge \alpha$ for some $\alpha > 0$. Then, for any A > 0 and s-sparse estimator $\widehat{\boldsymbol{\beta}} = \widehat{\boldsymbol{\beta}}(y_1, \ldots, y_n, A)$ possibly depending on A, we have

$$\sup_{\mathbb{P}\in\mathcal{P}_{\delta}^{v\delta},\,\boldsymbol{\beta}^{*}\in\mathbb{B}_{0}(s)}\mathbb{P}\left[\left\|\widehat{\boldsymbol{\beta}}-\boldsymbol{\beta}^{*}\right\|_{2}\geq\nu_{\delta}\frac{\alpha\sqrt{s}}{\kappa_{u}}\left(\frac{A\log d}{2n}\right)^{\min\{\delta/(1+\delta),1/2\}}\right]\geq2^{-1}d^{-A}$$

as long as $n \ge 2(A \log d + \log 2)$.

Theorem 3.6, together with the upper bound established in Theorem 3.5, indicates that the sparse adaptive Huber estimator achieves the optimal rate of convergence in ℓ_2 -error. The proof, which is given in Section A.6, involves constructing a sub-class of binomial distributions for the error variables. Combining with the results in Section 3.1.1, we have proved the unified version in (2.4) and thus the phase transition in Figure 1.

4 Algorithm and Implementation

This section is devoted to computational algorithm and numerical implementation. We focus on the sparse adaptive Huber regression in (2.3), as (2.2) can be solved by setting λ to be zero. The optimization problem in (2.3) is convex, and thus standard convex optimization tools such as cutting-plane or interior point method can be exploited. However, they are not scalable to large-scale problems.

In what follows, we suggest a fast and easily implementable method using the local adaptive majorize-minimization (LAMM) principle [Fan et al. (2017)]. We say that a function $g(\boldsymbol{\beta}|\boldsymbol{\beta}^{(k)})$ majorizes $f(\boldsymbol{\beta})$ at the point $\boldsymbol{\beta}^{(k)}$ if

$$g(\boldsymbol{\beta}|\boldsymbol{\beta}^{(k)}) \ge f(\boldsymbol{\beta}) \text{ and } g(\boldsymbol{\beta}^{(k)}|\boldsymbol{\beta}^{(k)}) = f(\boldsymbol{\beta}^{(k)}).$$

To minimize a general function $f(\boldsymbol{\beta})$, a majorize-minimization (MM) algorithm initializes at $\boldsymbol{\beta}^{(0)}$, and then iteratively computes $\boldsymbol{\beta}^{(k+1)} = \operatorname{argmin}_{\boldsymbol{\beta} \in \mathbb{R}^d} g(\boldsymbol{\beta}|\boldsymbol{\beta}^{(k)})$. The objective value of such an algorithm decreases in each step, since

$$f(\boldsymbol{\beta}^{(k+1)}) \stackrel{\text{major.}}{\leq} g(\boldsymbol{\beta}^{(k+1)} | \boldsymbol{\beta}^{(k)}) \stackrel{\text{min.}}{\leq} g(\boldsymbol{\beta}^{(k)} | \boldsymbol{\beta}^{(k)}) \stackrel{\text{init.}}{=} f(\boldsymbol{\beta}^{(k)}).$$
(4.1)

Algorithm 1 The LAMM algorithm for sparse adaptive Huber regression.

1: Algorithm: $\{\boldsymbol{\beta}^{(k)}, \phi_k\}_{k=1}^{\infty} \leftarrow \text{LAMM}(\lambda, \boldsymbol{\beta}^{(0)}, \phi_0, \epsilon)$ 2: Input: $\lambda, \boldsymbol{\beta}^{(0)}, \phi_0, \epsilon$ 3: Initialize: $\phi^{(\ell,k)} \leftarrow \max\{\phi_0, \gamma_u^{-1}\phi^{(\ell,k-1)}\}$ 4: for $k = 0, 1, \dots$ until $\|\boldsymbol{\beta}^{(k+1)} - \boldsymbol{\beta}^{(k)}\|_2 \le \epsilon$ do 5: Repeat 6: $\boldsymbol{\beta}^{(k+1)} \leftarrow T_{\lambda,\phi_k}(\boldsymbol{\beta}^{(k)})$ 7: If $g_k(\boldsymbol{\beta}^{(k+1)}|\boldsymbol{\beta}^{(k)}) < \mathcal{L}_{\tau}(\boldsymbol{\beta}^{(k+1)})$ then $\phi_k \leftarrow \gamma_u \phi_k$ 8: Until $g_k(\boldsymbol{\beta}^{(k+1)}|\boldsymbol{\beta}^{(k)}) \ge \mathcal{L}_{\tau}(\boldsymbol{\beta}^{(k+1)})$ 9: Return $\{\boldsymbol{\beta}^{(k+1)}, \phi_k\}$ 10: end for 11: Output: $\hat{\boldsymbol{\beta}} = \boldsymbol{\beta}^{(k+1)}$

As pointed out by Fan et al. (2017), the majorization requirement only needs to hold locally at $\beta^{(k+1)}$ when starting from $\beta^{(k)}$. We therefore locally majorize $\mathcal{L}_{\tau}(\beta)$ in (2.3) at $\beta^{(k)}$ by an isotropic quadratic function

$$g_k(\boldsymbol{\beta}|\boldsymbol{\beta}^{(k)}) \equiv \mathcal{L}_{\tau}(\boldsymbol{\beta}^{(k)}) + \left\langle \nabla \mathcal{L}_{\tau}(\boldsymbol{\beta}^{(k)}), \, \boldsymbol{\beta} - \boldsymbol{\beta}^{(k)} \right\rangle + \frac{\phi_k}{2} \left\| \boldsymbol{\beta} - \boldsymbol{\beta}^{(k)} \right\|_2^2,$$

where ϕ_k is a quadratic parameter such that $g_k(\boldsymbol{\beta}^{(k+1)}|\boldsymbol{\beta}^{(k)}) \geq \mathcal{L}_{\tau}(\boldsymbol{\beta}^{(k+1)})$. The isotropic form also allows a simple analytic solution to the subsequent majorized optimization problem:

$$\underset{\boldsymbol{\beta}\in\mathbb{R}^{d}}{\operatorname{argmin}}\left\{\left\langle \nabla\mathcal{L}_{\tau}(\boldsymbol{\beta}^{(k)}), \boldsymbol{\beta}-\boldsymbol{\beta}^{(k)}\right\rangle + \frac{\phi_{k}}{2}\left\|\boldsymbol{\beta}-\boldsymbol{\beta}^{(k)}\right\|_{2}^{2} + \lambda\left\|\boldsymbol{\beta}\right\|_{1}\right\}.$$
(4.2)

It can be shown that (4.2) is minimized at

$$\boldsymbol{\beta}^{(k+1)} = T_{\lambda,\phi_k}(\boldsymbol{\beta}^{(k)}) \equiv S\Big(\boldsymbol{\beta}^{(k)} - \phi_k^{-1} \nabla \mathcal{L}_{\tau}(\boldsymbol{\beta}^{(k)}), \phi_k^{-1} \lambda\Big),$$

where $S(\mathbf{x}, \lambda)$ is the soft-thresholding operator, defined by $S(\mathbf{x}, \lambda) \equiv (\text{sign}(x_j) \cdot \max\{|x_j| - \lambda, 0\})$. The simplicity of this updating rule is due to the fact that (4.2) is an unconstrained optimization problem.

To find the smallest ϕ_k such that $g_k(\beta^{(k+1)}|\beta^{(k)}) \geq \mathcal{L}_{\tau}(\beta^{(k+1)})$, the basic idea of LAMM is to start from a very small isotropic parameter $\phi_k = \phi_k^0$ and then successfully inflate ϕ_k by a factor of $\gamma_u > 1$ (say, 2). If the solution satisfies $g_k(\beta^{(k+1)}|\beta^{(k)}) \geq \mathcal{L}_{\tau}(\beta^{(k+1)})$, we stop this part of the algorithm and obtain $\beta^{(k+1)}$, which makes the target value non-increasing. We then continue with the iteration to produce next solution until the solution sequence $\{\beta^{(k)}\}_{k=1}^{\infty}$ converges. A simple stopping criterion is $\|\beta^{(k+1)} - \beta^{(k)}\|_2 \leq \epsilon$ for a sufficiently small ϵ , say 10^{-5} . We refer to Fan et al. (2017) for a detailed complexity analysis of the LAMM algorithm.

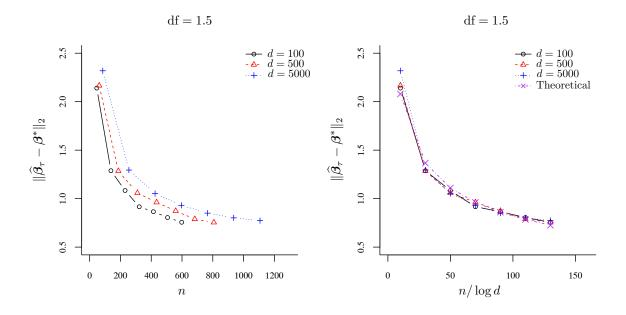


Figure 2: The scaling behavior of the ℓ_2 -error $\|\widehat{\beta}_{\tau} - \beta\|_2$ in high dimensions. Left panels shows the ℓ_2 -error versus sample size, while the right panel shows the ℓ_2 -error versus the effective sample size $n_{\text{eff}} = n/\log d$.

5 Numerical Examples

In this section, numerical experiments are carried out to support the theoretical findings. We generate continuous responses according to the following linear model

$$y_i = \boldsymbol{x}_i^{\mathrm{T}} \boldsymbol{\beta}^* + \varepsilon_i, \quad i = 1, \dots, n,$$
(5.1)

where $\varepsilon_i \sim t_{\rm df}$, a student's *t*-distribution with df being the degree of freedom, and β^* is a *d*-dimensional vector of coefficients such that

$$\beta^* = (5, -2, 0, 0, 3, \underbrace{0, \dots, 0}_{d-5})^{\mathrm{T}}$$

In model (5.1), \boldsymbol{x}_i 's are generated from the multivariate normal distribution $\mathcal{N}(\mathbf{0}, \mathbf{I}_d)$, which are independent of ε_i 's. We note that t_{df} has only bounded $(1 + \delta)$ -th moments, for any $\delta < df - 1$. Thus we take $\delta = df - 1 - 0.05$ through out this section.

In our first example, we examine the scaling behavior of the ℓ_2 -error $\|\hat{\beta}_{\tau} - \beta\|_2$. In order to predict the scaling behavior, data are generated according to model (5.1), with degree of the freedom of the *t*-distributed error taking to be df = 1.5. As suggested by Theorem 3.5, we choose the robustification parameter to be

$$\tau = 0.5 \times \left(\frac{n}{\log d}\right)^{\max\{1/(1+\delta), 1/2\}}.$$

It turns out the performance of the adaptive Huber estimator is less sensitive to the choice of τ and thus 0.5 is chosen mindlessly to demonstrate the phase transition phenomenon.

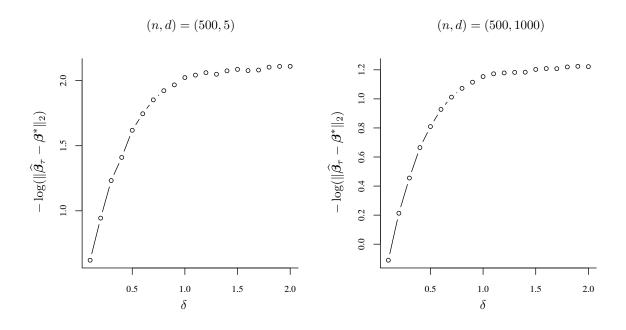


Figure 3: The minimax optimality of Huber estimator in the ℓ_2 -error. Left and right panel show the negative log ℓ_2 -error versus δ in low and high dimensions, respectively.

Similarly, the regularization parameter is chosen as

$$\lambda = c_\lambda \times \left(\frac{\log d}{n}\right)^{\min\{\delta/(1+\delta), 1/2\}}.$$

Here we choose $c_{\lambda} = 0.5$ mainly for simplicity. In practice, c_{λ} and the constant in robustification parameter can be chosen by cross validation. The left panel of Figure 2 plots the error $\|\hat{\beta} - \beta^*\|_2$ versus the sample size n, for problem dimensions $d \in \{100, 500, 5000\}$ over 200 repetitions. For all three choices, the ℓ_2 -error decreases to zero as the sample size grows. The curves shift to the right when the dimension increases, reflecting the natural intuition that higher dimensional problems are harder. Theorem 3.5 makes a specific prediction about this scaling behavior: if we plot the ℓ_2 -error versus the effective sample size $(n/\log d)$, the curves should align roughly with the theoretical curve

$$\|\widehat{\boldsymbol{\beta}} - \boldsymbol{\beta}^*\|_2 \asymp \left(\frac{n}{\log d}\right)^{-\delta/(1+\delta)}$$

for different values of d. This is verified empirically by the right panel of Figure 2, as all the curves now lie on top of one another. This alignment phenomenon in Figure 2 is also observed by Wainwright (2009) for sub-Gaussian errors.

Our second example is designed to demonstrate the phase transition phenomenon of the Huber estimator in both low and high dimensions. For the low dimensional case, we take (n, d) = (500, 5) and a set of choices of degree of freedoms (df's): df $\in \{1.1, 1.2, \ldots, 3.0\}$. For the high dimensional case, we take (n, d) = (500, 1000), with the same set of choices of df's. Tuning parameters (τ, λ) are set similarly as before. Predicted by Theorems 3.1, 3.2, 3.5 and 3.6, we have

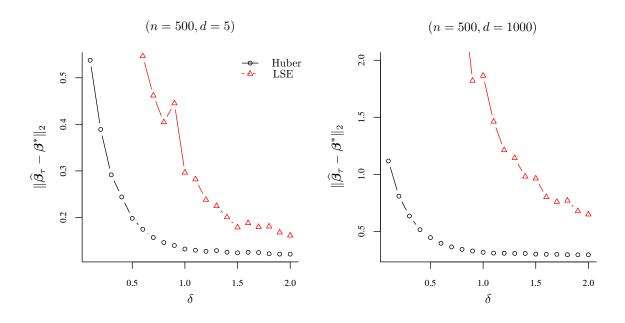


Figure 4: Comparison between the (sparse) adaptive Huber estimator and the (sparse) OLS estimator in ℓ_2 -error: result in low dimensions is shown in left panel while right panel concerns the high dimensional setting.

1. (Low dimensional setting):

$$-\log\left(\|\widehat{\boldsymbol{\beta}}_{\tau} - \boldsymbol{\beta}^*\|_2\right) \asymp \frac{\delta}{1+\delta}\log(n) - \frac{1}{1+\delta}\log(v_{\delta}), \quad 0 < \delta \le 1,$$

2. (High dimensional setting):

$$-\log\left(\|\widehat{\boldsymbol{\beta}}_{\tau,\lambda} - \boldsymbol{\beta}^*\|_2\right) \asymp \frac{\delta}{1+\delta}\log\left(\frac{n}{\log d}\right) - \frac{1}{1+\delta}\log(v_\delta), \quad 0 < \delta \le 1,$$

which are approximately $\log(n) \times \delta/(1 + \delta)$ and $\log(n/\log d) \times \delta/(1 + \delta)$, respectively, when n is large enough. Figure 3 shows the negative $\log \ell_2$ -error versus δ , in both low and high dimensions over 200 repetitions for each (n, d) combination, roughly resembles the shape of the curve in Figure 1. These simulations, once again, show good agreement with the theoretical predictions and validate the phase transition of the Huber estimator. Moreover, we compare the ℓ_2 -error of the adaptive Huber estimator with that of the OLS estimator under t-distributed errors with varying degrees of freedoms. Figure 4 shows that the performance of the adaptive Huber estimator always dominates that of the OLS estimator especially when δ is small. When δ increases, the performances of the two methods get closer.

6 Discussion

In this paper, we propose to use the adaptive Huber estimator for robust estimation and inference. We sharply characterize the performance of the proposed method in terms of nonasymptotic deviation inequalities in both low and high dimensions. A phase transition phenomenon is then established by providing the matching lower bounds. Furthermore, a nonasymptotic Bahadur representation for finite-sample inference is derived under bounded variances.

The main focus of this paper is on the conditional mean regression in the presence of heavy-tailed noise, which automatically distinguishes our method from quantile-based robust regressions [Belloni and Chernozhukov (2011); Zheng, Peng and He (2015)]. If recovery of the conditional mean structure is the goal, quantile regression has to make the strong assumption that the error-distributions are symmetric around zero. This is not necessary in our work. Moreover, our work implies many of the previous results as special cases. For instance, the mean estimation of a univariate probability distribution considered in Catoni (2012) can be formulated as a regression problem $X = \mu + \varepsilon$, where ε is the error variable with finite $(1 + \delta)$ -th moment. Fan, Li and Wang (2017) studied the robust mean regression in high dimensions under finite variance. Our result recovers theirs by taking $\delta = 1$ in Theorem 3.5. We highlight that we do not need the bounded parameter constraint in their paper by exploiting the localized analysis developed in Fan et al. (2017).

Our techniques developed here can be potentially applied and generalized to other problems, such as robust reduced rank regression, robust low-rank matrix recovery and generic robust M-estimation, among others. In all these problems, we conjecture that the adaptive Huber-type estimators will achieve optimal rate of convergence in the presence of heavytailed errors. Another interesting question to ask is how the folded concave penalized regression improves upon Lasso in terms of rate of convergence, when the signals are sparse and large. We leave these to future work.

Supplementary Material

This supplementary material contains two sections. Section 1 contains proofs for Lemmas A.1–A.3 and Propositions 1 and 2 in the main text. In Section 2, we extend the methodology to allow possibly heavy-tailed predictors.

A Proofs

A.1 Auxiliary Lemmas

In this section, we collect several auxiliary lemmas. Our first lemma concerns the localized analysis that can be utilized to remove the parameter constraint in previous works. It is established in Fan et al. (2017) and we reproduce it here for completeness.

Lemma A.1. Let $D_{\mathcal{L}}(\beta_1, \beta_2) = \mathcal{L}(\beta_1) - \mathcal{L}(\beta_2) - \langle \nabla \mathcal{L}(\beta_2), \beta_1 - \beta_2 \rangle$ and $D^s_{\mathcal{L}}(\beta_1, \beta_2) = D_{\mathcal{L}}(\beta_1, \beta_2) + D_{\mathcal{L}}(\beta_2, \beta_1)$. For $\beta_{\eta} = \beta^* + \eta(\beta - \beta^*)$ with $\eta \in (0, 1]$ and any convex loss functions \mathcal{L} , we have

$$D^{s}_{\mathcal{L}}(\boldsymbol{\beta}_{\eta},\boldsymbol{\beta}^{*}) \leq \eta D^{s}_{\mathcal{L}}(\boldsymbol{\beta},\boldsymbol{\beta}^{*}).$$

The following two lemmas provide some regularity properties of the Hessian matrix in a local vicinity of the true parameter under both fix and random designs. **Lemma A.2.** Assume that Condition 3.1 holds and that $v_{\delta} = n^{-1} \sum_{i=1}^{n} \mathbb{E}(|\varepsilon_{i}|^{1+\delta}) < \infty$ for some $0 < \delta \leq 1$. Then, for any t, r > 0, the Hessian matrix $\mathbf{S}_{n}^{-1/2} \nabla^{2} \mathcal{L}_{\tau}(\boldsymbol{\beta}) \mathbf{S}_{n}^{-1/2}$ satisfies that, with probability greater than $1 - e^{-t}$,

$$\min_{\boldsymbol{\beta} \in \mathbb{R}^{d}: \|\mathbf{S}_{n}^{1/2}(\boldsymbol{\beta}-\boldsymbol{\beta}^{*})\|_{2} \leq r} \lambda_{\min} \left(\mathbf{S}_{n}^{-1/2} \nabla^{2} \mathcal{L}_{\tau}(\boldsymbol{\beta}) \mathbf{S}_{n}^{-1/2} \right)$$
$$\geq 1 - 4\tau^{-2} r^{2} d - \left\{ (2/\tau)^{1+\delta} v_{\delta} + \sqrt{t/(2n)} \right\} d.$$
(A.1)

Lemma A.3. Assume that Condition 3.3 holds and $v_{\delta} < \infty$ for some $0 < \delta \leq 1$. Then, for any t, r > 0, the Hessian matrix $\nabla^2 \mathcal{L}_{\tau}(\beta)$ satisfies that, with probability greater than $1 - 2e^{-t}$,

$$\min_{\boldsymbol{\beta} \in \mathbb{R}^{d}: \|\boldsymbol{\Sigma}^{1/2}(\boldsymbol{\beta}-\boldsymbol{\beta}^{*})\|_{2} \leq r} \lambda_{\min} \left(\boldsymbol{\Sigma}^{-1/2} \nabla^{2} \mathcal{L}_{\tau}(\boldsymbol{\beta}) \boldsymbol{\Sigma}^{-1/2} \right) \\ \geq 1 - v_{\delta} \left(\frac{2}{\tau} \right)^{1+\delta} - C_{1} \left(\frac{r\sqrt{d}}{\tau} + \sqrt{\frac{d+t}{n}} \right)$$
(A.2)

as long as $n \ge C_2(d+t)$, where $C_1, C_2 > 0$ are constants depending only on A_0 .

The proofs of Lemmas A.1–A.3 can be found in the supplemental material.

A.2 Proof of Theorem 3.1

We start by constructing an intermediate estimator, denoted by $\widehat{\beta}_{\eta} = \beta^* + \eta(\widehat{\beta} - \beta^*)$, such that $\|\mathbf{S}_n^{1/2}(\widehat{\beta}_{\eta} - \beta^*)\|_2 \le r$ for some r > 0 to be specified. We take $\eta = 1$ if $\|\mathbf{S}_n^{1/2}(\widehat{\beta} - \beta^*)\|_2 \le r$; otherwise, we choose $\eta \in (0, 1)$ so that $\|\mathbf{S}_n^{1/2}(\widehat{\beta}_{\eta} - \beta^*)\|_2 = r$. Applying Lemma A.1 gives

$$\langle \nabla \mathcal{L}_{\tau}(\widehat{\boldsymbol{\beta}}_{\eta}) - \nabla \mathcal{L}_{\tau}(\boldsymbol{\beta}^{*}), \widehat{\boldsymbol{\beta}}_{\eta} - \boldsymbol{\beta}^{*} \rangle \leq \eta \langle \nabla \mathcal{L}_{\tau}(\widehat{\boldsymbol{\beta}}) - \nabla \mathcal{L}_{\tau}(\boldsymbol{\beta}^{*}), \widehat{\boldsymbol{\beta}} - \boldsymbol{\beta}^{*} \rangle,$$

where $\nabla \mathcal{L}_{\tau}(\widehat{\boldsymbol{\beta}}) = \mathbf{0}$ according to the Karush-Kuhn-Tucker condition. By the mean value theorem, there exists a $\widetilde{\boldsymbol{\beta}}_{\eta}$, a convex combination of $\boldsymbol{\beta}^*$ and $\widehat{\boldsymbol{\beta}}_{\eta}$, satisfying $\nabla \mathcal{L}_{\tau}(\widehat{\boldsymbol{\beta}}_{\eta}) - \nabla \mathcal{L}_{\tau}(\boldsymbol{\beta}^*) = \nabla^2 \mathcal{L}_{\tau}(\widetilde{\boldsymbol{\beta}}_{\eta})(\widehat{\boldsymbol{\beta}}_{\eta} - \boldsymbol{\beta}^*)$. If, there exists some constant $a_{\min} > 0$ such that

$$\lambda_{\min} \left(\mathbf{S}_n^{-1/2} \nabla^2 \mathcal{L}_\tau(\widetilde{\boldsymbol{\beta}}_\eta) \mathbf{S}_n^{-1/2} \right) \ge a_{\min}, \tag{A.3}$$

then we have $a_{\min} \|\mathbf{S}_n^{1/2}(\widehat{\beta}_{\eta} - \boldsymbol{\beta}^*)\|_2^2 \leq \|\mathbf{S}_n^{-1/2} \nabla \mathcal{L}_{\tau}(\boldsymbol{\beta}^*)\|_2 \|\mathbf{S}_n^{1/2}(\widehat{\beta}_{\eta} - \boldsymbol{\beta}^*)\|_2$. Cancelling the common factor on both sides yields

$$a_{\min} \left\| \mathbf{S}_{n}^{1/2} (\widehat{\boldsymbol{\beta}}_{\eta} - \boldsymbol{\beta}) \right\|_{2} \leq \left\| \mathbf{S}_{n}^{-1/2} \nabla \mathcal{L}_{\tau}(\boldsymbol{\beta}^{*}) \right\|_{2}.$$
(A.4)

Define the vector $\boldsymbol{\xi}^* = \mathbf{S}_n^{-1/2} \nabla \mathcal{L}_{\tau}(\boldsymbol{\beta}^*)$, which can be written as

$$\boldsymbol{\xi}^* = -\frac{1}{n} \sum_{i=1}^n \ell_{\tau}'(\varepsilon_i) \widetilde{\boldsymbol{x}}_i \quad \text{with} \quad \widetilde{\boldsymbol{x}}_i = (\widetilde{x}_{i1}, \dots, \widetilde{x}_{ip})^{\mathrm{T}} = \mathbf{S}_n^{-1/2} \boldsymbol{x}_i$$

Moreover, write $\Psi_j = n^{-1} \sum_{i=1}^n \widetilde{x}_{ij} \psi(\varepsilon_i/\tau)$ for $j = 1, \ldots, d$ such that $\|\boldsymbol{\xi}^*\|_2 \leq \sqrt{d} \|\boldsymbol{\xi}^*\|_{\infty} = \sqrt{d} \tau \max_{1 \leq j \leq d} |\Psi_j|$, where $\psi(u) \equiv \tau^{-1} \ell_{\tau}'(\tau u)$, $u \in \mathbb{R}$. It is easy to see that the function $\psi(\cdot)$ satisfies

$$-\log(1 - u + |u|^{1+\delta}) \le \psi(u) \le \log(1 + u + |u|^{1+\delta})$$
(A.5)

for all $u \in \mathbb{R}$. It follows that

$$\widetilde{x}_{ij}\psi(\varepsilon_i/\tau) \le \widetilde{x}_{ij}1(\widetilde{x}_{ij} \ge 0)\log(1+\varepsilon_i/\tau+|\varepsilon_i/\tau|^{1+\delta}) -\widetilde{x}_{ij}1(\widetilde{x}_{ij} < 0)\log(1-\varepsilon_i/\tau+|\varepsilon_i/\tau|^{1+\delta}).$$

This, together with the inequality $(1+u)^v \leq 1+uv$ for $u \geq -1$ and $0 < v \leq 1$, implies

$$\exp\{\widetilde{x}_{ij}\psi(\varepsilon_i/\tau)\}$$

$$\leq (1+\varepsilon_i/\tau+|\varepsilon_i/\tau|^{1+\delta})^{\widetilde{x}_{ij}1(\widetilde{x}_{ij}\geq 0)} + (1-\varepsilon_i/\tau+|\varepsilon_i/\tau|^{1+\delta})^{-\widetilde{x}_{ij}1(\widetilde{x}_{ij}< 0)}$$

$$\leq 1+(\varepsilon_i/\tau)\widetilde{x}_{ij}+|\varepsilon_i/\tau|^{1+\delta}.$$

Consequently, we have

$$\mathbb{E}\{\exp(n\Psi_j)\} = \prod_{i=1}^n \mathbb{E}\exp\{\widetilde{x}_{ij}\psi(\varepsilon_i/\tau)\} \le \prod_{i=1}^n (1+v_{i,\delta}/\tau^{1+\delta}) \le \exp(v_\delta n/\tau^{1+\delta}),$$

where we used the inequality $1 + u \le e^u$ in the last step. For any $z \ge 0$, using Markov's inequality gives

$$\mathbb{P}(\Psi_j \ge v_{\delta} z) \le \exp(-v_{\delta} n z) \mathbb{E}\{\exp(n\Psi_j)\} \le \exp\{v_{\delta} n(\tau^{-1-\delta} - z)\}.$$

As long as $\tau \ge (2/z)^{1/(1+\delta)}$, we have $\mathbb{P}(\Psi_j \ge v_{\delta} z) \le e^{-v_{\delta} n z/2}$. On the other hand, it can be similarly shown that $\mathbb{P}(-\Psi_j \ge v_{\delta} z) \le e^{-v_{\delta} n z/2}$. For any t > 0, taking $z = 2t/(v_{\delta} n)$ in these two inequalities yields that as long as $\tau \ge (v_{\delta} n/t)^{1/(1+\delta)}$,

$$\mathbb{P}\left(\|\boldsymbol{\xi}^*\|_2 \ge 2\sqrt{d}\,\tau n^{-1}t\right)$$

$$\le \mathbb{P}\left(\|\boldsymbol{\xi}^*\|_\infty \ge 2\tau n^{-1}t\right) \le \sum_{j=1}^d \mathbb{P}\left(|\Psi_j| \ge 2n^{-1}t\right) \le 2d\exp(-t).$$
(A.6)

Taking $r = 2^{\delta} \cdot 4\sqrt{d\tau}n^{-1}t$. Then, it follows from Lemma A.2 and the definition of τ that with probability greater than $1 - e^{-t}$, (A.3) holds with $a_{\min} = 1/2$ as long as $n \geq 16 \max(2d^2t, 2^{\delta}dt) = 32d^2t$. Hence, combining (A.4) and (A.6) implies that, with probability at least $1 - (2d+1)e^{-t}$,

$$\left\|\mathbf{S}_{n}^{1/2}(\widehat{\boldsymbol{\beta}}_{\eta} - \boldsymbol{\beta}^{*})\right\|_{2} \leq 4\sqrt{d}\,\tau n^{-1}t < r.$$

By the definition of $\hat{\beta}_{\eta}$ in the beginning of the proof, we have $\eta = 1$ and thus $\hat{\beta} = \beta_{\eta}$. \Box

A.3 Proof of Theorem 3.2

We start by defining a simple class of distributions for the response variable y as $\mathcal{P}_{c,\gamma} = \{\mathbb{P}_{c+}, \mathbb{P}_{c-}\}$, where

$$\mathbb{P}_{c}^{+}(\{0\}) = 1 - \gamma, \ \mathbb{P}_{c}^{+}(\{c\}) = \gamma, \ \text{and} \ \mathbb{P}_{c}^{-}(\{0\}) = 1 - \gamma, \ \mathbb{P}_{c}^{-}(\{-c\}) = \gamma.$$

Here, we suppress the dependence of \mathbb{P}_c^+ and \mathbb{P}_c^- on γ for convenience. It follows that, for any $0 < \delta \leq 1$, the $(1 + \delta)$ -th absolute central moment v_{δ} of y with law either \mathbb{P}_c^+ or \mathbb{P}_c^- is

$$v_{\delta} = |c|^{1+\delta} \gamma (1-\gamma) \left(\gamma^{\delta} + (1-\gamma)^{\delta} \right). \tag{A.7}$$

For i = 1, ..., n, let (y_{1i}, y_{2i}) be independent pairs of real-valued random variables satisfying

$$\mathbb{P}(y_{1i} = y_{2i} = 0) = 1 - \gamma, \ \mathbb{P}(y_{1i} = c_i, y_{2i} = -c_i) = \gamma, \ \text{and} \ y_{1i} \sim \mathbb{P}_{c_i}^+, \ y_{2i} \sim \mathbb{P}_{c_i}^-.$$

Let $y_k = (y_{k1}, \dots, y_{kn})^{\mathrm{T}}$ for k = 1, 2, and $\xi \in (0, 1/2]$. Taking $\gamma = \log\{1/(2\xi)\}/(2n)$ with $\xi \ge e^{-n}/2$, we obtain $1 - \gamma \ge 1/2$ and

$$\mathbb{P}(\boldsymbol{y}_1 = \boldsymbol{y}_2 = \boldsymbol{0}) = (1 - \gamma)^n \ge \left\{ \exp\left(\frac{-\gamma}{1 - \gamma}\right) \right\}^n \ge 2\xi.$$

By assumption, we know that there is an *n*-dimensional vector $\mathbf{u} \in \{-1, +1\}^n$ with each coordinate taking -1 or 1 such that $\frac{1}{n} \| \mathbf{X}^T \mathbf{u} \|_{\min} \ge \alpha$. Note that this assumption naturally holds for the mean model, where $\mathbf{X} = (1, \ldots, 1)^T$ and α can be taken as 1. Now we take \boldsymbol{c} , $\boldsymbol{\beta}_1^*$ and $\boldsymbol{\beta}_2^*$ such that $\boldsymbol{c} = c\mathbf{u}$ for a c > 0, $\mathbf{X}\boldsymbol{\beta}_1^* = \boldsymbol{c}\gamma$ and $\boldsymbol{\beta}_2^* = -\boldsymbol{\beta}_1^*$, which indicates that

$$\boldsymbol{\beta}_{1}^{*} = \left(\frac{1}{n} \mathbf{X}^{\mathrm{T}} \mathbf{X}\right)^{-1} \frac{1}{n} \mathbf{X}^{\mathrm{T}} \mathbf{u}, \text{ and} \\ \left\|\boldsymbol{\beta}_{1}^{*}\right\|_{2} \ge c\gamma \left\| \left(\frac{1}{n} \mathbf{X}^{\mathrm{T}} \mathbf{X}\right)^{-1} \frac{1}{n} \mathbf{X}^{\mathrm{T}} \mathbf{u} \right\|_{2} \ge c\gamma \sqrt{d} \left\| \mathbf{X}^{\mathrm{T}} \mathbf{u} / n \right\|_{\min} / c_{u} \ge c\gamma \alpha \sqrt{d} / c_{u}.$$

Let $\widehat{\beta}_k(y_k)$ be any estimator possibly depending on ξ , then the above calculation yields

$$\max \left\{ \mathbb{P}(\|\widehat{\beta}_{1} - \beta_{1}^{*}\|_{2} \geq c\gamma\alpha\sqrt{d}/c_{u}), \mathbb{P}(\|\widehat{\beta}_{2} - \beta_{2}^{*}\|_{2} \geq c\gamma\alpha\sqrt{d}/c_{u}) \right\}$$

$$\geq \frac{1}{2}\mathbb{P}(\|\widehat{\beta}_{1} - \beta_{1}^{*}\|_{2} \geq c\gamma\alpha\sqrt{d}/c_{u} \text{ or } \|\widehat{\beta}_{2} - \beta_{2}^{*}\|_{2} \geq c\gamma\alpha\sqrt{d}/c_{u})$$

$$\geq \frac{1}{2}\mathbb{P}(\widehat{\beta}_{1} = \widehat{\beta}_{2}) \geq \frac{1}{2}\mathbb{P}(\boldsymbol{y}_{1} = \boldsymbol{y}_{2}) \geq \frac{1}{2}(1 - \gamma)^{n} \geq \xi, \qquad (A.8)$$

where we suppress the dependence of $\widehat{\boldsymbol{\beta}}_k$ on \boldsymbol{y}_k for simplicity. Using the fact that $c\gamma \geq v_{\delta}^{1/(1+\delta)}(\gamma/2)^{\delta/(1+\delta)}$ further implies

$$\mathbb{P}\left[\left\|\widehat{\beta}_{1}-\beta_{1}^{*}\right\|_{2} \geq v_{\delta}^{1/(1+\delta)}\frac{\alpha\sqrt{d}}{c_{u}}\left\{\frac{\log(1/(2\xi))}{2n}\right\}^{\delta/(1+\delta)}\right]$$
$$\bigvee \mathbb{P}\left[\left\|\widehat{\beta}_{2}-\beta_{2}^{*}\right\|_{2} \geq v_{\delta}^{1/(1+\delta)}\frac{\alpha\sqrt{d}}{c_{u}}\left\{\frac{\log(1/(2\xi))}{2n}\right\}^{\delta/(1+\delta)}\right] \geq \xi.$$

Now since $\mathcal{P}_{c,\gamma} \subseteq \mathcal{P}_{\delta}^{v_{\delta}}$, taking $\log\{1/(2\xi)\} = 2t$ implies the result for the case where $\delta \in (0, 1]$. When $\delta > 1$, the second moment exists. Thus using $v_1 < \infty$ completes the proof.

A.4 Proof of Theorem 3.3

To begin with, we introduce the following notations. Define the pseudo-likelihood process $L(\beta) = -\mathcal{L}_{\tau}(\beta)$ such that $\hat{\beta} = \operatorname{argmax}_{\beta \in \mathbb{R}^d} L(\beta)$, and write $\mathbf{D}^2(\beta) = -\nabla^2 \mathbb{E}L(\beta)$. It follows from elementary calculus that

$$\mathbf{D}^{2}(\boldsymbol{\beta}) = \mathbf{S}_{n} - \frac{1}{n} \sum_{i=1}^{n} \mathbb{P}(|y_{i} - \boldsymbol{x}_{i}^{\mathrm{T}}\boldsymbol{\beta}| > \tau) \boldsymbol{x}_{i} \boldsymbol{x}_{i}^{\mathrm{T}}.$$

Moreover, define the parameter set $\Theta_0(r) = \{\beta \in \mathbb{R}^d : \|\mathbf{S}_n^{1/2}(\beta - \beta^*)\|_2 \le r\}, r > 0$. Taking $r_1 = 4\tau_0 (dt/n)^{1/2}$, it follows from Theorem 3.1 with $\delta = 1$ that as long as $n \ge 32d^2t$,

$$\mathbb{P}\left\{\widehat{\beta} \in \Theta_0(r_1)\right\} \ge 1 - (2d+1)\exp(-t). \tag{A.9}$$

Throughout the following, we restrict our attention to the local vicinity $\Theta_0(r_1)$ of β^* , and use Proposition 3.1 in Spokoiny (2013) to prove (3.4). To this end, we need to verify Conditions (\mathcal{L}_0) and (ED_2) therein.

CONDITION (\mathcal{L}_0) : For every $\boldsymbol{\beta} \in \Theta_0(r)$ and $\boldsymbol{u} \in \mathbb{S}^{d-1}$, write $\boldsymbol{\delta} = \mathbf{S}_n^{1/2}(\boldsymbol{\beta} - \boldsymbol{\beta}^*)$ and note that

$$\begin{aligned} \left| \boldsymbol{u}^{\mathrm{T}} \{ \mathbf{S}_{n}^{-1/2} \mathbf{D}^{2}(\boldsymbol{\beta}) \mathbf{S}_{n}^{-1/2} - \mathbf{I}_{d} \} \boldsymbol{u} \right| &\leq \frac{1}{n} \sum_{i=1}^{n} \mathbb{P} \left(|y_{i} - \boldsymbol{x}_{i}^{\mathrm{T}} \boldsymbol{\beta}| > \tau \right) (\widetilde{\boldsymbol{x}}_{i}^{\mathrm{T}} \boldsymbol{u})^{2} \\ &\leq \frac{1}{n\tau^{2}} \sum_{i=1}^{n} \left(v_{i,1} + |\widetilde{\boldsymbol{x}}_{i}^{\mathrm{T}} \boldsymbol{\delta}|^{2} \right) (\widetilde{\boldsymbol{x}}_{i}^{\mathrm{T}} \boldsymbol{u})^{2} \leq \frac{1}{\tau^{2}} \left(\boldsymbol{u}^{\mathrm{T}} \boldsymbol{\Delta}_{n} \boldsymbol{u} + r^{2} \max_{1 \leq i \leq n} \|\widetilde{\boldsymbol{x}}_{i}\|_{2}^{2} \right). \end{aligned}$$

Under Condition 3.1, this implies that

$$\max_{\boldsymbol{\beta}\in\Theta_0(r)} \left\| \mathbf{S}_n^{-1/2} \mathbf{D}^2(\boldsymbol{\beta}) \mathbf{S}_n^{-1/2} - \mathbf{I}_d \right\| \le \delta(r) \equiv \tau^{-2} \left(\|\boldsymbol{\Delta}_n\| + r^2 d \right), \tag{A.10}$$

which verifies Condition (\mathcal{L}_0) .

CONDITION (ED_2) : Define $\boldsymbol{\zeta}(\boldsymbol{\beta}) = L(\boldsymbol{\beta}) - \mathbb{E}L(\boldsymbol{\beta})$ and note that

$$abla^2 oldsymbol{\zeta}(oldsymbol{eta}) = -rac{1}{n} \sum_{i=1}^n ig\{ 1ig(|y_i - oldsymbol{x}_i^{\mathrm{T}}oldsymbol{eta}| \leq auig) - \mathbb{P}ig(|y_i - oldsymbol{x}_i^{\mathrm{T}}oldsymbol{eta}| \leq auig)ig\} oldsymbol{x}_i oldsymbol{x}_i^{\mathrm{T}}.$$

For every $\boldsymbol{u}, \boldsymbol{v} \in \mathbb{R}^d \setminus \{\mathbf{0}\}$, write $\boldsymbol{u}_1 = \mathbf{S}_n^{1/2} \boldsymbol{u} / \|\mathbf{S}_n^{1/2} \boldsymbol{u}\|_2$ and $\boldsymbol{v}_1 = \mathbf{S}_n^{1/2} \boldsymbol{v} / \|\mathbf{S}_n^{1/2} \boldsymbol{v}\|_2$. Under Condition 3.2, we have for all $\lambda \in \mathbb{R}$ satisfying $|\lambda| \leq \kappa \sqrt{n}$ that

$$\mathbb{E} \exp\left\{\frac{\lambda}{n^{-1/2}} \frac{\boldsymbol{u}^{\mathrm{T}} \nabla^{2} \zeta(\boldsymbol{\beta}) \boldsymbol{v}}{\|\mathbf{S}_{n}^{1/2} \boldsymbol{u}\|_{2} \|\mathbf{S}_{n}^{1/2} \boldsymbol{v}\|_{2}}\right\}$$

$$\leq \prod_{i=1}^{n} \left\{1 + \frac{\lambda^{2}}{2n} (\widetilde{\boldsymbol{x}}_{i}^{\mathrm{T}} \boldsymbol{u}_{1})^{2} (\widetilde{\boldsymbol{x}}_{i}^{\mathrm{T}} \boldsymbol{v}_{1})^{2} e^{\frac{|\lambda|}{\sqrt{n}} |\widetilde{\boldsymbol{x}}_{i}^{\mathrm{T}} \boldsymbol{u}_{1} \widetilde{\boldsymbol{x}}_{i}^{\mathrm{T}} \boldsymbol{v}_{1}|}\right\}$$

$$\leq \prod_{i=1}^{n} \left\{1 + \frac{\lambda^{2}}{2n} (\widetilde{\boldsymbol{x}}_{i}^{\mathrm{T}} \boldsymbol{u}_{1})^{2} (\widetilde{\boldsymbol{x}}_{i}^{\mathrm{T}} \boldsymbol{v}_{1})^{2} e^{\frac{\lambda}{2\sqrt{n}} (\widetilde{\boldsymbol{x}}_{i}^{\mathrm{T}} \boldsymbol{u}_{1})^{2}} e^{\frac{\lambda}{2\sqrt{n}} (\widetilde{\boldsymbol{x}}_{i}^{\mathrm{T}} \boldsymbol{v}_{1})^{2}}\right\}$$

$$\leq \exp\left\{\frac{\lambda^{2}}{2} \max_{\boldsymbol{u} \in \mathbb{S}^{d-1}} \frac{1}{n} \sum_{i=1}^{n} (\widetilde{\boldsymbol{x}}_{i}^{\mathrm{T}} \boldsymbol{u})^{4} e^{\kappa (\widetilde{\boldsymbol{x}}_{i}^{\mathrm{T}} \boldsymbol{u})^{2}}\right\} \leq \exp(M\lambda^{2}/2).$$

Therefore, Condition (ED_2) holds with $\omega = n^{-1/2}$, $\nu_0 = M^{1/2}$ and $\mathbf{g}(r) = \kappa \sqrt{n}$.

With the above preparations, using Proposition 3.1 in Spokoiny (2013) with $D_0 = \mathbf{S}_n^{1/2}$ we have, for any $0 < t \leq \frac{1}{2}\kappa^2 n - 2d$,

$$\Delta(r) \equiv \sup_{\beta \in \Theta_0(r)} \left\| \mathbf{S}_n^{1/2} (\beta - \beta^*) + \mathbf{S}_n^{-1/2} \{ \nabla L(\beta) - \nabla L(\beta^*) \} \right\|_2$$

$$\leq \delta(r)r + 6M^{1/2} (4d + 2t)^{1/2} n^{-1/2} r$$

with probability greater than $1 - e^{-t}$, where $\delta(r)$ is given in (A.10). Taking $r = r_1$ in the above inequality, using (A.9) and the fact that $\nabla L(\widehat{\beta}) = \mathbf{0}$ prove (3.4).

A.5 Proof of Theorem 3.4

PROOF OF (3.5). In view of (A.3) and (A.4), lying in the heart of the arguments is to derive deviation inequalities for $\|\Sigma^{-1/2}\nabla \mathcal{L}_{\tau}(\boldsymbol{\beta}^*)\|_2$ under the moment condition that $v_{\delta} < \infty$ for some $0 < \delta \leq 1$.

CASE 1. First, we deal with the case $\delta \in (0, 1)$ using arguments similar to those employed in the proof of Theorem 3.1. Define vectors $\widetilde{\boldsymbol{x}}_i = (\widetilde{x}_{i1}, \ldots, \widetilde{x}_{id})^{\mathrm{T}} = \boldsymbol{\Sigma}^{-1/2} \boldsymbol{x}_i$ for $i = 1, \ldots, n$, and $\boldsymbol{z}_j = (\widetilde{x}_{1j}, \ldots, \widetilde{x}_{nj})^{\mathrm{T}}$, $\widetilde{\boldsymbol{z}}_j = (\widetilde{z}_{j1}, \ldots, \widetilde{z}_{jn}) = \boldsymbol{z}_j / \|\boldsymbol{z}_j\|_{\infty}$ for $j = 1, \ldots, d$. For any t > 0, it follows that

$$\mathbb{P}\left\{\left\|\boldsymbol{\Sigma}^{-1/2}\nabla\mathcal{L}_{\tau}(\boldsymbol{\beta}^{*})\right\|_{2} \geq 2\sqrt{d} \max_{1\leq j\leq d} \|\boldsymbol{z}_{j}\|_{\infty}\tau n^{-1}t \left|\boldsymbol{x}_{1},\ldots,\boldsymbol{x}_{n}\right.\right\} \\
\leq \mathbb{P}\left\{\left\|\boldsymbol{\Sigma}^{-1/2}\nabla\mathcal{L}_{\tau}(\boldsymbol{\beta}^{*})\right\|_{\infty} \geq 2 \max_{1\leq j\leq d} \|\boldsymbol{z}_{j}\|_{\infty}\tau n^{-1}t \left|\boldsymbol{x}_{1},\ldots,\boldsymbol{x}_{n}\right.\right\} \\
\leq \sum_{j=1}^{d} \mathbb{P}\left\{\left|\sum_{i=1}^{n} \widetilde{z}_{ij}\ell_{\tau}'(\varepsilon_{i})\right| \geq 2\tau t \left|\boldsymbol{x}_{1},\ldots,\boldsymbol{x}_{n}\right.\right\}.$$
(A.11)

Next, we define the function $\psi(u) = \tau^{-1} \ell'_{\tau}(\tau u), u \in \mathbb{R}$. Again, by (A.5) we have

$$\widetilde{z}_{ij}\psi(\varepsilon_i/\tau) \leq \widetilde{z}_{ij}1(\widetilde{z}_{ij}\geq 0)\log(1+\varepsilon_i/\tau+|\varepsilon_i/\tau|^{1+\delta}) -\widetilde{z}_{ij}1(\widetilde{z}_{ij}<0)\log(1-\varepsilon_i/\tau+|\varepsilon_i/\tau|^{1+\delta})$$

which, together with the inequality $(1+u)^v \leq 1+uv$ for all $u \geq -1$ and $0 < v \leq 1$, yields

$$\exp\{\widetilde{z}_{ij}\psi(\varepsilon_i/\tau)\} \\ \leq (1+\varepsilon_i/\tau+|\varepsilon_i/\tau|^{1+\delta})^{\widetilde{z}_{ij}1(\widetilde{z}_{ij}\geq 0)} + (1-\varepsilon_i/\tau+|\varepsilon_i/\tau|^{1+\delta})^{-\widetilde{z}_{ij}1(\widetilde{z}_{ij}<0)} \\ \leq 1+(\varepsilon_i/\tau)\widetilde{z}_{ij}+|\varepsilon_i/\tau|^{1+\delta}.$$

Taking conditional expectations gives

$$\mathbb{E}\left\{e^{\sum_{i=1}^{n}\widetilde{z}_{ij}\psi(\varepsilon_{i}/\tau)}|\boldsymbol{x}_{1},\ldots,\boldsymbol{x}_{n}\right\}$$

= $\prod_{i=1}^{n}\mathbb{E}\left\{e^{\widetilde{z}_{ij}\psi(\varepsilon_{i}/\tau)}|\boldsymbol{x}_{1},\ldots,\boldsymbol{x}_{n}\right\} \leq \prod_{i=1}^{n}\left(1+v_{i,\delta}\tau^{-1-\delta}\right) \leq \exp(v_{\delta}n\tau^{-1-\delta}).$

By (A.11) and Markov's inequality, it follows that for each j,

$$\mathbb{P}\bigg\{\sum_{i=1}^{n}\widetilde{z}_{ij}\ell_{\tau}'(\varepsilon_{i})\geq 2\tau t\,\bigg|\boldsymbol{x}_{1},\ldots,\boldsymbol{x}_{n}\bigg\}\leq \exp(-t),$$

almost surely. Similarly, it can be shown that $\mathbb{P}\{-\sum_{i=1}^{n} \widetilde{z}_{ij}\ell'_{\tau}(\varepsilon_i) \geq 2\tau t | \boldsymbol{x}_1, \ldots, \boldsymbol{x}_n\} \leq e^{-t}$. Therefore, we obtain that given $\boldsymbol{x}_1, \ldots, \boldsymbol{x}_n$, with conditional probability at least $1 - 2e^{-t}$,

$$\left\|\boldsymbol{\Sigma}^{-1/2}\nabla\mathcal{L}_{\tau}(\boldsymbol{\beta}^{*})\right\|_{2} \leq 2\sqrt{d} \max_{1 \leq i \leq n} \|\boldsymbol{\widetilde{x}}_{i}\|_{\infty} \tau n^{-1} t$$

almost surely. Under Condition 3.3, we have $\|\widetilde{x}_i\|_{\psi_2} \leq A_0$. For any z > 0, by the union bound we get

$$\mathbb{P}\bigg(\max_{1\leq i\leq n} \|\widetilde{\boldsymbol{x}}_i\|_{\infty} \geq z\bigg) \leq nd \max_{1\leq i\leq n, 1\leq j\leq d} \mathbb{P}\big(|\widetilde{\boldsymbol{x}}_{ij}|\geq z\big) \leq \exp\{\log(2nd) - cz^2\}.$$

By taking $z = c^{-1/2} \sqrt{\log(2nd) + t}$, the last two displays jointly imply that with probability greater than $1 - (2d+1)e^{-t}$,

$$\left\| \mathbf{\Sigma}^{-1/2} \nabla \mathcal{L}_{\tau}(\boldsymbol{\beta}^{*}) \right\|_{2} \le 2c^{-1/2} \{ \log(2nd) + t \}^{1/2} \sqrt{d} \, \tau n^{-1} t.$$
 (A.12)

Back to (A.3), recall that $\|\mathbf{\Sigma}^{1/2}(\widetilde{\boldsymbol{\beta}}_{\eta} - \boldsymbol{\beta}^*)\|_2 \leq r$. Then, it follows from Lemma A.3 by taking $r = 4.1c^{-1/2} \{\log(2nd) + t\}^{1/2} \sqrt{d\tau} n^{-1}t$ that, with probability greater than $1 - 2e^{-t}$,

$$\min_{\boldsymbol{\beta} \in \mathbb{R}^d: \|\boldsymbol{\Sigma}^{1/2}(\boldsymbol{\beta} - \boldsymbol{\beta}^*)\|_2 \le r} \lambda_{\min} \left(\boldsymbol{\Sigma}^{-1/2} \nabla^2 \mathcal{L}_{\tau}(\boldsymbol{\beta}) \boldsymbol{\Sigma}^{-1/2} \right) \ge \frac{1}{2}$$

as long as $n \ge C_1 \max\{d+t, (\log n+t)dt\}$, where $C_1 > 0$ is a constant depending only on A_0 . This, together with (A.3) and (A.4) with \mathbf{S}_n replaced by $\boldsymbol{\Sigma}$, and (A.12), implies that $\|\boldsymbol{\Sigma}^{1/2}(\widehat{\boldsymbol{\beta}}_{\eta} - \boldsymbol{\beta}^*)\|_2 \le r$ with probability at least $1 - (2d+3)e^{-t}$. By the definition of $\widehat{\boldsymbol{\beta}}_{\eta}$ in the beginning of the proof, this indicates that $\eta = 1$, and thus the bound (3.5) holds for $\widehat{\boldsymbol{\beta}}$.

PROOF OF (3.6). Next we focus on the finite variance case. Define the random vector

$$\boldsymbol{\xi}^* = -\sqrt{n} \, \boldsymbol{\Sigma}^{-1/2} \nabla \mathcal{L}_{\tau}(\boldsymbol{\beta}^*) = \frac{1}{\sqrt{n}} \sum_{i=1}^n \ell_{\tau}'(\varepsilon_i) \widetilde{\boldsymbol{x}}_i$$

For any $\lambda \in \mathbb{R}$ and $u \in \mathbb{S}^{d-1}$, by the inequalities $e^u \leq 1 + u + u^2 e^{t \vee 0}/2$ and $1 + u \leq e^u$ that hold for any $u \in \mathbb{R}$, we have

$$\mathbb{E}\exp(\lambda \boldsymbol{u}^{\mathrm{T}}\boldsymbol{\xi}^{*}) = \prod_{i=1}^{n} \mathbb{E}\exp\{\lambda n^{-1/2}\ell_{\tau}'(\varepsilon_{i})\boldsymbol{u}^{\mathrm{T}}\widetilde{\boldsymbol{x}}_{i}\} \leq \prod_{i=1}^{n} \left[1 + \frac{\lambda^{2}}{2n}v_{i,1}^{2}\mathbb{E}\left\{(\boldsymbol{u}^{\mathrm{T}}\widetilde{\boldsymbol{x}}_{i})^{2}e^{\frac{|\lambda|}{\sqrt{n}}\tau|\boldsymbol{u}^{\mathrm{T}}\widetilde{\boldsymbol{x}}_{i}|}\right\}\right].$$

Recall that $\tau = \tau_0 \sqrt{n/(d+t)}$ with $\tau_0 \ge v_1^{1/2}$. Hence, if $|\lambda| \le \sqrt{2(d+t)}$, we have

$$\frac{|\lambda|}{\sqrt{n}}\tau \leq \sqrt{2}\tau_0 \text{ and } \mathbb{E}\exp(\lambda \boldsymbol{u}^{\mathrm{T}}\boldsymbol{\xi}^*) \leq \exp(\nu_0^2 v_1 \lambda^2/2),$$

where $\nu_0 \geq 1$ is a constant depending only on τ_0 and A_0 . This verifies condition (1.18) in the supplement of Spokoiny (2012) with $V_0 = \mathbf{I}_d$ and $\mathbf{g} = \sqrt{2(d+t)}$. By Corollary 1.13 there, we obtain that for any $\sqrt{2d}/18 < x \leq x_c$,

$$\mathbb{P}\left\{\|\boldsymbol{\xi}^*\|_2^2 > \nu_0^2 v_1(d+6x)\right\} \le 2\exp(-x) + 8.4\exp(-x_c),$$

where $x_c = (1 - \log \sqrt{3})d + 1.5t$. Taking x = d/3 + t in the last display yields that with probability at least $1 - 7e^{-t}$,

$$\left\|\boldsymbol{\Sigma}^{-1/2}\nabla\mathcal{L}_{\tau}(\boldsymbol{\beta}^{*})\right\|_{2} \leq r_{0} \equiv \nu_{0}v_{1}^{1/2}\sqrt{\frac{3d+6t}{n}}.$$

This, together with Lemma A.3 with $r = 2.1r_0$, implies that with probability at least $1 - 9e^{-t}$, $\|\mathbf{\Sigma}^{1/2}(\widehat{\beta}_{\eta} - \boldsymbol{\beta}^*)\|_2 \leq 2r_0 < r$ whenever $n \geq C_2\sqrt{d}(d+t)$, where $C_2 > 0$ is a constant depending only on (τ_0, A_0) . Following the same arguments as we used in the proof of Theorem 3.1, this proves (3.6).

PROOF OF (3.7). On the basis of (3.6), throughout the following we restrict our attention to the local neighborhood of β^* , so that a variant of Proposition 3.1 in Spokoiny (2013)

can be used. To this end, we need to verify Conditions (\mathcal{L}_0) and (ED_2) there. For $\beta \in \mathbb{R}^d$, define $L(\beta) = -\mathcal{L}_{\tau}(\beta)$ such that $\widehat{\beta} = \operatorname{argmax}_{\beta \in \mathbb{R}^d} L(\beta)$, and write

$$\mathbf{D}^{2}(\boldsymbol{\beta}) = -\nabla^{2} \mathbb{E}L(\boldsymbol{\beta}) = \boldsymbol{\Sigma} - \frac{1}{n} \sum_{i=1}^{n} \mathbb{E}\left\{1\left(|y_{i} - \boldsymbol{x}_{i}^{\mathrm{T}}\boldsymbol{\beta}| > \tau\right) \boldsymbol{x}_{i} \boldsymbol{x}_{i}^{\mathrm{T}}\right\}.$$

Moreover, define the parameter set $\Theta_0(r) = \{ \boldsymbol{\beta} \in \mathbb{R}^d : \|\boldsymbol{\Sigma}^{1/2}(\boldsymbol{\beta} - \boldsymbol{\beta}^*)\|_2 \leq r \}, r > 0.$ For any t > 0, it follows from (3.6) that with $\tau = \tau_0 \sqrt{n/(d+t)}, \, \boldsymbol{\beta} = \boldsymbol{\beta}_{\tau} \in \Theta_0(r_1)$ holds with probability at least $1 - 9e^{-t}$ for some $r_1 > 0$ that is proportional to $v_1^{1/2} \sqrt{(d+t)/n}$. Therefore, we only need to focus on the local vicinity $\Theta_0(r_1)$ of $\boldsymbol{\beta}^*$.

CONDITION (\mathcal{L}_0) : For every $\boldsymbol{\beta} \in \Theta_0(r)$ and $\boldsymbol{u} \in \mathbb{S}^{d-1}$, we write $\boldsymbol{\delta} = \boldsymbol{\Sigma}^{1/2}(\boldsymbol{\beta} - \boldsymbol{\beta}^*)$ such that $\|\boldsymbol{\delta}\|_2 \leq r$. Then, it follows that

$$\begin{aligned} & \left| \boldsymbol{u}^{\mathrm{T}} \left\{ \boldsymbol{\Sigma}^{-1/2} \mathbf{D}^{2}(\boldsymbol{\beta}) \boldsymbol{\Sigma}^{-1/2} - \mathbf{I}_{d} \right\} \boldsymbol{u} \right| = \frac{1}{n} \sum_{i=1}^{n} \mathbb{E} \left\{ 1 \left(|y_{i} - \boldsymbol{x}_{i}^{\mathrm{T}} \boldsymbol{\beta}| > \tau \right) (\boldsymbol{u}^{\mathrm{T}} \widetilde{\boldsymbol{x}}_{i})^{2} \right\} \\ & \leq \frac{1}{n\tau^{2}} \sum_{i=1}^{n} \left\{ v_{i,1} + \mathbb{E} (\boldsymbol{\delta}^{\mathrm{T}} \widetilde{\boldsymbol{x}}_{i})^{2} (\boldsymbol{u}^{\mathrm{T}} \widetilde{\boldsymbol{x}}_{i})^{2} \right\} \leq v_{1}\tau^{-2} + 16A_{0}^{4}\tau^{-2} \|\boldsymbol{\delta}\|_{2}^{2} \leq v_{1}\tau^{-2} + 16A_{0}^{4}\tau^{-2}r^{2}. \end{aligned}$$

This verifies Condition (\mathcal{L}_0) in Spokoiny (2013) with $\delta(r) = v_1 \tau^{-2} + 16A_0^4 \tau^{-2} r^2$ and $D_0 = \Sigma^{1/2}$. We let (r, τ) satisfy $\tau \ge \max(2v_1^{1/2}, 8A_0^2 r)$, so that $\delta(r) \le 1/2$ in this range.

CONDITION (ED_2) : Define $\boldsymbol{\zeta}(\boldsymbol{\beta}) = L(\boldsymbol{\beta}) - \mathbb{E}L(\boldsymbol{\beta}), \ \boldsymbol{\beta} \in \mathbb{R}^d$. For every $\boldsymbol{u}, \boldsymbol{v} \in \mathbb{R}^d$, write $\boldsymbol{u}_1 = \boldsymbol{\Sigma}^{1/2} \boldsymbol{u} / \| \boldsymbol{\Sigma}^{1/2} \boldsymbol{u} \|_2$ and $\boldsymbol{v}_1 = \boldsymbol{\Sigma}^{1/2} \boldsymbol{v} / \| \boldsymbol{\Sigma}^{1/2} \boldsymbol{v} \|_2$. For any random variable X, we use $(\mathrm{Id} - \mathbb{E})X$ to denote its centered version $X - \mathbb{E}X$. Then, for any $\lambda \in \mathbb{R}$, it follows from the inequality $e^u \leq 1 + u + u^2 e^{u \vee 0}/2$ that

$$\begin{split} \mathbb{E} \exp\left\{ \lambda \sqrt{n} \frac{\boldsymbol{u}^{\mathrm{T}} \nabla^{2} \zeta(\boldsymbol{\beta}) \boldsymbol{v}}{\|\boldsymbol{\Sigma}^{1/2} \boldsymbol{u}\|_{2} \|\boldsymbol{\Sigma}^{1/2} \boldsymbol{v}\|_{2}} \right\} \\ &= \prod_{i=1}^{n} \mathbb{E} \exp\left\{ -\lambda n^{-1/2} (\mathrm{Id} - \mathbb{E}) \mathbf{1} \left(|y_{i} - \boldsymbol{x}_{i}^{\mathrm{T}} \boldsymbol{\beta}| \leq \tau \right) \widetilde{\boldsymbol{x}}_{i}^{\mathrm{T}} \boldsymbol{u}_{1} \widetilde{\boldsymbol{x}}_{i}^{\mathrm{T}} \boldsymbol{v}_{1} \right\} \\ &\leq \prod_{i=1}^{n} \left[1 + \frac{\lambda^{2}}{n} \mathbb{E} \left\{ (\widetilde{\boldsymbol{x}}_{i}^{\mathrm{T}} \boldsymbol{u}_{1})^{2} (\widetilde{\boldsymbol{x}}_{i}^{\mathrm{T}} \boldsymbol{v}_{1})^{2} e^{\frac{|\lambda|}{\sqrt{n}} (|\widetilde{\boldsymbol{x}}_{i}^{\mathrm{T}} \boldsymbol{u}_{1} \widetilde{\boldsymbol{x}}_{i}^{\mathrm{T}} \boldsymbol{v}_{1}| + \mathbb{E} |\widetilde{\boldsymbol{x}}_{i}^{\mathrm{T}} \boldsymbol{u}_{1} \widetilde{\boldsymbol{x}}_{i}^{\mathrm{T}} \boldsymbol{v}_{1}|) \right\} \\ &\quad + \frac{\lambda^{2}}{n} \mathbb{E} \left\{ e^{\frac{|\lambda|}{\sqrt{n}} (|\widetilde{\boldsymbol{x}}_{i}^{\mathrm{T}} \boldsymbol{u}_{1} \widetilde{\boldsymbol{x}}_{i}^{\mathrm{T}} \boldsymbol{v}_{1}| + \mathbb{E} |\widetilde{\boldsymbol{x}}_{i}^{\mathrm{T}} \boldsymbol{u}_{1} \widetilde{\boldsymbol{x}}_{i}^{\mathrm{T}} \boldsymbol{v}_{1}|) \right\} \right] \\ &\leq \prod_{i=1}^{n} \left[1 + \frac{\lambda^{2}}{n} e^{\frac{|\lambda|}{\sqrt{n}}} \mathbb{E} \left\{ (\widetilde{\boldsymbol{x}}_{i}^{\mathrm{T}} \boldsymbol{u}_{1})^{2} (\widetilde{\boldsymbol{x}}_{i}^{\mathrm{T}} \boldsymbol{v}_{1})^{2} e^{\frac{|\lambda|}{\sqrt{n}} |\widetilde{\boldsymbol{x}}_{i}^{\mathrm{T}} \boldsymbol{u}_{1} \widetilde{\boldsymbol{x}}_{i}^{\mathrm{T}} \boldsymbol{v}_{1}|} \right\} \\ &\quad + \frac{\lambda^{2}}{n} e^{\frac{|\lambda|}{\sqrt{n}}} \mathbb{E} \left\{ e^{\frac{|\lambda|}{\sqrt{n}} |\widetilde{\boldsymbol{x}}_{i}^{\mathrm{T}} \boldsymbol{u}_{1} \widetilde{\boldsymbol{x}}_{i}^{\mathrm{T}} \boldsymbol{v}_{1}|} \right\} \right]. \end{split}$$

In particular, for $\lambda \in \mathbb{R}$ satisfying $|\lambda| \leq c_0 \sqrt{n}$ with $c_0 > 0$ being a constant depending only on A_0 , using the inequality $1 + u \leq e^u$ we get

$$\sup_{\boldsymbol{u},\boldsymbol{v}\in\mathbb{R}^{d}}\mathbb{E}\exp\left\{\lambda\sqrt{n}\frac{\boldsymbol{u}^{\mathrm{T}}\nabla^{2}\zeta(\boldsymbol{\beta})\boldsymbol{v}}{\|\boldsymbol{\Sigma}^{1/2}\boldsymbol{u}\|_{2}\|\boldsymbol{\Sigma}^{1/2}\boldsymbol{v}\|_{2}}\right\}\leq\exp(\nu_{0}^{2}\lambda^{2}/2),$$

where $\nu_0 > 0$ is a constant depending only on A_0 . Therefore, Condition (ED_2) holds with $\omega = n^{-1/2}$ and $\mathbf{g}(r) = c_0 \sqrt{n}$.

Consequently, using Proposition 3.1 in Spokoiny (2013) with D_0 replaced by $\Sigma^{1/2}$ we derive that, for any $0 < t \leq (c_0^2/2)n - 2d$,

$$\sup_{\boldsymbol{\beta}\in\Theta_{0}(r)}\left\|\boldsymbol{\Sigma}^{1/2}(\boldsymbol{\beta}-\boldsymbol{\beta}^{*})+\boldsymbol{\Sigma}^{-1/2}\{\nabla L(\boldsymbol{\beta})-\nabla L(\boldsymbol{\beta}^{*})\}\right\|_{2}$$
$$\leq \left\{\delta(r)r+6\nu_{0}(4d+2t)^{1/2}n^{-1/2}r\right\}$$

with probability greater than $1 - e^{-t}$. Recall that $\widehat{\beta} \in \Theta_0(r_1)$ with probability greater than $1 - 9e^{-t}$, and $\nabla L(\widehat{\beta}) = \mathbf{0}$. Therefore, taking $r = r_1$ in the last display proves (3.7).

A.6 Proof of Theorem 3.5

We start with the proof of Lemma 3.1.

Proof of Lemma 3.1. Let $\mathbf{H}_{\tau} = \nabla^2 \mathcal{L}_{\tau}(\boldsymbol{\beta})$, where we suppress the dependence on $\boldsymbol{\beta}$. Then for any $(\boldsymbol{u}, \boldsymbol{\beta}) \in \mathcal{C}(k, \gamma, r)$, we have

$$\boldsymbol{u}^{\mathrm{T}} \mathbf{H}_{\tau} \boldsymbol{u} = \boldsymbol{u}^{\mathrm{T}} \left\{ \frac{1}{n} \sum_{i=1}^{n} \boldsymbol{x}_{i} \boldsymbol{x}_{i}^{\mathrm{T}} \mathbf{1} \left(|y_{i} - \boldsymbol{x}_{i}^{\mathrm{T}} \boldsymbol{\beta}| \leq \tau \right) \right\} \boldsymbol{u}$$

$$\geq \left\| \mathbf{S}_{n}^{1/2} \boldsymbol{u} \right\|_{2}^{2} - \frac{1}{n} \sum_{i=1}^{n} (\boldsymbol{x}_{i}^{\mathrm{T}} \boldsymbol{u})^{2} \mathbf{1} \left(|\boldsymbol{x}_{i}^{\mathrm{T}} (\boldsymbol{\beta} - \boldsymbol{\beta}^{*})| \geq \tau/2 \right) - \frac{1}{n} \sum_{i=1}^{n} (\boldsymbol{x}_{i}^{\mathrm{T}} \boldsymbol{u})^{2} \mathbf{1} \left(|\varepsilon_{i}| > \tau/2 \right)$$

$$\geq \left\| \mathbf{S}_{n}^{1/2} \boldsymbol{u} \right\|_{2}^{2} - \frac{2r}{\tau} \max_{1 \leq i \leq n} \| \boldsymbol{x}_{i} \|_{\infty} \| \mathbf{S}_{n}^{1/2} \boldsymbol{u} \|_{2}^{2} - \max_{1 \leq i \leq n} (\boldsymbol{x}_{i}^{\mathrm{T}} \boldsymbol{u})^{2} \frac{1}{n} \sum_{i=1}^{n} \mathbf{1} \left(|\varepsilon_{i}| > \tau/2 \right). \quad (A.13)$$

As $\|\boldsymbol{x}_i\|_{\infty} \leq 1$ for any $1 \leq i \leq n$, we have

$$\|\boldsymbol{x}_i^{\mathrm{T}}\boldsymbol{u}\| \le \|\boldsymbol{x}_i\|_{\infty} \|\boldsymbol{u}\|_1 \le (1+\gamma) \|\boldsymbol{x}_i\|_{\infty} \|\boldsymbol{u}_J\|_1 \le (1+\gamma)\sqrt{k}$$

Moreover, for any $t \ge 0$, applying Hoeffding's inequality implies that with probability at least $1 - e^{-t}$,

$$\frac{1}{n}\sum_{i=1}^{n} \mathbb{1}\left(|\varepsilon_i| > \tau/2\right) \le \left(\frac{2}{\tau}\right)^{1+\delta} \frac{1}{n}\sum_{i=1}^{n} v_{i,\delta} + \sqrt{\frac{t}{2n}} = \left(\frac{2}{\tau}\right)^{1+\delta} v_{\delta} + \sqrt{\frac{t}{2n}}.$$

Putting the above calculations together, we obtain

$$\boldsymbol{u}^{\mathrm{T}}\mathbf{H}_{\tau}\boldsymbol{u} \geq \|\mathbf{S}_{n}^{1/2}\boldsymbol{u}\|_{2}^{2} - 2\tau^{-1}r\|\mathbf{S}_{n}^{1/2}\boldsymbol{u}\|_{2}^{2} - k(1+\gamma)^{2} (2^{1+\delta}v_{\delta}\tau^{-1-\delta} + \sqrt{t/2}n^{-1/2}).$$

Consequently, as long as $\tau \geq 8r$, the following inequality

$$\boldsymbol{u}^{\mathrm{T}}\mathbf{H}_{\tau}\boldsymbol{u} \geq \frac{3}{4}\kappa_{l} - k(1+\gamma)^{2} \left(2^{1+\delta}v_{\delta}\tau^{-1-\delta} + \sqrt{t/2}\,n^{-1/2}\right) \geq \frac{1}{2}\kappa_{l},\tag{A.14}$$

holds uniformly over $(\boldsymbol{u},\boldsymbol{\beta}) \in \mathcal{C}(k,\gamma,r)$ with probability at least $1 - e^{-t}$, where the last inequality in (A.14) holds whenever $\tau \gtrsim (v_{\delta}k)^{1/(1+\delta)}$ and $n \gtrsim k^2 t$. On the other side, it can be easily shown that $\boldsymbol{u}^{\mathrm{T}} \mathbf{H}_{\tau} \boldsymbol{u} \leq \kappa_u$. This completes the proof of the lemma.

The following lemma is taken from Fan et al. (2017), showing that the solution $\hat{\beta}$ falls in a ℓ_1 -cone. It is critical for our analysis.

Lemma A.4 (ℓ_1 -cone Property). For any \mathcal{E} such that $\mathcal{S} \subseteq \mathcal{E}$, if $\|\nabla \mathcal{L}_{\tau}(\boldsymbol{\beta}^*)\|_{\infty} \leq \lambda/2$, we must have: $\|(\widehat{\boldsymbol{\beta}} - \boldsymbol{\beta}^*)_{\mathcal{E}^c}\|_1 \leq 3\|(\widehat{\boldsymbol{\beta}} - \boldsymbol{\beta}^*)_{\mathcal{E}}\|_1$.

We are ready to prove the main theorem of this section.

Proof of Theorem 3.5. It suffices to prove the statement for $\delta \in (0, 1]$. We follow the proof scheme of Lemma B.4 in Fan et al. (2017). We start by constructing an intermediate estimator $\hat{\beta}_{\eta} = \beta^* + \eta(\hat{\beta} - \beta^*)$ such that $\|\hat{\beta}_{\eta} - \beta^*\|_1 \leq r$ for some r > 0 to be specified. We take $\eta = 1$ if $\|\hat{\beta} - \beta^*\|_1 \leq r$, and choose $\eta \in (0, 1)$ so that $\|\hat{\beta}_{\eta} - \beta^*\|_1 = r$ otherwise. Lemma A.4 implies that $\hat{\beta}_{\eta}$ falls in a ℓ_1 -cone, and thus $\hat{\beta}_{\eta}$ is in the corresponding local ℓ_1 -cone:

$$\|(\widehat{\beta}_{\eta} - \beta^*)_{\mathcal{S}^c}\|_1 \le 3\|(\widehat{\beta}_{\eta} - \beta^*)_{\mathcal{S}}\|_1 \quad \text{and} \quad \|\widehat{\beta}_{\eta} - \beta^*\|_1 \le r.$$
(A.15)

Under Condition 3.5, it follows from Lemma 3.1 that with probability at least $1 - e^{-t}$,

$$\frac{\kappa_l}{2} \|\widehat{\boldsymbol{\beta}}_{\eta} - \boldsymbol{\beta}^*\|_2^2 \leq \left\langle \nabla \mathcal{L}_{\tau}(\widehat{\boldsymbol{\beta}}_{\eta}) - \nabla \mathcal{L}_{\tau}(\boldsymbol{\beta}^*), \widehat{\boldsymbol{\beta}}_{\eta} - \boldsymbol{\beta}^* \right\rangle$$

as long as $\tau \gtrsim (v_{\delta}k)^{1/(1+\delta)} \vee r$ and $n \gtrsim k^2 t$. Applying Lemma A.1 and following the same calculations as in Lemma B.4 of Fan et al. (2017), we obtain

$$\frac{\kappa_l}{2} \|\widehat{\boldsymbol{\beta}}_{\eta} - \boldsymbol{\beta}^*\|_2^2 \le \left\{\lambda\sqrt{s} + \|\nabla\mathcal{L}_{\tau}(\boldsymbol{\beta}^*)_{\mathcal{S}}\|_2\right\} \|(\widehat{\boldsymbol{\beta}}_{\eta} - \boldsymbol{\beta}^*)_{\mathcal{S}}\|_2,$$

which, combined with $\|\nabla \mathcal{L}_{\tau}(\boldsymbol{\beta}^*)_{\mathcal{S}}\|_{\infty} \leq \lambda/2$, implies that

$$\|\widehat{\boldsymbol{\beta}}_{\eta} - \boldsymbol{\beta}^*\|_2 \le 3\kappa_l^{-1}\lambda\sqrt{s}. \tag{A.16}$$

Inequalities in (A.15) imply that $\|\widehat{\beta}_{\eta} - \beta^*\|_1 \leq 4\|(\widehat{\beta}_{\eta} - \beta^*)_{\mathcal{S}}\|_1 \leq 4\sqrt{s}\|\widehat{\beta}_{\eta} - \beta^*\|_2 \leq 12\kappa_l^{-1}\lambda s < r$. By the construction of $\widehat{\beta}_{\eta}$, we obtain that $\widehat{\beta}_{\eta} = \widehat{\beta}$, and thus the desired result holds. It remains to bound the probability of the event $\{\|\nabla \mathcal{L}_{\tau}(\beta^*)_{\mathcal{S}}\|_{\infty} \leq \lambda/2\}$. Recall that the gradient of \mathcal{L}_{τ} at β^* can be written as $\nabla \mathcal{L}_{\tau}(\beta^*) = n^{-1} \sum_{i=1}^{n} \ell_{\tau}'(\varepsilon_i) x_i$. Following the same arguments as in the proof of Theorem 3.1 and taking $\tau = \tau_0 (n/t)^{1/(1+\delta)}$ for some $\tau_0 \geq \nu_{\delta}$, we obtain that $\mathbb{P}\{\|(\nabla \mathcal{L}_{\tau}(\beta^*))_{\mathcal{S}}\|_{\infty} \geq 2\tau n^{-1}t\} \leq 2se^{-t}$. This, together with (A.16), proves (3.9). Finally, taking $t = (1+A)\log d$ for any A > 0 yields $\mathbb{P}[\|\nabla \mathcal{L}_{\tau}(\beta^*)\|_{\infty} \geq 2\tau_0\{(1+A)(\log d)/n\}^{\delta/(1+\delta)}] \leq (2s+1)d^{-1-A}$. As implied by Condition 3.5 with k = 2s, we have $2s + 1 \leq d$ and thus (3.10) follows immediately.

A.7 Proof of Theorem 3.6

The proof of this theorem follows the similar argument to that of Theorem 3.2. It suffices to prove the result for $\delta \in (0, 1]$. Similar to the proof of Theorem 3.2, We start by defining a simple class of distributions for the response variable y as $\mathcal{P}_{c,\gamma} = \{\mathbb{P}_{c+1}, \mathbb{P}_{c-1}\}$, where

$$\mathbb{P}_{c}^{+}(\{0\}) = 1 - \gamma, \ \mathbb{P}_{c}^{+}(\{c\}) = \gamma, \ \text{and} \ \mathbb{P}_{c}^{-}(\{0\}) = 1 - \gamma, \ \mathbb{P}_{c}^{-}(\{-c\}) = \gamma$$

Here, we suppress the dependence of \mathbb{P}_c^+ and \mathbb{P}_c^- on γ for convenience. It follows that, for any $0 < \delta \leq 1$, the $(1 + \delta)$ -th absolute central moment v_{δ} of y with law either \mathbb{P}_c^+ or \mathbb{P}_c^- is

$$v_{\delta} = |c|^{1+\delta} \gamma (1-\gamma) \{ \gamma^{\delta} + (1-\gamma)^{\delta} \}.$$
(A.17)

We define the following s-sparse sign-ball \mathcal{U}_n as

$$\mathcal{U}_n = \left\{ \mathbf{u} : \mathbf{u} \in \{-1, 1\}^n \right\}.$$

By assumption, there exist $\mathbf{u} \in \mathcal{U}_n$ and \mathcal{A} with $|\mathcal{A}| = s$ such that $\|\mathbf{X}_{\mathcal{A}}^{\mathrm{T}}\mathbf{u}\|_{\min}/n \geq \alpha$. Take β_1^*, β_2^* supported on \mathcal{A} and $\mathbf{c} \in \mathbb{R}^n$ such that $\mathbf{c} = c\mathbf{u}$ for a $c > 0, \mathbf{X}\beta_1^* = \mathbf{c}\gamma$ and $\beta_2^* = -\beta_1^*$. Let \mathbb{P}^+ be the distribution of $\mathbf{y}_1 = \mathbf{X}\beta_1^* + \boldsymbol{\varepsilon}$ and \mathbb{P}_- that of $\mathbf{y}_2 = \mathbf{X}\beta_2^* + \boldsymbol{\varepsilon}$. Clearly, we have

$$\mathbb{E}(\varepsilon_i) = 0 \text{ and } \mathbb{E}(|\varepsilon_i|^{1+\delta}) = c^{1+\delta}\gamma(1-\gamma)\{\gamma^{\delta} + (1-\gamma)^{\delta}\}.$$

Let \mathcal{A} be the support of β_1^* . Then, we have

$$(\boldsymbol{\beta}_1^*)_{\mathcal{A}} = c\gamma \left(\frac{1}{n} \mathbf{X}_{\mathcal{A}}^{\mathrm{T}} \mathbf{X}_{\mathcal{A}}\right)^{-1} \frac{1}{n} \mathbf{X}_{\mathcal{A}}^{\mathrm{T}} \mathbf{u}, \text{ and}$$
$$\|\boldsymbol{\beta}_1^*\|_2 \ge c\gamma \sqrt{s} \|\mathbf{X}_{\mathcal{A}}^{\mathrm{T}} \mathbf{u}/n\|_{\min}/\kappa_u \ge c\gamma \sqrt{s} \alpha/\kappa_u.$$

Let $\widehat{\beta}_k(\boldsymbol{y}_k)$ be any s-sparse estimator. With the above setup, we have

$$\max \left\{ \mathbb{P}(\|\widehat{\beta}_{1} - \beta_{1}^{*}\|_{2} \geq c\gamma\sqrt{s\alpha/\kappa_{u}}), \mathbb{P}(\|\widehat{\beta}_{2} - \beta_{2}^{*}\|_{2} \geq c\gamma\sqrt{s\alpha/\kappa_{u}}) \right\}$$

$$\geq \frac{1}{2}\mathbb{P}(\|\widehat{\beta}_{1} - \beta_{1}^{*}\|_{2}^{2} \geq c\gamma\sqrt{s\alpha/\kappa_{u}} \text{ or } \|\widehat{\beta}_{2} - \beta_{2}^{*}\|_{2} \geq c\gamma\sqrt{s\alpha/\kappa_{u}})$$

$$\geq \frac{1}{2}\mathbb{P}(\widehat{\beta}_{1} = \widehat{\beta}_{2}) \geq \frac{1}{2}\mathbb{P}(\boldsymbol{y}_{1} = \boldsymbol{y}_{2} = \boldsymbol{0})$$
(A.18)

where we suppress the dependence of $\hat{\beta}_k$ on y_k for simplicity. For the last quantity in the displayed inequality above, taking $\gamma = \log\{1/(2t)\}/(2n)$ with $t \ge e^{-n}/2$, we obtain $1 - \gamma \ge 1/2$ and

$$\mathbb{P}(\boldsymbol{y}_1 = \boldsymbol{y}_2 = \boldsymbol{0}) = (1 - \gamma)^n \ge \left\{ \exp\left(\frac{-\gamma}{1 - \gamma}\right) \right\}^n \ge 2t.$$

Using the fact that $c\gamma \geq v_{\delta}^{1/(1+\delta)}(\gamma/2)^{\delta/(1+\delta)}$, this further implies

$$\mathbb{P}\left[\left\|\widehat{\beta}_{1}-\beta_{1}^{*}\right\|_{2} \geq v_{\delta}^{1/(1+\delta)}\alpha\sqrt{d}/\kappa_{u}\left\{\frac{\log\{1/(2t)\}}{2n}\right\}^{\delta/(1+\delta)}\right]$$
$$\bigvee \mathbb{P}\left[\left\|\widehat{\beta}_{2}-\beta_{2}^{*}\right\|_{2} \geq v_{\delta}^{1/(1+\delta)}\alpha\sqrt{d}/\kappa_{u}\left\{\frac{\log\{1/(2t)\}}{2n}\right\}^{\delta/(1+\delta)}\right] \geq t.$$

Now since $\mathcal{P}_{c,\gamma} \subseteq \mathcal{P}_{\delta}^{v_{\delta}}$, taking $t = 2^{-1}d^{-A}$ implies the result for the case where $\delta \in (0, 1]$. When $\delta > 1$, the second moment exists. Thus using $v_1 < \infty$ completes the proof.

References

- BELLONI, A. and CHERNOZHUKOV, V. (2011). ℓ_1 -penalized quantile regression in highdimensional sparse models. Ann. Statist. **39** 82–130.
- BICKEL, P. J., RITOV, Y. and TSYBAKOV, A. B. (2009). Simultaneous analysis of Lasso and Dantzig selector. Ann. Statist. **37** 1705–1732.
- BROWNLEES, C., JOLY, E. and LUGOSI, G. (2015). Empirical risk minimization for heavy-tailed losses. Ann. Statist. 43 2507–2536.
- BÜHLMANN, P. and VAN DE GEER, S. (2011). Statistics for High-Dimensional Data: Methods, Theory and Applications. Springer, Heidelberg.
- CATONI, O. (2012). Challenging the empirical mean and empirical variance: A deviation study. Ann. Inst. Henri Poincaré Probab. Stat. 48 1148–1185.
- CATONI, O. (2016). PAC-Bayesian bounds for the Gram matrix and least squares regression with a random design. Preprint. Available at arXiv:1603.05229.
- DELAIGLE, A., HALL, P. and JIN, J. (2011). Robustness and accuracy of methods for high dimensional data analysis based on Student's t-statistic. J. R. Stat. Soc. Ser. B. Stat. Methodol. 73 283–301.
- DEVROYE, L., LERASLE, M., LUGOSI, G. and OLIVEIRA, R. I. (2016). Sub-Gaussian mean estimators. Ann. Statist. 44 2695–2725.
- EFRON, B., HASTIE, T., JOHNSTONE, I. and TIBSHIRANI, R. (2004). Least angle regression. Ann. Statist. **32** 407–499.
- EKLUND, A., NICHOLS, T. and KNUTSSON, H. (2016). Cluster failure: Why fMRI inferences for spatial extent have inflated false-positive rates. *Proc. Natn. Acad. Sci.* USA 113 7900–7905.
- FAN, J., LI, Q. and WANG, Y. (2017). Estimation of high dimensional mean regression in the absence of symmetry and light tail assumptions. J. R. Stat. Soc. Ser. B. Stat. Methodol. 79 247–265.
- FAN, J. and LI, R. (2001). Variable selection via nonconcave penalized likelihood and its oracle properties. J. Amer. Statist. Assoc. 96 1348–1360.
- FAN, J., LIU, H., SUN, Q. and ZHANG, T. (2017). I-LAMM for sparse learning: Simultaneous control of algorithmic complexity and statistical error. Ann. Statist. To appear. Available at arXiv:1507.01037.
- GIULINI, I. (2016). Robust principal component analysis in Hilbert spaces. Preprint. Available at arXiv:1606.00187.
- HASTIE, T., TIBSHIRANI, R. and WAINWRIGHT, M. J. (2015). *Statistical Learning with Sparsity: The Lasso and Generalizations.* CRC Press.
- HE, X. and SHAO, Q.-M. (1996). A general Bahadur representation of *M*-estimators and its application to linear regression with nonstochastic designs. *Ann. Statist.* **24** 2608–2630.
- HE, X. and SHAO, Q.-M. (2000). On parameters of increasing dimensions. J. Multivariate Anal. 73 120–135.

- HUBER, P. J. (1964). Robust estimation of a location parameter. Ann. Math. Statist. 35 73–101.
- HUBER, P. J. (1973). Robust regression: Asymptotics, conjectures and Monte Carlo. Ann. Statist. 1 799–821.
- LOH, P. and WAINWRIGHT, M. J. (2015). Regularized *M*-estimators with nonconvexity: Statistical and algorithmic theory for local optima. *J. Mach. Learn. Res.* **16** 559–616.
- MAMMEN, E. (1989). Asymptotics with increasing dimension for robust regression with applications to the bootstrap. Ann. Statist. 17 382–400.
- MINSKER, S. (2016). Sub-Gaussian estimators of the mean of a random matrix with heavy-tailed entries. Preprint. Available at arXiv:1605.07129.
- LEPSKI, O. V. (1991). Asymptotically minimax adaptive estimation. I. Upper bounds. Optimally adaptive estimates. *Theory Probab. Appl.* **36** 682–697.
- PORTNOY, S. (1985). Asymptotic behavior of M estimators of p regression parameters when p^2/n is large; II. Normal approximation. Ann. Statist. 13 1403–1417.
- SPOKOINY, V. (2012). Parametric estimation. Finite sample theory. Ann. Statist. 40 2877–2909.
- SPOKOINY, V. (2013). Bernstein–von Mises theorem for growing parameter dimension. Preprint. Available at arXiv:1302.3430.
- SUN, Q., ZHOU, W.-X. and FAN, J. (2017). Supplement to "Adaptive Huber regression: Optimality and phase transition."
- TIBSHIRANI, R. (1996). Regression shrinkage and selection via the lasso. J. R. Stat. Soc. Ser. B. Stat. Methodol. 58 267–288.
- VERSHYNIN, R. (2012). Introduction to the nonasymptotic analysis of random matrices. In *Compressed Sensing* 210–268. Cambridge University Press, Cambridge.
- WAINWRIGHT, M. J. (2009). Sharp thresholds for high-dimensional and noisy sparsity recovery using ℓ_1 -constrained quadratic programming (lasso). *IEEE Trans. Inform.* Theory 55 2183–2202.
- WANG, L., PENG, B. and LI, R. (2015). A high-dimensional nonparametric multivariate test for mean vector. J. Amer. Statist. Assoc. 110 1658–1669.
- YOHAI, V. J. and MARONNA, R. A. (1979). Asymptotic behavior of *M*-estimators for the linear model. Ann. Statist. 7 258–268.
- ZHENG, Q., PENG, L. and HE, X. (2015). Globally adaptive quantile regression with ultra-high dimensional data. Ann. Statist. 43 2225–2258.
- ZHOU, W.-X., BOSE, K., FAN, J. and LIU, H. (2016). A new perspective on robust M-estimation: Finite sample theory and applications to dependence-adjusted multiple testing. Preprint.