Hybrid Reward Architecture for Reinforcement Learning

Harm van Seijen¹

harm.vanseijen@microsoft.com

mehdi.fatemi@microsoft.com

Mehdi Fatemi¹

Joshua Romoff¹²

joshua.romoff@mail.mcgill.ca

Romain Laroche¹

romain.laroche@microsoft.com

Tavian Barnes¹

tavian.barnes@microsoft.com

Jeffrey Tsang¹

tsang.jeffrey@microsoft.com

¹Microsoft Maluuba, Montreal, Canada ²McGill University, Montreal, Canada

Abstract

One of the main challenges in reinforcement learning (RL) is generalisation. In typical deep RL methods this is achieved by approximating the optimal value function with a low-dimensional representation using a deep network. While this approach works well in many domains, in domains where the optimal value function cannot easily be reduced to a low-dimensional representation, learning can be very slow and unstable. This paper contributes towards tackling such challenging domains, by proposing a new method, called Hybrid Reward Architecture (HRA). HRA takes as input a decomposed reward function and learns a separate value function for each component reward function. Because each component typically only depends on a subset of all features, the corresponding value function can be approximated more easily by a low-dimensional representation, enabling more effective learning. We demonstrate HRA on a toy-problem and the Atari game Ms. Pac-Man, where HRA achieves above-human performance.

Introduction

In reinforcement learning (RL) (Sutton & Barto, 1998; Szepesvári, 2009), the goal is to find a behaviour policy that maximises the return—the discounted sum of rewards received over time—in a data-driven way. One of the main challenges of RL is to scale methods such that they can be applied to large, real-world problems. Because the state-space of such problems is typically massive, strong generalisation is required to learn a good policy efficiently.

Mnih et al. (2015) achieved a big breakthrough in this area: by combining standard RL techniques with deep neural networks, they achieved above-human performance on a large number of Atari 2600 games, by learning a policy from pixels. The generalisation properties of their Deep Q-Networks (DQN) method is achieved by approximating the optimal value function. A value function plays an important role in RL, because it predicts the expected return, conditioned on a state or state-action pair. Once the optimal value function is known, an optimal policy can be derived by acting greedily with respect to it. By modelling the current estimate of the optimal value function with a deep neural network, DQN carries out a strong generalisation on the value function, and hence on the policy.

The generalisation behaviour of DQN is achieved by regularisation on the model for the optimal value function. However, if the optimal value function is very complex, then learning an accurate low-dimensional representation can be challenging or even impossible. Therefore, when the optimal value function cannot easily be reduced to a low-dimensional representation, we argue to apply a complementary form of regularisation on the target side. Specifically, we propose to replace the optimal value function as target for training with an alternative value function that is easier to learn, but still yields a reasonable—but generally not optimal—policy, when acting greedily with respect to it.

The key observation behind regularisation on the target function is that two very different value functions can result in the same policy when an agent acts greedily with respect to them. At the same time, some value functions are much easier to learn than others. Intrinsic motivation (Stout et al., 2005; Schmidhuber, 2010) uses this observation to improve learning in sparse-reward domains, by adding a domain-specific intrinsic reward signal to the reward coming from the environment. When the intrinsic reward function is potential-based, optimality of the resulting policy is maintained (Ng et al., 1999). In our case, we aim for simpler value functions that are easier to represent with a low-dimensional representation.

Our main strategy for constructing an easy-to-learn value function is to decompose the reward function of the environment into n different reward functions. Each of them is assigned a separate reinforcement-learning agent. Similar to the Horde architecture (Sutton et al., 2011), all these agents can learn in parallel on the same sample sequence by using off-policy learning. Each agent gives its action-values of the current state to an aggregator, which combines them into a single value for each action. The current action is selected based on these aggregated values.

We test our approach on two domains: a toy-problem, where an agent has to eat 5 randomly located fruits, and Ms. Pac-Man, one of the hard games from the ALE benchmark set (Bellemare et al., 2013).

2 Related Work

Our HRA method builds upon the Horde architecture (Sutton et al., 2011). The Horde architecture consists of a large number of 'demons' that learn in parallel via off-policy learning. Each demon trains a separate general value function (GVF) based on its own policy and *pseudo-reward* function. A pseudo-reward can be any feature-based signal that encodes useful information. The Horde architecture is focused on building up general knowledge about the world, encoded via a large number of GVFs. HRA focusses on training separate components of the environment-reward function, in order to more efficiently learn a control policy. UVFA (Schaul et al., 2015) builds on Horde as well, but extends it along a different direction. UVFA enables generalization across different tasks/goals. It does not address how to solve a single, complex task, which is the focus of HRA.

Learning with respect to multiple reward functions is also a topic of multi-objective learning (Roijers et al., 2013). So alternatively, HRA can be viewed as applying multi-objective learning in order to more efficiently learn a policy for a single reward function.

Reward function decomposition has been studied among others by Russell & Zimdar (2003) and Sprague & Ballard (2003). This earlier work focusses on strategies that achieve optimal behavior. Our work is aimed at improving learning-efficiency by using simpler value functions and relaxing optimality requirements.

There are also similarities between HRA and UNREAL (Jaderberg et al., 2017). Notably, both solve multiple smaller problems in order to tackle one hard problem. However, the two architectures are different in their workings, as well as the type of challenge they address. UNREAL is a technique that boosts representation learning in difficult scenarios. It does so by using auxiliary tasks to help train the lower-level layers of a deep neural network. An example of such a challenging representation-learning scenario is learning to navigate in the 3D Labyrinth domain. On Atari games, the reported performance gain of UNREAL is minimal, suggesting that the standard deep RL architecture is sufficiently powerful to extract the relevant representation. By contrast, the HRA architecture breaks down a task into smaller pieces. HRA's multiple smaller tasks are not unsupervised; they are tasks that are directly relevant to the main task. Furthermore, whereas UNREAL is inherently a deep RL technique, HRA is agnostic to the type of function approximation used. It can be combined with deep

neural networks, but it also works with exact, tabular representations. HRA is useful for domains where having a high-quality representation is not sufficient to solve the task efficiently.

Diuk's object-oriented approach (Diuk et al., 2008) was one of the first methods to show efficient learning in video games. This approach exploits domain knowledge related to the transition dynamic to efficiently learn a compact transition model, which can then be used to find a solution using dynamic-programming techniques. This inherently model-based approach has the drawback that while it efficiently learns a very compact model of the transition dynamics, it does not reduce the state-space of the problem. Hence, it does not address the main challenge of Ms. Pac-Man: its huge state-space, which is even for DP methods intractable (Diuk applied his method to an Atari game with only 6 objects, whereas Ms. Pac-Man has over 150 objects).

Finally, HRA relates to options (Sutton et al., 1999; Bacon et al., 2017), and more generally hierarchical learning (Barto & Mahadevan, 2003; Kulkarni et al., 2016). Options are temporally-extended actions that, like HRA's heads, can be trained in parallel based on their own (intrinsic) reward functions. However, once an option has been trained, the role of its intrinsic reward function is over. A higher-level agent that uses an option sees it as just another action and evaluates it using its own reward function. This can yield great speed-ups in learning and help substantially with better exploration, but they do not directly make the value function of the higher-level agent less complex. The heads of HRA represent values, trained with components of the environment reward. Even after training, these values stay relevant, because the aggregator uses them to select its action.

Model 3

Consider a Markov Decision Process $\langle \mathcal{S}, \mathcal{A}, P, R_{env}, \gamma \rangle$, which models an agent interacting with an environment at discrete time steps t. It has a state set \mathcal{S} , action set \mathcal{A} , environment reward function $R_{env}: \mathcal{S} \times \mathcal{A} \times \mathcal{S} \to \mathbb{R}$, and transition probability function $P: \mathcal{S} \times \mathcal{A} \times \mathcal{S} \to [0,1]$. At time step t, the agent observes state $s_t \in \mathcal{S}$ and takes action $a_t \in \mathcal{A}$. The agent observes the next state s_{t+1} , drawn from the transition probability distribution $P(s_t, a_t, \cdot)$, and a reward $r_t = R_{env}(s_t, a_t, s_{t+1})$. The behaviour is defined by a policy $\pi: \mathcal{S} \times \mathcal{A} \to [0,1]$, which represents the selection probabilities over actions. The goal of an agent is to find a policy that maximises the expectation of the return, which is the discounted sum of rewards: $G_t := \sum_{i=0}^{\infty} \gamma^i r_{t+i}$, where the discount factor $\gamma \in [0,1]$ controls the importance of immediate rewards versus future rewards. Each policy π has a corresponding action-value function that gives the expected return conditioned on the state and action, when acting according to that policy:

$$Q^{\pi}(s,a) = \mathbb{E}[G_t|s_t = s, a_t = a, \pi] \tag{1}$$

The optimal policy π^* can be found by iteratively improving an estimate of the optimal action-value function $Q^*(s,a) := \max_{\pi} Q^{\pi}(s,a)$, using sample-based updates. Once Q^* is sufficiently accurate approximated, acting greedy with respect to it yields the optimal policy.

3.1 Hybrid Reward Architecture

The Q-value function is commonly estimated using a function approximator with weight vector θ : $Q(s, a; \theta)$. DQN uses a deep neural network as function approximator and iteratively improves an estimate of Q^* by minimising the sequence of loss functions:

$$\mathcal{L}_i(\theta_i) = \mathbb{E}_{s,a,r,s'}[(y_i^{DQN} - Q(s,a;\theta_i))^2], \tag{2}$$

$$\mathcal{L}_{i}(\theta_{i}) = \mathbb{E}_{s,a,r,s'}[(y_{i}^{DQN} - Q(s,a;\theta_{i}))^{2}], \qquad (2)$$
with
$$y_{i}^{DQN} = r + \gamma \max_{a'} Q(s',a';\theta_{i-1}), \qquad (3)$$

The weight vector from the previous iteration, θ_{i-1} , is encoded using a separate target network.

We refer to the Q-value function that minimises the loss function(s) as the training target. We will call a training target *consistent*, if acting greedily with respect to it results in a policy that is optimal under the reward function of the environment; we call a training target *semi-consistent*, if acting greedily with respect to it results in a good policy-but not an optimal one-under the reward function of the environment. For (2), the training target is Q_{env}^* , the optimal action-value function under R_{env} , which is the default consistent training target.

That a training target is consistent says nothing about how easy it is to learn that target. For example, if R_{env} is sparse, the default learning objective can be very hard to learn. In this case, adding a

potential-based additional reward signal to R_{env} can yield an alternative consistent learning objective that is easier to learn. But a sparse environment reward is not the only reason a training target can be hard to learn. We aim to find an alternative training target for domains where the default training target Q_{env}^* is hard to learn, due to the function being high-dimensional and hard to generalise for. Our approach is based on a decomposition of the reward function.

We propose to decompose the reward function R_{env} into n reward functions:

$$R_{env}(s, a, s') = \sum_{k=1}^{n} R_k(s, a, s'),$$
 for all $s, a, s',$ (4)

and to train a separate reinforcement-learning agent on each of these reward functions. There are infinitely many different decompositions of a reward function possible, but to achieve value functions that are easy to learn, the decomposition should be such that each reward function is mainly affected by only a small number of state variables.

Because each agent k has its own reward function, it has also its own Q-value function, Q_k . In general, different agents can share multiple lower-level layers of a deep Q-network. Hence, we will use a single vector θ to describe the combined weights of the agents. We refer to the combined network that represents all Q-value functions as the Hybrid Reward Architecture (HRA) (see Figure 1). Action selection for HRA is based on the sum of the agent's Q-value functions, which we call Q_{HRA} :

$$Q_{\text{HRA}}(s, a; \theta) := \sum_{k=1}^{n} Q_k(s, a; \theta), \quad \text{for all } s, a.$$
 (5)

The collection of agents can be viewed alternatively as a single agent with multiple *heads*, with each head producing the action-values of the current state under a different reward function.

The sequence of loss function associated with HRA is:

$$\mathcal{L}_i(\theta_i) = \mathbb{E}_{s,a,r,s'} \left[\sum_{k=1}^n (y_{k,i} - Q_k(s,a;\theta_i))^2 \right], \tag{6}$$

with
$$y_{k,i} = R_k(s, a, s') + \gamma \max_{a'} Q_k(s', a'; \theta_{i-1})$$
. (7)

By minimising these loss functions, the different heads of HRA approximate the optimal action-value functions under the different reward functions: Q_1^*, \ldots, Q_n^* . Furthermore, Q_{HRA} approximates Q_{HRA}^* , defined as:

$$Q^*_{\operatorname{HRA}}(s,a) := \sum_{k=1}^n Q^*_k(s,a) \qquad \text{for all } s,a\,.$$

Note that $Q_{\rm HRA}^*$ is different from Q_{env}^* and generally not consistent.

An alternative training target is one that results from evaluating the uniformly random policy v under each component reward function: $Q^v_{\text{HRA}}(s,a) := \sum_{k=1}^n Q^v_k(s,a)$. Q^v_{HRA} is equal to Q^v_{env} , the




Figure 1: Illustration of Hybrid Reward Architecture.

Q-values of the random policy under R_{env} , as shown below:

$$\begin{split} Q^{\upsilon}_{env}(s,a) &= \mathbb{E}\left[\sum_{i=0}^{\infty} \gamma^{i} R_{env}(s_{t+i},a_{t+i},s_{t+1+i}) | s_{t} = s, a_{t} = a, \upsilon\right]\,, \\ &= \mathbb{E}\left[\sum_{i=0}^{\infty} \gamma^{i} \sum_{k=1}^{n} R_{k}(s_{t+i},a_{t+i},s_{t+1+i}) | s_{t} = s, a_{t} = a, \upsilon\right]\,, \\ &= \sum_{k=1}^{n} \mathbb{E}\left[\sum_{i=0}^{\infty} \gamma^{i} R_{k}(s_{t+i},a_{t+i},s_{t+1+i}) | s_{t} = s, a_{t} = a, \upsilon\right]\,, \\ &= \sum_{k=1}^{n} Q^{\upsilon}_{k}(s,a) := Q^{\upsilon}_{\text{HRA}}(s,a)\,. \end{split}$$

This training target can be learned using the expected Sarsa update rule (van Seijen et al., 2009), by replacing (7), with

$$y_{k,i} = R_k(s, a, s') + \gamma \sum_{a' \in \mathcal{A}} \frac{1}{|\mathcal{A}|} Q_k(s', a'; \theta_{i-1}).$$
 (8)

Acting greedily with respect to the Q-values of a random policy might appear to yield a policy that is just slightly better than random, but, surpringly, we found that for many navigation-based domains $Q_{\text{HRA}}^{\upsilon}$ acts as a semi-consistent training target.

3.2 Improving Performance further by using high-level domain knowledge.

In its basic setting, the only domain knowledge applied to HRA is in the form of the decomposed reward function. However, one of the strengths of HRA is that it can easily exploit more domain knowledge, if available. Domain knowledge can be exploited in one of the following ways:

- 1. **Removing irrelevant features.** Features that do not affect the received reward in any way (directly or indirectly) only add noise to the learning process and can be removed.
- 2. **Identifying terminal states.** Terminal states are states from which no further reward can be received; they have by definition a value of 0. Using this knowledge, HRA can refrain from approximating this value by the value network, such that the weights can be fully used to represent the non-terminal states.
- 3. **Using pseudo-reward functions.** Instead of updating a head of HRA using a component of the environment reward, it can be updated using a pseudo-reward. In this scenario, a set of GVFs is trained in parallel using pseudo-rewards.

While these approaches are not specific to HRA, HRA can exploit domain knowledge to a much great extend, because it can apply these approaches to each head individually. We show this empirically in Section 4.1.

4 Experiments

4.1 Fruit Collection task

In our first domain, we consider an agent that has to collect fruits as quickly as possible in a 10×10 grid. There are 10 possible fruit locations, spread out across the grid. For each episode, a fruit is randomly placed on 5 of those 10 locations. The agent starts at a random position. The reward is +1 if a fruit gets eaten and 0 otherwise. An episode ends after all 5 fruits have been eaten or after 300 steps, whichever comes first.

We compare the performance of DQN with HRA using the same network. For HRA, we decompose the reward function into 10 different reward functions, one per possible fruit location. The network consists of a binary input layer of length 110, encoding the agent's position and whether there is

¹The code for this experiment can be found at: https://github.com/Maluuba/hra

a fruit on each location. This is followed by a fully connected hidden layer of length 250. This layer is connected to 10 heads consisting of 4 linear nodes each, representing the action-values of the 4 actions under the different reward functions. Finally, the mean of all nodes across heads is computed using a final linear layer of length 4 that connects the output of corresponding nodes in each head. This layer has fixed weights with value 1 (i.e., it implements Equation 5). The difference between HRA and DQN is that DQN updates the network from the fourth layer using loss function (2), whereas HRA updates the network from the third layer using loss function (6).

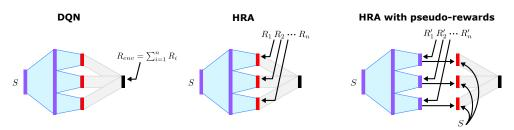


Figure 2: The different network architectures used.

Besides the full network, we test using different levels of domain knowledge, as outlined in Section 3.2: 1) removing the irrelevant features for each head (providing only the position of the agent + the corresponding fruit feature); 2) the above plus identifying terminal states; 3) the above plus using pseudo rewards for learning GVFs to go to each of the 10 locations (instead of learning a value function associated to the fruit at each location). The advantage is that these GVFs can be trained even if there is no fruit at a location. The head for a particular location copies the Q-values of the corresponding GVF if the location currently contains a fruit, or outputs 0s otherwise. We refer to these as HRA+1, HRA+2 and HRA+3, respectively. For DQN, we also tested a version that was applied to the same network as HRA+1; we refer to this version as DQN+1.

Training samples are generated by a random policy; the training process is tracked by evaluating the greedy policy with respect to the learned value function after every episode. For HRA, we performed experiments with $Q^*_{\rm HRA}$ as training target (using Equation 7), as well as $Q^v_{\rm HRA}$ (using Equation 8). Similarly, for DQN we used the default training target, Q^*_{env} , as well as Q^v_{env} . We optimised the step-size and the discount factor for each method separately.

The results are shown in Figure 3 for the best settings of each method. For DQN, using Q^*_{env} as training target resulted in the best performance, while for HRA, using Q^v_{HRA} resulted in the best performance. Overall, HRA shows a clear performance boost over DQN, even though the network is identical. Furthermore, adding different forms of domain knowledge causes further large improvements. Whereas using a network structure enhanced by domain knowledge improves performance of HRA, using that same network for DQN results in a decrease in performance. The big

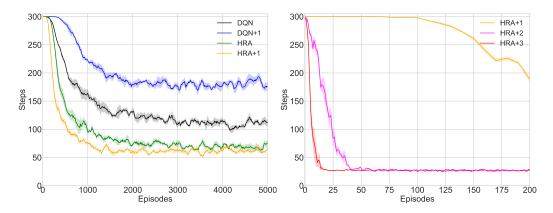


Figure 3: Results on the fruit collection domain, in which an agent has to eat 5 randomly placed fruits. An episode ends after all 5 fruits are eaten or after 300 steps, whichever comes first.

boost in performance that occurs when the the terminal states are identified is due to the representation becoming a one-hot vector. Hence, we removed the hidden layer and directly fed this one-hot vector into the different heads. Because the heads are linear, this representation reduces to an exact, tabular representation. For the tabular representation, we used the same step-size as the optimal step-size for the deep network version.

4.2 ATARI game: Ms. Pac-Man

Our second domain is the Atari 2600 game Ms. Pac-Man (see Figure 4). Points are obtained by eating pellets, while avoiding ghosts (contact with one causes Ms. Pac-Man to lose a life). Eating one of the special power pellets turns the ghosts blue for a small duration, allowing them to be eaten for extra points. Bonus fruits can be eaten for further points, twice per level. When all pellets have been eaten, a new level is started. There are a total of 4 different maps and 7 different fruit types, each with a different point value. We provide full details on the domain in the supplementary material.



Figure 4: The game Ms. Pac-Man.

Baselines. While our version of Ms. Pac-Man is the same as used in literature, we use different preprocessing. Hence, to test the effect of our preprocessing, we implement the A3C method (Mnih et al., 2016) and run it with our preprocessing. We refer to the version with our preprocessing as 'A3C(channels)', the version with the standard preprocessing 'A3C(pixels)', and A3C's score reported in literature 'A3C(reported)'.

Preprocessing. Each frame from ALE is 210×160 pixels. We cut the bottom part and the top part of the screen to end up with 160×160 pixels. From this, we extract the position of the different objects and create for each object a separate input channel, encoding its location with an accuracy of 4 pixels. This results in 11 binary channels of size 40×40 . Specifically, there is a channel for Ms. Pac-Man, each of the four ghosts, each of the four blue ghosts (these are treated as different objects), the fruit plus one channel with all the pellets (including power pellets). For A3C, we combine the 4 channels of the ghosts into a single channel, to allow it to generalise better across ghosts. We do the same with the 4 channels of the blue ghosts. Instead of giving the history of the last 4 frames as done in literature, we give the orientation of Ms. Pac-Man as a 1-hot vector of length 4 (representing the 4 compass directions).

HRA architecture. The environment reward signal corresponds with the points scored in the game. Before decomposing the reward function, we perform reward shaping by adding a negative reward of -1000 for contact with a ghost (which causes Ms. Pac-Man to lose a life). After this, the reward is decomposed in a way that each object in the game (pellet/fruit/ghost/blue ghost) has its own reward function. Hence, there is a separate RL agent associated with each object in the game that estimates a Q-value function of its corresponding reward function.

To estimate each component reward function, we use the three forms of domain knowledge discussed in Section 3.2. HRA uses GVFs that learn pseudo Q-values (with values in the range [0, 1]) for getting to a particular location on the map (separate GVFs are learnt for each of the four maps). In contrast to the fruit collection task (Section 4.1), HRA learns part of its representation during training: it starts off with 0 GVFs and 0 heads for the pellets. By wandering around the maze, it discovers new map locations it can reach, resulting in new GVFs being created. Whenever the agent finds a pellet at a new location it creates a new head corresponding to the pellet.

The Q-values for an object (pellet/fruit/ghost/blue ghost) are set to the pseudo Q-values of the GVF corresponding with the object's location (i.e., moving objects use a different GVF each time), multiplied with a weight that is set equal to the reward received when the object is eaten. If an object is not on the screen, all its Q-values are 0.

We test two aggregator types. The first one is a linear one that sums the Q-values of all heads (see Equation 5). For the second one, we take the sum of all the heads that produce points, and normalise

the resulting Q-values; then, we add the sum of the Q-values of the heads of the regular ghosts, multiplied with a weight vector.

For exploration, we test two complementary types of exploration. Each type adds an extra exploration head to the architecture. The first type, which we call *diversification*, produces random *Q*-values, drawn from a uniform distribution over [0, 20]. We find that it is only necessary during the first 50 steps, to ensure starting each episode randomly. The second type, which we call *count-based*, adds a bonus for state-action pairs that have not been explored a lot. It is inspired by upper confidence bounds (Auer et al., 2002). Full details can be found in the supplementary material.

For our final experiment, we implement a special head inspired by *executive-memory* literature (Fuster, 2003; Gluck et al., 2013). When a human game player reaches the maximum of his cognitive and physical ability, he starts to look for favourable situations or even glitches and memorises them. This cognitive process is indeed memorising a sequence of actions (also called habit), and is not necessarily optimal. Our executive-memory head records every sequence of actions that led to pass a level without any kill. Then, when facing the same level, the head gives a very high value to the recorded action, in order to force the aggregator's selection. Note that our simplified version of executive memory does not generalise.

Evaluation metrics. There are two different evaluation methods used across literature which result in very different scores. Because ALE is ultimately a deterministic environment (it implements pseudo-randomness using a random number generator that always starts with the same seed), both evaluation metrics aim to create randomness in the evaluation in order to rate methods with more generalising behaviour higher. The first metric introduces a mild form of randomness by taking a random number of no-op actions before control is handed over to the learning algorithm. In the case of Ms. Pac-Man, however, the game starts with a certain inactive period that exceeds the maximum number of no-op steps, resulting in the game having a fixed start after all. The second metric selects random starting points along a human trajectory and results in much stronger randomness, and does result in the intended random start evaluation. We refer to these metrics as 'fixed start' and 'random start'.

Results. Figure 5 shows the training curves; Table 1 shows the final score after training. The best reported fixed start score comes from STRAW (Vezhnevets et al., 2016); the best reported random start score comes from the Dueling network architecture (Wang et al., 2016). The human fixed start score comes from Mnih et al. (2015); the human random start score comes from Nair et al. (2015). We train A3C for 800 million frames. Because HRA learns fast, we train it only for 5,000 episodes, corresponding with about 150 million frames (note that better policies

	fixed	random
method	start	start
best reported	6,673	2,251
human	15,693	15,375
A3C (reported)	_	654
A3C (pixels)	2,168	626
A3C (channels)	2,423	589

HRA

25,304

23,770

Table 1: Final scores.

result in more frames per episode). We tried a few different settings for HRA: with/without normalisation and with/without each type of exploration. The score shown for HRA uses the best combination: with normalisation and with both exploration types. All combinations achieved over 10,000 points in training, except the combination with no exploration at all, which—not surprisingly—performed very poorly. With the best combination, HRA not only outperforms the state-of-the-art on both metrics, it also significantly outperforms the human score, convincingly demonstrating the strength of HRA.

Comparing A3C(pixels) and A3C(channels) in Table 1 reveals a surprising result: while we use advanced preprocessing by separating the screen image into relevant object channels, this did not significantly change the performance of A3C.

In our final experiment, we test how well HRA does if it exploits the weakness of the fixed-start evaluation metric by using a simplified version of executive memory. Using this version, we not only surpass the human high-score of 266,330 points,² we achieve the maximum possible score of 999,990 points in less than 3,000 episodes. The curve is slow in the first stages because the model has to be trained, but even though the further levels get more and more difficult, the level passing speeds up by taking advantage of already knowing the maps. Obtaining more points is impossible, not because the game ends, but because the score overflows to 0 when reaching a million points.³

²See highscore.com: 'Ms. Pac-Man (Atari 2600 Emulated)'.

³For a video of HRA's final trajectory reaching this point, see: https://youtu.be/VeXNw0Owf0Y

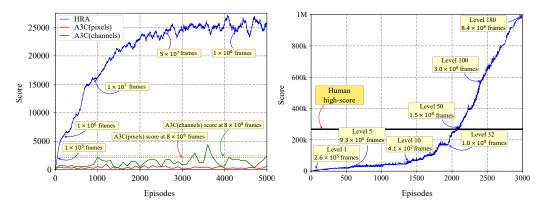


Figure 5: Training smoothed over 100 episodes. Figure 6: Training with trajectory memorisation.

5 Discussion

One of the strengths of HRA is that it can exploit domain knowledge to a much greater extent than single-head methods. This is clearly shown by the fruit collection task: while removing irrelevant features improves performance of HRA, the performance of DQN decreased when provided with the same network architecture. Furthermore, separating the pixel image into multiple binary channels only makes a small improvement in the performance of A3C over learning directly from pixels. This demonstrates that the reason that modern deep RL struggle with Ms. Pac-Man is not related to learning from pixels; the underlying issue is that the optimal value function for Ms. Pac-Man cannot easily be mapped to a low-dimensional representation.

HRA solves Ms. Pac-Man by learning close to 1,800 general value functions. This results in an exponential breakdown of the problem size: whereas the input state-space corresponding with the binary channels is in the order of 10^{77} , each GVF has a state-space in the order of 10^3 states, small enough to be represented without any function approximation. While we could have used a deep network for representing each GVF, using a deep network for such small problems hurts more than it helps, as evidenced by the experiments on the fruit collection domain.

We argue that many real-world tasks allow for reward decomposition. Even if the reward function can only be decomposed in two or three components, this can already help a lot, due to the exponential decrease of the problem size that decomposition might cause.

References

Auer, P., Cesa-Bianchi, N., and Fischer, P. Finite-time analysis of the multiarmed bandit problem. *Machine learning*, 47(2-3):235–256, 2002.

Bacon, P., Harb, J., and Precup, D. The option-critic architecture. In *Proceedings of the Thirthy-first AAAI Conference On Artificial Intelligence (AAAI)*, 2017.

Barto, A. G. and Mahadevan, S. Recent advances in hierarchical reinforcement learning. *Discrete Event Dynamic Systems*, 13(4):341–379, 2003.

Bellemare, M. G., Naddaf, Y., Veness, J., and Bowling, M. The arcade learning environment: An evaluation platform for general agents. *Journal of Artificial Intelligence Research*, 47:253–279, 2013.

Diuk, C., Cohen, A., and Littman, M. L. An object-oriented representation for efficient reinforcement learning. In *Proceedings of The 25th International Conference on Machine Learning*, 2008.

Fuster, J. M. Cortex and mind: Unifying cognition. Oxford university press, 2003.

Gluck, M. A., Mercado, E., and Myers, C. E. *Learning and memory: From brain to behavior*. Palgrave Macmillan, 2013.

- He, K., Zhang, X., Ren, S., and Sun, J. Delving deep into rectifiers: Surpassing human-level performance on imagenet classification. In *Proceedings of the IEEE international conference on computer vision*, pp. 1026–1034, 2015.
- Jaderberg, M., Mnih, V., Czarnecki, W.M., Schaul, T., Leibo, J.Z., Silver, D., and Kavukcuoglu, K. Reinforcement learning with unsupervised auxiliary tasks. In *International Conference on Learning Representations*, 2017.
- Kulkarni, T. D., Narasimhan, K. R., Saeedi, A., and Tenenbaum, J. B. Hierarchical deep reinforcement learning: Integrating temporal abstraction and intrinsic motivation. In *Advances in Neural Information Processing Systems* 29, 2016.
- Mnih, V., Kavukcuoglu, K., Silver, D., Rusu, A. A., Veness, J., Bellemare, M. G., Graves, A., Riedmiller, M., Fidjeland, A. K., Ostrovski, G., Petersen, S., Beattie, C., Sadik, A., Antonoglou, I., Kumaran, H. King D., Wierstra, D., Legg, S., and Hassabis, D. Human-level control through deep reinforcement learning. *Nature*, 518:529–533, 2015.
- Mnih, V., Badia, A. P., Mirza, M., Graves, A., Harley, T., Lillicrap, T. P., Silver, D., and Kavukcuoglu, K. Asynchronous methods for deep reinforcement learning. In *Proceedings of The 33rd International Conference on Machine Learning*, pp. 1928–1937, 2016.
- Nair, A., Srinivasan, P., Blackwell, S., Alcicek, C., Fearon, R., Maria, A. De, Panneershelvam, V., Suleyman, M., Beattie, C., Petersen, S., Legg, S., Mnih, V., Kavukcuoglu, K., and Silver, D. Massively parallel methods for deep reinforcement learning. In *In Deep Learning Workshop, ICML*, 2015.
- Ng, A. Y., Harada, D., and Russell, S. Policy invariance under reward transformations: theory and application to reward shaping. In *Proceedings of The 16th International Conference on Machine Learning*, 1999.
- Roijers, D. M., Vamplew, P., Whiteson, S., and Dazeley, R. A survey of multi-objective sequential decision-making. *Journal of Artificial Intelligence Research*, 2013.
- Russell, S. and Zimdar, A. L. Q-decomposition for reinforcement learning agents. In *Proceedings of The 20th International Conference on Machine Learning*, 2003.
- Schaul, T., Horgan, D., Gregor, K., and Silver, D. Universal value function approximators. In *Proceedings of The 32rd International Conference on Machine Learning*, 2015.
- Schaul, T., Quan, J., Antonoglou, I., and Silver, D. Prioritized experience replay. In *International Conference on Learning Representations*, 2016.
- Schmidhuber, J. Formal theory of creativity, fun, and intrinsic motivation (1990–2010). In *IEEE Transactions on Autonomous Mental Development 2.3*, pp. 230–247, 2010.
- Sprague, N. and Ballard, D. Multiple-goal reinforcement learning with modular sarsa(0). In *International Joint Conference on Artificial Intelligence*, 2003.
- Stout, A., Konidaris, G., and Barto, A. G. Intrinsically motivated reinforcement learning: A promising framework for developmental robotics. In *The AAAI Spring Symposium on Developmental Robotics*, 2005.
- Sutton, R. S. and Barto, A. G. Reinforcement Learning: An Introduction. MIT Press, Cambridge, 1998.
- Sutton, R. S., Modayil, J., Delp, M., Degris, T., Pilarski, P. M., White, A., and Precup, Doina. Horde: A scalable real-time architecture for learning knowledge from unsupervised sensorimotor interaction. In *Proceedings of 10th International Conference on Autonomous Agents and Multiagent Systems (AAMAS)*, 2011.
- Sutton, R.S., Precup, D., and Singh, S.P. Between mdps and semi-mdps: A framework for temporal abstraction in reinforcement learning. *Artificial Intelligence*, 112(1-2):181–211, 1999.
- Szepesvári, C. Algorithms for reinforcement learning. Morgan and Claypool, 2009.

- van Hasselt, H., Guez, A., Hessel, M., Mnih, V., and Silver, D. Learning values across many orders of magnitude. In *Advances in Neural Information Processing Systems* 29, 2016a.
- van Hasselt, H., Guez, A., and Silver, D. Deep reinforcement learning with double q-learning. In *AAAI*, pp. 2094–2100, 2016b.
- van Seijen, H., van Hasselt, H., Whiteson, S., and Wiering, M. A theoretical and empirical analysis of expected sarsa. In *IEEE Symposium on Adaptive Dynamic Programming and Reinforcement Learning (ADPRL)*, pp. 177–184, 2009.
- Vezhnevets, A., Mnih, V., Osindero, S., Graves, A., Vinyals, O., Agapiou, J., and Kavukcuoglu, K. Strategic attentive writer for learning macro-actions. In Advances in Neural Information Processing Systems 29, 2016.
- Wang, Z., Schaul, T., Hessel, M., van Hasselt, H., Lanctot, M., and Freitas, N. Dueling network architectures for deep reinforcement learning. In *Proceedings of The 33rd International Conference on Machine Learning*, 2016.

A Ms. Pac-Man - experimental details

A.1 General information about Atari 2600 Ms. Pac-Man

The second domain is the Atari 2600 game Ms. Pac-Man. Points are obtained by eating pellets, while avoiding ghosts (contact with one causes Ms. Pac-Man to lose a life). Eating one of the special power pellets turns the ghost blue for a small duration, allowing them to be eaten for extra points. Bonus fruits can be eaten for further increasing points, twice per level. When all pellets have been eaten, a new level is started. There are a total of 4 different maps (see Figure 7 and Table 2) and 7 different fruit types, each with a different point value (see Table 3).

Ms. Pac-Man is considered as one of hard games from the ALE benchmark set. When comparing performance, it is important to realise that there are two different evaluation methods for ALE games used across literature which result in hugely different scores (see Table 4). Because ALE is ultimately a deterministic environment (it implements pseudo-randomness using a random number generator that always starts with the same seed), both evaluation metrics aim to create randomness in the evaluation in order to discourage methods from exploiting this deterministic property and rate methods with more generalising behaviour higher. The first metric introduces a mild form of randomness by taking a random number of no-op actions before control is handed over to the learning algorithm. In the case of Ms. Pac-Man, however, the game starts with a certain inactive period that exceeds the maximum number of random no-op steps, resulting in the game having a fixed start after all. The second metric selects random starting points along a human trajectory and results in much stronger randomness, and does result in the intended random start evaluation.

The best method with fixed start evaluation is STRAW with 6.673 points (Vezhnevets et al., 2016); the best with random start evaluation is the dueling network architecture with 2.251 points (Wang et al., 2016). The human baseline, as reported by Mnih et al. (2015), is 15.693 points. The highest reported score by a human is 266.330. For reference, A3C scored 654 points with random start evaluation (Mnih et al., 2016); no score is reported for fixed start evaluation.

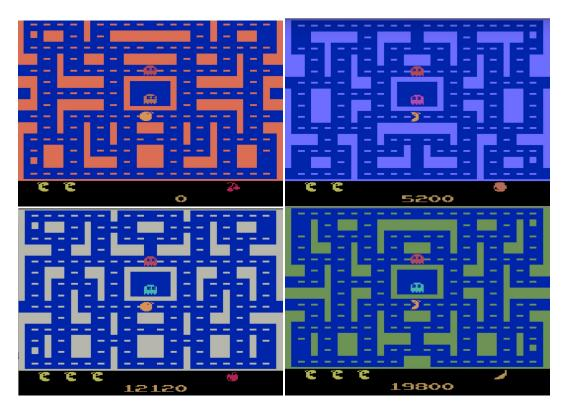


Figure 7: The four different maps of Ms. Pac-Man.

Table 2: Map type and fruit type per level.

level	map	fruit	
1	red	cherry	
2	red	strawberry	
3	blue	orange	
4	blue	pretzel	
5	white	apple	
6	white	pear	
7	green	banana	
8	green	$\langle random \rangle$	
9	white	$\langle random \rangle$	
10	green	$\langle random \rangle$	
11	white	$\langle random \rangle$	
12	green	$\langle random \rangle$	
:	:	:	

Table 3: Points breakdown of edible objects.

object	points
pellet	10
power pellet	50
1 st blue ghost	200
2^{nd} blue ghost	400
3 th blue ghost	800
4 th blue ghost	1,600
cherry	100
strawberry	200
orange	500
pretzel	700
apple	1,000
pear	2,000
banana	5,000

Table 4: Reported scores on Ms. Pac-Man for fixed start evaluation (called 'random no-ops' in literature) and random start evaluation ('human starts' in literature).

algorithm	fixed start	source	rand start	source
Human	15,693	Mnih et al. (2015)	15,375	Nair et al. (2015)
Random	308	Mnih et al. (2015)	198	Nair et al. (2015)
DQN	2,311	Mnih et al. (2015)	764	Nair et al. (2015)
DDQN	3,210	van Hasselt et al. (2016b)	1,241	van Hasselt et al. (2016b)
Prio. Exp. Rep	6,519	Schaul et al. (2016)	1,825	Schaul et al. (2016)
Dueling	6,284	Wang et al. (2016)	2,251	Wang et al. (2016)
A3C		_	654	Mnih et al. (2016)
Gorila	3,234	Nair et al. (2015)	1,263	Nair et al. (2015)
Pop-Art	4,964	van Hasselt et al. (2016a)	_	_
STRAW	6,673	Vezhnevets et al. (2016)	_	_
HRA	25,304	(this paper)	23,770	(this paper)

A.2 HRA architecture

GVF heads. Ms. Pac-Man state is defined as its position on the map and her direction (heading North, East, South or West). Depending on the map, there are about 400 positions and 950 states (not all directions are possible for each position). A GVF is created online for each visited Ms. Pac-Man position. Each GVF is then in charge of determining the value of the random policy of Ms. Pac-Man state for getting the pseudo-reward placed on the GVF's associated position. The GVFs are trained online with off-policy 1-step bootstrapping with $\alpha=1$ and $\gamma=0.99$. Thus, the full tabular representation of the GVF grid contains $nb_{maps}\times nb_{positions}\times nb_{states}\times nb_{actions}\approx 14M$ entries.

Aggregator. For each object of the game: pellets, ghosts and fruits, the GVF corresponding to its position is activated with a multiplier depending on the object type. Edible objects' multipliers are consistent with the number of points they grant: pellets' multiplier is 10, power pellets' 50, fruits' 200, and blue and edible ghosts' 1,000. A ghosts' multiplier of -1,000 has demonstrated to be a fair balance between gaining points and not being killed. Finally, the aggregator sums up all the activated and multiplied GVFs to compute a global score for each of the nine actions and chooses the action that maximises it.

Diversification head. The blue curve on Figure 8 reveals that this naïve setting performs bad because it tends to deterministically repeat a bad trajectory like a robot hitting a wall continuously. In order to avoid this pitfall, we need to add an exploratory mechanism. An ϵ -greedy exploration is not suitable for this problem since it might unnecessarily put Ms. Pac-Man in danger. A Boltzmann

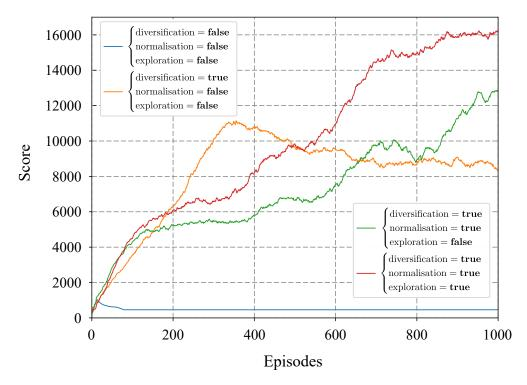


Figure 8: Training curves for incrementally head additions to the HRA architecture.

distributed exploration is more suitable because it favours exploring the safe actions. It would be possible to apply it on top of the aggregator, but we chose here to add a diversification head $Q_{div}(s_t,a)$ that generates for each action a random value. This random value is drawn according to a uniform distribution in [0,20]. We found that it is only necessary during the 50 first steps, to ensure starting each episode randomly.

$$Q_{div}(s_t, a) \sim \mathcal{U}(0, 20) \qquad \text{if } t < 50, \tag{9}$$

$$Q_{div}(s_t,a) = 0$$
 otherwise. (10)

Score heads normalisation. The orange curve on Figure 8 shows that the diversification head solves the determinism issue. The so-built architecture progresses fast, up to 10,000 points, but then starts regressing. The analysis of the generated trajectories reveals that the system has difficulty to finish levels: indeed, when only a few pellets remain on the screen, the aggregator gets overwhelmed by the ghost avoider values. The regression in score is explained by the fact that the more the system learns the more is gets easily scared by the ghosts, and therefore the more difficult it is for it to finish the levels. We solve this issue by modifying the additive aggregator with a normalisation over the score heads between 0 and 1. To fit this new value scale, the ghost multiplier is modified to -10.

Targeted exploration head. The green curve on Figure 8 grows over time as expected. It might be surprising at first look that the orange curve grows faster, but it is because the episodes without normalisation tend to last much longer, which allows more GVF updates per episode. In order to speed up the learning, we decide to use a targeted exploration head $Q_{teh}(s,a)$, that is motivated by trying out the less explored state-action couples. The value of this agent is computed as follows:

$$Q_{teh}(s,a) = \kappa \sqrt{\frac{\sqrt[4]{N}}{n(s,a)}},\tag{11}$$

where N is the number of actions taken until now and n(s,a) the number of times action a has been performed in state s. This formula is inspired from upper confidence bounds Auer et al. (2002), but replacing the stochastically motivated logarithmic function by a less drastic one is more compliant

with our need for bootstrapping propagation. Note that this targeted exploration head is not a replacement for the diversification head. They are complementary: diversification for making each trajectory unique, and targeted exploration for prioritised exploration. The red curve on Figure 8 reveals that the new targeted exploration head helps exploration and makes the learning faster. This setting constitutes the HRA architecture that is used in every experiment.

Executive memory head. When a human game player reaches the maximum of his cognitive and physical ability, he starts to look for favourable situations or even glitches and memorises them. This cognitive process is referred as executive memory in cognitive science literature (Fuster, 2003; Gluck et al., 2013). The executive memory head records every sequence of actions that led to pass a level without any kill. Then, when facing the same level, the head gives a high value to the recorded action, in order to force the aggregator's selection. *Nota bene:* since it does not allow generalisation, this head is only employed for the level-passing experiment.

A.3 A3C baselines

Since we use low level features for the HRA architecture, we implement A3C and evaluate it both on the pixel-based environment and on the low-level features. The implementation is performed in a way to reproduce results of Mnih et al. (2015).

They are both trained similarly as in Mnih et al. (2016) on 8.10^8 frames, with $\gamma=0.99$, entropy regularisation of 0.01, n-step return of 5, 16 threads, gradient clipping of 40, and α is set to take the maximum performance over the following values: [0.0001, 0.00025, 0.0005, 0.00075, 0.001]. The pixel-based environment is a reproduction of the preprocessing and the network, except we only use a history of 2, because our steps are twice as long.

With the low features, five channels of a 40 by 40 map are used embedding the positions of Ms. Pac-Man, the pellets, the ghosts, the blue ghosts, and the special fruit. The input space is therefore 5 by 40 by 40 plus the direction appended after convolutions: 2 of them with 16 (respectfully 32) filters of size 6 by 6 (respectfully 4 by 4) and subsampling of 2 by 2 and ReLU activation (for both).

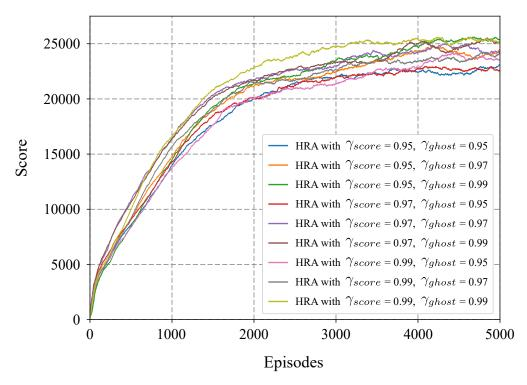


Figure 9: Gridsearch on γ values without executive memory smoothed over 500 episodes.

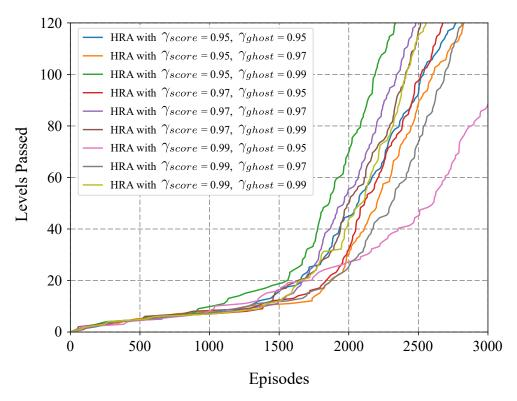


Figure 10: Gridsearch on γ values with executive memory.

Then, the network uses a hidden layer of 256 fully connected units with ReLU activation. Finally, the policy head has $nb_{actions} = 9$ fully connected unit with softmax activation, and the value head has 1 unit with a linear activation. All weights are uniformly initialised He et al. (2015).

A.4 Results

Training curves. Most of the results are already presented in the main document. For more completeness, we propose here the results of the gridsearch over γ values for both with and without the executive memory. Values [0.95, 0.97, 0.99] have been tried independently for γ_{score} and γ_{ghosts} .

Figure 9 compares the training curves without executive memory. We can notice the following:

- all γ values turn out to yield very good results,
- those good results generalise over random human starts (not shown),
- \bullet high γ values for the ghosts tend to be better,
- the γ value for the score is less impactful.

Figure 10 compares the training curves with executive memory. We can notice the following:

- the comments on Figure 9 are still holding,
- it looks like that there is a bit more randomness in the level passing efficiency.