YELLOWFIN and the Art of Momentum Tuning

Jian Zhang Department of Computer Science Stanford University zjian@stanford.edu Ioannis Mitliagkas MILA University of Montréal ioannis@iro.umontreal.ca

February 16, 2018

Abstract

Hyperparameter tuning is one of the most time-consuming workloads in deep learning. State-ofthe-art optimizers, such as AdaGrad, RMSProp and Adam, reduce this labor by adaptively tuning an individual learning rate for each variable. Recently researchers have shown renewed interest in simpler methods like momentum SGD as they may yield better test metrics. Motivated by this trend, we ask: can simple adaptive methods based on SGD perform as well or better? We revisit the momentum SGD algorithm and show that hand-tuning a single learning rate and momentum makes it competitive with Adam. We then analyze its robustness to learning rate misspecification and objective curvature variation. Based on these insights, we design YELLOWFIN, an automatic tuner for momentum and learning rate in SGD. YELLOWFIN optionally uses a negative-feedback loop to compensate for the momentum dynamics in asynchronous settings on the fly. We empirically show that YELLOWFIN can converge in fewer iterations than Adam on ResNets and LSTMs for image recognition, language modeling and constituency parsing, with a speedup of up to 3.28x in synchronous and up to 2.69x in asynchronous settings.

1 Introduction

Accelerated forms of stochastic gradient descent (SGD), pioneered by Polyak [1] and Nesterov [2], are the de-facto training algorithms for deep learning. Their use requires a sane choice for their *hyperparameters*: typically a *learning rate* and *momentum parameter* [3]. However, tuning hyperparameters is arguably the most time-consuming part of deep learning, with many papers outlining best tuning practices written [4, 5, 6, 7]. Deep learning researchers have proposed a number of methods to deal with hyperparameter optimization, ranging from grid-search and smart black-box methods [8, 9] to adaptive optimizers. Adaptive optimizers aim to eliminate hyperparameter search by tuning on the fly for a single training run: algorithms like AdaGrad [10], RMSProp [11] and Adam [12] use the magnitude of gradient elements to tune learning rates *individually for each variable* and have been largely successful in relieving practitioners of tuning the learning rate.

Recently some researchers have started favoring simple momentum SGD over the previously mentioned adaptive methods [13, 14], often reporting better test scores [15]. Motivated by this trend, we ask the question: can simpler adaptive methods based on momentum SGD perform as well or better? We empirically show, with a hand-tuned learning rate, Polyak's momentum SGD achieves faster convergence than Adam for a large class of models. We then formulate the optimization update as a dynamical system and study certain robustness properties of the momentum operator. Inspired by our analysis, we design YELLOWFIN, an automatic hyperparameter tuner for momentum SGD. YELLOWFIN simultaneously tunes the learning rate and momentum on the fly, and can handle the complex dynamics of asynchronous execution. Our contribution and outline are as follows:

- In Section 2, we demonstrate examples where momentum offers convergence robust to learning rate misspecification and curvature variation in a class of non-convex objectives. This robustness is desirable for deep learning. It stems from a known but obscure fact: the momentum operator's spectral radius is constant in a large subset of the hyperparameter space.
- In Section 3, we use these robustness insights and a simple quadratic model analysis to motivate the design of YELLOWFIN, an automatic tuner for momentum SGD. YELLOWFIN uses on-the-fly measurements from the gradients to tune both a single learning rate and a single momentum.
- In Section 3.3, we discuss common stability concerns related to the phenomenon of exploding gradients [16]. We present a natural extension to our basic tuner, using adaptive gradient clipping, to stabilize training for objectives with exploding gradients.
- In Section 4 we present closed-loop YELLOWFIN, suited for asynchronous training. It uses a novel component for measuring the total momentum in a running system, including any asynchrony-induced momentum, a phenomenon described in [17]. This measurement is used in a negative feedback loop to control the value of algorithmic momentum.

We provide a thorough empirical evaluation of the performance and stability of our tuner. In Section 5, we demonstrate empirically that on ResNets and LSTMs YEL-LOWFIN can converge in fewer iterations compared to: (i) hand-tuned momentum SGD (up to 1.75x speedup); and (ii) handtuned Adam (0.77x to 3.28x speedup). Under asynchrony, the closed-loop control architecture speeds up YELLOWFIN, making it up to 2.69x faster than Adam. Our experiments include runs on 7 different models, randomized over at least 3 different random seeds. YELLOWFIN is stable and achieves consistent performance: the nor-

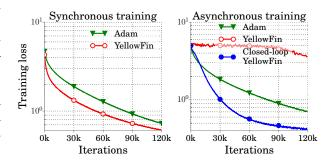


Figure 1: YELLOWFIN in comparison to Adam on a ResNet (CIFAR100, cf. Section 5) in synchronous and asynchronous settings.

malized sample standard deviation of test metrics varies from 0.05% to 0.6%. We released PyTorch and TensorFlow implementations ¹that can be used as drop-in replacements for any optimizer. YELLOWFIN has also been implemented in various other packages. Its large-scale deployment in industry has taught us important lessons about stability; we discuss those challenges and our solution in Section 3.3. We conclude with related work and discussion in Section 6 and 7.

¹TensorFlow: goo.gl/zC2rjG. PyTorch: goo.gl/N4sFfs

2 The momentum operator

In this section, we identify the main technical insight behind the design of YELLOWFIN: gradient descent with momentum can exhibit linear convergence robust to learning rate misspecification and to curvature variation. The robustness to learning rate misspecification means tolerance to a less-carefully-tuned learning rate. On the other hand, the robustness to curvature variation means empirical linear convergence on a class of non-convex objectives with varying curvatures. After preliminary on momentum, we discuss these two properties desirable for deep learning objectives.

2.1 Preliminaries

We aim to minimize some objective f(x). In machine learning, x is referred to as the model and the objective is some loss function. A low loss implies a well-fit model. Gradient descent-based procedures use the gradient of the objective function, $\nabla f(x)$, to update the model iteratively. These procedures can be characterized by the convergence rate with respect to the distance to a minimum.

Definition 1 (Convergence rate). Let x^* be a local minimum of f(x) and x_t denote the model after t steps of an iterative procedure. The iterates converge to x^* with linear rate β , if

$$||x_t - x^*|| = O(\beta^t ||x_0 - x^*||)$$

Polyak's momentum gradient descent [1] is one of these iterative procedures, given by

$$x_{t+1} = x_t - \alpha \nabla f(x_t) + \mu(x_t - x_{t-1}), \tag{1}$$

where α denotes a single learning rate and μ a single momentum for all model variables. Momentum's main appeal is its established ability to accelerate convergence [1]. On a γ -strongly convex δ -smooth function with condition number $\kappa = \delta/\gamma$, the optimal convergence rate of gradient descent without momentum is $O(\frac{\kappa-1}{\kappa+1})$ [18]. On the other hand, for certain classes of strongly convex and smooth functions, like quadratics, the optimal momentum value,

$$\mu^* = \left(\frac{\sqrt{\kappa} - 1}{\sqrt{\kappa} + 1}\right)^2,\tag{2}$$

yields the optimal accelerated linear convergence rate $O(\frac{\sqrt{\kappa}-1}{\sqrt{\kappa}+1})$. This guarantee does not generalize to arbitrary strongly convex smooth functions [19]. Nonetheless, this linear rate can often be observed in practice even on non-quadratics (cf. Section 2.2).

Key insight: Consider a quadratic objective with condition number $\kappa > 1$. Even though its curvature is different along the different directions, Polyak's momentum gradient descent, with $\mu \ge \mu^*$, achieves the same linear convergence rate $\sqrt{\mu}$ along all directions. Specifically, let $x_{i,t}$ and x_i^* be the i-th coordinates of x_t and x^* . For any $\mu \ge \mu^*$ with an appropriate learning rate, the update in (1) can achieve $|x_{i,t} - x_i^*| \le \sqrt{\mu}^t |x_{i,0} - x_i^*|$ simultaneously along all axes *i*. This insight has been hidden away in proofs.

In this quadratic case, curvature is different across different axes, but remains constant on any one-dimensional slice. In the next section (Section 2.2), we extend this insight to non-quadratic one-dimensional functions. We then present the main technical insight behind the design of YELLOWFIN:

similar linear convergence rate $\sqrt{\mu}$ can be achieved in a class of one-dimensional non-convex objectives where curvature varies; this linear convergence behavior is robust to learning rate misspecification and to the varying curvature. These robustness properties are behind a tuning rule for learning rate and momentum in Section 2.2. We extend this rule to handle SGD noise and generalize it to multidimensional objectives in Section 3.

2.2 Robustness properties of the momentum operator

In this section, we analyze the dynamics of momentum on a class of one-dimensional, non-convex objectives. We first introduce the notion of *generalized curvature* and use it to describe the momentum operator. Then we discuss the robustness properties of the momentum operator.

Curvature along different directions is encoded in the different eigenvalues of the Hessian. It is the only feature of a quadratic needed to characterize the convergence of gradient descent. Specifically, gradient descent achieves a linear convergence rate $|1 - \alpha h_c|$ on one-dimensional quadratics with constant curvature h_c . On one-dimensional non-quadratic objectives with varying curvature, this neat characterization is lost. We can recover it by defining a new kind of "curvature" with respect to a specific minimum.

Definition 2 (Generalized curvature). Let x^* be a local minimum of $f(x) : \mathbb{R} \to \mathbb{R}$. Generalized curvature with respect to x^* , denoted by h(x), satisfies the following.

$$f'(x) = h(x)(x - x^*).$$
 (3)

Generalized curvature describes, in some sense, non-local curvature with respect to minimum x^* . It coincides with curvature on quadratics. On non-quadratic objectives, it characterizes the convergence behavior of gradient descent-based algorithms. Specifically, we recover the fact that starting at point x_t , distance from minimum x^* is reduced by $|1 - \alpha h(x_t)|$ in one step of gradient descent. Using a state-space augmentation, we can rewrite the momentum update of (1) as

$$\begin{pmatrix} x_{t+1} - x^* \\ x_t - x^* \end{pmatrix} = \boldsymbol{A}_t \begin{pmatrix} x_t - x^* \\ x_{t-1} - x^* \end{pmatrix}$$
(4)

where the momentum operator A_t at time t is defined as

$$\boldsymbol{A}_{t} \triangleq \begin{bmatrix} 1 - \alpha h(x_{t}) + \mu & -\mu \\ 1 & 0 \end{bmatrix}$$
(5)

Lemma 3 (Robustness of the momentum operator). Assume that generalized curvature h and hyperparameters α, μ satisfy

$$(1 - \sqrt{\mu})^2 \le \alpha h(x_t) \le (1 + \sqrt{\mu})^2.$$
 (6)

Then as proven in Appendix A, the spectral radius of the momentum operator at step t depends solely on the momentum parameter: $\rho(\mathbf{A}_t) = \sqrt{\mu}$, for all t. The inequalities in (6) define the **robust region**, the set of learning rate α and momentum μ achieving this $\sqrt{\mu}$ spectral radius. We know that the spectral radius of an operator, \mathbf{A} , describes its asymptotic behavior when applied multiple times: $\|A^t x\| \approx O(\rho(\mathbf{A})^t)$.² Unfortunately, the same does not always hold for the composition of different operators, even if they have the same spectral radius, $\rho(\mathbf{A}_t) = \sqrt{\mu}$. It is not always true that $\|\mathbf{A}_t \cdots \mathbf{A}_1 x\| = O(\sqrt{\mu}^t)$. However, a homogeneous spectral radius often yields the $\sqrt{\mu}^t$ rate empirically. In other words, this linear convergence rate is not guaranteed. Instead, we demonstrate examples to expose the **robustness properties**: if the learning rate α and momentum μ are in the robust region, the homogeneity of spectral radii can empirically yield linear convergence with rate $\sqrt{\mu}$; this behavior is robust with respect to learning rate misspecification and to varying curvature.

Momentum is robust to learning rate misspecification For a one-dimensional quadratic with curvature h, we have generalized curvature h(x) = h for all x. Lemma 3 implies the spectral radius $\rho(\mathbf{A}_t) = \sqrt{\mu}$ if

$$(1 - \sqrt{\mu})^2/h \le \alpha \le (1 + \sqrt{\mu})^2/h.$$
 (7)

In Figure 2, we plot $\rho(\mathbf{A}_t)$ for different α and μ when h = 1. The solid line segments correspond to the robust region. As we increase momentum, a linear rate of convergence, $\sqrt{\mu}$, is robustly achieved by an everwidening range of learning rates: higher values of momentum are more robust to learning rate mispecification. This property influences the design of our tuner: more generally for a class of one-dimensional non-convex objectives, as long as the learning rate α and momentum μ are in the robust region, i.e. satisfy

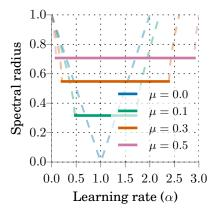


Figure 2: Spectral radius of momentum operator on scalar quadratic for varying α .

(6) at every step, then momentum operators at all steps t have the same spectral radius. In the case of quadratics, this implies a convergence rate of $\sqrt{\mu}$, independent of the learning rate. Having established that, we can just focus on optimally tuning momentum.

Momentum is robust to varying curvature As discussed in Section 2.1, the intuition hidden in classic results is that for certain strongly convex smooth objectives, momentum at least as high as the value in (2) can achieve the same rate of linear convergence along all axes with different curvatures. We extend this intuition to certain one-dimensional non-convex functions with varying curvatures along their domains; we discuss the generalization to multidimensional cases in Section 3.1. Lemma 3 guarantees constant, time-homogeneous spectral radii for momentum operators A_t assuming (6) is satisfied at every step. This assumption motivates a "long-range" extension of the condition number.

Definition 4 (Generalized condition number). We define the generalized condition number (GCN) with respect to a local minimum x^* of a scalar function, $f(x) : \mathbb{R} \to \mathbb{R}$, to be the dynamic range of its generalized curvature h(x):

$$\nu = \frac{\sup_{x \in dom(f)} h(x)}{\inf_{x \in dom(f)} h(x)}$$
(8)

²For any $\epsilon > 0$, there exists a matrix norm $\|\cdot\|$ such that $\|\mathbf{A}\| \leq \rho(A) + \epsilon$ [20].

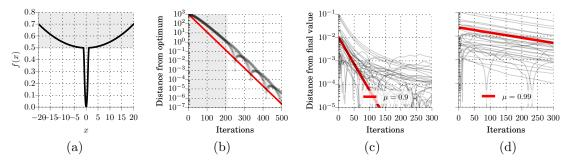


Figure 3: (a) Non-convex toy example; (b) linear convergence rate achieved empirically on the example in (a) tuned according to (9); (c,d) LSTM on MNIST: as momentum increases from 0.9 to 0.99, the global learning rate and momentum falls in robust regions of more model variables. The convergence behavior (shown in grey) of these variables follow the robust rate $\sqrt{\mu}$ (shown in red).

The GCN captures variations in generalized curvature along a scalar slice. From Lemma 3 we get

$$\mu \ge \mu^* = \left(\frac{\sqrt{\nu} - 1}{\sqrt{\nu} + 1}\right)^2, \quad \frac{(1 - \sqrt{\mu})^2}{\inf_{x \in dom(f)} h(x)} \le \alpha \le \frac{(1 + \sqrt{\mu})^2}{\sup_{x \in dom(f)} h(x)} \tag{9}$$

as the description of the robust region. The momentum and learning rate satisfying (9) guarantees a homogeneous spectral radius of $\sqrt{\mu}$ for all A_t . Specifically, μ^* is the smallest momentum value that allows for homogeneous spectral radii. We demonstrate with examples that homogeneous spectral radii suggest an empirical linear convergence behavior on a class of non-convex objectives. In Figure 3(a), the non-convex objective, composed of two quadratics with curvatures 1 and 1000, has a GCN of 1000. Using the tuning rule of (9), and running the momentum algorithm (Figure 3(b)) practically yields the linear convergence predicted by Lemma 3. In Figures 3(c,d), we demonstrate an LSTM as another example. As we increase the momentum value (the same value for all variables in the model), more model variables follow a $\sqrt{\mu}$ convergence rate. In these examples, the linear convergence is robust to the varying curvature of the objectives. This property influences our tuner design: in the next section, we extend the tuning rules of (9) to handle SGD noise; we generalize the extended rule to multidimensional cases as the tuning rule in YELLOWFIN.

3 The YellowFin tuner

Here we describe our tuner for momentum SGD that uses the same learning rate for all variables. We first introduce a noisy quadratic model f(x) as the local approximation of an arbitrary onedimensional objective. On this approximation, we extend the tuning rule of (9) to SGD. In section 3.1, we generalize the discussion to multidimensional objectives; it yields the YELLOWFIN tuning rule.

Noisy quadratic model We consider a scalar quadratic

$$f(x) = \frac{h}{2}x^2 + C = \sum_i \frac{h}{2n}(x - c_i)^2 \triangleq \frac{1}{n}\sum_i f_i(x)$$
(10)

with $\sum_{i} c_{i} = 0$. f(x) is a quadratic approximation of the original objectives with h and C derived from measurement on the original objective. The function f(x) is defined as the average of n

component functions, f_i . This is a common model for SGD, where we use only a single data point (or a mini-batch) drawn uniformly at random, $S_t \sim \text{Uni}([n])$ to compute a noisy gradient, $\nabla f_{S_t}(x)$, for step t. Here, $C = \frac{1}{2n} \sum_i hc_i^2$ denotes the gradient variance. As optimization on quadratics decomposes into scalar problems along the principal eigenvectors of the Hessian, the scalar model in (10) is sufficient to study local quadratic approximations of multidimensional objectives. Next we get an *exact* expression for the mean square error after running momentum SGD on the scalar quadratic in (10) for t steps.

Lemma 5. Let f(x) be defined as in (10), $x_1 = x_0$ and x_t follow the momentum update (1) with stochastic gradients $\nabla f_{S_t}(x_{t-1})$ for $t \ge 2$. Let $\mathbf{e}_1 = [1, 0]^T$, the expectation of squared distance to the optimum x^* is

$$\mathbb{E}(x_{t+1} - x^*)^2 = (\boldsymbol{e}_1^\top \boldsymbol{A}^t [x_1 - x^*, x_0 - x^*]^\top)^2 + \alpha^2 C \boldsymbol{e}_1^\top (\boldsymbol{I} - \boldsymbol{B}^t) (\boldsymbol{I} - \boldsymbol{B})^{-1} \boldsymbol{e}_1, \qquad (11)$$

where the first and second term correspond to squared bias and variance, and their corresponding momentum dynamics are captured by operators

$$\boldsymbol{A} = \begin{bmatrix} 1 - \alpha h + \mu & -\mu \\ 1 & 0 \end{bmatrix}, \quad \boldsymbol{B} = \begin{bmatrix} (1 - \alpha h + \mu)^2 & \mu^2 & -2\mu(1 - \alpha h + \mu) \\ 1 & 0 & 0 \\ 1 - \alpha h + \mu & 0 & -\mu \end{bmatrix}.$$
 (12)

Even though it is possible to numerically work on (11) directly, we use a scalar, asymptotic surrogate in (13) based on the spectral radii of operators to simplify analysis and expose insights. This decision is supported by our findings in Section 2: the spectral radii can capture empirical convergence rate.

$$\mathbb{E}(x_{t+1} - x^*)^2 \approx \rho(\mathbf{A})^{2t} (x_0 - x_*)^2 + (1 - \rho(\mathbf{B})^t) \frac{\alpha^2 C}{1 - \rho(\mathbf{B})}$$
(13)

One of our design decisions for YELLOWFIN is to always work in the robust region of Lemma 3. We know that this implies a spectral radius $\sqrt{\mu}$ of the momentum operator, \boldsymbol{A} , for the bias. Lemma 6 shows that under the exact same condition, the variance operator \boldsymbol{B} has spectral radius μ .

Lemma 6. The spectral radius of the variance operator, **B** is μ , if $(1 - \sqrt{\mu})^2 \le \alpha h \le (1 + \sqrt{\mu})^2$.

As a result, the surrogate objective of (13), takes the following form in the robust region.

$$\mathbb{E}(x_{t+1} - x^*)^2 \approx \mu^t (x_0 - x^*)^2 + (1 - \mu^t) \frac{\alpha^2 C}{1 - \mu}$$
(14)

We extend this surrogate to multidimensional cases to extract a noisy tuning rule for YELLOWFIN.

3.1 Tuning rule

In this section, we present SINGLESTEP, the tuning rule of YellowFin (Algorithm 1). Based on the surrogate in (14), SINGLESTEP is a multidimensional SGD version of the noiseless tuning rule in (9). We first generalize (9) and (14) to multidimensional cases, and then discuss SINGLESTEP.

As discussed in Section 2.2, GCN ν captures the dynamic range of generalized curvatures in a onedimensional objective with varying curvature. The consequent robust region described by (9) implies homogeneous spectral radii. On a multidimensional non-convex objective, each one-dimensional slice passing a minimum x^* can have varying curvature. As we use a single μ and α for the entire model, if ν simultaneously captures the dynamic range of generalized curvature over all these slices, μ and α in (9) are in the robust region for all these slices. This implies homogeneous spectral radii $\sqrt{\mu}$ according to Lemma 3, empirically facilitating convergence at a common rate along all the directions.

Given homogeneous spectral radii $\sqrt{\mu}$ along all directions, the surrogate in (14) generalizes on the local quadratic approximation of multiple dimensional objectives. On this approximation with minimum x^* , the expectation of squared distance to x^* , $\mathbb{E}||x_0 - x^*||^2$, decomposes into independent scalar components along the eigenvectors of the Hessian. We define gradient variance C as the sum of gradient variance along these eigenvectors. The one-dimensional surrogates in (14) for the independent components sum to $\mu^t ||x_0 - x^*||^2 + (1 - \mu^t)\alpha^2 C/(1 - \mu)$, the multidimensional surrogate corresponding to the one in (14).

(SINGLESTEP)	Algorithm 1 YellowFin
$\mu_t, \alpha_t = \arg\min_{\mu} \mu D^2 + \alpha^2 C$	function YELLOWFIN(gradient g_t, β)
s.t. $\mu \ge \left(\frac{\sqrt{h_{\max}/h_{\min}} - 1}{\sqrt{h_{\max}/h_{\min}} + 1}\right)^2$ (15) $\alpha = \frac{(1 - \sqrt{\mu})^2}{h_{\min}}$	$\begin{array}{l} h_{\max}, h_{\min} \leftarrow \text{CURVATURERANGE}(g_t, \beta) \\ C \leftarrow \text{VARIANCE}(g_t, \beta) \\ D \leftarrow \text{DISTANCE}(g_t, \beta) \\ \mu_t, \alpha_t \leftarrow \text{SINGLESTEP}(C, D, h_{\max}, h_{\min}) \\ \text{return } \mu_t, \alpha_t \\ \text{end function} \end{array}$

Let D be an estimate of the current model's distance to a local quadratic approximation's minimum, and C denote an estimate for gradient variance. SINGLESTEP minimizes the multidimensional surrogate after a single step (i.e. t = 1) while ensuring μ and α in the robust region for all directions. A single instance of SINGLESTEP solves a single momentum and learning rate for the entire model at each iteration. Specifically, the extremal curvatures h_{min} and h_{max} denote estimates for the largest and smallest generalized curvature respectively. They are meant to capture both generalized curvature variation along all different directions (like the classic condition number) and also variation that occurs as the landscape evolves. The constraints keep the global learning rate and momentum in the robust region (defined in Lemma 3) for slices along all directions. SINGLESTEP can be solved in closed form; we refer to Appendix D for relevant details on the closed form solution. YELLOWFIN uses functions CURVATURERANGE, VARIANCE and DISTANCE to measure quantities h_{max} , h_{min} , Cand D respectively. These measurement functions can be designed in different ways. We present the implementations we used for our experiments, based completely on gradients, in Section 3.2.

3.2 Measurement functions in YellowFin

This section describes our implementation of the measurement oracles used by YELLOWFIN: CURVA-TURERANGE, VARIANCE, and DISTANCE. We design the measurement functions with the assumption of a negative log-probability objective; this is in line with typical losses in machine learning, e.g. cross-entropy for neural nets and maximum likelihood estimation in general. Under this assumption, the Fisher information matrix—i.e. the expected outer product of noisy gradients—approximates the Hessian of the objective [21, 22]. This allows for measurements purely from minibatch gradients

Algorithm 2 Curvature range	Algorithm 3 Gradient variance	Algorithm 4 Distance to opt.
state: $h_{\max}, h_{\min}, h_i, \forall i \in \{1, 2, 3,\}$	state: $\overline{g^2} \leftarrow 0, \ \overline{g} \leftarrow 0$	state: $\overline{\ g\ } \leftarrow 0, \ \overline{h} \leftarrow 0$
function CURVATURERANGE(gradient g_t, β) $h_t \leftarrow q_t ^2$	function VARIANCE(gradient g_t , β)	function DISTANCE(gradient g_t , β)
$h_{\max,t} \leftarrow \max_{t-w \le i \le t} h_i, \ h_{\min,t} \leftarrow \min_{t-w \le i \le t} h_i$	$\overline{g^2} \leftarrow \beta \cdot \overline{g^2} + (1 - \beta) \cdot g_t \odot g_t$	$\frac{\ g\ }{\overline{h}} \leftarrow \beta \cdot \overline{\ g\ } + (1 - \beta) \cdot \ g_t\ $ $\frac{\overline{h}}{\overline{h}} \leftarrow \beta \cdot \overline{h} + (1 - \beta) \cdot \ g_t\ ^2$
$h_{\max} \leftarrow \beta \cdot h_{\max} + (1 - \beta) \cdot h_{\max,t}$	$\overline{g} \leftarrow \beta \cdot \overline{g} + (1 - \beta) \cdot g_t$	$D \leftarrow \beta \cdot D + (1 - \beta) \cdot \ \underline{g}_t\ $ $D \leftarrow \beta \cdot D + (1 - \beta) \cdot \ \underline{g}\ /\overline{h}$
$h_{\min} \leftarrow \beta \cdot h_{\min} + (1 - \beta) \cdot h_{\min,t}$ return h_{\max}, h_{\min}	$\mathbf{return} \; 1^{T_{\mathbf{\cdot}}} \left(\overline{g^2} - \overline{g}^2 ight)$	return D
end function	end function	end function

with overhead linear to model dimensionality. These implementations are not guaranteed to give accurate measurements. Nonetheless, their use in our experiments in Section 5 shows that they are sufficient for YELLOWFIN to outperform the state of the art on a variety of objectives. We also refer to Appendix E for details on zero-debias [12], slow start [23] and smoothing for curvature range estimation.

Curvature range Let g_t be a noisy gradient, we estimate the curvatures range in Algorithm 2. We notice that the outer product $g_t g_t^T$ has an eigenvalue $h_t = ||g_t||^2$ with eigenvector g_t . Thus under our negative log-likelihood assumption, we use h_t to approximate the curvature of Hessian along gradient direction g_t . Specifically, we maintain h_{\min} and h_{\max} as running averages of extreme curvature $h_{\min,t}$ and $h_{\max,t}$, from a sliding window of width 20. As gradient directions evolve, we estimate curvatures along different directions. Thus h_{\min} and h_{\max} capture the curvature variations.

Gradient variance To estimate the gradient variance in Algorithm 3, we use running averages \overline{g} and $\overline{g^2}$ to keep track of g_t and $g_t \odot g_t$, the first and second order moment of the gradient. As $\operatorname{Var}(g_t) = \mathbb{E}g_t^2 - \mathbb{E}g_t \odot \mathbb{E}g_t$, we estimate the gradient variance C in (15) using $C = \mathbf{1}^T \cdot (\overline{g^2} - \overline{g}^2)$.

Distance to optimum In Algorithm 4, we estimate the distance to the optimum of the local quadratic approximation. Inspired by the fact that $\|\nabla f(\boldsymbol{x})\| \leq \|\boldsymbol{H}\| \|\boldsymbol{x} - \boldsymbol{x}^*\|$ for a quadratic $f(\boldsymbol{x})$ with Hessian \boldsymbol{H} and minimizer \boldsymbol{x}^* , we first maintain \overline{h} and $\|\boldsymbol{g}\|$ as running averages of curvature h_t and gradient norm $\|\boldsymbol{g}_t\|$. Then the distance is approximated using $\overline{\|\boldsymbol{g}\|}/\overline{h}$.

3.3 Stability on non-smooth objectives

The process of training neural networks is inherently non-stationary, with the landscape abruptly switching from flat to steep areas. In particular, the objective functions of RNNs with hidden units can exhibit occasional but very steep slopes [16, 24]. To deal with this issue, we use *adaptive gradient clipping* heuristics as a very natural addition to our basic tuner. It is discussed with extensive details in Appendix F. In Figure 6 in Appendix F, we present an example of an LSTM that exhibits the

	Loss	BLEU4
Default w/o clip.	di	verge
Default w/ clip.	2.86	30.75
YF	2.75	31.59

Table 1: German-English translation validation metrics using convolutional seq-to-seq model.

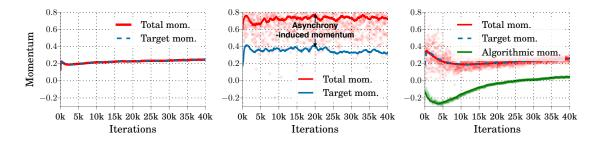


Figure 4: When running YELLOWFIN, total momentum $\hat{\mu}_t$ equals algorithmic value in synchronous settings (left); $\hat{\mu}_t$ is greater than algorithmic value on 16 asynchronous workers (middle). Closed-loop YELLOWFIN automatically lowers algorithmic momentum and brings total momentum to match the target value (right). Red dots are total momentum estimates, $\hat{\mu}_T$, at each iteration. The solid red line is a running average of $\hat{\mu}_T$.

'exploding gradient' issue. The proposed adaptive clipping can stabilize the training process using YELLOWFIN and prevent large catastrophic loss spikes.

We validate the proposed adaptive clipping on the convolutional sequence to sequence learning model [14] for IWSLT 2014 German-English translation. The default optimizer [14] uses learning rate 0.25 and Nesterov's momentum 0.99, diverging to loss overflow due to 'exploding gradient'. It requires, as in Gehring et al. [14], strict manually set gradient norm threshold 0.1 to stabilize. In Table 1, we can see YellowFin, with adaptive clipping, outperforms the default optimizer using manually set clipping, with 0.84 higher validation BLEU4 after 120 epochs.

4 Closed-loop YellowFin

Asynchrony is a parallelization technique that avoids synchronization barriers [25]. It yields better hardware efficiency, i.e. faster steps, but can increase the number of iterations to a given metric, i.e. statistical efficiency, as a tradeoff [26]. Mitliagkas et al. [17] interpret asynchrony as added momentum dynamics. We design closed-loop YELLOWFIN, a variant of YELLOWFIN to automatically control algorithmic momentum, compensate for asynchrony and accelerate convergence. We use the formula in (16) to model the dynamics in the system, where the total momentum, μ_T , includes both asynchrony-induced and algorithmic momentum, μ , in (1).

$$\mathbb{E}[x_{t+1} - x_t] = \mu_T \mathbb{E}[x_t - x_{t-1}] - \alpha \mathbb{E}\nabla f(x_t)$$
(16)

We first use (16) to design an robust estimator $\hat{\mu}_T$ for the value of total momentum at every iteration. Then we use a simple negative feedback control loop to adjust the value of algorithmic momentum so that $\hat{\mu}_T$ matches the *target momentum* decided by YELLOWFIN in Algorithm 1. In Figure 4, we demonstrate momentum dynamics in an asynchronous training system. As directly using the target value as algorithmic momentum, YELLOWFIN (middle) presents total momentum $\hat{\mu}_T$ strictly larger than the target momentum, due to asynchrony-induced momentum. Closed-loop YELLOWFIN (right) automatically brings down algorithmic momentum, match measured total momentum $\hat{\mu}_T$ to target value and, as we will see, speeds up convergence comparing to YELLOWFIN. We refer to Appendix G for details on estimator $\hat{\mu}_T$ and Closed-loop YELLOWFIN in Algorithm 5.

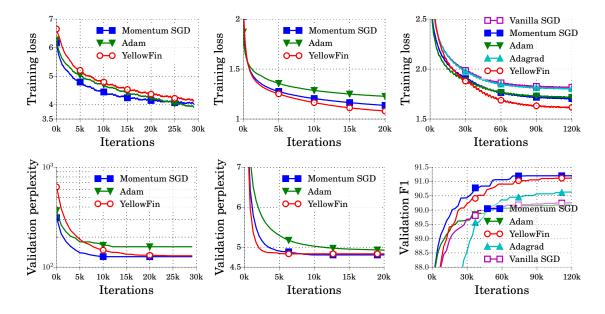


Figure 5: Training loss and validation metrics on (left to right) word-level language modeling with PTB, char-level language modeling with TS and constituency parsing on WSJ. The validation metrics are monotonic as we report the best values up to each number of iterations.

5 Experiments

We empirically validate the importance of momentum tuning and evaluate YELLOWFIN in both synchronous (single-node) and asynchronous settings. In synchronous settings, we first demonstrate that, with hand-tuning, momentum SGD is competitive with Adam, a state-of-the-art adaptive method. Then, we evaluate YELLOWFIN without any hand tuning in comparison to hand-tuned Adam and momentum SGD. In asynchronous settings, we show that closed-loop YELLOWFIN accelerates with momentum closed-loop control, significantly outperforming Adam.

We evaluate on convolutional neural networks (CNN) and recurrent neural networks (RNN). For CNN, we train ResNet [27] for image recognition on CIFAR10 and CIFAR100 [28]. For RNN, we train LSTMs for character-level language modeling with the TinyShakespeare (TS) dataset [29], word-level language modeling with the Penn TreeBank (PTB) [30], and constituency parsing on the Wall Street Journal (WSJ) dataset [31]. We refer to Table 3 in Appendix H for model specifications. To eliminate influences of a specific random seed, in our synchronous and asynchronous experiments, the training loss and validation metrics are averaged from 3 runs using different random seeds.

5.1 Synchronous experiments

We tune Adam and momentum SGD on learning rate grids with prescribed momentum 0.9 for SGD. We fix the parameters of Algorithm 1 in all experiments, i.e. YELLOWFIN runs *without any* hand tuning. We provide full specifications, including the learning rate (grid) and the number of

iterations we train on each model in Appendix I. For visualization purposes, we smooth training losses with a uniform window of width 1000. For Adam and momentum SGD on each model, we pick the configuration achieving the lowest averaged smoothed loss. To compare two algorithms, we record the lowest smoothed loss achieved by both. Then the speedup is reported as the ratio of iterations to achieve this loss. We use this setup to validate our claims.

	CIFAR10	CIFAR100	PTB	TS	WSJ
Adam mom. SGD	1x 1.71x	1x 1.87x		1x 2.49x	
YF	1.93x	1.38x	0.77x	3.28x	2.33x

Table 2: The speedup of YELLOWFIN and tuned momentum SGD over tuned Adam on ResNet and LSTM models.

Momentum SGD is competitive with adaptive methods In Table 2, we compare tuned momentum SGD and tuned Adam on ResNets with training losses shown in Figure 8 in Appendix J. We can observe that momentum SGD achieves 1.71x and 1.87x speedup to tuned Adam on CIFAR10 and CIFAR100 respectively. In Figure 5 and Table 2, with the exception of PTB LSTM, momentum SGD also produces better training loss, as well as better validation perplexity in language modeling and validation F1 in parsing. For the parsing task, we also compare with tuned Vanilla SGD and AdaGrad, which are used in the NLP community. Figure 5 (right) shows that fixed momentum 0.9 can already speedup Vanilla SGD by 2.73x, achieving observably better validation F1. We refer to Appendix J.2 for further discussion on the importance of momentum adaptivity in YELLOWFIN.

YellowFin can match hand-tuned momentum SGD and can outperform hand-tuned Adam In our experiments, YELLOWFIN, without any hand-tuning, yields training loss matching hand-tuned momentum SGD for all the ResNet and LSTM models in Figure 5 and 8. When comparing to tuned Adam in Table 2, except being slightly slower on PTB LSTM, YELLOWFIN achieves 1.38x to 3.28x speedups in training losses on the other four models. *More importantly*, YELLOWFIN *consistently shows better validation metrics than tuned Adam in Figure 5*. It demonstrates that YELLOWFIN can match tuned momentum SGD and outperform tuned state-of-the-art adaptive optimizers. In Appendix J.4, we show YELLOWFIN further speeding up with finer-grain manual learning rate tuning.

5.2 Asynchronous experiments

In this section, we evaluate closed-loop YELLOWFIN with focus on the number of iterations to reach a certain solution. To that end, we run 16 asynchronous workers on a single machine and force them to update the model in a round-robin fashion, i.e. the gradient is delayed for 15 iterations. Figure 1 (right) presents training losses on the CIFAR100 ResNet, using YELLOWFIN in Algorithm 1, closedloop YELLOWFIN in Algorithm 5 and Adam with the learning rate achieving the best smoothed loss in Section 5.1. We can observe closed-loop YELLOWFIN achieves 20.1x speedup to YELLOWFIN, and consequently a 2.69x speedup to Adam. This demonstrates that (1) closed-loop YELLOWFIN accelerates by reducing algorithmic momentum to compensate for asynchrony and (2) can converge in less iterations than Adam in asynchronous-parallel training.

6 Related work

Many techniques have been proposed on tuning hyperparameters for optimizers. General hyperparameter tuning approaches, such as random search [8] and Bayesian approaches [9, 32], can directly tune optimizers. As another trend, adaptive methods, including AdaGrad [10], RMSProp [11] and Adam [12], uses per-dimension learning rate. Schaul et al. [23] use a noisy quadratic model similar to ours to tune the learning rate in Vanilla SGD. However they do not use momentum which is essential in training modern neural nets. Existing adaptive momentum approach either consider the deterministic setting [33, 34, 35, 36, 37, 38] or only analyze the stochastic setting with O(1/t)learning rate [39]. In contrast, we aim at practical momentum adaptivity for stochastically training neural nets.

7 Discussion

We presented YELLOWFIN, the first optimization method that automatically tunes momentum as well as the learning rate of momentum SGD. YELLOWFIN outperforms the state-of-the-art adaptive optimizers on a large class of models both in synchronous and asynchronous settings. It estimates statistics purely from the gradients of a running system, and then tunes the hyperparameters of momentum SGD based on noisy, local quadratic approximations. As future work, we believe that more accurate curvature estimation methods, like the *bbprop* method [40] can further improve YELLOWFIN. We also believe that our closed-loop momentum control mechanism in Section 4 could accelerate other adaptive methods in asynchronous-parallel settings.

8 Acknowledgements

We are grateful to Christopher Ré for his valuable guidance and support. We thank Bryan He, Paroma Varma, Chris De Sa, Tri Dao, Albert Gu, Fred Sala, Alex Ratner and Theodoros Rekatsinas for helpful discussions and feedbacks. We gratefully acknowledge the support of the D3M program under No. FA8750-17-2-0095. Any opinions, findings, and conclusions or recommendations expressed in this material are those of the authors and do not necessarily reflect the views of DARPA or the U.S. government.

References

- Boris T Polyak. Some methods of speeding up the convergence of iteration methods. USSR Computational Mathematics and Mathematical Physics, 4(5):1–17, 1964.
- [2] Yurii Nesterov. A method of solving a convex programming problem with convergence rate o (1/k2). In Soviet Mathematics Doklady, volume 27, pages 372–376, 1983.

- [3] Ilya Sutskever, James Martens, George Dahl, and Geoffrey Hinton. On the importance of initialization and momentum in deep learning. In *Proceedings of the 30th international conference* on machine learning (ICML-13), pages 1139–1147, 2013.
- [4] Yoshua Bengio. Practical recommendations for gradient-based training of deep architectures. In Neural networks: Tricks of the trade, pages 437–478. Springer, 2012.
- [5] Genevieve B Orr and Klaus-Robert Müller. Neural networks: tricks of the trade. Springer, 2003.
- [6] Yoshua Bengio et al. Deep learning of representations for unsupervised and transfer learning. ICML Unsupervised and Transfer Learning, 27:17–36, 2012.
- [7] Léon Bottou. Stochastic gradient descent tricks. In Neural networks: Tricks of the trade, pages 421–436. Springer, 2012.
- [8] James Bergstra and Yoshua Bengio. Random search for hyper-parameter optimization. Journal of Machine Learning Research, 13(Feb):281–305, 2012.
- [9] Jasper Snoek, Hugo Larochelle, and Ryan P Adams. Practical bayesian optimization of machine learning algorithms. In Advances in neural information processing systems, pages 2951–2959, 2012.
- [10] John Duchi, Elad Hazan, and Yoram Singer. Adaptive subgradient methods for online learning and stochastic optimization. *Journal of Machine Learning Research*, 12(Jul):2121–2159, 2011.
- [11] Tijmen Tieleman and Geoffrey Hinton. Lecture 6.5-rmsprop: Divide the gradient by a running average of its recent magnitude. COURSERA: Neural networks for machine learning, 4(2), 2012.
- [12] Diederik Kingma and Jimmy Ba. Adam: A method for stochastic optimization. arXiv preprint arXiv:1412.6980, 2014.
- [13] Danqi Chen, Jason Bolton, and Christopher D Manning. A thorough examination of the cnn/daily mail reading comprehension task. arXiv preprint arXiv:1606.02858, 2016.
- [14] Jonas Gehring, Michael Auli, David Grangier, Denis Yarats, and Yann N Dauphin. Convolutional sequence to sequence learning. arXiv preprint arXiv:1705.03122, 2017.
- [15] Ashia C Wilson, Rebecca Roelofs, Mitchell Stern, Nathan Srebro, and Benjamin Recht. The marginal value of adaptive gradient methods in machine learning. arXiv preprint arXiv:1705.08292, 2017.
- [16] Razvan Pascanu, Tomas Mikolov, and Yoshua Bengio. On the difficulty of training recurrent neural networks. In *International Conference on Machine Learning*, pages 1310–1318, 2013.
- [17] Ioannis Mitliagkas, Ce Zhang, Stefan Hadjis, and Christopher Ré. Asynchrony begets momentum, with an application to deep learning. arXiv preprint arXiv:1605.09774, 2016.
- [18] Yurii Nesterov. Introductory lectures on convex optimization: A basic course, volume 87. Springer Science & Business Media, 2013.

- [19] Laurent Lessard, Benjamin Recht, and Andrew Packard. Analysis and design of optimization algorithms via integral quadratic constraints. SIAM Journal on Optimization, 26(1):57–95, 2016.
- [20] Simon Foucart. University Lecture, 2012. URL http://www.math.drexel.edu/~foucart/ TeachingFiles/F12/M504Lect6.pdf.
- [21] John Duchi. Fisher information., 2016. URL https://web.stanford.edu/class/stats311/ Lectures/lec-09.pdf.
- [22] Razvan Pascanu and Yoshua Bengio. Revisiting natural gradient for deep networks. arXiv preprint arXiv:1301.3584, 2013.
- [23] Tom Schaul, Sixin Zhang, and Yann LeCun. No more pesky learning rates. ICML (3), 28: 343–351, 2013.
- [24] Christian Szegedy, Wojciech Zaremba, Ilya Sutskever, Joan Bruna, Dumitru Erhan, Ian Goodfellow, and Rob Fergus. Intriguing properties of neural networks. arXiv preprint arXiv:1312.6199, 2013.
- [25] Feng Niu, Benjamin Recht, Christopher Re, and Stephen Wright. Hogwild: A lock-free approach to parallelizing stochastic gradient descent. In Advances in Neural Information Processing Systems, pages 693–701, 2011.
- [26] Ce Zhang and Christopher Ré. Dimmwitted: A study of main-memory statistical analytics. PVLDB, 7(12):1283-1294, 2014. URL http://www.vldb.org/pvldb/vol7/p1283-zhang.pdf.
- [27] Kaiming He, Xiangyu Zhang, Shaoqing Ren, and Jian Sun. Deep residual learning for image recognition. In Proceedings of the IEEE Conference on Computer Vision and Pattern Recognition, pages 770–778, 2016.
- [28] Alex Krizhevsky, Vinod Nair, and Geoffrey Hinton. The cifar-10 dataset, 2014.
- [29] Andrej Karpathy, Justin Johnson, and Li Fei-Fei. Visualizing and understanding recurrent networks. arXiv preprint arXiv:1506.02078, 2015.
- [30] Mitchell P Marcus, Mary Ann Marcinkiewicz, and Beatrice Santorini. Building a large annotated corpus of english: The penn treebank. *Computational linguistics*, 19(2):313–330, 1993.
- [31] Do Kook Choe and Eugene Charniak. Parsing as language modeling.
- [32] Frank Hutter, Holger H Hoos, and Kevin Leyton-Brown. Sequential model-based optimization for general algorithm configuration. *LION*, 5:507–523, 2011.
- [33] Thore Graepel and Nicol N Schraudolph. Stable adaptive momentum for rapid online learning in nonlinear systems. In *International Conference on Artificial Neural Networks*, pages 450–455. Springer, 2002.
- [34] Mohammad Zubair Rehman and Nazri Mohd Nawi. The effect of adaptive momentum in improving the accuracy of gradient descent back propagation algorithm on classification problems. In *International Conference on Software Engineering and Computer Systems*, pages 380–390. Springer, 2011.

- [35] Alaa Ali Hameed, Bekir Karlik, and Mohammad Shukri Salman. Back-propagation algorithm with variable adaptive momentum. *Knowledge-Based Systems*, 114:79–87, 2016.
- [36] DJ Swanston, JM Bishop, and Richard James Mitchell. Simple adaptive momentum: new algorithm for training multilayer perceptrons. *Electronics Letters*, 30(18):1498–1500, 1994.
- [37] Nikolaos Ampazis and Stavros J Perantonis. Levenberg-marquardt algorithm with adaptive momentum for the efficient training of feedforward networks. In Neural Networks, 2000. IJCNN 2000, Proceedings of the IEEE-INNS-ENNS International Joint Conference on, volume 1, pages 126–131. IEEE, 2000.
- [38] G Qiu, MR Varley, and TJ Terrell. Accelerated training of backpropagation networks by using adaptive momentum step. *Electronics letters*, 28(4):377–379, 1992.
- [39] Todd K Leen and Genevieve B Orr. Optimal stochastic search and adaptive momentum. In Advances in neural information processing systems, pages 477–484, 1994.
- [40] James Martens, Ilya Sutskever, and Kevin Swersky. Estimating the hessian by back-propagating curvature. arXiv preprint arXiv:1206.6464, 2012.
- [41] Chenzhuo Zhu, Song Han, Huizi Mao, and William J Dally. Trained ternary quantization. arXiv preprint arXiv:1612.01064, 2016.
- [42] Ian Goodfellow, Yoshua Bengio, and Aaron Courville. Deep Learning. MIT Press, 2016. http://www.deeplearningbook.org.
- [43] Stefan Hadjis, Ce Zhang, Ioannis Mitliagkas, Dan Iter, and Christopher Ré. Omnivore: An optimizer for multi-device deep learning on cpus and gpus. arXiv preprint arXiv:1606.04487, 2016.
- [44] Saining Xie, Ross Girshick, Piotr Dollár, Zhuowen Tu, and Kaiming He. Aggregated residual transformations for deep neural networks. arXiv preprint arXiv:1611.05431, 2016.
- [45] Ofir Press and Lior Wolf. Using the output embedding to improve language models. arXiv preprint arXiv:1608.05859, 2016.

A Proof of Lemma 3

To prove Lemma 3, we first prove a more generalized version in Lemma 7. By restricting f to be a one dimensional quadratics function, the generalized curvature h_t itself is the only eigenvalue. We can prove Lemma 3 as a straight-forward corollary. Lemma 7 also implies, in the multiple dimensional correspondence of (4), the spectral radius $\rho(\mathbf{A}_t) = \sqrt{\mu}$ if the curvature on all eigenvector directions (eigenvalue) satisfies (6).

Lemma 7. Let the gradients of a function f be described by

$$\nabla f(\boldsymbol{x}_t) = \boldsymbol{H}(\boldsymbol{x}_t)(\boldsymbol{x}_t - \boldsymbol{x}^*), \qquad (17)$$

with $H(x_t) \in \mathbb{R}^n \mapsto \mathbb{R}^{n \times n}$. Then the momentum update can be expressed as a linear operator:

$$\begin{pmatrix} \boldsymbol{y}_{t+1} \\ \boldsymbol{y}_t \end{pmatrix} = \begin{pmatrix} \boldsymbol{I} - \alpha \boldsymbol{H}(\boldsymbol{x}_t) + \mu \boldsymbol{I} & -\mu \boldsymbol{I} \\ \boldsymbol{I} & \boldsymbol{0} \end{pmatrix} \begin{pmatrix} \boldsymbol{y}_t \\ \boldsymbol{y}_{t-1} \end{pmatrix} = \boldsymbol{A}_t \begin{pmatrix} \boldsymbol{y}_t \\ \boldsymbol{y}_{t-1} \end{pmatrix},$$
(18)

where $\boldsymbol{y}_t \triangleq \boldsymbol{x}_t - \boldsymbol{x}^*$. Now, assume that the following condition holds for all eigenvalues $\lambda(\boldsymbol{H}(\boldsymbol{x}_t))$ of $\boldsymbol{H}(\boldsymbol{x}_t)$:

$$\frac{(1-\sqrt{\mu})^2}{\alpha} \le \lambda(\boldsymbol{H}(\boldsymbol{x}_t)) \le \frac{(1+\sqrt{\mu})^2}{\alpha}.$$
(19)

then the spectral radius of A_t is controlled by momentum with $\rho(A_t) = \sqrt{\mu}$.

Proof. Let λ_t be an eigenvalue of matrix A_t , it gives det $(A_t - \lambda_t I) = 0$. We define the blocks in A_t as $C = I - \alpha H_t + \mu I - \lambda_t I$, $D = -\mu I$, E = I and $F = -\lambda_t I$ which gives

$$\det \left(\boldsymbol{A}_{t} - \lambda_{t} \boldsymbol{I} \right) = \det \boldsymbol{F} \det \left(\boldsymbol{C} - \boldsymbol{D} \boldsymbol{F}^{-1} \boldsymbol{E} \right) = 0$$

assuming generally F is invertible. Note we use $H_t \triangleq H(x_t)$ for simplicity in writing. The equation det $(C - DF^{-1}E) = 0$ implies that

$$\det\left(\lambda_t^2 \boldsymbol{I} - \lambda_t \boldsymbol{M}_t + \mu \boldsymbol{I}\right) = 0 \tag{20}$$

with $\boldsymbol{M}_t = (\boldsymbol{I} - \alpha \boldsymbol{H}_t + \mu \boldsymbol{I})$. In other words, λ_t satisfied that $\lambda_t^2 - \lambda_t \lambda(\boldsymbol{M}_t) + \mu = 0$ with $\lambda(\boldsymbol{M}_t)$ being one eigenvalue of \boldsymbol{M}_t . I.e.

$$\lambda_t = \frac{\lambda(\boldsymbol{M}_t) \pm \sqrt{\lambda(\boldsymbol{M}_t)^2 - 4\mu}}{2} \tag{21}$$

On the other hand, (19) guarantees that $(1-\alpha\lambda(\boldsymbol{H}_t)+\mu)^2 \leq 4\mu$. We know both \boldsymbol{H}_t and $\boldsymbol{I}-\alpha\boldsymbol{H}_t+\mu\boldsymbol{I}$ are symmetric. Thus for all eigenvalues $\lambda(\boldsymbol{M}_t)$ of \boldsymbol{M}_t , we have $\lambda(\boldsymbol{M}_t)^2 = (1-\alpha\lambda(\boldsymbol{H}_t)+\mu)^2 \leq 4\mu$ which guarantees $|\lambda_t| = \sqrt{\mu}$ for all λ_t . As the spectral radius is equal to the magnitude of the largest eigenvalue of \boldsymbol{A}_t , we have the spectral radius of \boldsymbol{A}_t being $\sqrt{\mu}$.

B Proof of Lemma 5

We first prove Lemma 8 and Lemma 9 as preparation for the proof of Lemma 5. After the proof for one dimensional case, we discuss the trivial generalization to multiple dimensional case.

Lemma 8. Let the h be the curvature of a one dimensional quadratic function f and $\overline{x}_t = \mathbb{E}x_t$. We assume, without loss of generality, the optimum point of f is $x^* = 0$. Then we have the following recurrence

$$\begin{pmatrix} \overline{x}_{t+1} \\ \overline{x}_t \end{pmatrix} = \begin{pmatrix} 1 - \alpha h + \mu & -\mu \\ 1 & 0 \end{pmatrix}^t \begin{pmatrix} x_1 \\ x_0 \end{pmatrix}$$
(22)

Proof. From the recurrence of momentum SGD, we have

$$\mathbb{E}x_{t+1} = \mathbb{E}[x_t - \alpha \nabla f_{S_t}(x_t) + \mu(x_t - x_{t-1})]$$

$$= \mathbb{E}_{x_t}[x_t - \alpha \mathbb{E}_{S_t} \nabla f_{S_t}(x_t) + \mu(x_t - x_{t-1})]$$

$$= \mathbb{E}_{x_t}[x_t - \alpha h x_t + \mu(x_t - x_{t-1})]$$

$$= (1 - \alpha h + \mu)\overline{x}_t - \mu \overline{x}_{t-1}$$

By putting the equation in to matrix form, (22) is a straight-forward result from unrolling the recurrence for t times. Note as we set $x_1 = x_0$ with no uncertainty in momentum SGD, we have $[\overline{x}_0, \overline{x}_1] = [x_0, x_1]$.

Lemma 9. Let $U_t = \mathbb{E}(x_t - \overline{x}_t)^2$ and $V_t = \mathbb{E}(x_t - \overline{x}_t)(x_{t-1} - \overline{x}_{t-1})$ with \overline{x}_t being the expectation of x_t . For quadratic function f(x) with curvature $h \in \mathbb{R}$, We have the following recurrence

$$\begin{pmatrix} U_{t+1} \\ U_t \\ V_{t+1} \end{pmatrix} = (\boldsymbol{I} - \boldsymbol{B}^{\top})(\boldsymbol{I} - \boldsymbol{B})^{-1} \begin{pmatrix} \alpha^2 C \\ 0 \\ 0 \end{pmatrix}$$
(23)

where

$$\boldsymbol{B} = \begin{pmatrix} (1 - \alpha h + \mu)^2 & \mu^2 & -2\mu(1 - \alpha h + \mu) \\ 1 & 0 & 0 \\ 1 - \alpha h + \mu & 0 & -\mu \end{pmatrix}$$
(24)

and $C = \mathbb{E}(\nabla f_{S_t}(x_t) - \nabla f(x_t))^2$ is the variance of gradient on minibatch S_t .

Proof. We prove by first deriving the recurrence for U_t and V_t respectively and combining them in to a matrix form. For U_t , we have

$$U_{t+1} = \mathbb{E}(x_{t+1} - \overline{x}_{t+1})^2$$

= $\mathbb{E}(x_t - \alpha \nabla f_{S_t}(x_t) + \mu(x_t - x_{t-1}) - (1 - \alpha h + \mu)\overline{x}_t + \mu\overline{x}_{t-1})^2$
= $\mathbb{E}(x_t - \alpha \nabla f(x_t) + \mu(x_t - x_{t-1}) - (1 - \alpha h + \mu)\overline{x}_t + \mu\overline{x}_{t-1} + \alpha(\nabla f(x_t) - \nabla f_{S_t}(x_t)))^2$
= $\mathbb{E}((1 - \alpha h + \mu)(x_t - \overline{x}_t) - \mu(x_{t-1} - \overline{x}_{t-1}))^2 + \alpha^2 \mathbb{E}(\nabla f(x_t) - \nabla f_{S_t}(x_t))^2$
= $(1 - \alpha h + \mu)^2 \mathbb{E}(x_t - \overline{x}_t)^2 - 2\mu(1 - \alpha h + \mu)\mathbb{E}(x_t - \overline{x}_t)(x_{t-1} - \overline{x}_{t-1})$
+ $\mu^2 \mathbb{E}(x_{t-1} - \overline{x}_{t-1})^2 + \alpha^2 C$ (25)

where the cross terms cancels due to the fact $\mathbb{E}_{S_t}[\nabla f(x_t) - \nabla f_{S_t}(x_t)] = 0$ in the third equality.

For V_t , we can similarly derive

$$V_{t} = \mathbb{E}(x_{t} - \overline{x}_{t})(x_{t-1} - \overline{x}_{t-1})$$

= $\mathbb{E}((1 - \alpha h + \mu)(x_{t-1} - \overline{x}_{t-1}) - \mu(x_{t-2} - \overline{x}_{t-2}) + \alpha(\nabla f(x_{t}) - \nabla f_{S_{t}}(x_{t})))(x_{t-1} - \overline{x}_{t-1})$ (26)
= $(1 - \alpha h + \mu)\mathbb{E}(x_{t-1} - \overline{x}_{t-1})^{2} - \mu\mathbb{E}(x_{t-1} - \overline{x}_{t-1})(x_{t-2} - \overline{x}_{t-2})$

Again, the term involving $\nabla f(x_t) - \nabla f_{S_t}(x_t)$ cancels in the third equality as a results of $\mathbb{E}_{S_t}[\nabla f(x_t) - \nabla f_{S_t}(x_t)] = 0.$ (25) and (26) can be jointly expressed in the following matrix form

$$\begin{pmatrix} U_{t+1} \\ U_t \\ V_{t+1} \end{pmatrix} = \boldsymbol{B} \begin{pmatrix} U_t \\ U_{t-1} \\ V_t \end{pmatrix} + \begin{pmatrix} \alpha^2 C \\ 0 \\ 0 \end{pmatrix} = \sum_{i=0}^{t-1} \boldsymbol{B}^i \begin{pmatrix} \alpha^2 C \\ 0 \\ 0 \end{pmatrix} + \boldsymbol{B}^t \begin{pmatrix} U_1 \\ U_0 \\ V_1 \end{pmatrix} = (\boldsymbol{I} - \boldsymbol{B}^t)(\boldsymbol{I} - \boldsymbol{B})^{-1} \begin{pmatrix} \alpha^2 C \\ 0 \\ 0 \end{pmatrix}.$$
(27)

Note the second term in the second equality is zero because x_0 and x_1 are deterministic. Thus $U_1 = U_0 = V_1 = 0$.

According to Lemma 8 and 9, we have $\mathbb{E}(\overline{x}_t - x^*)^2 = (\boldsymbol{e}_1^\top \boldsymbol{A}^t[x_1, x_0]^\top)^2$ and $\mathbb{E}(x_t - \overline{x}_t)^2 = \alpha^2 C \boldsymbol{e}_1^\top (\boldsymbol{I} - \boldsymbol{B}^t)(\boldsymbol{I} - \boldsymbol{B})^{-1}\boldsymbol{e}_1$ where $\boldsymbol{e}_1 \in \mathbb{R}^n$ has all zero entries but the first dimension. Combining these two terms, we prove Lemma 5. Though the proof here is for one dimensional quadratics, it trivially generalizes to multiple dimensional quadratics. Specifically, we can decompose the quadratics along the eigenvector directions, and then apply Lemma 5 to each eigenvector direction using the corresponding curvature h (eigenvalue). By summing quantities in (11) for all eigenvector directions, we can achieve the multiple dimensional correspondence of (11).

C Proof of Lemma 6

Again we first present a proof of a multiple dimensional generalized version of Lemma 6. The proof of Lemma 6 is a one dimensional special case of Lemma 10. Lemma 10 also implies that for multiple dimension quadratics, the corresponding spectral radius $\rho(\mathbf{B}) = \mu$ if $\frac{(1-\sqrt{\mu})^2}{\alpha} \leq h \leq \frac{(1+\sqrt{\mu})^2}{\alpha}$ on all the eigenvector directions with h being the eigenvalue (curvature).

Lemma 10. Let $H \in \mathbb{R}^{n \times n}$ be a symmetric matrix and $\rho(B)$ be the spectral radius of matrix

$$\boldsymbol{B} = \begin{pmatrix} (\boldsymbol{I} - \alpha \boldsymbol{H} + \mu \boldsymbol{I})^{\top} (\boldsymbol{I} - \alpha \boldsymbol{H} + \mu \boldsymbol{I}) & \mu^{2} \boldsymbol{I} & -2\mu (\boldsymbol{I} - \alpha \boldsymbol{H} + \mu \boldsymbol{I}) \\ \boldsymbol{I} & \boldsymbol{0} & \boldsymbol{0} \\ \boldsymbol{I} - \alpha \boldsymbol{H} + \mu \boldsymbol{I} & \boldsymbol{0} & -\mu \boldsymbol{I} \end{pmatrix}$$
(28)

We have $\rho(\mathbf{B}) = \mu$ if all eigenvalues $\lambda(\mathbf{H})$ of \mathbf{H} satisfies

$$\frac{(1-\sqrt{\mu})^2}{\alpha} \le \lambda(\boldsymbol{H}) \le \frac{(1+\sqrt{\mu})^2}{\alpha}.$$
(29)

Proof. Let λ be an eigenvalue of matrix \boldsymbol{B} , it gives det $(\boldsymbol{B} - \lambda \boldsymbol{I}) = 0$ which can be alternatively expressed as

$$\det \left(\boldsymbol{B} - \lambda \boldsymbol{I} \right) = \det \boldsymbol{F} \det \left(\boldsymbol{C} - \boldsymbol{D} \boldsymbol{F}^{-1} \boldsymbol{E} \right) = 0$$
(30)

assuming **F** is invertible, i.e. $\lambda + \mu \neq 0$, where the blocks in **B**

$$oldsymbol{C} = \left(egin{array}{cc} oldsymbol{M}^{ op}oldsymbol{M} - \lambda oldsymbol{I} & \mu^2oldsymbol{I} \ oldsymbol{I} & -\lambdaoldsymbol{I} \end{array}
ight), oldsymbol{D} = \left(egin{array}{cc} -2\muoldsymbol{M} \ oldsymbol{O} \end{array}
ight), oldsymbol{E} = \left(egin{array}{cc} oldsymbol{M} \ oldsymbol{O} \end{array}
ight)^{ op}, oldsymbol{F} = -\muoldsymbol{I} - \lambdaoldsymbol{I}$$

with $M = I - \alpha H + \mu I$. (30) can be transformed using straight-forward algebra as

$$\det \begin{pmatrix} (\lambda - \mu) \boldsymbol{M}^{\top} \boldsymbol{M} - (\lambda + \mu) \lambda \boldsymbol{I} & (\lambda + \mu) \mu^{2} \boldsymbol{I} \\ (\lambda + \mu) \boldsymbol{I} & -(\lambda + \mu) \lambda \boldsymbol{I} \end{pmatrix} = 0$$
(31)

Using similar simplification technique as in (30), we can further simplify into

$$(\lambda - \mu) \det \left((\lambda + \mu)^2 \boldsymbol{I} - \lambda \boldsymbol{M}^\top \boldsymbol{M} \right) = 0$$
(32)

if $\lambda \neq \mu$, as $(\lambda + \mu)^2 \mathbf{I} - \lambda \mathbf{M}^\top \mathbf{M}$ is diagonalizable, we have $(\lambda + \mu)^2 - \lambda \lambda (\mathbf{M})^2 = 0$ with $\lambda(\mathbf{M})$ being an eigenvalue of symmetric \mathbf{M} . The analytic solution to the equation can be explicitly expressed as

$$\lambda = \frac{\lambda(M)^2 - 2\mu \pm \sqrt{(\lambda(M)^2 - 2\mu)^2 - 4\mu^2}}{2}.$$
(33)

When the condition in (29) holds, we have $\lambda(M)^2 = (1 - \alpha \lambda(H) + \mu)^2 \leq 4\mu$. One can verify that

$$(\lambda(\boldsymbol{M})^{2} - 2\mu)^{2} - 4\mu^{2} = (\lambda(\boldsymbol{M})^{2} - 4\mu)\lambda(\boldsymbol{M})^{2}$$

= $((1 - \alpha\rho(\boldsymbol{H}) + \mu)^{2} - 4\mu)\lambda(\boldsymbol{M})^{2}$
 ≤ 0 (34)

Thus the roots in (33) are conjugate with $|\lambda| = \mu$. In conclusion, the condition in (29) can guarantee all the eigenvalues of **B** has magnitude μ . Thus the spectral radius of **B** is controlled by μ .

D Analytical solution to (15)

The problem in (15) does not need iterative solver but has an analytical solution. Substituting only the second constraint, the objective becomes $p(x) = x^2 D^2 + (1-x)^4 / h_{\min}^2 C$ with $x = \sqrt{\mu} \in [0, 1)$. By setting the gradient of p(x) to 0, we can get a cubic equation whose root $x = \sqrt{\mu_p}$ can be computed in closed form using Vieta's substitution. As p(x) is uni-modal in [0, 1), the optimizer for (15) is exactly the maximum of μ_p and $(\sqrt{h_{\max}/h_{\min}} - 1)^2/(\sqrt{h_{\max}/h_{\min}} + 1)^2$, the right hand-side of the first constraint in (15).

E Practical implementation

In Section 3.2, we discuss estimators for learning rate and momentum tuning in YELLOWFIN. In our experiment practice, we have identified a few practical implementation details which are important for improving estimators. Zero-debias is proposed by Kingma and Ba [12], which accelerates the process where exponential average adapts to the level of original quantity in the beginning. We

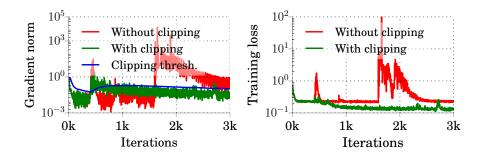


Figure 6: A variation of the LSTM architecture in [41] exhibits exploding gradients. The proposed adaptive gradient clipping threshold (blue) stabilizes the training loss.

applied zero-debias to all the exponential average quantities involved in our estimators. In some LSTM models, we observe that our estimated curvature may decrease quickly along the optimization process. In order to better estimate extremal curvature h_{\max} and h_{\min} with fast decreasing trend, we apply zero-debias exponential average on the logarithmic of $h_{\max,t}$ and $h_{\min,t}$, instead of directly on $h_{\max,t}$ and $h_{\min,t}$. Except from the above two techniques, we also implemented the slow start heuristic proposed by [23]. More specifically, we use $\alpha = \min\{\alpha_t, t \cdot \alpha_t/(10 \cdot w)\}$ as our learning rate with w as the size of our sliding window in h_{\max} and h_{\min} estimation. It discount the learning rate in the first $10 \cdot w$ steps and helps to keep the learning rate small in the beginning when the exponential averaged quantities are not accurate enough.

F Adaptive gradient clipping in YellowFin

Gradient clipping has been established in literature as a standard—almost necessary—tool for training such objectives [16, 42, 14]. However, the classic tradeoff between adaptivity and stability applies: setting a clipping threshold that is too low can hurt performance; setting it to be high, can compromise stability. YELLOWFIN, keeps running estimates of extremal gradient magnitude squares, h_{max} and h_{min} in order to estimate a generalized condition number. We posit that $\sqrt{h_{max}}$ is an ideal gradient norm threshold for adaptive clipping. In order to ensure robustness to extreme gradient spikes, like the ones in Figure 6, we also limit the growth rate of the envelope h_{max} in Algorithm 2 as follows:

$$h_{max} \leftarrow \beta \cdot h_{max} + (1 - \beta) \cdot \min\left\{h_{max,t}, 100 \cdot h_{max}\right\}$$
(35)

Our heuristics follows along the lines of classic recipes like [16]. However, instead of using the average gradient norm to clip, it uses a running estimate of the maximum norm h_{max} .

In Section 3.3, we saw that adaptive clipping stabilizes the training on objectives that exhibit exploding gradients. In Figure 7, we demonstrate that the adaptive clipping does not hurt performance on models that do not exhibit instabilities without clipping. Specifically, for both PTB LSTM and CIFAR10 ResNet, the difference between YELLOWFIN with and without adaptive clipping diminishes quickly.

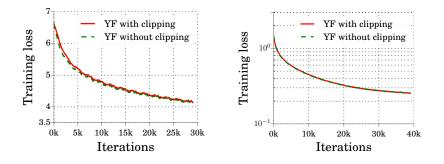


Figure 7: Training losses on PTB LSTM (left) and CIFAR10 ResNet (right) for YellowFin with and without adaptive clipping.

G Closed-loop YellowFin for asynchronous training

In Section 4, we briefly discuss the closed-loop momentum control mechanism in closed-loop YELLOWFIN. In this section, after presenting more preliminaries on asynchrony, we show with details on the mechanism: it measures the dynamics on a running system and controls momentum with a negative feedback loop.

Preliminaries Asynchrony is a popular parallelization technique [25] that avoids synchronization barriers. When training on M asynchronous workers, staleness (the number of model updates between a worker's read and write operations) is on average $\tau = M - 1$, i.e., the gradient in the SGD update is delayed by τ iterations as $\nabla f_{S_{t-\tau}}(x_{t-\tau})$. Asynchrony yields faster steps, but can increase the number of iterations to achieve the same solution, a tradeoff between hardware and statistical efficiency [26]. Mitliagkas et al. [17] interpret asynchrony as added momentum dynamics. Experiments in Hadjis et al. [43] support this finding, and demonstrate that reducing algorithmic momentum can compensate for asynchrony-induced momentum and significantly reduce the number of iterations for convergence. Motivated by that result, we use the model in (36), where the total momentum, μ_T , includes both asynchrony-induced and algorithmic momentum, μ , in (1).

$$\mathbb{E}[x_{t+1} - x_t] = \mu_T \mathbb{E}[x_t - x_{t-1}] - \alpha \mathbb{E} \nabla f(x_t)$$
(36)

We will use this expression to design an estimator for the value of total momentum, $\hat{\mu}_T$. This estimator is a basic building block of closed-loop YELLOWFIN, that removes the need to manually compensate for the effects of asynchrony.

Measuring the momentum dynamics Closed-loop YELLOWFIN estimates total momentum μ_T on a running system and uses a negative feedback loop to adjust algorithmic momentum accordingly. Equation (16) gives an estimate of $\hat{\mu}_T$ on a system with staleness τ , based on (16).

$$\hat{\mu}_{T} = \text{median}\left(\frac{x_{t-\tau} - x_{t-\tau-1} + \alpha \nabla_{S_{t-\tau-1}} f(x_{t-\tau-1})}{x_{t-\tau-1} - x_{t-\tau-2}}\right)$$
(37)

network	# layers	Conv 0	Unit 1s	Unit 2s	Unit 3s
CIFAR10 ResNet	110	$\begin{bmatrix} 3 \times 3, 4 \end{bmatrix}$	$\left[\begin{array}{rrr} 3\times3, & 4\\ 3\times3, & 4\end{array}\right]\times6$	$\left[\begin{array}{rrr} 3\times3, & 8\\ 3\times3, & 8\end{array}\right]\times6$	$\left[\begin{array}{rrr} 3\times3, & 16\\ 3\times3, & 16 \end{array}\right]\times6$
CIFAR100 ResNet	164	$\begin{bmatrix} 3 \times 3, 4 \end{bmatrix}$	$\left[\begin{array}{rrrr}1\times1,&16\\3\times3,&16\\1\times1,&64\end{array}\right]\times6$	$\left[\begin{array}{rrrr} 1 \times 1, & 32\\ 3 \times 3, & 32\\ 1 \times 1, & 128 \end{array}\right] \times 6$	$\left[\begin{array}{rrrr}1\times1,&64\\3\times3,&64\\1\times1,&256\end{array}\right]\times6$
network	# layers	Word Embed.	Layer 1	Layer 2	Layer 3
TS LSTM	2	$[65\ {\rm vocab},\ 128\ {\rm dim}]$	128 hidden units	128 hidden units	_
PTB LSTM	2	$[10000\ {\rm vocab},\ 200\ {\rm dim}]$	200 hidden units	200 hidden units	_
WSJ LSTM	3	$[6922\ {\rm vocab},\ 500\ {\rm dim}]$	500 hidden units	500 hidden units	500 hidden units

Table 3: Specification of ResNet and LSTM model architectures.

We use τ -stale model values to match the staleness of the gradient, and perform all operations in an elementwise fashion. This way we get a total momentum measurement from each variable; the median combines them into a more robust estimate.

Closing the asynchrony loop Given a reliable measurement of μ_T , we can use it to adjust the value of algorithmic momentum so that the total momentum matches the *target momentum* as decided by YELLOWFIN in Algorithm 1. Closed-loop YELLOWFIN in Algorithm 5 uses a simple negative feedback loop to achieve the adjustment.

Algorithm 5 Closed-loop YellowFin				
1: Input: $\mu \leftarrow 0, \alpha \leftarrow 0.0001, \gamma \leftarrow 0.01, \tau$ (staleness)				
2: for $t \leftarrow 1$ to T do				
3: $x_t \leftarrow x_{t-1} + \mu(x_{t-1} - x_{t-2}) - \alpha \nabla_{S_t} f(x_{t-\tau-1})$				
4: $\mu^*, \alpha \leftarrow \text{YELLOWFIN}(\nabla_{S_t} f(x_{t-\tau-1}), \beta)$				
5: $\hat{\mu}_T \leftarrow \text{median}\left(\frac{x_{t-\tau} - x_{t-\tau-1} + \alpha \nabla s_{t-\tau-1} f(x_{t-\tau-1})}{x_{t-\tau-1} - x_{t-\tau-2}}\right)$	\triangleright Measuring total momentum			
6: $\mu \leftarrow \mu + \gamma \cdot (\mu^* - \hat{\mu_T})$	\triangleright Closing the loop			
7: end for				

H Model specification

The model specification is shown in Table 3 for all the experiments in Section 5. CIRAR10 ResNet uses the regular ResNet units while CIFAR100 ResNet uses the bottleneck units. Only the convolutional layers are shown with filter size, filter number as well as the repeating count of the units. The layer counting for ResNets also includes batch normalization and Relu layers. The LSTM models are also diversified for different tasks with different vocabulary sizes, word embedding dimensions and number of layers.

I Specification for synchronous experiments

In Section 5.1, we demonstrate the synchronous experiments with extensive discussions. For the reproducibility, we provide here the specification of learning rate grids. The number of iterations as well as epochs, i.e. the number of passes over the full training sets, are also listed for completeness. For YELLOWFIN in all the experiments in Section 5, we uniformly use sliding window size 20 for extremal curvature estimation and $\beta = 0.999$ for smoothing. For momentum SGD and Adam, we use the following configurations.

- CIFAR10 ResNet
 - 40k iterations (~114 epochs)
 - Momentum SGD learning rates $\{0.001, 0.01(best), 0.1, 1.0\}$, momentum 0.9
 - Adam learning rates $\{0.0001, 0.001(best), 0.01, 0.1\}$
- CIFAR100 ResNet
 - 120k iterations (~341 epochs)
 - Momentum SGD learning rates $\{0.001, 0.01(best), 0.1, 1.0\}$, momentum 0.9
 - Adam learning rates {0.00001, 0.0001(best), 0.001, 0.01}
- PTB LSTM
 - -30k iterations (~13 epochs)
 - Momentum SGD learning rates $\{0.01, 0.1, 1.0(\text{best}), 10.0\}$, momentum 0.9
 - Adam learning rates {0.0001, 0.001(best), 0.01, 0.1}
- TS LSTM
 - $-\sim 21$ k iterations (50 epochs)
 - Momentum SGD learning rates $\{0.05, 0.1, 0.5, 1.0(\text{best}), 5.0\}$, momentum 0.9
 - Adam learning rates {0.0005, 0.001, 0.005(best), 0.01, 0.05}
 - Decrease learning rate by factor 0.97 every epoch for all optimizers, following the design by Karpathy et al. [29].
- WSJ LSTM
 - ~ 120 k iterations (50 epochs)
 - Momentum SGD learning rates $\{0.05, 0.1, 0.5(best), 1.0, 5.0\}$, momentum 0.9
 - Adam learning rates {0.0001, 0.0005, 0.001(best), 0.005, 0.01}
 - Vanilla SGD learning rates $\{0.05, 0.1, 0.5, 1.0(best), 5.0\}$
 - Adagrad learning rates $\{0.05, 0.1, 0.5(best), 1.0, 5.0\}$
 - Decrease learning rate by factor 0.9 every epochs after 14 epochs for all optimizers, following the design by Choe and Charniak [31].

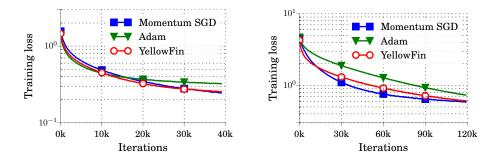


Figure 8: Training loss for ResNet on 100-layer CIFAR10 ResNet (left) and 164-layer CIFAR100 bottleneck ResNet.

J Additional experiment results

J.1 Training losses on CIFAR10 and CIFAR100 ResNet

In Figure 8, we demonstrate the training loss on CIFAR10 ResNet and CIFAR100 ResNet. Specifically, YELLOWFIN can match the performance of hand-tuned momentum SGD, and achieves 1.93x and 1.38x speedup comparing to hand-tuned Adam respectively on CIFAR10 and CIFAR100 ResNet.

J.2 Importance of momentum adaptivity

To further emphasize the importance of momentum adaptivity in YELLOWFIN, we run YF on CIFAR100 ResNet and TS LSTM. In the experiments, YELLOWFIN tunes the learning rate. Instead of also using the momentum tuned by YF, we continuously feed prescribed momentum value 0.0 and 0.9 to the underlying momentum SGD optimizer which YF is tuning. In Figure 9, when comparing to YELLOWFIN with prescribed momentum 0.0 or 0.9, YELLOWFIN with adaptively tuned momentum achieves observably faster convergence on both TS LSTM and CIFAR100 ResNet. It empirically demonstrates the essential role of momentum adaptivity in YELLOWFIN.

J.3 Tuning momentum can improve Adam in async.-parallel setting

We conduct experiments on PTB LSTM with 16 asynchronous workers using Adam using the same protocol as in Section 5.2. Fixing the learning rate to the value achieving the lowest smoothed loss in Section 5.1, we sweep the smoothing parameter β_1 [12] of the first order moment estimate in grid $\{-0.2, 0.0, 0.3, 0.5, 0.7, 0.9\}$. β_1 serves the same role as momentum in SGD and we call it the momentum in Adam. Figure 10 shows tuning momentum for Adam under asynchrony gives measurably better training loss. This result emphasizes the importance of momentum tuning in asynchronous settings and suggests that state-of-the-art adaptive methods can perform sub-optimally when using prescribed momentum.

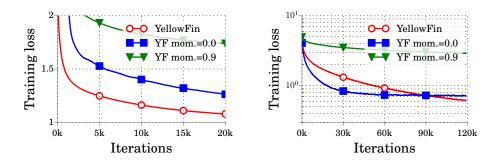


Figure 9: Training loss comparison between YELLOWFIN with adaptive momentum and YELLOWFIN with fixed momentum value. This comparison is conducted on TS LSTM (left) and CIFAR100 ResNet (right).

J.4 Accelerating YellowFin with finer grain learning rate tuning

As an adaptive tuner, YELLOWFIN does not involve manual tuning. It can present faster development iterations on model architectures than grid search on optimizer hyperparameters. In deep learning practice for computer vision and natural language processing, after fixing the model architecture, extensive optimizer tuning (e.g. grid search or random search) can further improve the performance of a model. A natural question to ask is can we also slightly tune YELLOWFIN to accelerate convergence and improve the model performance. Specifically, we can manually multiply a positive number, the learning rate factor, to the auto-tuned learning rate in YELLOWFIN to further accelerate.

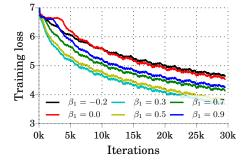


Figure 10: Hand-tuning Adam's momentum under asynchrony.

In this section, we empirically demonstrate the effectiveness of learning rate factor on a 29-layer ResNext (2x64d) [44] on CIFAR10 and a Tied LSTM model [45] with 650 dimensions for word embedding and two hidden units layers on the PTB dataset. When running YELLOWFIN, we search for the optimal learning rate factor in grid $\{\frac{1}{3}, 0.5, 1, 2$ (best for ResNext), 3(best for Tied LSTM), 10}. Similarly, we search the same learning rate factor grid for Adam, multiplying the factor to its default learning rate 0.001. To further strengthen the performance of Adam as a baseline, we also run it on conventional logarithmic learning rate grid $\{5e^{-5}, 1e^{-4}, 5e^{-4}, 1e^{-3}, 5e^{-3}\}$ for ResNext and $\{1e^{-4}, 5e^{-4}, 1e^{-3}, 5e^{-3}, 1e^{-2}\}$ for Tied LSTM. We report the best metric from searching the union of learning rate factor grid and logarithmic learning rate grid as searched Adam results. Empirically, learning factor $\frac{1}{3}$ and 1.0 works best for Adam respectively on ResNext and Tied LSTM.

As shown in Figure 11, with the searched best learning rate factor, YELLOWFIN can improve validation perplexity on Tied LSTM from 88.7 to 80.5, an improvement of more than 9%. Similarly, the searched learning rate factor can improve test accuracy from 92.63 to 94.75 on ResNext. More importantly, we can observe, with learning rate factor search on the two models, YELLOWFIN can

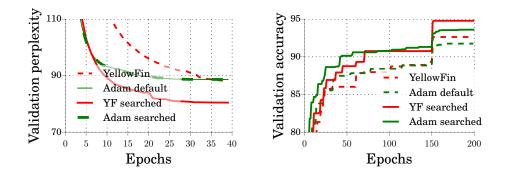


Figure 11: Validation perplexity on Tied LSTM and validation accuracy on ResNext. Learning rate fine-tuning using grid-searched factor can further improve the performance of YELLOWFIN in Algorithm 1. YELLOWFIN with learning factor search can outperform hand-tuned Adam on validation metrics on both models.

achieve better validation metric than the searched Adam results. It demonstrates that finer-grain learning rate tuning, i.e. the learning rate factor search, can be effectively applied on YELLOWFIN to improve the performance of deep learning models.