Dimerization in ultracold spinor gases with Zeeman splitting

Michael Weyrauch¹ and Mykhailo V. Rakov²

¹ Physikalisch-Technische Bundesanstalt, Bundesallee 100, D-38116 Braunschweig, Germany and

² Kyiv National Taras Shevchenko University, 64/13 Volodymyrska Street, Kyiv 01601, Ukraine

Two recent publications report different boundaries for the dimerized phase of the bilinearbiquadratic spin-1 Heisenberg model with quadratic Zeeman effect. We address these discrepancies for the biquadratic model with quadratic Zeeman term and explain the differences.

PACS numbers: 71.27.+a, 75.10.Pq

I. INTRODUCTION

Ultracold atoms trapped in optical lattices are ideally suited for investigations of the phase structure and phase transitions of strongly interacting quantum many-body systems. A prominent example is the superfluid to Mott insulator transition studied in Ref. [1] using Rubidium Bose-Einstein condensates. In the Mott insulating phase the spinor gases show a multitude of magnetic phases thus providing amble possibilities for studies of quantum magnetism in different dimensionalities and insight into conventional as well as topological phases.

In certain limits such systems may be modelled by spin lattice Hamiltonians $H = \sum_{i=1}^{N} h_{i,i+1}$ with nearest-neighbor interactions only [2]. A prominent example is the one-dimensional bilinear-biquadratic spin-1 Heisenberg model with quadratic Zeeman term

$$h_{i,i+1} = \cos\theta \, \vec{S}_i \otimes \vec{S}_{i+1} + \sin\theta \, (\vec{S}_i \otimes \vec{S}_{i+1})^2 + D \, (S_i^z)^2 \ (1)$$

and S_i^{ν} the spin-1 SU(2) matrix representations ($\nu = x, y, z$, and $i = 1, \ldots N$ with $N + 1 \rightarrow 1$). This model shows a rich phase structure, and a rather complete overview was recently given by Rodriguez *et al.* [3] and De Chiara, Lewenstein, and Sanpera [4] as a function of θ and the Zeeman strength D.

Despite qualitative agreement, the results of the two groups disagree significantly concerning the extension of the dimerized phase. In Ref. [4] the dimerized phase extends from some undefined D < -2 up to about $D \simeq 0.03$ at $\theta = -\pi/2$. On the contrary, the authors of Ref. [3] find a dimerized phase in the parameter range $-0.3 \leq D \leq 0.6$ at this θ . The methods employed in both papers are rather different: In Ref. [3] the boundaries of the dimerized phase are obtained using level spectroscopy [5] in relatively small spin rings ($N \leq 16$), while in Ref. [4] the dimerization order parameter is calculated from numerically obtained ground states of spin chains up to N = 204.

It is the purpose of the present paper to address this discrepancy using variants of both methods in parallel. To this end we determine both the spectrum as well as the order parameter at $\theta = -\frac{\pi}{2}$ as a function of the Zeeman coupling *D*. Calculations will be performed for systems with periodic boundary conditions (spin rings) using our own matrix product state (MPS) algorithm for systems up to 100 sites [6–8].

At $\theta = -\frac{\pi}{2}$ and D = 0 only the biquadratic term remains in (1) which is SU(3) symmetric [9], i.e. it may be rewritten as a bilinear model in terms of the threedimensional Gell-Mann SU(3) 'quark' (λ) and 'antiquark' ($\overline{\lambda}$) triplet representations,

$$h_{i,i+1} = -8\vec{\lambda}_i \otimes \vec{\bar{\lambda}}_{i+1} - \frac{4}{3}\,\mathbb{1}.$$
 (2)

The quadratic Zeeman term, which in terms of Gell-Mann matrices reads as $2D(1/3 \ 1 + \lambda_3 - \lambda_8)$, reduces the symmetry from SU(3) to SU(2), i.e. the Gell-Mann triplet splits into an SU(2) spin- $\frac{1}{2}$ duplet and one singlet at each site. We shall call this SU(2) subgroup v-spin. This SU(2) symmetry holds only at $\theta = -\pi/2, \pi/2, -3\pi/4$, and $\pi/4$, and is different from the D = 0 SU(2) symmetry of the Hamiltonian (1), which we shall call s-spin. The latter reduces to U(1) at all θ due to the Zeeman term.

Since a continuous symmetry cannot be broken in 1D [10, 11], we developed a matrix-product algorithm which incorporates v-spin symmetry explicitly in the ansatz for the MPS similar to our treatment of SU(2) symmetric MPS presented in Ref. [8]. As a consequence, the obtained states may be labeled by SU(2) v-spin quantum numbers as will be done in this paper. The U(1) subgroups of v-spin and s-spin are related by $S_z = 2v_z$.

In the following section we discuss the low-lying spectrum for various finite size systems and extrapolate the results to the thermodynamic limit in order to determine the phase structure. Furthermore, we calculate the dimerization order parameter and compare both results in an attempt to obtain consistent results for the boundaries of the dimerized phase. We also study the nematic order parameter in this phase.

II. BOUNDARIES OF THE DIMERIZED PHASE OF THE BIQUADRATIC HEISENBERG MODEL WITH QUADRATIC ZEEMAN TERM

The boundaries of the dimerized phase have been studied by Rodriguez *et al.* [3] using level spectroscopy and by De Chiara *et al.* [4] from a direct calculation of the dimerization order parameter. The results are surprisingly different.

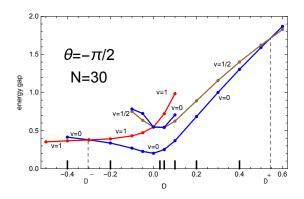


FIG. 1. Low lying spectrum of the biquadratic $(\theta = -\pi/2)$ Heisenberg ring with N = 30 spins and quadratic Zeeman term in the parameter range -0.5 < D < 0.6. The two lowest v = 0 excitations and the lowest v = 1/2 and v = 1 multiplets are shown (the ground state is a singlet shifted to E = 0). At D = 0, one observes one SU(3) octet above the two low lying SU(3) singlets, which splits into SU(2) v-spin multiplets at $D \neq 0$. There are two characteristic level crossings at $D^- \simeq -0.30$ and $D^+ \simeq 0.54$ indicated by dashed black vertical lines. The long thick tick marks along the horizontal axis indicate those values of D at which we calculate spectra for larger systems. The essential structure of the spectrum remains very similar for larger systems due to v-spin symmetry.

The spectra for large enough systems indicate phase boundaries by the closing or opening of spectral gaps. Since we only determine spectra for finite systems, we find level crossings which may or may not indicate the closing or opening of spectral gaps in the thermodynamic limit.

The spectrum for N = 30 sites and $\theta = -\pi/2$ is shown in Fig. 1 as a function of D in the interval -0.5 < D <0.6. Characteristic level crossings are indicated in Fig. 1 by the dashed black lines at $D = D^-$ and $D = D^+$. These lines agree rather well with the dimerized phase boundaries D^- and D^+ obtained in Ref. [3] for this θ . (Note, that due to a different sign convention for the Zeeman term "+" and "-" must be interchanged when comparing to our results.) The parameter region $D < D^{-}$ is characterized as the boundary of a XY nematic phase [3] and its lowest excitation is a v-spin triplet (see Fig. 1). The region $D > D^+$ is characterized as an Ising nematic phase, and its lowest excited states are two degenerate v-spin doublets. At $D^- < D < D^+$ the lowest excited state is a singlet, and in the thermodynamic limit one expects dimerization if the gap between the two lowest singlets closes. In the following we will investigate in detail, if this scenario suggested in Ref. [3] sustains detailed scrutiny.

A. Low lying spectrum

We first study the low lying spectrum as a function of system size N at several characteristic D indicated by the large tick marks along the horizontal axis in Fig. 1. Our results are collected in Figs. 2-3. We consider system sizes between N = 20 up to N = 100.

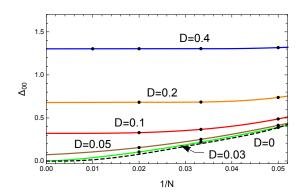


FIG. 2. Energy gap between the two lowest v = 0 states of the biquadratic Heisenberg ring with quadratic Zeeman term for various positive D. The extrapolated gaps Δ_{00}^{∞} are finite for $D \gtrsim 0.03$ (e.g., $\Delta_{00}^{\infty}(D = 0.05) \simeq 0.07$).

The finite size dependence of the spectrum at D = 0was studied extensively by Sørensen and Young [12] using the Bethe Ansatz. In the thermodynamic limit the gap Δ_{00} between the lowest two SU(2)/SU(3) singlets closes while the gap to the SU(3) octet (*v*-spin triplet) remains finite. We include these D = 0 results in Fig. 2 (dashed black line) for comparison.

From the results for Δ_{00} shown in Fig. 2 we conclude that for positive $D \gtrsim 0.03$ the gap does not close in the thermodynamic limit. As a consequence, the system does not dimerize due to translational symmetry. This result agrees with the findings of De Chiara *et al.* [4] as will be discussed in more detail in the next subsection. The question if the gap closes for $0 < D \lesssim 0.03$ cannot be decided by our numerics. It may very well be that a small gap is open in this parameter range, and the dimerization sharply drops to zero at D = 0.

We now consider the parameter range D < 0. It is worth mentioning that much larger computational resources are required here. In practice we gradually increase the degeneracy set until the result is converged. In the region $D \lesssim -0.3$ the correlation length increases monotonically with the system size, and the results are numerically rather hard to obtain.

In Fig. 3 (left) we show the energy gaps Δ_{00} and Δ_{01} for D = -0.2 as a function of 1/N. The extrapolated results indicate that Δ_{00} closes and Δ_{01} remains open in the thermodynamic limit. This is similar to the facts found in [12] at D = 0, and it indicates that the point D = -0.2 is inside the dimerized phase.

The results for D = -0.4 shown in Fig. 3 (right) suggest that *both* gaps Δ_{00} and Δ_{01} are closing in the thermodymanic limit. Consequently, the system is still dimerized at D = -0.4 with additional gapless nematic excitations. In fact, our results suggest, that a Kosterlitz-Thouless transition to a critical nematic phase happens exactly at D^- . However, the phases on both sides of this transition are dimerized. In this respect our results confirm the conclusions of Ref. [4]. The dimerization does not signal this transition.

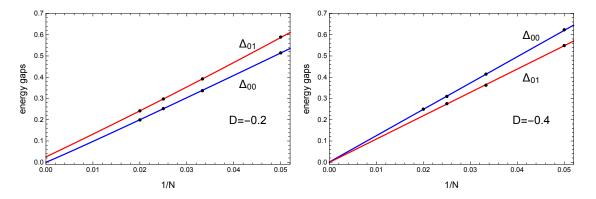


FIG. 3. Energy gap between the two lowest v = 0 states and between the lowest v = 0 state and the v = 1 multiplet of the biquadratic Heisenberg ring with quadratic Zeeman effect at D = -0.2 (left) and D = -0.4 (right). The extrapolated gap $\Delta_{00}^{\infty} \simeq 0$ for both values of D, which indicates the presence of the dimerization. The extrapolated gap $\Delta_{01}^{\infty}(D = -0.2) \simeq 0.025$ is finite, while both gaps are closing in the thermodynamic limit at D = -0.4. The small value of $\Delta_{01}^{\infty}(D = -0.2)$ is in line with the suggestion that the phase transition at D^- is of Kosterlitz-Thouless type.

B. Dimerization and nematics

De Chiara *et al.* [4] determined the extension of the dimerized phase from the expectation value of the dimerization operator $\hat{\mathcal{D}} = \frac{1}{N} \sum_{i} (-1)^{i} h_{i,i+1}$ calculated for finite chains up to N = 204 and extrapolated to the thermodynamic limit.

For finite rings the ground and the excited states cannot be dimerized due to translational invariance. In order to calculate the dimerization, a symmetric/antisymmetric superposition $\frac{1}{\sqrt{2}}|0^{(0)}\pm0^{(\pi)}\rangle$ of the two lowest v = 0 states with different momenta $(p = 0, \pi)$ is taken. These two states are separated by a small gap for finite systems, but they develop into a degenerate doublet in the thermodynamic limit within the dimerized phase. It is important to make sure that the lowest two v = 0 states are *indeed* degenerate in the thermodynamic limit before using this procedure.

Our results for the dimerization correlator are presented in Fig. 4. For D = 0 the dimerization is well-known from the literature [13, 14], $\mathcal{D}_{\infty} = \frac{\sqrt{5}}{2} \prod_{n=1}^{\infty} \tanh^2(n \operatorname{arccosh}_2^3) \simeq 0.562$. Our results for 30, 40 and 50 sites at D = 0 can be fitted very well by the function [12, 15] $\mathcal{D}(N) = \mathcal{D}_{\infty} + c N^{-\alpha} \exp(-N/2\xi)$ with $\alpha = 1$. From the fit we obtain $\mathcal{D}_{\infty} \simeq 0.568$ in good agreement with the Bethe Ansatz, and a large correlation length $\xi \simeq 20.2$. A very similar result for the correlation length was obtained in Ref. [12] from the lowest energy gap. The green line in Fig. 4 shows the dimerization as calculated by De Chiara *et al.* at $\theta = -0.6\pi$ (somewhat extrapolated by us). In general we confirm the result of De Chiara *et al.* that the dimerization extends from $-\infty < D \lesssim 0.03$.

In addition to the dimerization, we also present results for the nematic correlator ('chirality') $Q = \frac{1}{N} \sum_i (S_i^z)^2 - C_i (S_i^z)^2$

 $\frac{2}{3}$ of the ground state. At $\theta = -\pi/2$ and D = 0 the nematic correlator is zero for any system size [3]. In order to extrapolate the results to the thermodynamic limit, one must take into account that the ground state in the thermodynamic limit is 2-fold degenerate at $-0.3 \leq D \leq 0.03$ and 5-fold degenerate at $D \leq -0.3$. Unlike the dimerization correlator, the nematic correlator of any eigenstate is nonzero while the expectation value calculated from two different eigenstates is zero. It is observed that nematic correlators of each of the 2 (or 5) states are equal to a high precision for large systems, and finite-size effects are small. Therefore, a precise extrapolation to $N \to \infty$ is possible from calculations for systems of $N \leq 50$ sites.

The nematic correlator shows a characteristic inflection point at $D \simeq 0.02$ (a similar inflection was obtained for $\theta = -0.54\pi$ in [3]). This inflection appears to signal the transition from a dimerized to non-dimerized phase. On the other hand, the nematic correlator is featureless at D^- and D^+ .

Finally, we confirmed that the staggered magnetization of the ground state is zero throughout the line $\theta = -\pi/2$. This is not in contradiction with our suggestion that at $D < D^-$ the line $\theta = -\pi/2$ is a critical-to-Neel phase boundary.

III. CONCLUSIONS

In this work we numerically obtained the boundaries of the dimerized phase of the biquadratic $(\theta = -\frac{\pi}{2})$ spin-1 Heisenberg model with quadratic Zeeman effect. We explicitly show that a dimerized gapped phase exists in the parameter range $-0.30 \leq D \leq 0.03$ and confirm the results of De Chiara *et al.* [4] that a small dimerization may persist up to large negative values (D < -2). Our results are at variance with the conclusions of Ref. [3]

0.3 0.2 0.6 0. dimerization correlator N=30 0.5 nematic correlator N=40 0.0 0.4 N=50 -0. 0.3 -0.2 0.2 N=a -0.3 0.1 -0.4 0.0 -0.4 -0.2 -0.1 0.0 0.1 -0.3 D⁰ 0.2 0.6 D+ D D D D

FIG. 4. (Left) Dimerization correlator calculated for the biquadratic Heisenberg model with quadratic Zeeman effect from the two lowest v = 0 eigenstates with different momenta. Results for 30, 40, and 50 sites are presented. The red line shows the extrapolation to the thermodynamic limit. The black cross indicates the Bethe ansatz value at D = 0 and $N \to \infty$. The dimerization is strictly zero at $D \gtrsim 0.03$. The green line shows the result obtained by De Chiara *et al.* [4] at $\theta = -0.6\pi$ (the dashed part is extrapolated from their data). Our results confirm the prediction of De Chiara *et al.* that the dimerization persists up to large negative values of D. (Right) Nematic correlator extrapolated to the thermodynamic limit (blue line). It is calculated from the two lowest eigenstates for $-0.3 \lesssim D \lesssim 0.03$ and from the five lowest eigenstates for $D \lesssim -0.3$. The nematic correlator is exactly zero at D = 0. The inflection point $D \simeq 0.02$ coincides rather well with the dimer-to-non-dimer phase transition point $D^0 \simeq 0.03$. The nematic correlator is featureless at D^- and D^+ . The results obtained by Rodriguez *et al.* [3] at $\theta = -0.54\pi$ for spin chains of 36 sites are included for comparison (black dashed line).

concerning the extension of the dimerized phase. However, they indicate that there is a phase transition to a critical nematic phase at D^- , which was erroneously identified as the boundary of the dimerized region.

The dimerization sharply drops to zero at approximately D = 0, where a gap opens between the two lowest singlet states, marking the transition to a nondimerized phase. We cannot identify a phase transition at D^+ which was identified as the upper phase boundary in Ref. [3]. A schematic phase diagram in the range $-\frac{3\pi}{4} < \theta < -\frac{\pi}{4}$ can be therefore depicted as in Fig. 5.

ACKNOWLEDGMENTS

We thank Alexei K. Kolezhuk for discussions. Mykhailo V. Rakov thanks Physikalisch-Technische Bundesanstalt for financial support during short visits to Braunschweig.

- M. Greiner, O. Mandel, T. Esslinger, Th. W. Hänsch, and I. Bloch, "Quantum phase transition from a superfluid to a Mott insulator in a gas of ultracold atoms," Nature 415, 39 (2002).
- [2] J. J. García-Ripoll, M. A. Martin-Delgado, and J. I. Cirac, "Implementation of spin hamiltonians in optical lattices," Phys. Rev. Lett. 93, 250405 (2004).
- [3] K. Rodríguez, A. Argüelles, A. K. Kolezhuk, L. Santos, and T. Vekua, "Field-induced phase transitions of repulsive spin-1 bosons in optical lattices," Phys. Rev. Lett. **106**, 105302 (2011).
- [4] G. De Chiara, M. Lewenstein, and A. Sanpera, "Bilinearbiquadratic spin-1 chain undergoing quadratic Zeeman effect," Phys. Rev. B 84, 054451 (2011).
- [5] K. Okamoto and K. Nomura, "Fluid-dimer critical point in S = 1/2 antiferromagnetic Heisenberg chain with next nearest neighbor interactions," Phys. Lett. A 169, 433 (1992).
- [6] M. Weyrauch and M. V. Rakov, "Efficient MPS algorithm for periodic boundary conditions and applications," Ukr. J. Phys. 58, 657 (2013).

- [7] M. V. Rakov, M. Weyrauch, and B. Braiorr-Orrs, "Symmetries and entanglement in the one-dimensional spin- $\frac{1}{2}$ XXZ model," Phys. Rev. B **93**, 054417 (2016).
- [8] M. V. Rakov and M. Weyrauch, "Bilinearbiquadratic spin-1 rings: an SU(2) symmetric MPS algorithm for periodic boundary conditions," accepted to J. Phys. Comm. (2017).
- [9] C. D. Batista, G. Ortiz, and J. E. Gubernatis, "Unveiling order behind complexity: coexistence of ferromagnetism and Bose-Einstein condensation," Phys. Rev. B 65, 180402 (2002).
- [10] N. D. Mermin and H. Wagner, "Absence of ferromagnetism or antiferromagnetism in one- or two-dimensional isotropic Heisenberg models," Phys. Rev. Lett. 17, 1133 (1966).
- [11] S. Coleman, "There are no Goldstone bosons in two dimensions," Comm. Math. Phys. 31, 259 (1973).
- [12] E. S. Sørensen and A. P. Young, "Correlation length of the biquadratic spin-1 chain," Phys. Rev. B 42, 754 (1990).
- [13] Y. Xian, "Exact results of dimerization order

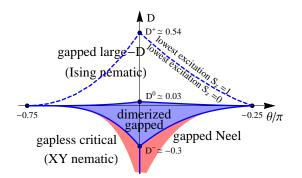


FIG. 5. Schematic phase diagram of the bilinear-biquadratic Heisenberg model with quadratic Zeeman effect in the range $-\frac{3\pi}{4} < \theta < -\frac{\pi}{4}$. Phase boundaries are indicated by full blue lines. Our results suggest that at $D < D^-$ the line $\theta = -\pi/2$ is the boundary between a gapless critical phase and a gapped Neel phase. Dimerization extends beyond these phase boundaries and is schematically indicated by the red shaded region. Specifically, the dimerization is nonzero at $\theta = -\frac{\pi}{2}$ even at $D < D^-$. A gapped dimerized phase exists at $D^- < D \lesssim D^0$ with $D^0 \simeq 0$ (blue shaded region). A gapped large-D (nematic) phase exists at $D > D^0$, but the leading excitation has a different spin projection at $D < D^+$ and $D > D^+$ (this change is indicated by blue dashed lines).

parameter in SU(n) antiferromagnetic chains," Phys. Lett. A **183**, 437 (1993).

- [14] R. J. Baxter, "Spontaneous staggered polarization of the F-model," J. Stat. Phys. 9, 145 (1973).
- [15] K. Buchta, G. Fáth, Ö. Legeza, and J. Sólyom, "Probable absence of a quadrupolar spin-nematic phase in the bilinear-biquadratic spin-1 chain," Phys. Rev. B 72, 054433 (2005).