Phase structure and propagators at nonvanishing temperature for QCD and QCD-like theories

Romain Contant^{*} and Markus Q. Huber[†]

Institute of Physics, University of Graz, NAWI Graz, Universitätsplatz 5, 8010 Graz, Austria

(Dated: September 10, 2018)

We investigate the universality of truncation schemes for Dyson-Schwinger equations developed for quantum chromodynamics in theories which differ from quantum chromodynamics only in the gauge group. Our specific choices are the gauge groups SU(2) and G_2 , for which lattice calculations at nonvanishing chemical potential are possible. Thus, corresponding calculations can provide benchmarks for testing calculations with functional equations. We calculate the quark and gluon propagators and determine the chiral and dual chiral condensates at vanishing density to determine the confinement/deconfinement and chiral transitions, respectively. We can reproduce the expected type of transitions in the quenched and unquenched cases. In general, all three theories react very similarly to modifications of the employed model for the quark-gluon vertex.

PACS numbers: 12.38.Aw, 14.70.Dj, 12.38.Lg Keywords: Quantum chromodynamics, QCD phase diagram, Green functions, Landau gauge

I. INTRODUCTION

The phase diagram of quantum chromodynamics (QCD) contains a plethora of interesting physics. Correspondingly much effort is devoted to its investigation both with experiments and from the theory side. However, the phase structure at nonvanishing chemical potential, where a critical point and additional phases are expected, is still elusive, since we are lacking a method that is based on first principles and works reliably in that regime. In particular, the otherwise very successful method of Monte Carlo lattice simulations is plagued by the complex action problem that makes standard simulations at nonzero chemical potential unfeasible [1]. Many different approaches are being pursued to overcome this problem, e.g., [2-6].

A method complementary to lattice simulations is functional equations like equations of motion of correlation functions [7–11] and the functional renormalization group [12–14]. Since they form infinitely large systems of equations, only a subset of equations can be solved. The choice of such a subset requires to specify how to treat the correlation functions not included in the subset. In the following we refer to the specification of which subset of equations is calculated *and* the definitions of the missing correlation functions as truncation. The corresponding models are constrained by various requirements like their known asymptotic behavior or by results from other methods. A particularly useful source of information is results of correlation functions from lattice simulations. For example, quantitative results for the gluon propagator can be provided by lattice simulations and provide benchmarks for functional calculations.

The interplay between functional and lattice methods has led to the development of some useful hybrid methods. They exploit the fact that some objects can be obtained more easily or that systematic errors are better under control in one method than in the other. For example, vertices are still a challenge for the lattice approach. The amount of statistics required is limiting to some extent and typically only restricted kinematic configurations are investigated. On the other hand, the quenched vacuum gluon propagator is by now well studied on the lattice [15–20], while for functional equations a large effort is required to obtain a quantitative description due to the coupling to higher correlation functions, see, e.g., [21–26]. Additionally, respecting gauge covariance is challenging [24, 27, 28].

At nonzero temperature also lattice results for the quenched [29–35] and unquenched [36–38] gluon (and ghost) propagators are available. These results can be used as input for functional equations to avoid the quantitative uncertainties (and technical complexities) when solving for the gluon propagator directly. Using an approximated equation for the gluon propagator, also unquenching effects can be included [39–41]. With this method, the transitions between the quark-gluon plasma and the hadronic phases have been investigated in a series of papers for two flavors [40, 41], three flavors [41, 42] and four flavors [42]. First results of the effects of baryons were also obtained [43]. In addition, this approach was applied to low temperatures and high densities [44]. In that parameter space also the existence of inhomogeneous phases was investigated [45]. Alternatively, phenomenologically motivated effective interactions combining the gluon propagator and the quark-gluon vertex into a single quantity are also used to study the phase diagram of QCD, e.g., [46–49].

A result of all these investigations was that the critical point, where the crossover turns into a first order transition line, is at a quark chemical potential larger than

^{*} romain.contant@uni-graz.at

 $^{^{\}dagger}$ markus.huber@uni-graz.at

the temperature. This is in agreement with corresponding extrapolations from lattice results. However, in order to obtain reliable quantitative values for its location, we would need to know if the applied approximations are still well justified in this region of the phase diagram. For example, how well is the quark-gluon interaction modeled and what influence do hadronic degrees of freedom have? To investigate this, we make a detour to QCD-like theories that do not suffer from a complex action problem. Thus, lattice results at nonvanishing chemical potential can serve as benchmarks for functional results. Specifically, we will investigate QC_2D and G_2 -QCD which correspond to QCD with the gauge group SU(3) replaced by the gauge groups SU(2) [50] and G_2 [51, 52]. These theories have been and are still investigated on the lattice, e.g., [53–65] and with continuum methods, e.g., [66–71]. A direct application of corresponding lattice results at nonzero chemical potential is, for example, the study of the mass-radius relation of neutron stars in G_2 -QCD [72].

 QC_2D and G_2 -QCD have many properties in common with QCD. In particular, they are all three asymptotically free and they feature dynamical chiral symmetry breaking and confinement. The transitions related to the last two phenomena coincide in the quenched case [55, 73, 74] and are at least close when they become smooth transitions for the unquenched case [57, 75, 76]. This last property is not automatic, as the example of QCD with adjoint fermions shows [77–79]. The similarities go even further and extend to the level of the underlying correlation functions. This is shown by lattice results for the SU(2) Yang-Mills propagators in the vacuum [17, 80], but also at nonvanishing temperature [30, 31]. In the latter case, differences occur below the phase transition which reflect the different orders of the transitions in SU(2) and SU(3). For G_2 we know at least in the vacuum in two and three dimensions [81] that the Yang-Mills propagators are qualitatively similar. In functional equations, the different gauge groups are reflected by different Casimir operators of the groups. Differences to QCD are, for example, an extended flavor symmetry in QC_2D , the so-called Pauli-Gürsey symmetry, and the existence of diquarks for both G_2 -QCD and QC₂D. Also, at nonvanishing density QC_2D has a transition from a Bose-Einstein condensate (BEC) to a Bardeen-CooperSchrieffer (BCS) phase.

As a first step towards comparisons between QCD and QCD-like theories, we investigate here the case of vanishing chemical potential to study how universal the applicability of the one and same truncation scheme for all three theories is. Using the chiral and dual chiral condensates to distinguish the hadronic and quark-gluon plasma phases, we will consider the quenched and unquenched situations and test the sensitivity of the systems on the modeled part of the input. First results for G_2 have been presented in [82].

Our setup is detailed in Sec. II. The results are presented in Sec. III and we summarize in Sec. IV. Two appendices contain details on the fits for the SU(2) gluon propagator and a study of the importance of the dressing function $D(\vec{p}, \omega_n)$ of the quark propagator.

II. SETUP

The truncated system of equations considered here consists of the Dyson-Schwinger equations (DSEs) of the quark and gluon propagators. We will discuss these equations in turn and then the model employed for the quarkgluon vertex. Finally, the definitions of the observables employed for distinguishing the phases are given.

A. Quark propagator

At nonvanishing temperature the quark propagator has four components. Its inverse can be parametrized by

$$S^{-1}(\vec{p},\omega_n) = i\vec{p}\vec{\gamma}A(\vec{p},\omega_n) + i\omega_n\gamma_4C(\vec{p},\omega_n) + B(\vec{p},\omega_n) + i\omega_n\gamma_4\vec{p}\vec{\gamma}D(\vec{p},\omega_n).$$
(1)

The dressing functions $A(\vec{p}, \omega_n)$, $B(\vec{p}, \omega_n)$, $C(\vec{p}, \omega_n)$, and $D(\vec{p}, \omega_n)$ contain the nonperturbative information. In the following we drop $D(\vec{p}, \omega_n)$. In various limits (vacuum, perturbation theory, chirally symmetric phase) it is zero. In Appendix B we show explicit results for $D(\vec{p}, \omega_n)$ which confirm that for nonvanishing chemical potential $D(\vec{p}, \omega_n)$ is extremely small and thus irrelevant. The DSE of the quark propagator, diagrammatically shown in Fig. 1, reads

$$S^{-1}(\vec{p},\omega_n) = Z_2 S_0^{-1}(\vec{p},\omega_n) - \Sigma(\vec{p},\omega_n),$$
(2)

$$\Sigma(\vec{p},\omega_n) = -Z_{1F}C_F g^2 \sum_{q_4} \int \frac{d\vec{q}}{(2\pi)^3} \gamma_\mu S(q) \Gamma_\nu(p-q;-p,q) D_{\mu\nu}(p-q).$$
(3)

 C_F is the Casimir of the gauge group from the color trace. Z_2 and Z_{1F} are the quark wave function and the quark-gluon vertex renormalization constants, re-

spectively. The bare quark propagator is given by

$$S_0(\vec{p},\omega_n) = (i\vec{p}\vec{\gamma} + i\omega_n\gamma_4 + m_0)^{-1}, \qquad (4)$$



FIG. 1. Quark propagator DSE. Quantities with a blob are fully dressed, as are internal propagators. Continuous/wiggly lines denote quarks/gluons.



FIG. 2. The gluon propagator DSE is split into a quenched part (gray blob) and the quark loop. The former is determined from quenched lattice results.

where $m_0 = Z_m m_R$ is the bare quark mass, m_R the renormalized quark mass and Z_m the quark mass renormalization constant. For brevity, we sometimes use the four-momentum, although the frequency has to be treated separately at nonvanishing temperature: Gluons have discrete Matsubara frequencies $p_4 = \omega_n = 2\pi n T$ and quarks $p_4 = \omega_n = (2n+1)\pi T$. Eq. 2 depends on two external quantities, the gluon propagator $D_{\mu\nu}(p)$ and the quark-gluon vertex $\Gamma_{\mu}(k; p, q)$, which will be discussed in the following sections.

B. Gluon propagator

The gluon propagator has its own DSE, which, however, is more complicated due to the appearance of two-loop terms and quadratic divergences. To obtain a quantitative description of the propagator but avoid these issues as far as possible, we apply the following approximation: We employ a fit to quenched lattice data for the gluon dressing functions and add unquenching effects via the quark loop, as is shown diagrammatically in Fig. 2. This method was developed in a series of works. Initially, only the perturbative contributions from the quark propagators were taken into account [39, 83]. The most advanced variant includes the full quark propagator in the gluon propagator DSE and employs a model for the quark-gluon vertex [41].

This hybrid approach has the advantage that the full gluon propagator DSE does not need to be solved, but the full nonperturbative result from lattice calculations can be used. An equivalent solution from DSEs constitutes a considerable complication, since not only two-loop diagrams would need to be calculated to obtain a similar level of quantitative reliability, but also three- and fourpoint functions would need to be known at nonvanishing temperatures. To our knowledge, only some first results for these quantities are available in lattice [84] and continuum approaches [85, 86]. Results for the propagators from continuum approaches were obtained, for example, by the functional renormalization group [87] and a perturbative analysis of a massive extension of Yang-Mills theory [88].

The drawback of this hybrid method is that no backcoupling effects of unquenching on the Yang-Mills sector can be taken into account. Nevertheless, the agreement with available lattice results when including only the direct effects via the quark loop is reasonable [42]. As a check of our setup, we calculated the gluon propagator also for a higher quark mass to compare to lattice results, see Fig. $3.^1$. Although we could in principle use fits of unquenched lattice data for the gluon propagator, we will use the hybrid method to allow for extensions to nonvanishing chemical potential later. Furthermore, such data is not available for all gauge groups considered here. The fit function for the gluon dressing functions is [30]

 $Z_{T/L}(p^2) = \frac{x}{(x+1)^2} \left(\left(\frac{c/\Lambda^2}{x+a_{T/L}} \right)^{b_{T/L}} + x \left(\frac{\alpha(\mu)\beta_0}{4\pi} \ln(x+1) \right)^{\gamma} \right), \quad (5)$

where $x = p^2/\Lambda^2$. We only fit the lowest Matsubara frequency. Dressings at higher Matsubara frequencies are evaluated by $Z^{T/L}(\vec{p}^2, p_4^2) = Z^{T/L}(p^2 = \vec{p}^2 + p_4^2, 0)$, which is a good approximation according to lattice results [30]. The subscripts T and L refer to the splitting of the transverse gluon propagator at nonzero temperature:

$$D_{\mu\nu}(p) = P^L_{\mu\nu}(p) \frac{Z_L(p^2)}{p^2} + P^T_{\mu\nu}(p) \frac{Z_T(p^2)}{p^2}, \qquad (6)$$

where $P_{\mu\nu}^{T}(p)$ and $P_{\mu\nu}^{L}(p)$ project transversely and longitudinally to the heat bath, respectively:

$$P_{\mu\nu}^{T}(p) = (1 - \delta_{\mu4})(1 - \delta_{\nu4}) \left(\delta_{\mu\nu} - \frac{p_{\mu}p_{\nu}}{\vec{p}^{2}}\right), \quad (7)$$

$$P_{\mu\nu}^{L}(p) = P_{\mu\nu} - P_{\mu\nu}^{T}(p), \qquad (8)$$

$$P_{\mu\nu} = \delta_{\mu\nu} - \frac{p_{\mu}p_{\nu}}{p^2}.$$
(9)

Eq. 5 is used to parametrize the quenched gluon propagators. The parameters $c = 11.5 \text{ GeV}^2$ and $\Lambda = 1.4 \text{ GeV}$ are kept fix. $\alpha(\mu) = g^2/4\pi$, which is also the value used for the strong coupling in the calculations, is fixed for the fits. $\gamma = (-13N_c + 4N_f)/(22N_c - 4N_f)$ and β_0 are the anomalous dimension of the gluon propagator and the lowest coefficient of the β -function, respectively. In our calculations we inherit the scale from the fits.

¹ This calculation is similar to Ref. [42], except that here we adjust the interaction strength parameter d_1 , see Eq. (10), such that the transition temperature matches that of the $N_f = 2$ lattice calculations [89]. Furthermore, we use the Gell-Mann–Oakes– Renner relation to fix the quark mass, whereas in Ref. [42] the Bethe-Salpeter equation for the pion was solved.

For the gauge group SU(2) we obtain the fit parameters $a_{T/L}$ and $b_{T/L}$ from the lattice results of refs. [30, 31]. Due to various uncertainties from the lattice input, the obtained values do not show a smooth behavior in temperature. To ameliorate that, the parameters themselves can be fitted. An equivalent procedure can be done for SU(3) and the corresponding fit functions for can be found in [43]. For SU(2) the fit functions are given in Appendix A. The resulting dressing functions for SU(2) are shown in Fig. 4 for selected temperatures.

For the gauge group G_2 we do not have any lattice data for the gluon propagator available. However, in two and three dimensions the quenched propagators were calculated in the vacuum [81]. It was seen there that qualitatively the gauge groups SU(2), SU(3) and G_2 behave the same and even quantitatively they are very similar. Of course, already in perturbation theory deviations are expected but they are subleading for the effects considered here. Since G_2 -Yang-Mills theory has a first order transition, we use the SU(3) results to construct an approximation for the G_2 gluon propagator: We use the SU(3)fits for $a_{T/L}$ and $b_{T/L}$ with the corresponding value β_0 of G_2 and rescale the temperature to match the known critical temperature of G_2 . The different β_0 is compensated in Eq. (5) by a modification of the coupling constant at the renormalization point to maintain the form of the fits: $\alpha(\mu) = 0.45$. The parameters for the different gauge groups are summarized in Tab. I.

C. Quark-gluon vertex

Information on the quark-gluon vertex at nonvanishing temperatures is much scarcer than for the other correlation functions considered here. Thus, in the following we will rely on a model.

The model employed in the following is given by [83]

$$\Gamma_{\nu}(q; p, l) = \gamma_{\mu} \Gamma_{mod}(x) \\ \times \left(\frac{A(p^2) + A(l^2)}{2} \delta_{\mu,i} + \frac{C(p^2) + C(l^2)}{2} \delta_{\mu,4} \right), \quad (10)$$

$$\Gamma_{mod}(x) = \frac{a_1}{(x+d_2)} + \frac{x}{\Lambda^2 + x} \left(\frac{\alpha(\mu)\beta_0}{4\pi} \ln\left(\frac{x}{\Lambda^2} + 1\right)\right)^{2\delta}.$$
(11)

	C_A	C_F	$\beta_0 = \frac{11C_A}{3}$	$c [GeV^2]$	$\alpha(\mu)$	$T_c^{\rm qu}\left[MeV\right]$
SU(3)	3	$\frac{4}{3}$	11	11.5	0.3	$277{ m MeV}$
SU(2)	2	$\frac{3}{4}$	$\frac{22}{3}$	11.5	0.3	$303{ m MeV}$
G_2	2	1	$\frac{22}{3}$	11.5	0.45	$255{ m MeV}$

TABLE I. Differences between the gauge groups. Transition temperatures from [30] for SU(2) and SU(3) and from [54, 58] for G_2 .

p and l are the antiquark and quark momenta, respectively, and q is the gluon momentum. To guarantee multiplicative renormalizability, the choice for x depends on the equation in which the vertex model is used. In the gluon propagator DSE, it is $(p^2 + l^2)$ and in the quark propagator DSE q^2 . A and $\alpha(\mu)$ are chosen as for the gluon propagator fit. δ is the anomalous dimension of the ghost given by $\delta = -9N_c/(44N_c - 8N_f)$. The model is constructed such that the quark and the gluon propagator DSEs yield the correct anomalous dimension. However, the model itself has twice the anomalous dimension of the quark-gluon vertex. This renormalization group motivated modification is necessary due to missing higher perturbative contributions.

The tensor structure of the model is restricted to the treelevel tensor of the vertex. Since it is known that the other seven transverse dressing functions are not negligible [90– 94], their contributions must be effectively captured in the nonperturbative part of the vertex dressing which is characterized by the parameters d_1 and d_2 . We fix $d_2 = 0.5$ GeV and discuss the determination of d_1 below. The resulting values for d_1 are summarized in Tab. II. The dependence on the quark dressing functions stems from the tree-level part of the Ball-Chiu construction [95] generalized to nonvanishing temperature.

D. Derived quantities

The observables to determine the transition temperatures will be the chiral condensate and the dual chiral condensate and suitable derivatives thereof. For a self-contained presentation we repeat the definitions of these quantities. The chiral condensate is calculated as

$$\langle \overline{\psi}\psi \rangle = -C_A Z_2 Z_m T \sum_{q_4} \int \frac{d^3 q}{(2\pi)^3} \operatorname{Tr}[S(q)]$$

= $-4C_A Z_2 Z_m T \sum_{q_4} \int \frac{d^3 q}{(2\pi)^3} \frac{B(q)}{A^2(q)\vec{q}^2 + C^2(q)q_4^2 + B^2(q)}$ (12)

We recall that a nonzero value means that chiral symmetry is broken. Although nonzero renormalized quark masses explicitly break chiral symmetry, its value at high temperatures is still considerably smaller than at small temperatures so that it can be used as an order parameter. The condensate is UV divergent. It is renormalized by subtracting a quark condensate with a heavier renormalized mass m_s from a condensate with a light renormalized mass m_l :

$$\Delta_{l,h} = -\left\langle \overline{\psi}\psi \right\rangle_l + \frac{m_l}{m_s} \left\langle \overline{\psi}\psi \right\rangle_h.$$
(13)

For the confinement/deconfinement transition we study the dual chiral condensate which is related to the Polyakov loop [96, 97] and has the same qualitative behavior, viz., it vanishes in the limit of infinitely heavy

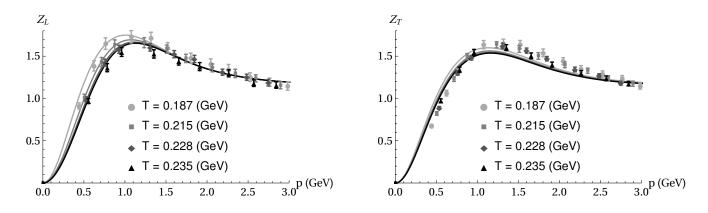


FIG. 3. Chromoelectric (*left*) and chromomagnetic (*right*) unquenched gluon dressing functions for SU(3) compared to unquenched lattice results corresponding to a pion mass of $m_{\pi} = 315$ (MeV) [38]. For the comparison with lattice results, the renormalized quark mass is fixed via the Gell-Mann–Oakes–Renner relation as $m_R = 5.97$ MeV at 80 GeV. For the interaction strength $d_1 = 7 \text{ GeV}^2$ was used.

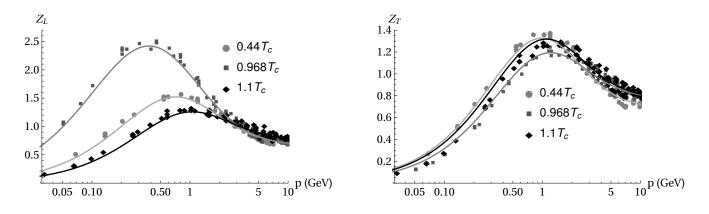


FIG. 4. Fitted quenched gluon dressing functions Z_L (left) and Z_T (right) for the gauge group SU(2) compared to [31].

quark masses in the confined phase and obtains a nonzero value in the deconfinement phase. For finite quark masses the value at low temperatures is still very small and allows us to distinguish the two phases.

To compute the dual quark condensate Σ , we introduce generalized U(1) valued boundary conditions for the quarks $\psi(x, 1/T) = e^{i\varphi}\psi(x, 0)$ where the physical condition is given by $\varphi = \pi$ [83]. The dual quark condensate projects out the loops with winding number 1. It is thus also called dressed Polyakov loop as it contains all loops winding around the time direction exactly once:

$$\Sigma = \int_0^{2\pi} \frac{d\varphi}{2\pi} e^{-i\varphi} \left\langle \overline{\psi}\psi \right\rangle_{\varphi} d\varphi.$$
(14)

The chiral condensate with the boundary angle φ is calculated with Eq. (12) using generalized Matsubara frequencies depending on the boundary angle: $\omega'_n = (2n + \varphi/\pi)\pi T$.

Since QCD does not have a phase transition at vanishing chemical potential but a crossover, various transition temperatures can be defined. This needs to be kept in mind when comparing results. We use here the maxima of the following derivatives:

$$\chi_{\rm ch} = \frac{\partial \Delta_{l,h}}{\partial T},\tag{15}$$

$$\chi_{\rm dec} = \frac{\partial \Sigma}{\partial T}.$$
 (16)

$N_f = 0$	$\alpha(\mu)$	$d_1({\rm GeV}^2)$	$N_f = 2$	$\alpha(\mu)$	$d_1(\text{GeV}^2)$
SU(3)	0.3	4.5	SU(3)	0.3	7
SU(2)	0.3	7.3	SU(2)	0.3	15
G_2	0.45	3.62	G_2	0.45	6.78

TABLE II. Parameters used for the quenched and $N_f = 2$ computations.

A. Quenched results

We first consider the quenched case. For this calculation, the renormalized quark mass is set to $m_R = 3 \text{ MeV}$ at 80 GeV as in [98] for all gauge groups. Results for the chiral and dual chiral condensates are show in Fig. 5.

The results for both SU(3) and G_2 are compatible with a first order phase transition, while those for SU(2) indicate a second order transition. The small decrease of the SU(2) chiral condensate at the lower end of the shown temperature interval could be an artifact of the employed fit for the gluon dressing function. We explicitly checked that for low temperatures the chiral condensate stays close to the vacuum chiral condensate. The nonzero dual chiral condensate below the critical temperature, which was already observed in earlier works, e.g., [83, 98], is due to the sensitivity of the dual chiral condensate to the quark-gluon vertex model: For different values of d_1 the deviation from zero varies.

Various schemes have been tested in the literature to set the values of d_1 and the quark masses, ranging from tuning them to lattice results for the chiral condensate to adjusting them to reproduce physical quantities like pion mass and decay constant. Here, we choose the value for d_1 in SU(3) as in [98], which is close to the value used in [30]. For SU(2), the value for d_1 was taken such as to reproduce the dual chiral condensate below the critical temperature with a behavior similar to that of SU(3). The value of d_1 for G_2 was determined such as to obtain the SU(3) vacuum chiral condensate times 2/3. Although this is motivated by the overall color factor in the chiral condensate, in general this relation is not expected to hold and was taken due to the lack of any clear observable to use in the case of G_2 . The values of d_1 are summarized in Tab. II.

The positions of the phase transitions are identical to the ones from the lattice input, see Tab. I, and determined directly by the behavior of the gluon propagators. The orders of the phase transitions, on the other hand, depend on the IR strength in the quark-gluon vertex model. By changing d_1 drastically, the order can be changed. In general, however, results look similar for small variations of d_1 . The highest sensitivity we found for SU(2) where we also saw some sensitivity to the detailed form of the gluon propagator fits. This and the behavior of the chiral condensate below the critical temperature mentioned above require a more detailed analysis in the future. For now, the nontrivial finding is that the expected behavior at both the chiral and deconfinement phase transitions can be reproduced with the same vertex model parameters.

The system is unquenched following the procedure described in Sec. IIB. We consider two light flavors with a renormalized mass of $m_R = 1.18 \,\mathrm{MeV}$. The renormalization point is chosen as 80 GeV. This ensures that we are in the perturbative regime. The value of the quark mass at other points can be inferred from the mass function $M(p^2) = B(p^2)/A(p^2)$ shown in Fig. 6 for the vacuum. From the Gell-Mann–Oakes–Renner relation we obtain a pion mass of 140.9 MeV corresponding to this choice of the quark mass. The effect of unquenching the gluon propagators is shown for SU(2) and G_2 in Fig. 7 and Fig. 8, respectively. For SU(3), the unquenched gluon dressing functions are compared to lattice results in Fig. 3, where we adapted the quark mass to $m_R = 5.97 \,\mathrm{MeV}$ to match the pion mass used in the lattice calculations via the Gell-Mann–Oakes–Renner relation. It should be noted that the chosen value for d_1 produces a transition temperature of 199 MeV which is close to the value of 202 MeV calculated on the lattice, but using a different definition of the transition temperature [89].

As expected, the phase transitions become now crossovers as can be seen in Fig. 9. The resulting crossover temperatures are summarized in Tab. III. The confinement/deconfinement crossover temperatures for SU(3), SU(2) and G_2 lie between 27% and 40% below the critical temperatures of the quenched systems. The chiral crossover temperatures are close to the confinement/deconfinement crossover temperatures.

As explained in Sec. IIC, the employed quark-gluon vertex model encodes all nonperturbative information in the dressing function of the tree-level tensor, which has to be considered an effective dressing including also the dependence on the quark mass. Furthermore, effects of mesons and baryons are subsumed in the model. While the parameter d_1 can be adjusted, for example, such as to reproduce masses and decay constants of low-lying mesons in the vacuum [42], we are here interested in the situation at nonvanishing temperature. Since the model has only limited temperature dependence via the quark dressing functions, the value for d_1 describing the correct vacuum physics leads to a shifted value for the transition temperature [42]. Here, we first fix the value of d_1 to reproduce a transition temperature in the range of the $N_f = 2$ lattice results for a pion mass of 315 MeV. Then, we change the quark mass to obtain a pion mass of 140 MeV. The resulting transition temperature is within the extrapo-

	SU(3)	SU(2)	G_2
T_c (chiral)	$174 { m MeV}$	$218~{\rm MeV}$	$155~{\rm MeV}$
T_c (deconfinement)	182 MeV	$222~{\rm MeV}$	$160~{\rm MeV}$

TABLE III. The crossover temperatures for the unquenched computations.

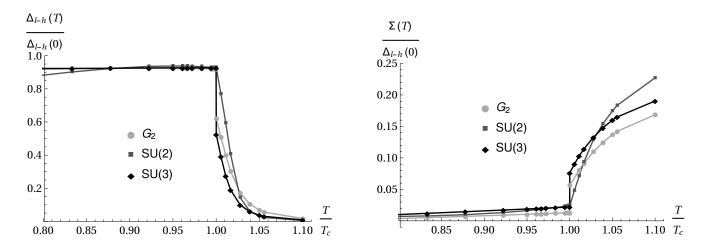


FIG. 5. Chiral (*left*) and dual chiral (*right*) condensates normalized to the vacuum chiral condensates for the quenched theories.

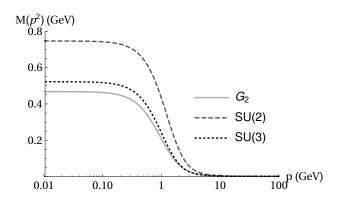


FIG. 6. The quark mass function $M(p^2) = B(p^2)/A(p^2)$ as a function of momentum in the vacuum.

lated interval given in Ref. [89]. Note that the value for d_1 differs from those used elsewhere which were fixed in an $N_f = 2 + 1$ calculation [42, 98]. For SU(2), we tune d_1 to be in agreement with the deconfinement transition of $T_c = 217(23)$ from [99]. However, it should be noted that we use lower quark masses than in the lattice reference. We have checked explicitly that for fixed d_1 increasing the renormalized quark mass increases also the transition temperature. The approach we take here is instead of tuning d_1 and the quark mass for each gauge group, we take a similar value for the quark masses of all three theories, $m_R = 1.2 \,\text{MeV}$ in the case of SU(2) and $m_R = 1.18 \text{ MeV}$ for SU(3) and G_2 , which is set by the pion mass in SU(3). To fix d_1 for G_2 , we follow the same approach as in the quenched case. Again, the values of d_1 can be found in Tab. II.

To quantify the magnitude of the model parameter dependence, we show the effect of varying the parameter d_1 in the model, see Eq. (11), on the chiral condensate of SU(3) in Fig. 10; see also [100]. The corresponding crossover temperatures for SU(3), summarized in Tab. IV, vary by roughly the same amount as in the $N_f = 2 + 1$ study of Ref. [42], where different setups to determine d_1 where employed. In particular, one could take the value of d_1 to reproduce meson properties in the vacuum as a natural bound on d_1 . In Fig. 10, this corresponds to the lower curve, whereas the central curve corresponds to the value of d_1 that reproduces the chiral condensate optimally around the transition. This is the value employed in the rest of this paper. For SU(2) and G_2 , the dependence on d_1 is the same. This indication of universality of the employed truncation scheme - at least for vanishing chemical potential - is one of the main results of this work.

IV. SUMMARY

We studied the universality of a DSE truncation scheme that relies on a modeled quark-gluon vertex and quenched lattice input for the gluon propagator. Unquenching was implemented by a hybrid approach that adds quark effects via the quark loop to the quenched gluon propagator data. In QCD, this truncation is well studied. Here we applied it to QC₂D and G_2 -QCD. These theories can be studied with lattice methods at nonzero chemical potential where they can provide a test bed for truncations of functional equations. At vanishing chemical potential, all three theories are quite well understood. For this reason, we concentrated on this case for now to establish the usefulness of our approach. We found that the employed setup behaves universally and is

d_1 (G	eV^2)	8.36	7.86	7.6	7.36	7	6.84
T_c (M	IeV)	212	201	194	185	174	169

TABLE IV. The chiral crossover temperatures for SU(3), $N_f = 2$ with $m_R \approx 1.2$ MeV as a function of d_1 .

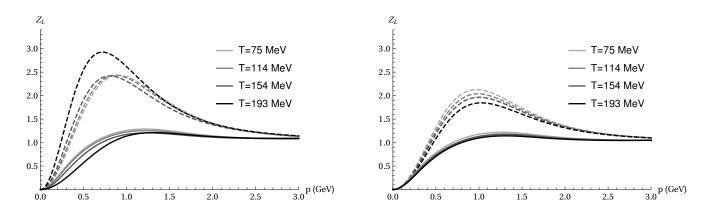


FIG. 7. Chromoelectric (*left*) and chromomagnetic (*right*) gluon dressing functions for SU(2). The dashed lines represent the quenched dressing functions.

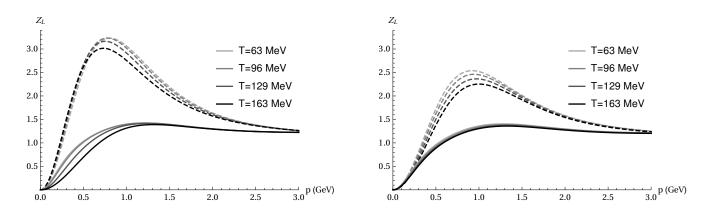


FIG. 8. Chromoelectric (*left*) and chromomagnetic (*right*) gluon dressing functions for G_2 . The dashed lines represent the quenched dressing functions.

able to reproduce the expected behavior of the confinement/deconfinement and chiral transitions for all three theories. This is promising for extensions to nonvanishing quark chemical potential which we plan to do as a next step [101].

The employed approach also has some shortcomings. In particular, there is some sensitivity to the interaction strength of the vertex model. The nontrivial result is that solutions could be obtained for which both transitions are close to each other and that all three theories behave very similar under changes in the setup. If the latter feature persists at nonvanishing density, the development of further truncations of functional equations in QCD can profit from benchmarks provided by lattice calculations in QCD-like theories at nonvanishing chemical potential. Of course, the specifics of each theory have to be taken into account, for example, the emergence of a diquark condensate in QC₂D.

Improvements of the employed setup include an explicit calculation of the Yang-Mills part and an improved input for the quark-gluon vertex. The former point is challenging insofar, as not only the corresponding propagator equations require knowledge about three- and fourpoint functions, but also two-loop diagrams would need to be included for a quantitative description. For the quark-gluon vertex a variety of model extensions could be thought of. In the long run, however, an explicit inclusion of this quantity will be advisable.

V. ACKNOWLEDGMENTS

We thank André Sternbeck and Axel Maas for useful discussions and providing lattice data. We are grateful to Christian Fischer for helpful discussions and a critical reading of the manuscript. RC thanks the Institut für Theoretische Physik of the Justus-Liebig-Universität Gießen, where this work was finished, for its hospitality. HPC Clusters at the University of Graz were used for the numerical computations. The software programs and packages *Mathematica* [102], *DoFun* [11, 103] and *CrasyDSE* [104] were used for deriving and solving numerically the DSEs. Feynman diagrams were created with Jaxodraw [105]. Support by the FWF (Austrian science fund) under Contract No. P27380-N27 and through

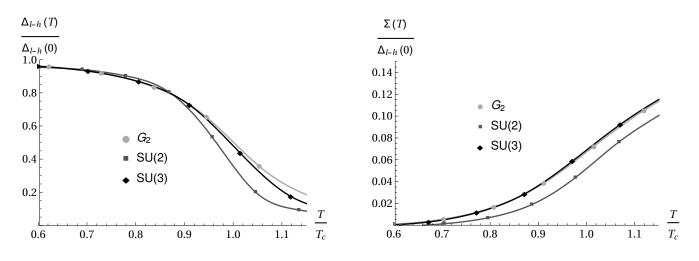
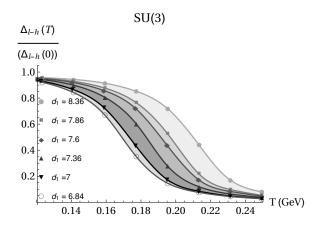


FIG. 9. Chiral (*left*) and dual chiral (*right*) condensates normalized to the vacuum chiral condensates for $N_f = 2$.



the Doctoral Program "Hadrons in Vacuum, Nuclei and Stars", Contract W1203-N16, is gratefully acknowledged.

FIG. 10. SU(3) chiral condensate for variations of the quark-gluon vertex model.

Appendix A: Fits of fit parameters $a_{T/L}$ and $b_{T/L}$ for SU(2)

Using the fit function Eq. (5) and the lattice data from [30, 31], we calculated values for the parameters $a_{T/L}$ and $b_{T/L}$ in SU(2). Note that an overall factor was taken into account in the fit to accommodate for the finite renormalization of the dressing functions, but this factor was not employed in the calculation. To obtain a smooth behavior of the propagator, these values were fitted themselves using a polynomial ansatz. The resulting fits are shown in Fig. 11. In contrast to the SU(3) fit, we distinguish three different regions for the temperature dependence. However, the splitting of the region below the critical temperature is for convenience only, as it allows the use of simple polynomial fits, and does not reflect any physical changes. We tested explicitly that in derived quantities like the chiral condensate only the splitting at the critical temperature is visible. Since quenched SU(2) has a continuous phase transition, we enforced continuity in the fits as well. The agreement of the transverse and longitudinal values at zero temperature was taken as another condition. A few exemplary fits are shown together with corresponding lattice data in Fig. 4. The fits used for the parameters $a_{T/L}$ and $b_{T/L}$ in terms of $t = \frac{T}{T_c}$ are

$$a_T = \begin{cases} 0.46 \ge t : & 1.41 + 0.43t \\ 1 \ge t \ge 0.46 : & 1.52 + 0.20t \\ t \ge 1 : & 3.60 - 1.88t \end{cases}$$
(A1)

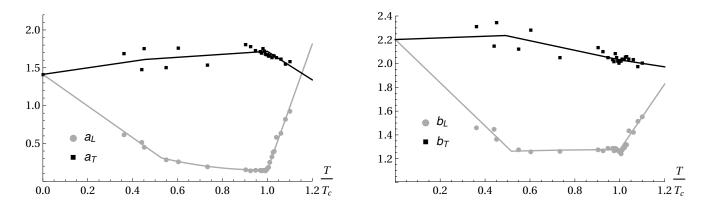


FIG. 11. Parameters $a_{T/L}$ (black) and $b_{T/L}$ (gray) for fits of the gluon dressing functions of the gauge group SU(2).

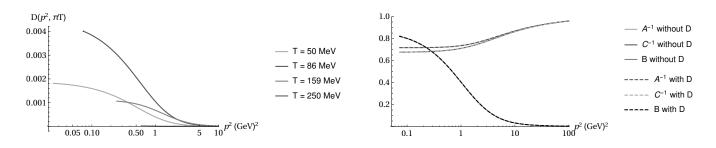


FIG. 12. Left: Evolution of the dressing function $D(\vec{p}, \omega_1)$ for various temperatures. Right: Effects of the dressing function $D(\vec{p}, \omega_n)$ on $A(\vec{p}, \omega_1)$, $B(\vec{p}, \omega_1)$ and $C(\vec{p}, \omega_1)$ at T = 86 MeV.

$$b_T = \begin{cases} 0.49 \ge t : & 2.20 + 0.07t \\ 1 \ge t \ge 0.49 : & 2.43 - 0.40t \\ t \ge 1 : & 2.32 - 0.29t \end{cases}$$
(A2)

$$a_L = \begin{cases} 0.53 \ge t : & 1.41 - 2.09t \\ 1 \ge t \ge 0.53 : & 0.89 - 1.51t + 0.77t^2 \\ t \ge 1 : & -8.16 + 8.31t \end{cases}$$
(A3)

$$b_L = \begin{cases} 0.52 \ge t : & 2.20 - 1.82t \\ 1 \ge t \ge 0.52 : & 1.22 + 0.10t - 0.05t^2 \\ t \ge 1 : & -1.48 + 2.75t \end{cases}$$
(A4)

Appendix B: Quark dressing function $D(\vec{p}, \omega_n)$

The dressing function $D(\vec{p}, \omega_n)$ is typically neglected, since it is very small. We tested its influence on our calculations. The left plot in Fig. 12 shows the evolution of the dressing function $D(\vec{p}, \omega_n)$ for different temperatures and $N_f = 2$. It is basically zero at very low temperatures, starts to increase until approximatively T = 100 MeV and then decreases again. In the right plot of Fig. 12, the effect on the other quark dressing functions is shown when including $D(\vec{p}, \omega_n)$. The relative difference for the quark propagator between the computations with and without $D(\vec{p}, \omega_n)$ function is below 0.0001. Consequently, dropping this dressing in all our calculations is well justified.

- P. de Forcrand, PoS LAT2009 (2009) 010, arXiv:1005.0539 [hep-lat].
- [2] C. Gattringer, PoS LATTICE2013 (2014) 002, arXiv:1401.7788 [hep-lat].
- [3] G. Aarts, PoS CPOD2014 (2015) 012, arXiv:1502.01850 [hep-lat].
- [4] L. Scorzato, PoS LATTICE2015 (2016) 016, arXiv:1512.08039 [hep-lat].
- [5] R. Sakai and S. Takeda, PoS LATTICE2016 (2016) 336.
- [6] K. Langfeld, PoS LATTICE2016 (2017) 010, arXiv:1610.09856 [hep-lat].
- [7] J. M. Cornwall, R. Jackiw, and E. Tomboulis, *Phys. Rev.* D10 (1974) 2428–2445.
- [8] C. D. Roberts and A. G. Williams, Prog. Part. Nucl. Phys. 33 (1994) 477–575, hep-ph/9403224.
- [9] R. Alkofer and L. von Smekal, *Phys. Rept.* 353 (2001) 281, arXiv:hep-ph/0007355.
- [10] J. Berges, Phys. Rev. D70 (2004) 105010,
- arXiv:hep-ph/0401172.
 [11] R. Alkofer, M. Q. Huber, and K. Schwenzer, *Comput. Phys. Commun.* 180 (2009) 965–976,
- arXiv:0808.2939 [hep-th]. [12] J. Berges, N. Tetradis, and C. Wetterich, *Phys. Rept.*
- 363 (2002) 223–386, arXiv:hep-ph/0005122.
 [13] J. M. Pawlowski, Annals Phys. 322 (2007) 2831–2915,
- arXiv:hep-th/051261.
- [14] H. Gies, Lect.Notes Phys. 852 (2012) 287-348, arXiv:hep-ph/0611146 [hep-ph].
- [15] A. Cucchieri and T. Mendes, PoS LAT2007 (2007) 297, arXiv:0710.0412 [hep-lat].
- [16] A. Cucchieri and T. Mendes, Phys. Rev. D78 (2008) 094503, arXiv:0804.2371 [hep-lat].
- [17] A. Sternbeck, L. von Smekal, D. Leinweber, and A. Williams, *PoS* LAT2007 (2007) 340, arXiv:0710.1982 [hep-lat].
- [18] I. L. Bogolubsky, E. M. Ilgenfritz, M. Müller-Preussker, and A. Sternbeck, *Phys. Lett.* B676 (2009) 69–73, arXiv:0901.0736 [hep-lat].
- [19] A. Maas, Phys. Rept. 524 (2013) 203-300, arXiv:1106.3942 [hep-ph].
- [20] O. Oliveira and P. J. Silva, *Phys.Rev.* D86 (2012) 114513, arXiv:1207.3029 [hep-lat].
- [21] M. Q. Huber and L. von Smekal, JHEP 1304 (2013) 149, arXiv:1211.6092 [hep-th].
- [22] A. Aguilar, D. Binosi, D. Ibáñez, and J. Papavassiliou, *Phys. Rev.* D89 (2014) 085008, arXiv:1312.1212 [hep-ph].
- [23] A. Blum, M. Q. Huber, M. Mitter, and L. von Smekal, *Phys. Rev. D* 89 (2014) 061703(R), arXiv:1401.0713 [hep-ph].
- [24] A. K. Cyrol, L. Fister, M. Mitter, J. M. Pawlowski, and N. Strodthoff, *Phys. Rev.* D94 no. 5, (2016) 054005, arXiv:1605.01856 [hep-ph].
- [25] M. Q. Huber, Phys. Rev. D93 no. 8, (2016) 085033, arXiv:1602.02038 [hep-th].
- [26] A. K. Cyrol, M. Mitter, J. M. Pawlowski, and N. Strodthoff, arXiv:1706.06326 [hep-ph].
- [27] M. Q. Huber and L. von Smekal, JHEP 1406 (2014) 015, arXiv:1404.3642 [hep-ph].
- [28] A. C. Aguilar, D. Binosi, C. T. Figueiredo, and

J. Papavassiliou, *Phys. Rev.* **D94** no. 4, (2016) 045002, arXiv:1604.08456 [hep-ph].

- [29] A. Cucchieri, A. Maas, and T. Mendes, *Phys. Rev.* D75 (2007) 076003, arXiv:hep-lat/0702022.
- [30] C. S. Fischer, A. Maas, and J. A. Mueller, *Eur. Phys. J.* C68 (2010) 165–181, arXiv:1003.1960 [hep-ph].
- [31] A. Maas, J. M. Pawlowski, L. von Smekal, and D. Spielmann, *Phys. Rev.* D85 (2012) 034037, arXiv:1110.6340 [hep-lat].
- [32] R. Aouane, V. G. Bornyakov, E. M. Ilgenfritz, V. K. Mitrjushkin, M. Muller-Preussker, and A. Sternbeck, *Phys. Rev.* D85 (2012) 034501, arXiv:1108.1735 [hep-lat].
- [33] A. Cucchieri and T. Mendes, PoS LATTICE2011 (2011) 206, arXiv:1201.6086 [hep-lat].
- [34] P. J. Silva, O. Oliveira, P. Bicudo, and N. Cardoso, *Phys. Rev.* D89 no. 7, (2014) 074503, arXiv:1310.5629 [hep-lat].
- [35] P. J. Silva and O. Oliveira, *Phys. Rev.* D93 no. 11, (2016) 114509, arXiv:1601.01594 [hep-lat].
- [36] S. Furui and H. Nakajima, Phys. Rev. D76 (2007) 054509, arXiv:hep-lat/0612009 [hep-lat].
- [37] V. G. Bornyakov and V. K. Mitrjushkin, Int. J. Mod. Phys. A27 (2012) 1250050, arXiv:1103.0442 [hep-lat].
- [38] R. Aouane, F. Burger, E. M. Ilgenfritz, M. Müller-Preussker, and A. Sternbeck, *Phys. Rev.* D87 no. 11, (2013) 114502, arXiv:1212.1102 [hep-lat].
- [39] D. Nickel, J. Wambach, and R. Alkofer, *Phys. Rev.* D73 (2006) 114028, arXiv:hep-ph/0603163.
- [40] C. S. Fischer, J. Luecker, and J. A. Mueller, *Phys.Lett.* B702 (2011) 438-441, arXiv:1104.1564 [hep-ph].
- [41] C. S. Fischer and J. Luecker, *Phys.Lett.* B718 (2013) 1036-1043, arXiv:1206.5191 [hep-ph].
- [42] C. S. Fischer, J. Luecker, and C. A. Welzbacher, *Phys. Rev.* D90 no. 3, (2014) 034022, arXiv:1405.4762 [hep-ph].
- [43] G. Eichmann, C. S. Fischer, and C. A. Welzbacher, *Phys. Rev.* D93 no. 3, (2016) 034013, arXiv:1509.02082 [hep-ph].
- [44] D. Müller, M. Buballa, and J. Wambach, arXiv:1603.02865 [hep-ph].
- [45] D. Müller, M. Buballa, and J. Wambach, *Phys. Lett.* B727 (2013) 240–243, arXiv:1308.4303 [hep-ph].
- [46] E. Gutierrez, A. Ahmad, A. Ayala, A. Bashir, and A. Raya, J. Phys. G41 (2014) 075002, arXiv:1304.8065 [hep-ph].
- [47] C. Shi, Y.-L. Wang, Y. Jiang, Z.-F. Cui, and H.-S. Zong, *JHEP* 07 (2014) 014, arXiv:1403.3797 [hep-ph].
- [48] X.-y. Xin, S.-x. Qin, and Y.-x. Liu, Phys. Rev. D90 no. 7, (2014) 076006.
- [49] F. Gao and Y.-x. Liu, Phys. Rev. D94 no. 7, (2016) 076009, arXiv:1607.01675 [hep-ph].
- [50] J. B. Kogut, M. A. Stephanov, D. Toublan, J. J. M. Verbaarschot, and A. Zhitnitsky, *Nucl. Phys.* B582 (2000) 477–513, arXiv:hep-ph/0001171 [hep-ph].
- [51] K. Holland, P. Minkowski, M. Pepe, and U. J. Wiese, *Nucl. Phys.* B668 (2003) 207-236, arXiv:hep-lat/0302023 [hep-lat].

- [52] M. Pepe and U. J. Wiese, Nucl. Phys. B768 (2007) 21-37, arXiv:hep-lat/0610076 [hep-lat].
- [53] S. Hands, S. Kim, and J.-I. Skullerud, *Eur.Phys.J.* C48 (2006) 193, arXiv:hep-lat/0604004.
- [54] G. Cossu, M. D'Elia, A. Di Giacomo, B. Lucini, and C. Pica, *JHEP* **10** (2007) 100, arXiv:0709.0669 [hep-lat].
- [55] J. Danzer, C. Gattringer, and A. Maas, JHEP 01 (2009) 024, arXiv:0810.3973 [hep-lat].
- [56] S. Hands, S. Kim, and J.-I. Skullerud, *Phys. Rev.* D81 (2010) 091502, arXiv:1001.1682 [hep-lat].
- [57] A. Maas, L. von Smekal, B. Wellegehausen, and A. Wipf, *Phys. Rev.* D86 (2012) 111901, arXiv:1203.5653 [hep-lat].
- [58] E.-M. Ilgenfritz and A. Maas, Phys. Rev. D86 (2012) 114508, arXiv:1210.5963 [hep-lat].
- [59] S. Hands, S. Kim, and J.-I. Skullerud, *Phys. Lett.* B711 (2012) 199-204, arXiv:1202.4353 [hep-lat].
- [60] T. Boz, S. Cotter, L. Fister, D. Mehta, and J.-I. Skullerud, *Eur. Phys. J.* A49 (2013) 87, arXiv:1303.3223 [hep-lat].
- [61] B. H. Wellegehausen, A. Maas, A. Wipf, and L. von Smekal, *Phys. Rev.* D89 no. 5, (2014) 056007, arXiv:1312.5579 [hep-lat].
- [62] M. Bruno, M. Caselle, M. Panero, and R. Pellegrini, *JHEP* 03 (2015) 057, arXiv:1409.8305 [hep-lat].
- [63] V. V. Braguta, E. M. Ilgenfritz, A. Yu. Kotov, A. V. Molochkov, and A. A. Nikolaev, *Phys. Rev.* D94 no. 11, (2016) 114510, arXiv:1605.04090 [hep-lat].
- [64] L. Holicki, J. Wilhelm, D. Smith, B. Wellegehausen, and L. von Smekal, PoS LATTICE2016 (2017) 052, arXiv:1701.04664 [hep-lat].
- [65] B. H. Wellegehausen and L. von Smekal, *PoS* LATTICE2016 (2016) 078, arXiv:1702.00238 [hep-lat].
- [66] T. Brauner, K. Fukushima, and Y. Hidaka, *Phys. Rev.* D80 (2009) 074035, arXiv:0907.4905 [hep-ph].
- [67] J. O. Andersen and T. Brauner, *Phys. Rev.* D81 (2010) 096004, arXiv:1001.5168 [hep-ph].
- [68] N. Strodthoff, B.-J. Schaefer, and L. von Smekal, *Phys. Rev.* D85 (2012) 074007, arXiv:1112.5401 [hep-ph].
- [69] L. von Smekal, Nucl. Phys. Proc. Suppl. 228 (2012) 179–220, arXiv:1205.4205 [hep-ph].
- [70] N. Strodthoff and L. von Smekal, *Phys. Lett.* B731
 (2014) 350-357, arXiv:1306.2897 [hep-ph].
- [71] N. Khan, J. M. Pawlowski, F. Rennecke, and M. M. Scherer, arXiv:1512.03673 [hep-ph].
- [72] O. Hajizadeh and A. Maas, arXiv:1702.08724 [astro-ph.HE].
- [73] F. Karsch and E. Laermann, arXiv:hep-lat/0305025 [hep-lat].
- [74] B. Lucini and M. Panero, *Phys. Rept.* **526** (2013) 93-163, arXiv:1210.4997 [hep-th].
- [75] Wuppertal-Budapest Collaboration, S. Borsanyi, Z. Fodor, C. Hoelbling, S. D. Katz, S. Krieg, C. Ratti, and K. K. Szabo, *JHEP* 09 (2010) 073, arXiv:1005.3508 [hep-lat].
- [76] A. Bazavov et al., Phys. Rev. D85 (2012) 054503, arXiv:1111.1710 [hep-lat].
- [77] F. Karsch and M. Lutgemeier, Nucl. Phys. B550 (1999) 449-464, arXiv:hep-lat/9812023 [hep-lat].
- [78] J. Engels, S. Holtmann, and T. Schulze, *PoS* LAT2005 (2006) 148, arXiv:hep-lat/0509010 [hep-lat].

- [79] E. Bilgici, C. Gattringer, E.-M. Ilgenfritz, and A. Maas, *JHEP* **11** (2009) 035, arXiv:0904.3450 [hep-lat].
- [80] A. Cucchieri, T. Mendes, O. Oliveira, and P. J. Silva, *Phys. Rev.* D76 (2007) 114507, arXiv:0705.3367 [hep-lat].
- [81] A. Maas and S. Olejnik, JHEP 02 (2008) 070, arXiv:0711.1451 [hep-lat].
- [82] R. Contant and M. Q. Huber, EPJ Web Conf. 137 (2017) 13003, arXiv:1612.00691 [hep-ph].
- [83] C. S. Fischer, Phys. Rev. Lett. 103 (2009) 052003, arXiv:0904.2700 [hep-ph].
- [84] L. Fister and A. Maas, *Phys. Rev.* D90 no. 5, (2014) 056008, arXiv:1406.0638 [hep-lat].
- [85] M. Q. Huber and L. von Smekal, PoS LATTICE2013 (2014) 364, arXiv:1311.0702 [hep-lat].
- [86] M. Q. Huber, EPJ Web Conf. 137 (2017) 07009, arXiv:1611.06136 [hep-ph].
- [87] L. Fister and J. M. Pawlowski, arXiv:1112.5440 [hep-ph].
- [88] U. Reinosa, J. Serreau, M. Tissier, and N. Wschebor, *Phys. Rev.* D89 no. 10, (2014) 105016, arXiv:1311.6116 [hep-th].
- [89] tmfT Collaboration, F. Burger, E.-M. Ilgenfritz, M. Kirchner, M. P. Lombardo, M. Müller-Preussker, O. Philipsen, C. Urbach, and L. Zeidlewicz, *Phys. Rev.* D87 no. 7, (2013) 074508, arXiv:1102.4530 [hep-lat].
- [90] M. Hopfer, A. Windisch, and R. Alkofer, *PoS* ConfinementX (2012) 073, arXiv:1301.3672 [hep-ph].
- [91] R. Williams, Eur. Phys. J. A51 no. 5, (2015) 57, arXiv:1404.2545 [hep-ph].
- [92] M. Mitter, J. M. Pawlowski, and N. Strodthoff, *Phys. Rev.* D91 (2015) 054035, arXiv:1411.7978 [hep-ph].
- [93] R. Williams, C. S. Fischer, and W. Heupel, *Phys. Rev.* D93 no. 3, (2016) 034026, arXiv:1512.00455 [hep-ph].
- [94] A. C. Aguilar, J. C. Cardona, M. N. Ferreira, and J. Papavassiliou, arXiv:1610.06158 [hep-ph].
- [95] J. S. Ball and T.-W. Chiu, Phys. Rev. D22 (1980) 2542.
- [96] E. Bilgici, F. Bruckmann, C. Gattringer, and C. Hagen, *Phys. Rev.* D77 (2008) 094007, arXiv:0801.4051 [hep-lat].
- [97] F. Synatschke, A. Wipf, and C. Wozar, *Phys. Rev.* D75 (2007) 114003, arXiv:hep-lat/0703018.
- [98] J. Luecker, Chiral and Deconfinement Phase Transitions in $N_f = 2$ and $N_f = 2 + 1$ Quantum Chromodynamics. PhD thesis, Giessen U., 2013. http: //geb.uni-giessen.de/geb/volltexte/2013/10128/.
- [99] S. Cotter, P. Giudice, S. Hands, and J.-I. Skullerud, *Phys. Rev.* D87 (2013) 034507, arXiv:1210.4496 [hep-lat].
- [100] C. Welzbacher, Quarks and gluons in the phase diagram of quantum chromodynamics. PhD thesis, Giessen U., 2016-08-29. http: //geb.uni-giessen.de/geb/volltexte/2016/12250/.
- [101] R. Contant and M. Q. Huber, arXiv:1709.03326 [hep-ph].
- [102] S. Wolfram, *The Mathematica Book*. Wolfram Media and Cambridge University Press, 2004.

- [103] M. Q. Huber and J. Braun, Comput. Phys. Commun. 183 (2012) 1290-1320, arXiv:1102.5307 [hep-th].
- [104] M. Q. Huber and M. Mitter, Comput. Phys. Commun. 183 (2012) 2441–2457, arXiv:1112.5622 [hep-th].
- [105] D. Binosi and L. Theussl, Comput. Phys. Commun. 161 (2004) 76-86, arXiv:hep-ph/0309015.